

Fermentation Ingredients - Global Market Outlook (2017-2026)

https://marketpublishers.com/r/FB9125E7BFBEN.html

Date: August 2018

Pages: 178

Price: US\$ 4,150.00 (Single User License)

ID: FB9125E7BFBEN

Abstracts

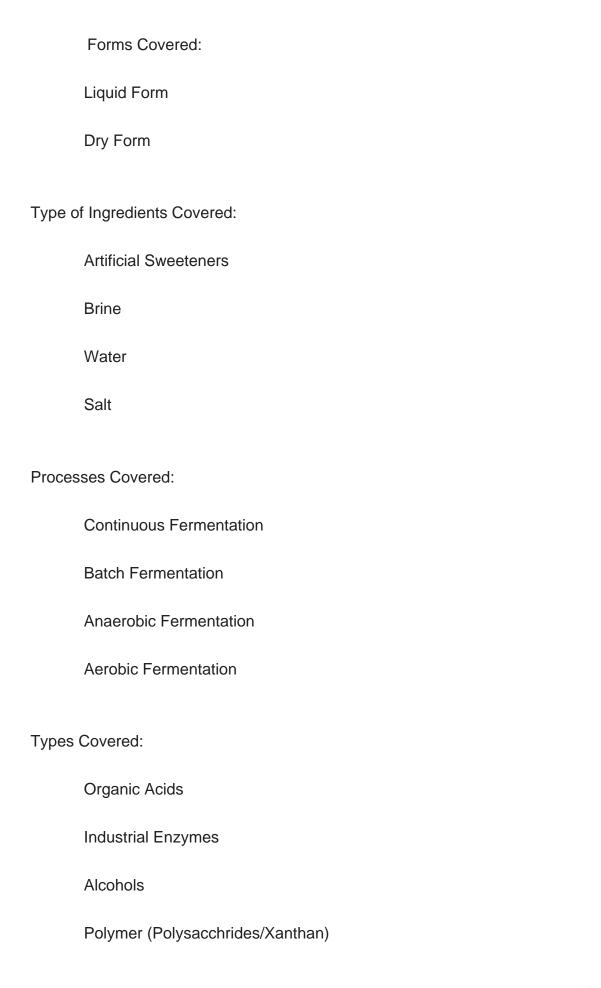
According to Stratistics MRC, the Global Fermentation Ingredients Market is accounted for \$29.00 billion in 2017 and expected to grow at a CAGR of 10.2% to reach \$69.59 billion by 2026. Increasing demand for healthy food amongst consumers of all age groups is propelling the growth of the market. On the contrary, huge expenses of ingredients and potential health risks caused by fermentation are a few hampering found in the market.

Fermentation process is a biological process and it has requirements of sterility and use of cellular enzyme reactions instead of chemical reactions aided by inanimate catalyst at particular temperature and pressure. It is a process through which, the bacteria convert carbohydrate (such as sugar or starch) into an acid or alcohol.

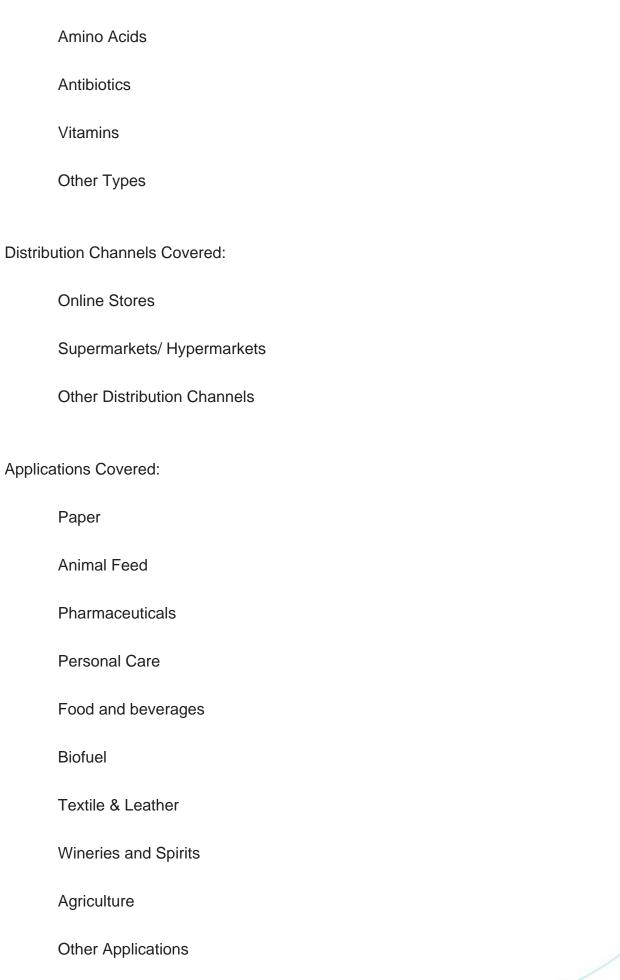
Among Applications, food and beverages segment commanded the largest market share. The growth for this segment is due to the growing consumption of fermentation ingredients for various uses such as food preservation and increase in shelf life of food products. On the basis of geography, Asia-Pacific acquired the largest market share, which can be attributed to the high demand for quality food and personal care products, which in turn led to the increase in demand for the market in this region.

Cargill, Incorporated, CHR. Hansen A/S, E.I. Dupont De Nemours and Company, BASF SE, Associated British Food (ABF), Allied Bakeries, CSK Food Enrichment, Koninklijke DSM N.V., Ajinomoto Corporation Inc., Angelyeast Co., Ltd., Dawn Food Products, Dohler Group, Bakels, Ingredion, ROquette Group, Lallemand Inc., Lonza, Puratos Group, Kerry Group and Evonik industries are some of the key players of fermentation ingredients market.





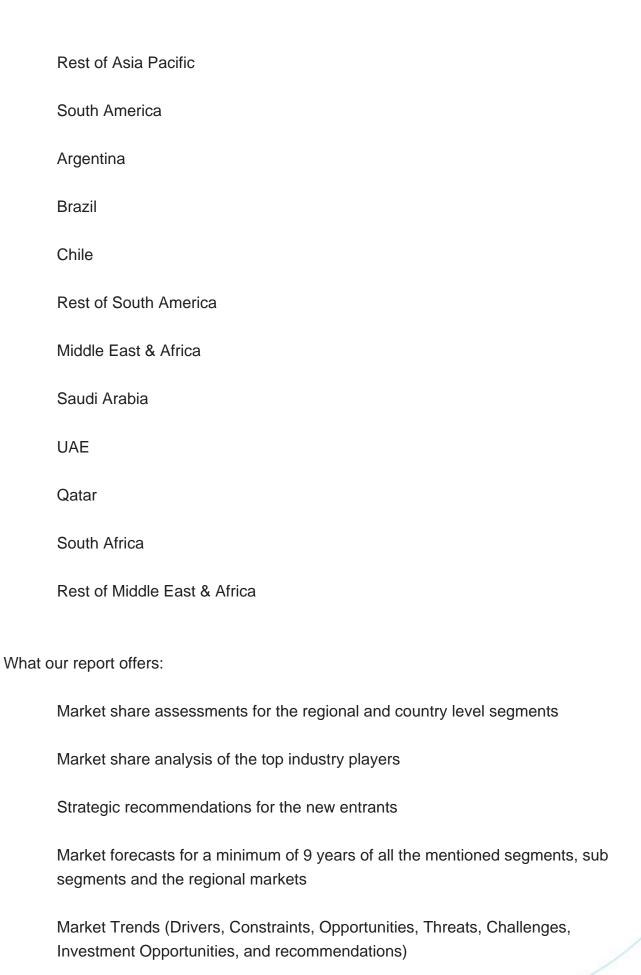






Regions Covered:		
	North America	
	US	
	Canada	
	Mexico	
	Europe	
1	Germany	
	UK	
	Italy	
	France	
	Spain	
	Rest of Europe	
	Asia Pacific	
,	Japan	
(China	
	India	
,	Australia	
	New Zealand	
,	South Korea	







Strategic recommendations in key business segments based on the market estimations

Competitive landscaping mapping the key common trends

Company profiling with detailed strategies, financials, and recent developments

Supply chain trends mapping the latest technological advancements



Contents

1 EXECUTIVE SUMMARY

2 PREFACE

- 2.1 Abstract
- 2.2 Stake Holders
- 2.3 Research Scope
- 2.4 Research Methodology
 - 2.4.1 Data Mining
 - 2.4.2 Data Analysis
 - 2.4.3 Data Validation
 - 2.4.4 Research Approach
- 2.5 Research Sources
 - 2.5.1 Primary Research Sources
 - 2.5.2 Secondary Research Sources
 - 2.5.3 Assumptions

3 MARKET TREND ANALYSIS

- 3.1 Introduction
- 3.2 Drivers
- 3.3 Restraints
- 3.4 Opportunities
- 3.5 Threats
- 3.6 Application Analysis
- 3.7 Emerging Markets
- 3.8 Futuristic Market Scenario

4 PORTERS FIVE FORCE ANALYSIS

- 4.1 Bargaining power of suppliers
- 4.2 Bargaining power of buyers
- 4.3 Threat of substitutes
- 4.4 Threat of new entrants
- 4.5 Competitive rivalry

5 GLOBAL FERMENTATION INGREDIENTS MARKET, BY FORM



- 5.1 Introduction
- 5.2 Liquid Form
- 5.3 Dry Form

6 GLOBAL FERMENTATION INGREDIENTS MARKET, BY TYPE OF INGREDIENTS

- 6.1 Introduction
- 6.2 Artificial Sweeteners
 - 6.2.1 Agave Syrup
 - 6.2.2 Honey
- 6.2.3 Sugar
- 6.3 Brine
- 6.4 Water
- 6.5 Salt
 - 6.5.1 Kosher
 - 6.5.2 Sea Salt
 - 6.5.3 Canning

7 GLOBAL FERMENTATION INGREDIENTS MARKET, BY PROCESS

- 7.1 Introduction
- 7.2 Continuous Fermentation
- 7.3 Batch Fermentation
- 7.4 Anaerobic Fermentation
- 7.5 Aerobic Fermentation

8 GLOBAL FERMENTATION INGREDIENTS MARKET, BY TYPE

- 8.1 Introduction
- 8.2 Organic Acids
- 8.3 Industrial Enzymes
- 8.4 Alcohols
 - 8.4.1 Ethanol
- 8.5 Polymer (Polysacchrides/Xanthan)
- 8.6 Amino Acids
- 8.7 Antibiotics
- 8.8 Vitamins
- 8.9 Other Types



9 GLOBAL FERMENTATION INGREDIENTS MARKET, BY DISTRIBUTION CHANNEL

- 9.1 Introduction
- 9.2 Online Stores
- 9.3 Supermarkets/ Hypermarkets
- 9.4 Other Distribution Channels
 - 9.4.1 Unorganized Retailers
 - 9.4.2 Health Stores

10 GLOBAL FERMENTATION INGREDIENTS MARKET, BY APPLICATION

- 10.1 Introduction
- 10.2 Paper
- 10.3 Animal Feed
- 10.4 Pharmaceuticals
- 10.5 Personal Care
- 10.6 Food and Beverages
 - 10.6.1 Bakery
 - 10.6.2 Brewery & Distilling
 - 10.6.3 Dairy Products
- 10.7 Biofuel
- 10.8 Textile & Leather
- 10.9 Wineries and Spirits
- 10.10 Agriculture
- 10.11 Other Applications
 - 10.11.1 Environmental
 - 10.11.2 Bioremediation

11 GLOBAL FERMENTATION INGREDIENTS MARKET, BY GEOGRAPHY

- 11.1 Introduction
- 11.2 North America
 - 11.2.1 US
 - 11.2.2 Canada
 - 11.2.3 Mexico
- 11.3 Europe
 - 11.3.1 Germany



- 11.3.2 UK
- 11.3.3 Italy
- 11.3.4 France
- 11.3.5 Spain
- 11.3.6 Rest of Europe
- 11.4 Asia Pacific
 - 11.4.1 Japan
 - 11.4.2 China
 - 11.4.3 India
 - 11.4.4 Australia
 - 11.4.5 New Zealand
 - 11.4.6 South Korea
 - 11.4.7 Rest of Asia Pacific
- 11.5 South America
 - 11.5.1 Argentina
 - 11.5.2 Brazil
 - 11.5.3 Chile
 - 11.5.4 Rest of South America
- 11.6 Middle East & Africa
 - 11.6.1 Saudi Arabia
 - 11.6.2 UAE
 - 11.6.3 Qatar
 - 11.6.4 South Africa
 - 11.6.5 Rest of Middle East & Africa

12 KEY DEVELOPMENTS

- 12.1 Agreements, Partnerships, Collaborations and Joint Ventures
- 12.2 Acquisitions & Mergers
- 12.3 New Product Launch
- 12.4 Expansions
- 12.5 Other Key Strategies

13 COMPANY PROFILING

- 13.1 Cargill, Incorporated
- 13.2 CHR. Hansen A/S
- 13.3 E.I. Dupont De Nemours and Company
- 13.4 BASF SE



- 13.5 Associated British Food (ABF)
- 13.6 Allied Bakeries
- 13.7 CSK Food Enrichment
- 13.8 Koninklijke DSM N.V.
- 13.9 Ajinomoto Corporation Inc.
- 13.10 Angelyeast Co., Ltd.
- 13.11 Dawn Food Products
- 13.12 Dohler Group
- 13.13 Bakels
- 13.14 Ingredion
- 13.15 ROquette Group
- 13.16 Lallemand Inc.
- 13.17 Lonza
- 13.18 Puratos Group
- 13.19 Kerry Group
- 13.20 Evonik industries



List Of Tables

LIST OF TABLES

Table 1 Global Fermentation Ingredients Market Outlook, By Region (2016-2026) (US \$MN)

Table 2 Global Fermentation Ingredients Market Outlook, By Form (2016-2026) (US \$MN)

Table 3 Global Fermentation Ingredients Market Outlook, By Liquid Form (2016-2026) (US \$MN)

Table 4 Global Fermentation Ingredients Market Outlook, By Dry Form (2016-2026) (US \$MN)

Table 5 Global Fermentation Ingredients Market Outlook, By Type of Ingredients (2016-2026) (US \$MN)

Table 6 Global Fermentation Ingredients Market Outlook, By Artificial Sweeteners (2016-2026) (US \$MN)

Table 7 Global Fermentation Ingredients Market Outlook, By Agave Syrup (2016-2026) (US \$MN)

Table 8 Global Fermentation Ingredients Market Outlook, By Honey (2016-2026) (US \$MN)

Table 9 Global Fermentation Ingredients Market Outlook, By Sugar (2016-2026) (US \$MN)

Table 10 Global Fermentation Ingredients Market Outlook, By Brine (2016-2026) (US \$MN)

Table 11 Global Fermentation Ingredients Market Outlook, By Water (2016-2026) (US \$MN)

Table 12 Global Fermentation Ingredients Market Outlook, By Salt (2016-2026) (US \$MN)

Table 13 Global Fermentation Ingredients Market Outlook, By Kosher (2016-2026) (US \$MN)

Table 14 Global Fermentation Ingredients Market Outlook, By Sea Salt (2016-2026) (US \$MN)

Table 15 Global Fermentation Ingredients Market Outlook, By Canning (2016-2026) (US \$MN)

Table 16 Global Fermentation Ingredients Market Outlook, By Process (2016-2026) (US \$MN)

Table 17 Global Fermentation Ingredients Market Outlook, By Continuous Fermentation (2016-2026) (US \$MN)

Table 18 Global Fermentation Ingredients Market Outlook, By Batch Fermentation



(2016-2026) (US \$MN)

Table 19 Global Fermentation Ingredients Market Outlook, By Anaerobic Fermentation (2016-2026) (US \$MN)

Table 20 Global Fermentation Ingredients Market Outlook, By Aerobic Fermentation (2016-2026) (US \$MN)

Table 21 Global Fermentation Ingredients Market Outlook, By Type (2016-2026) (US \$MN)

Table 22 Global Fermentation Ingredients Market Outlook, By Organic Acids (2016-2026) (US \$MN)

Table 23 Global Fermentation Ingredients Market Outlook, By Industrial Enzymes (2016-2026) (US \$MN)

Table 24 Global Fermentation Ingredients Market Outlook, By Alcohols (2016-2026) (US \$MN)

Table 25 Global Fermentation Ingredients Market Outlook, By Ethanol (2016-2026) (US \$MN)

Table 26 Global Fermentation Ingredients Market Outlook, By Polymer (Polysacchrides/Xanthan) (2016-2026) (US \$MN)

Table 27 Global Fermentation Ingredients Market Outlook, By Amino Acids (2016-2026) (US \$MN)

Table 28 Global Fermentation Ingredients Market Outlook, By Antibiotics (2016-2026) (US \$MN)

Table 29 Global Fermentation Ingredients Market Outlook, By Vitamins (2016-2026) (US \$MN)

Table 30 Global Fermentation Ingredients Market Outlook, By Other Types (2016-2026) (US \$MN)

Table 31 Global Fermentation Ingredients Market Outlook, By Distribution Channel (2016-2026) (US \$MN)

Table 32 Global Fermentation Ingredients Market Outlook, By Online Stores (2016-2026) (US \$MN)

Table 33 Global Fermentation Ingredients Market Outlook, By Supermarkets/ Hypermarkets (2016-2026) (US \$MN)

Table 34 Global Fermentation Ingredients Market Outlook, By Other Distribution Channels (2016-2026) (US \$MN)

Table 35 Global Fermentation Ingredients Market Outlook, By Unorganized Retailers (2016-2026) (US \$MN)

Table 36 Global Fermentation Ingredients Market Outlook, By Health Stores (2016-2026) (US \$MN)

Table 37 Global Fermentation Ingredients Market Outlook, By Application (2016-2026) (US \$MN)



Table 38 Global Fermentation Ingredients Market Outlook, By Paper (2016-2026) (US \$MN)

Table 39 Global Fermentation Ingredients Market Outlook, By Animal Feed (2016-2026) (US \$MN)

Table 40 Global Fermentation Ingredients Market Outlook, By Pharmaceuticals (2016-2026) (US \$MN)

Table 41 Global Fermentation Ingredients Market Outlook, By Personal Care (2016-2026) (US \$MN)

Table 42 Global Fermentation Ingredients Market Outlook, By Food and Beverages (2016-2026) (US \$MN)

Table 43 Global Fermentation Ingredients Market Outlook, By Bakery (2016-2026) (US \$MN)

Table 44 Global Fermentation Ingredients Market Outlook, By Brewery & Distilling (2016-2026) (US \$MN)

Table 45 Global Fermentation Ingredients Market Outlook, By Dairy Products (2016-2026) (US \$MN)

Table 46 Global Fermentation Ingredients Market Outlook, By Biofuel (2016-2026) (US \$MN)

Table 47 Global Fermentation Ingredients Market Outlook, By Textile & Leather (2016-2026) (US \$MN)

Table 48 Global Fermentation Ingredients Market Outlook, By Wineries and Spirits (2016-2026) (US \$MN)

Table 49 Global Fermentation Ingredients Market Outlook, By Agriculture (2016-2026) (US \$MN)

Table 50 Global Fermentation Ingredients Market Outlook, By Other Applications (2016-2026) (US \$MN)

Table 51 Global Fermentation Ingredients Market Outlook, By Environmental (2016-2026) (US \$MN)

Table 52 Global Fermentation Ingredients Market Outlook, By Bioremediation (2016-2026) (US \$MN)

NOTE: Tables for North America, Europe, Asia Pacific, South America and Middle East & Africa are represented in the same manner above



I would like to order

Product name: Fermentation Ingredients - Global Market Outlook (2017-2026)

Product link: https://marketpublishers.com/r/FB9125E7BFBEN.html

Price: US\$ 4,150.00 (Single User License / Electronic Delivery)

If you want to order Corporate License or Hard Copy, please, contact our Customer

Service:

info@marketpublishers.com

Payment

First name:

To pay by Credit Card (Visa, MasterCard, American Express, PayPal), please, click button on product page https://marketpublishers.com/r/FB9125E7BFBEN.html

To pay by Wire Transfer, please, fill in your contact details in the form below:

Last Haille.	
Email:	
Company:	
Address:	
City:	
Zip code:	
Country:	
Tel:	
Fax:	
Your message:	
	**All fields are required
	Custumer signature

Please, note that by ordering from marketpublishers.com you are agreeing to our Terms & Conditions at https://marketpublishers.com/docs/terms.html

To place an order via fax simply print this form, fill in the information below and fax the completed form to +44 20 7900 3970