

Global ZigBee STB Sales Market Report 2018

https://marketpublishers.com/r/GE7C767EAA9EN.html

Date: June 2018

Pages: 119

Price: US\$ 4,000.00 (Single User License)

ID: GE7C767EAA9EN

Abstracts

This report studies the global ZigBee STB market status and forecast, categorizes the global ZigBee STB market size (value & volume) by key players, type, application, and region.

This report focuses on the top players in North America, Europe, China, Japan, Southeast Asia India and Other regions (Middle East & Africa, Central & South America).

The global ZigBee STB market is valued at million US\$ in 2017 and will reach million US\$ by the end of 2025, growing at a CAGR of during 2018-2025.

The major players covered in this report

ADB (Advanced Digital Broadcast)

AirTies

ARRIS Group

Atmel

Cisco Systems

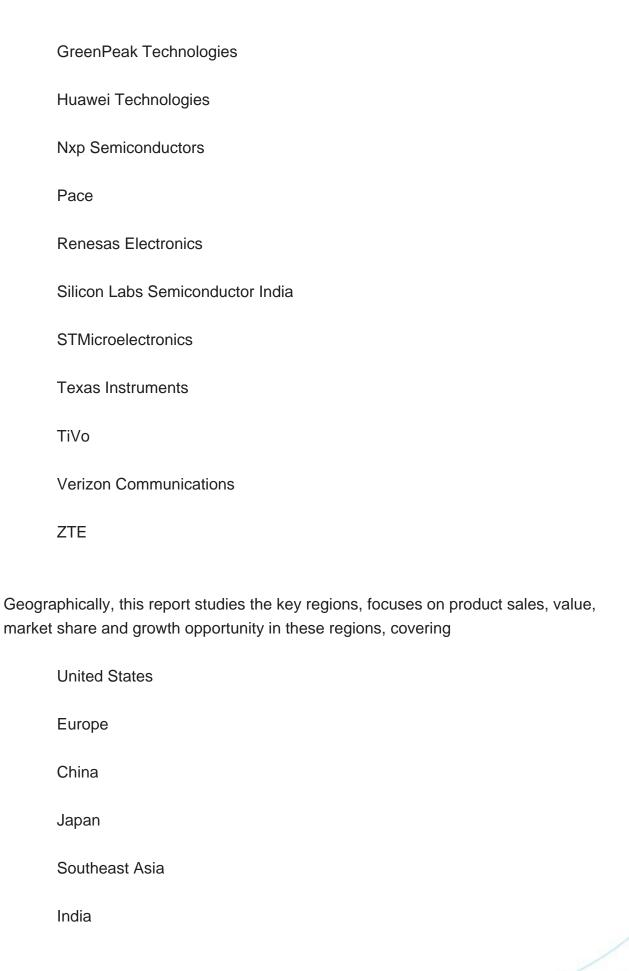
Comcast

Digi International

EchoStar

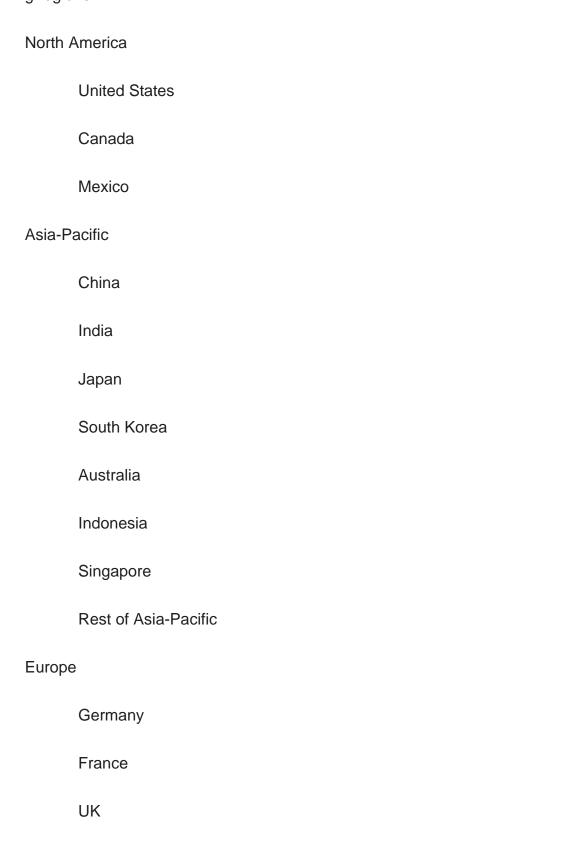
Freescale Semiconductor





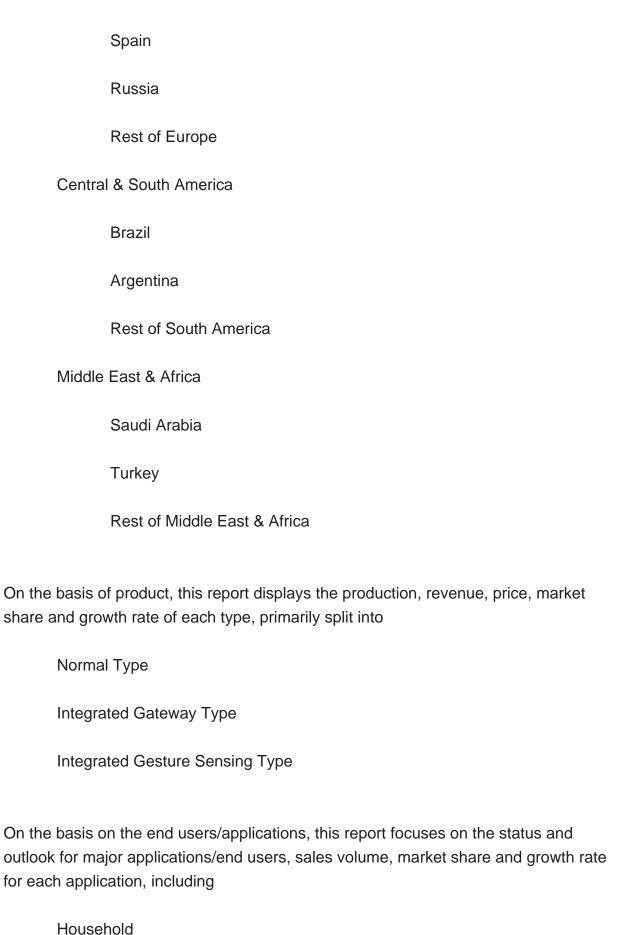


We can also provide the customized separate regional or country-level reports, for the following regions:



Italy







Commercial

The study objectives of this report are:

To analyze and study the global ZigBee STB sales, value, status (2013-2017) and forecast (2018-2025);

To analyze the top players in North America, Europe, China, Japan, Southeast Asia and India, to study the sales, value and market share of top players in these regions.

Focuses on the key ZigBee STB players, to study the sales, value, market share and development plans in future.

Focuses on the global key manufacturers, to define, describe and analyze the market competition landscape, SWOT analysis.

To define, describe and forecast the market by type, application and region.

To analyze the global and key regions market potential and advantage, opportunity and challenge, restraints and risks.

To identify significant trends and factors driving or inhibiting the market growth.

To analyze the opportunities in the market for stakeholders by identifying the high growth segments.

To strategically analyze each submarket with respect to individual growth trend and their contribution to the market

To analyze competitive developments such as expansions, agreements, new product launches, and acquisitions in the market

To strategically profile the key players and comprehensively analyze their growth strategies.

In this study, the years considered to estimate the market size of ZigBee STB are as



follows:

History Year: 2013-2017

Base Year: 2017

Estimated Year: 2018

Forecast Year 2018 to 2025

For the data information by region, company, type and application, 2017 is considered as the base year. Whenever data information was unavailable for the base year, the prior year has been considered.

Key Stakeholders

ZigBee STB Manufacturers

ZigBee STB Distributors/Traders/Wholesalers

ZigBee STB Subcomponent Manufacturers

Industry Association

Downstream Vendors

Available Customizations

With the given market data, QYResearch offers customizations according to the company's specific needs. The following customization options are available for the report:

Regional and country-level analysis of the ZigBee STB market, by end-use.

Detailed analysis and profiles of additional market players.



Contents

Global ZigBee STB Sales Market Report 2018

1 ZIGBEE STB MARKET OVERVIEW

- 1.1 Product Overview and Scope of ZigBee STB
- 1.2 Classification of ZigBee STB by Product Category
 - 1.2.1 Global ZigBee STB Market Size (Sales) Comparison by Type (2013-2025)
- 1.2.2 Global ZigBee STB Market Size (Sales) Market Share by Type (Product Category) in 2017
 - 1.2.3 Normal Type
 - 1.2.4 Integrated Gateway Type
 - 1.2.5 Integrated Gesture Sensing Type
- 1.3 Global ZigBee STB Market by Application/End Users
- 1.3.1 Global ZigBee STB Sales (Volume) and Market Share Comparison by Application (2013-2025)
 - 1.3.1 Household
 - 1.3.2 Commercial
- 1.4 Global ZigBee STB Market by Region
 - 1.4.1 Global ZigBee STB Market Size (Value) Comparison by Region (2013-2025)
 - 1.4.2 United States ZigBee STB Status and Prospect (2013-2025)
 - 1.4.3 Europe ZigBee STB Status and Prospect (2013-2025)
 - 1.4.4 China ZigBee STB Status and Prospect (2013-2025)
 - 1.4.5 Japan ZigBee STB Status and Prospect (2013-2025)
 - 1.4.6 Southeast Asia ZigBee STB Status and Prospect (2013-2025)
 - 1.4.7 India ZigBee STB Status and Prospect (2013-2025)
- 1.5 Global Market Size (Value and Volume) of ZigBee STB (2013-2025)
- 1.5.1 Global ZigBee STB Sales and Growth Rate (2013-2025)
- 1.5.2 Global ZigBee STB Revenue and Growth Rate (2013-2025)

2 GLOBAL ZIGBEE STB COMPETITION BY PLAYERS/SUPPLIERS, TYPE AND APPLICATION

- 2.1 Global ZigBee STB Market Competition by Players/Suppliers
- 2.1.1 Global ZigBee STB Sales and Market Share of Key Players/Suppliers (2013-2018)
- 2.1.2 Global ZigBee STB Revenue and Share by Players/Suppliers (2013-2018)
- 2.2 Global ZigBee STB (Volume and Value) by Type



- 2.2.1 Global ZigBee STB Sales and Market Share by Type (2013-2018)
- 2.2.2 Global ZigBee STB Revenue and Market Share by Type (2013-2018)
- 2.3 Global ZigBee STB (Volume and Value) by Region
- 2.3.1 Global ZigBee STB Sales and Market Share by Region (2013-2018)
- 2.3.2 Global ZigBee STB Revenue and Market Share by Region (2013-2018)
- 2.4 Global ZigBee STB (Volume) by Application

3 UNITED STATES ZIGBEE STB (VOLUME, VALUE AND SALES PRICE)

- 3.1 United States ZigBee STB Sales and Value (2013-2018)
- 3.1.1 United States ZigBee STB Sales and Growth Rate (2013-2018)
- 3.1.2 United States ZigBee STB Revenue and Growth Rate (2013-2018)
- 3.1.3 United States ZigBee STB Sales Price Trend (2013-2018)
- 3.2 United States ZigBee STB Sales Volume and Market Share by Players (2013-2018)
- 3.3 United States ZigBee STB Sales Volume and Market Share by Type (2013-2018)
- 3.4 United States ZigBee STB Sales Volume and Market Share by Application (2013-2018)

4 EUROPE ZIGBEE STB (VOLUME, VALUE AND SALES PRICE)

- 4.1 Europe ZigBee STB Sales and Value (2013-2018)
 - 4.1.1 Europe ZigBee STB Sales and Growth Rate (2013-2018)
 - 4.1.2 Europe ZigBee STB Revenue and Growth Rate (2013-2018)
- 4.1.3 Europe ZigBee STB Sales Price Trend (2013-2018)
- 4.2 Europe ZigBee STB Sales Volume and Market Share by Players (2013-2018)
- 4.3 Europe ZigBee STB Sales Volume and Market Share by Type (2013-2018)
- 4.4 Europe ZigBee STB Sales Volume and Market Share by Application (2013-2018)

5 CHINA ZIGBEE STB (VOLUME, VALUE AND SALES PRICE)

- 5.1 China ZigBee STB Sales and Value (2013-2018)
- 5.1.1 China ZigBee STB Sales and Growth Rate (2013-2018)
- 5.1.2 China ZigBee STB Revenue and Growth Rate (2013-2018)
- 5.1.3 China ZigBee STB Sales Price Trend (2013-2018)
- 5.2 China ZigBee STB Sales Volume and Market Share by Players (2013-2018)
- 5.3 China ZigBee STB Sales Volume and Market Share by Type (2013-2018)
- 5.4 China ZigBee STB Sales Volume and Market Share by Application (2013-2018)

6 JAPAN ZIGBEE STB (VOLUME, VALUE AND SALES PRICE)



- 6.1 Japan ZigBee STB Sales and Value (2013-2018)
 - 6.1.1 Japan ZigBee STB Sales and Growth Rate (2013-2018)
 - 6.1.2 Japan ZigBee STB Revenue and Growth Rate (2013-2018)
- 6.1.3 Japan ZigBee STB Sales Price Trend (2013-2018)
- 6.2 Japan ZigBee STB Sales Volume and Market Share by Players (2013-2018)
- 6.3 Japan ZigBee STB Sales Volume and Market Share by Type (2013-2018)
- 6.4 Japan ZigBee STB Sales Volume and Market Share by Application (2013-2018)

7 SOUTHEAST ASIA ZIGBEE STB (VOLUME, VALUE AND SALES PRICE)

- 7.1 Southeast Asia ZigBee STB Sales and Value (2013-2018)
 - 7.1.1 Southeast Asia ZigBee STB Sales and Growth Rate (2013-2018)
 - 7.1.2 Southeast Asia ZigBee STB Revenue and Growth Rate (2013-2018)
 - 7.1.3 Southeast Asia ZigBee STB Sales Price Trend (2013-2018)
- 7.2 Southeast Asia ZigBee STB Sales Volume and Market Share by Players (2013-2018)
- 7.3 Southeast Asia ZigBee STB Sales Volume and Market Share by Type (2013-2018)
- 7.4 Southeast Asia ZigBee STB Sales Volume and Market Share by Application (2013-2018)

8 INDIA ZIGBEE STB (VOLUME, VALUE AND SALES PRICE)

- 8.1 India ZigBee STB Sales and Value (2013-2018)
 - 8.1.1 India ZigBee STB Sales and Growth Rate (2013-2018)
 - 8.1.2 India ZigBee STB Revenue and Growth Rate (2013-2018)
 - 8.1.3 India ZigBee STB Sales Price Trend (2013-2018)
- 8.2 India ZigBee STB Sales Volume and Market Share by Players (2013-2018)
- 8.3 India ZigBee STB Sales Volume and Market Share by Type (2013-2018)
- 8.4 India ZigBee STB Sales Volume and Market Share by Application (2013-2018)

9 GLOBAL ZIGBEE STB PLAYERS/SUPPLIERS PROFILES AND SALES DATA

- 9.1 ADB (Advanced Digital Broadcast)
 - 9.1.1 Company Basic Information, Manufacturing Base and Competitors
 - 9.1.2 ZigBee STB Product Category, Application and Specification
 - 9.1.2.1 Product A
 - 9.1.2.2 Product B
- 9.1.3 ADB (Advanced Digital Broadcast) ZigBee STB Sales, Revenue, Price and



Gross Margin (2013-2018)

- 9.1.4 Main Business/Business Overview
- 9.2 AirTies
 - 9.2.1 Company Basic Information, Manufacturing Base and Competitors
 - 9.2.2 ZigBee STB Product Category, Application and Specification
 - 9.2.2.1 Product A
 - 9.2.2.2 Product B
 - 9.2.3 AirTies ZigBee STB Sales, Revenue, Price and Gross Margin (2013-2018)
 - 9.2.4 Main Business/Business Overview
- 9.3 ARRIS Group
 - 9.3.1 Company Basic Information, Manufacturing Base and Competitors
 - 9.3.2 ZigBee STB Product Category, Application and Specification
 - 9.3.2.1 Product A
 - 9.3.2.2 Product B
 - 9.3.3 ARRIS Group ZigBee STB Sales, Revenue, Price and Gross Margin (2013-2018)
 - 9.3.4 Main Business/Business Overview
- 9.4 Atmel
 - 9.4.1 Company Basic Information, Manufacturing Base and Competitors
 - 9.4.2 ZigBee STB Product Category, Application and Specification
 - 9.4.2.1 Product A
 - 9.4.2.2 Product B
 - 9.4.3 Atmel ZigBee STB Sales, Revenue, Price and Gross Margin (2013-2018)
 - 9.4.4 Main Business/Business Overview
- 9.5 Cisco Systems
 - 9.5.1 Company Basic Information, Manufacturing Base and Competitors
 - 9.5.2 ZigBee STB Product Category, Application and Specification
 - 9.5.2.1 Product A
 - 9.5.2.2 Product B
- 9.5.3 Cisco Systems ZigBee STB Sales, Revenue, Price and Gross Margin (2013-2018)
 - 9.5.4 Main Business/Business Overview
- 9.6 Comcast
 - 9.6.1 Company Basic Information, Manufacturing Base and Competitors
 - 9.6.2 ZigBee STB Product Category, Application and Specification
 - 9.6.2.1 Product A
 - 9.6.2.2 Product B
 - 9.6.3 Comcast ZigBee STB Sales, Revenue, Price and Gross Margin (2013-2018)
 - 9.6.4 Main Business/Business Overview
- 9.7 Digi International



- 9.7.1 Company Basic Information, Manufacturing Base and Competitors
- 9.7.2 ZigBee STB Product Category, Application and Specification
 - 9.7.2.1 Product A
 - 9.7.2.2 Product B
- 9.7.3 Digi International ZigBee STB Sales, Revenue, Price and Gross Margin (2013-2018)
 - 9.7.4 Main Business/Business Overview
- 9.8 EchoStar
 - 9.8.1 Company Basic Information, Manufacturing Base and Competitors
 - 9.8.2 ZigBee STB Product Category, Application and Specification
 - 9.8.2.1 Product A
 - 9.8.2.2 Product B
 - 9.8.3 EchoStar ZigBee STB Sales, Revenue, Price and Gross Margin (2013-2018)
 - 9.8.4 Main Business/Business Overview
- 9.9 Freescale Semiconductor
 - 9.9.1 Company Basic Information, Manufacturing Base and Competitors
 - 9.9.2 ZigBee STB Product Category, Application and Specification
 - 9.9.2.1 Product A
 - 9.9.2.2 Product B
- 9.9.3 Freescale Semiconductor ZigBee STB Sales, Revenue, Price and Gross Margin (2013-2018)
 - 9.9.4 Main Business/Business Overview
- 9.10 GreenPeak Technologies
 - 9.10.1 Company Basic Information, Manufacturing Base and Competitors
 - 9.10.2 ZigBee STB Product Category, Application and Specification
 - 9.10.2.1 Product A
 - 9.10.2.2 Product B
- 9.10.3 GreenPeak Technologies ZigBee STB Sales, Revenue, Price and Gross Margin (2013-2018)
 - 9.10.4 Main Business/Business Overview
- 9.11 Huawei Technologies
- 9.12 Nxp Semiconductors
- 9.13 Pace
- 9.14 Renesas Electronics
- 9.15 Silicon Labs Semiconductor India
- 9.16 STMicroelectronics
- 9.17 Texas Instruments
- 9.18 TiVo
- 9.19 Verizon Communications



9.20 ZTE

10 ZIGBEE STB MAUFACTURING COST ANALYSIS

- 10.1 ZigBee STB Key Raw Materials Analysis
 - 10.1.1 Key Raw Materials
 - 10.1.2 Price Trend of Key Raw Materials
 - 10.1.3 Key Suppliers of Raw Materials
- 10.1.4 Market Concentration Rate of Raw Materials
- 10.2 Proportion of Manufacturing Cost Structure
 - 10.2.1 Raw Materials
 - 10.2.2 Labor Cost
 - 10.2.3 Manufacturing Process Analysis of ZigBee STB
- 10.3 Manufacturing Process Analysis of ZigBee STB

11 INDUSTRIAL CHAIN, SOURCING STRATEGY AND DOWNSTREAM BUYERS

- 11.1 ZigBee STB Industrial Chain Analysis
- 11.2 Upstream Raw Materials Sourcing
- 11.3 Raw Materials Sources of ZigBee STB Major Manufacturers in 2017
- 11.4 Downstream Buyers

12 MARKETING STRATEGY ANALYSIS, DISTRIBUTORS/TRADERS

- 12.1 Marketing Channel
 - 12.1.1 Direct Marketing
 - 12.1.2 Indirect Marketing
 - 12.1.3 Marketing Channel Development Trend
- 12.2 Market Positioning
 - 12.2.1 Pricing Strategy
 - 12.2.2 Brand Strategy
 - 12.2.3 Target Client
- 12.3 Distributors/Traders List

13 MARKET EFFECT FACTORS ANALYSIS

- 13.1 Technology Progress/Risk
 - 13.1.1 Substitutes Threat
 - 13.1.2 Technology Progress in Related Industry



- 13.2 Consumer Needs/Customer Preference Change
- 13.3 Economic/Political Environmental Change

14 GLOBAL ZIGBEE STB MARKET FORECAST (2018-2025)

- 14.1 Global ZigBee STB Sales Volume, Revenue and Price Forecast (2018-2025)
- 14.1.1 Global ZigBee STB Sales Volume and Growth Rate Forecast (2018-2025)
- 14.1.2 Global ZigBee STB Revenue and Growth Rate Forecast (2018-2025)
- 14.1.3 Global ZigBee STB Price and Trend Forecast (2018-2025)
- 14.2 Global ZigBee STB Sales Volume, Revenue and Growth Rate Forecast by Region (2018-2025)
- 14.2.1 Global ZigBee STB Sales Volume and Growth Rate Forecast by Regions (2018-2025)
- 14.2.2 Global ZigBee STB Revenue and Growth Rate Forecast by Regions (2018-2025)
- 14.2.3 United States ZigBee STB Sales Volume, Revenue and Growth Rate Forecast (2018-2025)
- 14.2.4 Europe ZigBee STB Sales Volume, Revenue and Growth Rate Forecast (2018-2025)
- 14.2.5 China ZigBee STB Sales Volume, Revenue and Growth Rate Forecast (2018-2025)
- 14.2.6 Japan ZigBee STB Sales Volume, Revenue and Growth Rate Forecast (2018-2025)
- 14.2.7 Southeast Asia ZigBee STB Sales Volume, Revenue and Growth Rate Forecast (2018-2025)
- 14.2.8 India ZigBee STB Sales Volume, Revenue and Growth Rate Forecast (2018-2025)
- 14.3 Global ZigBee STB Sales Volume, Revenue and Price Forecast by Type (2018-2025)
 - 14.3.1 Global ZigBee STB Sales Forecast by Type (2018-2025)
 - 14.3.2 Global ZigBee STB Revenue Forecast by Type (2018-2025)
- 14.3.3 Global ZigBee STB Price Forecast by Type (2018-2025)
- 14.4 Global ZigBee STB Sales Volume Forecast by Application (2018-2025)

15 RESEARCH FINDINGS AND CONCLUSION

16 APPENDIX

16.1 Methodology/Research Approach



- 16.1.1 Research Programs/Design
- 16.1.2 Market Size Estimation
- 16.1.3 Market Breakdown and Data Triangulation
- 16.2 Data Source
 - 16.2.1 Secondary Sources
 - 16.2.2 Primary Sources
- 16.3 Disclaimer

The report requires updating with new data and is sent in 2-3 business days after order is placed.



List Of Tables

LIST OF TABLES AND FIGURES

Figure Product Picture of ZigBee STB

Figure Global ZigBee STB Sales Volume Comparison (K Units) by Type (2013-2025)

Figure Global ZigBee STB Sales Volume Market Share by Type (Product Category) in 2017

Figure Normal Type Product Picture

Figure Integrated Gateway Type Product Picture

Figure Integrated Gesture Sensing Type Product Picture

Figure Global ZigBee STB Sales Comparison (K Units) by Application (2013-2025)

Figure Global Sales Market Share of ZigBee STB by Application in 2017

Figure Household Examples

Table Key Downstream Customer in Household

Figure Commercial Examples

Table Key Downstream Customer in Commercial

Figure Global ZigBee STB Market Size (Million USD) by Regions (2013-2025)

Figure United States ZigBee STB Revenue (Million USD) and Growth Rate (2013-2025)

Figure Europe ZigBee STB Revenue (Million USD) and Growth Rate (2013-2025)

Figure China ZigBee STB Revenue (Million USD) and Growth Rate (2013-2025)

Figure Japan ZigBee STB Revenue (Million USD) and Growth Rate (2013-2025)

Figure Southeast Asia ZigBee STB Revenue (Million USD) and Growth Rate (2013-2025)

Figure India ZigBee STB Revenue (Million USD) and Growth Rate (2013-2025)

Figure Global ZigBee STB Sales Volume (K Units) and Growth Rate (2013-2025)

Figure Global ZigBee STB Revenue (Million USD) and Growth Rate (2013-2025)

Figure Global Market Major Players ZigBee STB Sales Volume (K Units) (2013-2018)

Table Global ZigBee STB Sales (K Units) of Key Players/Suppliers (2013-2018)

Table Global ZigBee STB Sales Share by Players/Suppliers (2013-2018)

Figure 2017 ZigBee STB Sales Share by Players/Suppliers

Figure 2017 ZigBee STB Sales Share by Players/Suppliers

Figure Global ZigBee STB Revenue (Million USD) by Players/Suppliers (2013-2018)

Table Global ZigBee STB Revenue (Million USD) by Players/Suppliers (2013-2018)

Table Global ZigBee STB Revenue Share by Players/Suppliers (2013-2018)

Table 2017 Global ZigBee STB Revenue Share by Players

Table 2017 Global ZigBee STB Revenue Share by Players

Table Global ZigBee STB Sales (K Units) and Market Share by Type (2013-2018)

Table Global ZigBee STB Sales Share (K Units) by Type (2013-2018)



Figure Sales Market Share of ZigBee STB by Type (2013-2018)

Figure Global ZigBee STB Sales Growth Rate by Type (2013-2018)

Table Global ZigBee STB Revenue (Million USD) and Market Share by Type (2013-2018)

Table Global ZigBee STB Revenue Share by Type (2013-2018)

Figure Revenue Market Share of ZigBee STB by Type (2013-2018)

Figure Global ZigBee STB Revenue Growth Rate by Type (2013-2018)

Table Global ZigBee STB Sales Volume (K Units) and Market Share by Region (2013-2018)

Table Global ZigBee STB Sales Share by Region (2013-2018)

Figure Sales Market Share of ZigBee STB by Region (2013-2018)

Figure Global ZigBee STB Sales Growth Rate by Region in 2017

Table Global ZigBee STB Revenue (Million USD) and Market Share by Region (2013-2018)

Table Global ZigBee STB Revenue Share (%) by Region (2013-2018)

Figure Revenue Market Share of ZigBee STB by Region (2013-2018)

Figure Global ZigBee STB Revenue Growth Rate by Region in 2017

Table Global ZigBee STB Revenue (Million USD) and Market Share by Region (2013-2018)

Table Global ZigBee STB Revenue Share (%) by Region (2013-2018)

Figure Revenue Market Share of ZigBee STB by Region (2013-2018)

Figure Global ZigBee STB Revenue Market Share by Region in 2017

Table Global ZigBee STB Sales Volume (K Units) and Market Share by Application (2013-2018)

Table Global ZigBee STB Sales Share (%) by Application (2013-2018)

Figure Sales Market Share of ZigBee STB by Application (2013-2018)

Figure Global ZigBee STB Sales Market Share by Application (2013-2018)

Figure United States ZigBee STB Sales (K Units) and Growth Rate (2013-2018)

Figure United States ZigBee STB Revenue (Million USD) and Growth Rate (2013-2018)

Figure United States ZigBee STB Sales Price (USD/Unit) Trend (2013-2018)

Table United States ZigBee STB Sales Volume (K Units) by Players (2013-2018)

Table United States ZigBee STB Sales Volume Market Share by Players (2013-2018)

Figure United States ZigBee STB Sales Volume Market Share by Players in 2017

Table United States ZigBee STB Sales Volume (K Units) by Type (2013-2018)

Table United States ZigBee STB Sales Volume Market Share by Type (2013-2018)

Figure United States ZigBee STB Sales Volume Market Share by Type in 2017

Table United States ZigBee STB Sales Volume (K Units) by Application (2013-2018)

Table United States ZigBee STB Sales Volume Market Share by Application (2013-2018)



Figure United States ZigBee STB Sales Volume Market Share by Application in 2017 Figure Europe ZigBee STB Sales (K Units) and Growth Rate (2013-2018) Figure Europe ZigBee STB Revenue (Million USD) and Growth Rate (2013-2018) Figure Europe ZigBee STB Sales Price (USD/Unit) Trend (2013-2018) Table Europe ZigBee STB Sales Volume (K Units) by Players (2013-2018) Table Europe ZigBee STB Sales Volume Market Share by Players (2013-2018) Figure Europe ZigBee STB Sales Volume Market Share by Players in 2017 Table Europe ZigBee STB Sales Volume (K Units) by Type (2013-2018) Table Europe ZigBee STB Sales Volume Market Share by Type (2013-2018) Figure Europe ZigBee STB Sales Volume Market Share by Type in 2017 Table Europe ZigBee STB Sales Volume (K Units) by Application (2013-2018) Table Europe ZigBee STB Sales Volume Market Share by Application (2013-2018) Figure Europe ZigBee STB Sales Volume Market Share by Application in 2017 Figure China ZigBee STB Sales (K Units) and Growth Rate (2013-2018) Figure China ZigBee STB Revenue (Million USD) and Growth Rate (2013-2018) Figure China ZigBee STB Sales Price (USD/Unit) Trend (2013-2018) Table China ZigBee STB Sales Volume (K Units) by Players (2013-2018) Table China ZigBee STB Sales Volume Market Share by Players (2013-2018) Figure China ZigBee STB Sales Volume Market Share by Players in 2017 Table China ZigBee STB Sales Volume (K Units) by Type (2013-2018) Table China ZigBee STB Sales Volume Market Share by Type (2013-2018) Figure China ZigBee STB Sales Volume Market Share by Type in 2017 Table China ZigBee STB Sales Volume (K Units) by Application (2013-2018) Table China ZigBee STB Sales Volume Market Share by Application (2013-2018) Figure China ZigBee STB Sales Volume Market Share by Application in 2017 Figure Japan ZigBee STB Sales (K Units) and Growth Rate (2013-2018) Figure Japan ZigBee STB Revenue (Million USD) and Growth Rate (2013-2018) Figure Japan ZigBee STB Sales Price (USD/Unit) Trend (2013-2018) Table Japan ZigBee STB Sales Volume (K Units) by Players (2013-2018) Table Japan ZigBee STB Sales Volume Market Share by Players (2013-2018) Figure Japan ZigBee STB Sales Volume Market Share by Players in 2017 Table Japan ZigBee STB Sales Volume (K Units) by Type (2013-2018) Table Japan ZigBee STB Sales Volume Market Share by Type (2013-2018) Figure Japan ZigBee STB Sales Volume Market Share by Type in 2017 Table Japan ZigBee STB Sales Volume (K Units) by Application (2013-2018) Table Japan ZigBee STB Sales Volume Market Share by Application (2013-2018) Figure Japan ZigBee STB Sales Volume Market Share by Application in 2017 Figure Southeast Asia ZigBee STB Sales (K Units) and Growth Rate (2013-2018) Figure Southeast Asia ZigBee STB Revenue (Million USD) and Growth Rate



(2013-2018)

Figure Southeast Asia ZigBee STB Sales Price (USD/Unit) Trend (2013-2018)

Table Southeast Asia ZigBee STB Sales Volume (K Units) by Players (2013-2018)

Table Southeast Asia ZigBee STB Sales Volume Market Share by Players (2013-2018)

Figure Southeast Asia ZigBee STB Sales Volume Market Share by Players in 2017

Table Southeast Asia ZigBee STB Sales Volume (K Units) by Type (2013-2018)

Table Southeast Asia ZigBee STB Sales Volume Market Share by Type (2013-2018)

Figure Southeast Asia ZigBee STB Sales Volume Market Share by Type in 2017

Table Southeast Asia ZigBee STB Sales Volume (K Units) by Application (2013-2018)

Table Southeast Asia ZigBee STB Sales Volume Market Share by Application (2013-2018)

Figure Southeast Asia ZigBee STB Sales Volume Market Share by Application in 2017

Figure India ZigBee STB Sales (K Units) and Growth Rate (2013-2018)

Figure India ZigBee STB Revenue (Million USD) and Growth Rate (2013-2018)

Figure India ZigBee STB Sales Price (USD/Unit) Trend (2013-2018)

Table India ZigBee STB Sales Volume (K Units) by Players (2013-2018)

Table India ZigBee STB Sales Volume Market Share by Players (2013-2018)

Figure India ZigBee STB Sales Volume Market Share by Players in 2017

Table India ZigBee STB Sales Volume (K Units) by Type (2013-2018)

Table India ZigBee STB Sales Volume Market Share by Type (2013-2018)

Figure India ZigBee STB Sales Volume Market Share by Type in 2017

Table India ZigBee STB Sales Volume (K Units) by Application (2013-2018)

Table India ZigBee STB Sales Volume Market Share by Application (2013-2018)

Figure India ZigBee STB Sales Volume Market Share by Application in 2017

Table ADB (Advanced Digital Broadcast) Basic Information List

Table ADB (Advanced Digital Broadcast) ZigBee STB Sales (K Units), Revenue (Million USD), Price (USD/Unit) and Gross Margin (2013-2018)

Figure ADB (Advanced Digital Broadcast) ZigBee STB Sales Growth Rate (2013-2018)

Figure ADB (Advanced Digital Broadcast) ZigBee STB Sales Global Market Share (2013-2018)

Figure ADB (Advanced Digital Broadcast) ZigBee STB Revenue Global Market Share (2013-2018)

Table AirTies Basic Information List

Table AirTies ZigBee STB Sales (K Units), Revenue (Million USD), Price (USD/Unit) and Gross Margin (2013-2018)

Figure AirTies ZigBee STB Sales Growth Rate (2013-2018)

Figure AirTies ZigBee STB Sales Global Market Share (2013-2018)

Figure AirTies ZigBee STB Revenue Global Market Share (2013-2018)

Table ARRIS Group Basic Information List



Table ARRIS Group ZigBee STB Sales (K Units), Revenue (Million USD), Price (USD/Unit) and Gross Margin (2013-2018)

Figure ARRIS Group ZigBee STB Sales Growth Rate (2013-2018)

Figure ARRIS Group ZigBee STB Sales Global Market Share (2013-2018

Figure ARRIS Group ZigBee STB Revenue Global Market Share (2013-2018)

Table Atmel Basic Information List

Table Atmel ZigBee STB Sales (K Units), Revenue (Million USD), Price (USD/Unit) and Gross Margin (2013-2018)

Figure Atmel ZigBee STB Sales Growth Rate (2013-2018)

Figure Atmel ZigBee STB Sales Global Market Share (2013-2018)

Figure Atmel ZigBee STB Revenue Global Market Share (2013-2018)

Table Cisco Systems Basic Information List

Table Cisco Systems ZigBee STB Sales (K Units), Revenue (Million USD), Price (USD/Unit) and Gross Margin (2013-2018)

Figure Cisco Systems ZigBee STB Sales Growth Rate (2013-2018)

Figure Cisco Systems ZigBee STB Sales Global Market Share (2013-2018)

Figure Cisco Systems ZigBee STB Revenue Global Market Share (2013-2018)

Table Comcast Basic Information List

Table Comcast ZigBee STB Sales (K Units), Revenue (Million USD), Price (USD/Unit) and Gross Margin (2013-2018)

Figure Comcast ZigBee STB Sales Growth Rate (2013-2018)

Figure Comcast ZigBee STB Sales Global Market Share (2013-2018

Figure Comcast ZigBee STB Revenue Global Market Share (2013-2018)

Table Digi International Basic Information List

Table Digi International ZigBee STB Sales (K Units), Revenue (Million USD), Price (USD/Unit) and Gross Margin (2013-2018)

Figure Digi International ZigBee STB Sales Growth Rate (2013-2018)

Figure Digi International ZigBee STB Sales Global Market Share (2013-2018)

Figure Digi International ZigBee STB Revenue Global Market Share (2013-2018)

Table EchoStar Basic Information List

Table EchoStar ZigBee STB Sales (K Units), Revenue (Million USD), Price (USD/Unit) and Gross Margin (2013-2018)

Figure EchoStar ZigBee STB Sales Growth Rate (2013-2018)

Figure EchoStar ZigBee STB Sales Global Market Share (2013-2018

Figure EchoStar ZigBee STB Revenue Global Market Share (2013-2018)

Table Freescale Semiconductor Basic Information List

Table Freescale Semiconductor ZigBee STB Sales (K Units), Revenue (Million USD),

Price (USD/Unit) and Gross Margin (2013-2018)

Figure Freescale Semiconductor ZigBee STB Sales Growth Rate (2013-2018)



Figure Freescale Semiconductor ZigBee STB Sales Global Market Share (2013-2018) Figure Freescale Semiconductor ZigBee STB Revenue Global Market Share (2013-2018)

Table GreenPeak Technologies Basic Information List

Table GreenPeak Technologies ZigBee STB Sales (K Units), Revenue (Million USD),

Price (USD/Unit) and Gross Margin (2013-2018)

Figure GreenPeak Technologies ZigBee STB Sales Growth Rate (2013-2018)

Figure GreenPeak Technologies ZigBee STB Sales Global Market Share (2013-2018)

Figure GreenPeak Technologies ZigBee STB Revenue Global Market Share (2013-2018)

Table Huawei Technologies Basic Information List

Table Nxp Semiconductors Basic Information List

Table Pace Basic Information List

Table Renesas Electronics Basic Information List

Table Silicon Labs Semiconductor India Basic Information List

Table STMicroelectronics Basic Information List

Table Texas Instruments Basic Information List

Table TiVo Basic Information List

Table Verizon Communications Basic Information List

Table ZTE Basic Information List

Table Production Base and Market Concentration Rate of Raw Material

Figure Price Trend of Key Raw Materials

Table Key Suppliers of Raw Materials

Figure Manufacturing Cost Structure of ZigBee STB

Figure Manufacturing Process Analysis of ZigBee STB

Figure ZigBee STB Industrial Chain Analysis

Table Raw Materials Sources of ZigBee STB Major Players in 2017

Table Major Buyers of ZigBee STB

Table Distributors/Traders List

Figure Global ZigBee STB Sales Volume (K Units) and Growth Rate Forecast (2018-2025)

Figure Global ZigBee STB Revenue (Million USD) and Growth Rate Forecast (2018-2025)

Figure Global ZigBee STB Price (USD/Unit) and Trend Forecast (2018-2025)

Table Global ZigBee STB Sales Volume (K Units) Forecast by Regions (2018-2025)

Figure Global ZigBee STB Sales Volume Market Share Forecast by Regions (2018-2025)

Figure Global ZigBee STB Sales Volume Market Share Forecast by Regions in 2025 Table Global ZigBee STB Revenue (Million USD) Forecast by Regions (2018-2025)



Figure Global ZigBee STB Revenue Market Share Forecast by Regions (2018-2025) Figure Global ZigBee STB Revenue Market Share Forecast by Regions in 2025 Figure United States ZigBee STB Sales Volume (K Units) and Growth Rate Forecast

(2018-2025)

Figure United States ZigBee STB Revenue (Million USD) and Growth Rate Forecast (2018-2025)

Figure Europe ZigBee STB Sales Volume (K Units) and Growth Rate Forecast (2018-2025)

Figure Europe ZigBee STB Revenue and Growth Rate Forecast (2018-2025)

Figure China ZigBee STB Sales Volume (K Units) and Growth Rate Forecast (2018-2025)

Figure China ZigBee STB Revenue (Million USD) and Growth Rate Forecast (2018-2025)

Figure Japan ZigBee STB Sales Volume (K Units) and Growth Rate Forecast (2018-2025)

Figure Japan ZigBee STB Revenue (Million USD) and Growth Rate Forecast (2018-2025)

Figure Southeast Asia ZigBee STB Sales Volume (K Units) and Growth Rate Forecast (2018-2025)

Figure Southeast Asia ZigBee STB Revenue (Million USD) and Growth Rate Forecast (2018-2025)

Figure India ZigBee STB Sales Volume (K Units) and Growth Rate Forecast (2018-2025)

Figure India ZigBee STB Revenue (Million USD) and Growth Rate Forecast (2018-2025)

Table Global ZigBee STB Sales (K Units) Forecast by Type (2018-2025)

Figure Global ZigBee STB Sales Volume Market Share Forecast by Type (2018-2025)

Table Global ZigBee STB Revenue (Million USD) Forecast by Type (2018-2025)

Figure Global ZigBee STB Revenue Market Share Forecast by Type (2018-2025)

Table Global ZigBee STB Price (USD/Unit) Forecast by Type (2018-2025)

Table Global ZigBee STB Sales (K Units) Forecast by Application (2018-2025)

Figure Global ZigBee STB Sales Market Share Forecast by Application (2018-2025)

Table Research Programs/Design for This Report

Figure Bottom-up and Top-down Approaches for This Report

Figure Data Triangulation

Table Key Data Information from Secondary Sources

Table Key Data Information from Primary Sources



I would like to order

Product name: Global ZigBee STB Sales Market Report 2018

Product link: https://marketpublishers.com/r/GE7C767EAA9EN.html

Price: US\$ 4,000.00 (Single User License / Electronic Delivery)

If you want to order Corporate License or Hard Copy, please, contact our Customer

Service:

info@marketpublishers.com

Payment

First name: Last name:

To pay by Credit Card (Visa, MasterCard, American Express, PayPal), please, click button on product page https://marketpublishers.com/r/GE7C767EAA9EN.html

To pay by Wire Transfer, please, fill in your contact details in the form below:

Email:	
Company:	
Address:	
City:	
Zip code:	
Country:	
Tel:	
Fax:	
Your message:	
	**All fields are required
	Custumer signature

Please, note that by ordering from marketpublishers.com you are agreeing to our Terms & Conditions at https://marketpublishers.com/docs/terms.html

To place an order via fax simply print this form, fill in the information below and fax the completed form to +44 20 7900 3970