

# Global Wood Coating Market Professional Survey Report 2018

https://marketpublishers.com/r/G75F3438C36EN.html

Date: June 2018

Pages: 125

Price: US\$ 3,500.00 (Single User License)

ID: G75F3438C36EN

### **Abstracts**

This report studies the global Wood Coating market status and forecast, categorizes the global Wood Coating market size (value & volume) by manufacturers, type, application, and region. This report focuses on the top manufacturers in North America, Europe, Japan, China, India, Southeast Asia and other regions (Central & South America, and Middle East & Africa).

Wood Coating is coating for wood products, widely used in furniture, doors, windows, floors, wainscoting, wooden musical instruments, sporting goods, stationery, toys, and etc.

The Wood Coating industry has developed maturely all over the world, with full competition and challenges. The industry concentration is low for the key manufacturers producing wood coating products throughout the world. The key manufacturers are growing stronger through merger and acquisition. The key manufacturers are mainly in China, Europe, USA, and Japan etc. e.g. Akzo Nobel, PPG Industrial Coatings, Nippon Paint, Valspar Corporation, Sherwin Williams, San Marco Group, RPM Inc, Brillux, Tikkurila, Henkel etc.

At present, China has the largest production share in the world with 28.79%; USA is the second, with 22.48%, and then Europe, 19.64%.

The wood price is easily affected by the raw materials and the downstream demand. The raw materials are affected by the global oil price, so the future is full of uncertainty.

The global Wood Coating market is valued at 8740 million US\$ in 2017 and will reach 13100 million US\$ by the end of 2025, growing at a CAGR of 5.9% during 2018-2025.

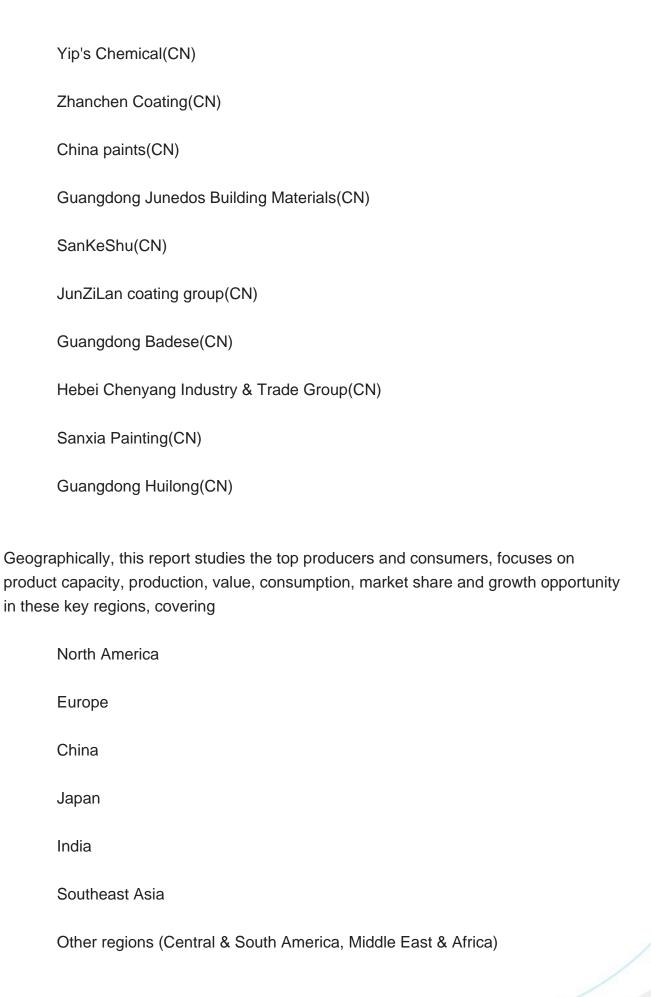
The major manufacturers covered in this report

Akzo Nobel(NL)



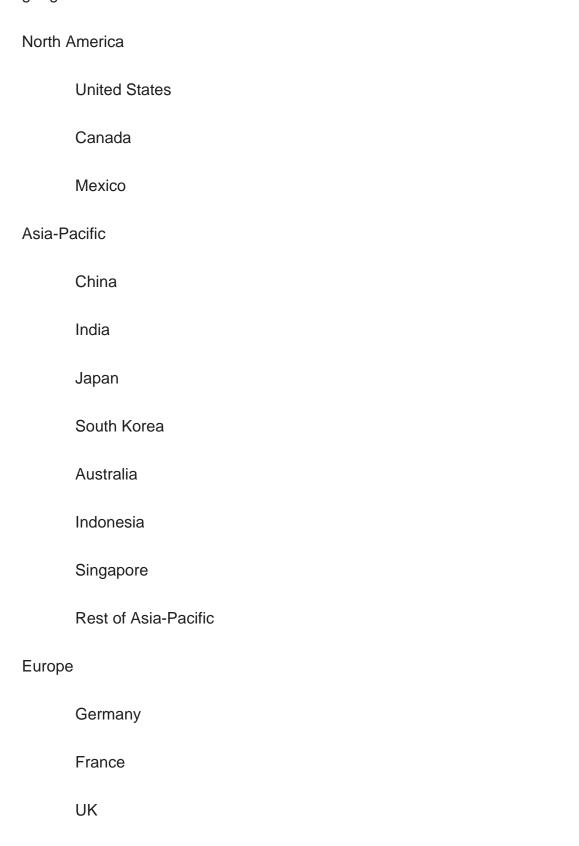
PPG Industrial Coatings(US)
Nippon Paint(JP)
Valspar Corporation(US)
Sherwin Williams(US)
San Marco Group(IT)
RPM Inc(US)
Brillux(DE)
Tikkurila(FI)
Henkel(DE)
Diamond Vogel Paint(US)
Kansai Paint(JP)
Basf(US)
Craig & Rose(UK)
Dupont(US)
Meffert AG(DE)
Taihog Group(TW)
Sacal(UK)
Hempel(DK)
Carpoly Chemical(CN)





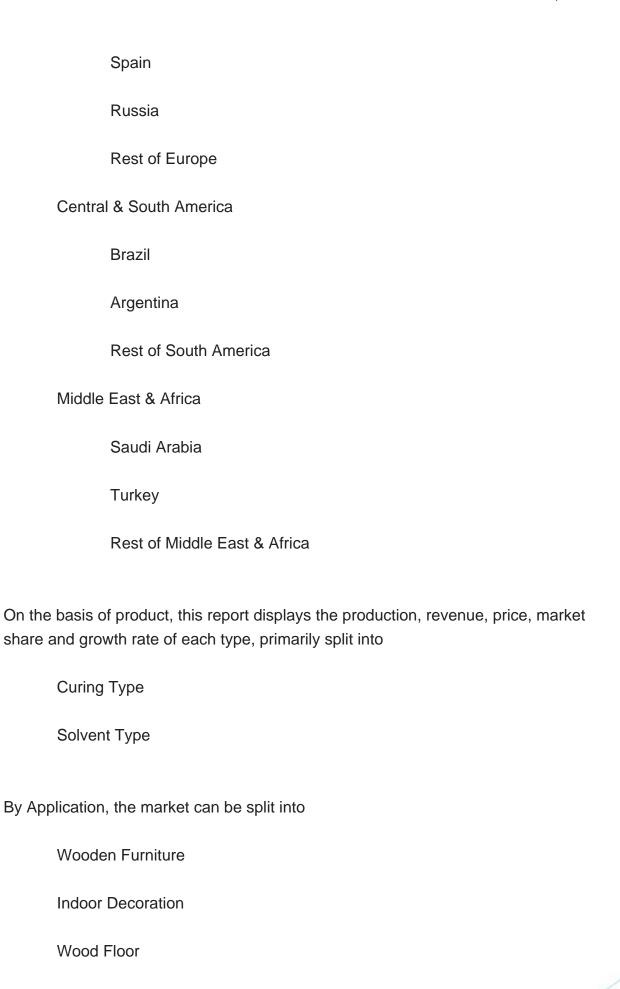


We can also provide the customized separate regional or country-level reports, for the following regions:



Italy







Wooden Toys

Wooden Outdoor

Others

The study objectives of this report are:

To analyze and study the global Wood Coating capacity, production, value, consumption, status (2013-2017) and forecast (2018-2025);

Focuses on the key Wood Coating manufacturers, to study the capacity, production, value, market share and development plans in future.

Focuses on the global key manufacturers, to define, describe and analyze the market competition landscape, SWOT analysis.

To define, describe and forecast the market by type, application and region.

To analyze the global and key regions market potential and advantage, opportunity and challenge, restraints and risks.

To identify significant trends and factors driving or inhibiting the market growth.

To analyze the opportunities in the market for stakeholders by identifying the high growth segments.

To strategically analyze each submarket with respect to individual growth trend and their contribution to the market.

To analyze competitive developments such as expansions, agreements, new product launches, and acquisitions in the market.

To strategically profile the key players and comprehensively analyze their growth strategies.

In this study, the years considered to estimate the market size of Wood Coating are as



#### follows:

History Year: 2013-2017

Base Year: 2017

Estimated Year: 2018

Forecast Year 2018 to 2025

For the data information by region, company, type and application, 2017 is considered as the base year. Whenever data information was unavailable for the base year, the prior year has been considered.

Key Stakeholders
Wood Coating Manufacturers
Wood Coating Distributors/Traders/Wholesalers
Wood Coating Subcomponent Manufacturers
Industry Association
Downstream Vendors

#### **Available Customizations**

With the given market data, QYResearch offers customizations according to the company's specific needs. The following customization options are available for the report:

Regional and country-level analysis of the Wood Coating market, by end-use.

Detailed analysis and profiles of additional market players.



### **Contents**

Global Wood Coating Market Professional Survey Report 2018

#### 1 INDUSTRY OVERVIEW OF WOOD COATING

- 1.1 Definition and Specifications of Wood Coating
  - 1.1.1 Definition of Wood Coating
  - 1.1.2 Specifications of Wood Coating
- 1.2 Classification of Wood Coating
  - 1.2.1 Curing Type
  - 1.2.2 Solvent Type
- 1.3 Applications of Wood Coating
  - 1.3.1 Wooden Furniture
  - 1.3.2 Indoor Decoration
  - 1.3.3 Wood Floor
  - 1.3.4 Wooden Toys
  - 1.3.5 Wooden Outdoor
  - 1.3.6 Others
- 1.4 Market Segment by Regions
  - 1.4.1 North America
  - 1.4.2 Europe
  - 1.4.3 China
  - 1.4.4 Japan
- 1.4.5 Southeast Asia
- 1.4.6 India

#### 2 MANUFACTURING COST STRUCTURE ANALYSIS OF WOOD COATING

- 2.1 Raw Material and Suppliers
- 2.2 Manufacturing Cost Structure Analysis of Wood Coating
- 2.3 Manufacturing Process Analysis of Wood Coating
- 2.4 Industry Chain Structure of Wood Coating

# 3 TECHNICAL DATA AND MANUFACTURING PLANTS ANALYSIS OF WOOD COATING

3.1 Capacity and Commercial Production Date of Global Wood Coating Major Manufacturers in 2017



- 3.2 Manufacturing Plants Distribution of Global Wood Coating Major Manufacturers in 2017
- 3.3 R&D Status and Technology Source of Global Wood Coating Major Manufacturers in 2017
- 3.4 Raw Materials Sources Analysis of Global Wood Coating Major Manufacturers in 2017

#### 4 GLOBAL WOOD COATING OVERALL MARKET OVERVIEW

- 4.1 2013-2018E Overall Market Analysis
- 4.2 Capacity Analysis
  - 4.2.1 2013-2018E Global Wood Coating Capacity and Growth Rate Analysis
- 4.2.2 2017 Wood Coating Capacity Analysis (Company Segment)
- 4.3 Sales Analysis
  - 4.3.1 2013-2018E Global Wood Coating Sales and Growth Rate Analysis
  - 4.3.2 2017 Wood Coating Sales Analysis (Company Segment)
- 4.4 Sales Price Analysis
  - 4.4.1 2013-2018E Global Wood Coating Sales Price
  - 4.4.2 2017 Wood Coating Sales Price Analysis (Company Segment)

#### **5 WOOD COATING REGIONAL MARKET ANALYSIS**

- 5.1 North America Wood Coating Market Analysis
  - 5.1.1 North America Wood Coating Market Overview
- 5.1.2 North America 2013-2018E Wood Coating Local Supply, Import, Export, Local Consumption Analysis
  - 5.1.3 North America 2013-2018E Wood Coating Sales Price Analysis
  - 5.1.4 North America 2017 Wood Coating Market Share Analysis
- 5.2 Europe Wood Coating Market Analysis
  - 5.2.1 Europe Wood Coating Market Overview
- 5.2.2 Europe 2013-2018E Wood Coating Local Supply, Import, Export, Local Consumption Analysis
- 5.2.3 Europe 2013-2018E Wood Coating Sales Price Analysis
- 5.2.4 Europe 2017 Wood Coating Market Share Analysis
- 5.3 China Wood Coating Market Analysis
  - 5.3.1 China Wood Coating Market Overview
- 5.3.2 China 2013-2018E Wood Coating Local Supply, Import, Export, Local Consumption Analysis
  - 5.3.3 China 2013-2018E Wood Coating Sales Price Analysis



- 5.3.4 China 2017 Wood Coating Market Share Analysis
- 5.4 Japan Wood Coating Market Analysis
- 5.4.1 Japan Wood Coating Market Overview
- 5.4.2 Japan 2013-2018E Wood Coating Local Supply, Import, Export, Local Consumption Analysis
- 5.4.3 Japan 2013-2018E Wood Coating Sales Price Analysis
- 5.4.4 Japan 2017 Wood Coating Market Share Analysis
- 5.5 Southeast Asia Wood Coating Market Analysis
  - 5.5.1 Southeast Asia Wood Coating Market Overview
- 5.5.2 Southeast Asia 2013-2018E Wood Coating Local Supply, Import, Export, Local Consumption Analysis
  - 5.5.3 Southeast Asia 2013-2018E Wood Coating Sales Price Analysis
  - 5.5.4 Southeast Asia 2017 Wood Coating Market Share Analysis
- 5.6 India Wood Coating Market Analysis
  - 5.6.1 India Wood Coating Market Overview
- 5.6.2 India 2013-2018E Wood Coating Local Supply, Import, Export, Local Consumption Analysis
  - 5.6.3 India 2013-2018E Wood Coating Sales Price Analysis
- 5.6.4 India 2017 Wood Coating Market Share Analysis

# 6 GLOBAL 2013-2018E WOOD COATING SEGMENT MARKET ANALYSIS (BY TYPE)

- 6.1 Global 2013-2018E Wood Coating Sales by Type
- 6.2 Different Types of Wood Coating Product Interview Price Analysis
- 6.3 Different Types of Wood Coating Product Driving Factors Analysis
- 6.3.1 Curing Type Growth Driving Factor Analysis
- 6.3.2 Solvent Type Growth Driving Factor Analysis

# 7 GLOBAL 2013-2018E WOOD COATING SEGMENT MARKET ANALYSIS (BY APPLICATION)

- 7.1 Global 2013-2018E Wood Coating Consumption by Application
- 7.2 Different Application of Wood Coating Product Interview Price Analysis
- 7.3 Different Application of Wood Coating Product Driving Factors Analysis
- 7.3.1 Wooden Furniture of Wood Coating Growth Driving Factor Analysis
- 7.3.2 Indoor Decoration of Wood Coating Growth Driving Factor Analysis
- 7.3.3 Wood Floor of Wood Coating Growth Driving Factor Analysis
- 7.3.4 Wooden Toys of Wood Coating Growth Driving Factor Analysis



- 7.3.5 Wooden Outdoor of Wood Coating Growth Driving Factor Analysis
- 7.3.6 Others of Wood Coating Growth Driving Factor Analysis

#### 8 MAJOR MANUFACTURERS ANALYSIS OF WOOD COATING

- 8.1 Akzo Nobel(NL)
  - 8.1.1 Company Profile
  - 8.1.2 Product Picture and Specifications
    - 8.1.2.1 Product A
    - 8.1.2.2 Product B
- 8.1.3 Akzo Nobel(NL) 2017 Wood Coating Sales, Ex-factory Price, Revenue, Gross Margin Analysis
  - 8.1.4 Akzo Nobel(NL) 2017 Wood Coating Business Region Distribution Analysis
- 8.2 PPG Industrial Coatings(US)
  - 8.2.1 Company Profile
  - 8.2.2 Product Picture and Specifications
    - 8.2.2.1 Product A
    - 8.2.2.2 Product B
- 8.2.3 PPG Industrial Coatings(US) 2017 Wood Coating Sales, Ex-factory Price, Revenue, Gross Margin Analysis
- 8.2.4 PPG Industrial Coatings(US) 2017 Wood Coating Business Region Distribution Analysis
- 8.3 Nippon Paint(JP)
  - 8.3.1 Company Profile
  - 8.3.2 Product Picture and Specifications
    - 8.3.2.1 Product A
    - 8.3.2.2 Product B
- 8.3.3 Nippon Paint(JP) 2017 Wood Coating Sales, Ex-factory Price, Revenue, Gross Margin Analysis
- 8.3.4 Nippon Paint(JP) 2017 Wood Coating Business Region Distribution Analysis
- 8.4 Valspar Corporation(US)
  - 8.4.1 Company Profile
  - 8.4.2 Product Picture and Specifications
    - 8.4.2.1 Product A
    - 8.4.2.2 Product B
- 8.4.3 Valspar Corporation(US) 2017 Wood Coating Sales, Ex-factory Price, Revenue, Gross Margin Analysis
- 8.4.4 Valspar Corporation(US) 2017 Wood Coating Business Region Distribution Analysis



- 8.5 Sherwin Williams(US)
  - 8.5.1 Company Profile
  - 8.5.2 Product Picture and Specifications
    - 8.5.2.1 Product A
    - 8.5.2.2 Product B
- 8.5.3 Sherwin Williams(US) 2017 Wood Coating Sales, Ex-factory Price, Revenue,

#### **Gross Margin Analysis**

- 8.5.4 Sherwin Williams(US) 2017 Wood Coating Business Region Distribution Analysis
- 8.6 San Marco Group(IT)
  - 8.6.1 Company Profile
  - 8.6.2 Product Picture and Specifications
    - 8.6.2.1 Product A
    - 8.6.2.2 Product B
- 8.6.3 San Marco Group(IT) 2017 Wood Coating Sales, Ex-factory Price, Revenue,

### **Gross Margin Analysis**

- 8.6.4 San Marco Group(IT) 2017 Wood Coating Business Region Distribution Analysis
- 8.7 RPM Inc(US)
  - 8.7.1 Company Profile
  - 8.7.2 Product Picture and Specifications
    - 8.7.2.1 Product A
    - 8.7.2.2 Product B
- 8.7.3 RPM Inc(US) 2017 Wood Coating Sales, Ex-factory Price, Revenue, Gross Margin Analysis
- 8.7.4 RPM Inc(US) 2017 Wood Coating Business Region Distribution Analysis
- 8.8 Brillux(DE)
  - 8.8.1 Company Profile
  - 8.8.2 Product Picture and Specifications
    - 8.8.2.1 Product A
    - 8.8.2.2 Product B
- 8.8.3 Brillux(DE) 2017 Wood Coating Sales, Ex-factory Price, Revenue, Gross Margin Analysis
- 8.8.4 Brillux(DE) 2017 Wood Coating Business Region Distribution Analysis
- 8.9 Tikkurila(FI)
  - 8.9.1 Company Profile
  - 8.9.2 Product Picture and Specifications
    - 8.9.2.1 Product A
    - 8.9.2.2 Product B
- 8.9.3 Tikkurila(FI) 2017 Wood Coating Sales, Ex-factory Price, Revenue, Gross Margin Analysis



- 8.9.4 Tikkurila(FI) 2017 Wood Coating Business Region Distribution Analysis
- 8.10 Henkel(DE)
  - 8.10.1 Company Profile
  - 8.10.2 Product Picture and Specifications
    - 8.10.2.1 Product A
    - 8.10.2.2 Product B
- 8.10.3 Henkel(DE) 2017 Wood Coating Sales, Ex-factory Price, Revenue, Gross Margin Analysis
  - 8.10.4 Henkel(DE) 2017 Wood Coating Business Region Distribution Analysis
- 8.11 Diamond Vogel Paint(US)
- 8.12 Kansai Paint(JP)
- 8.13 Basf(US)
- 8.14 Craig & Rose(UK)
- 8.15 Dupont(US)
- 8.16 Meffert AG(DE)
- 8.17 Taihog Group(TW)
- 8.18 Sacal(UK)
- 8.19 Hempel(DK)
- 8.20 Carpoly Chemical(CN)
- 8.21 Yip's Chemical(CN)
- 8.22 Zhanchen Coating(CN)
- 8.23 China paints(CN)
- 8.24 Guangdong Junedos Building Materials(CN)
- 8.25 SanKeShu(CN)
- 8.26 JunZiLan coating group(CN)
- 8.27 Guangdong Badese(CN)
- 8.28 Hebei Chenyang Industry & Trade Group(CN)
- 8.29 Sanxia Painting(CN)
- 8.30 Guangdong Huilong(CN)

#### 9 DEVELOPMENT TREND OF ANALYSIS OF WOOD COATING MARKET

- 9.1 Global Wood Coating Market Trend Analysis
  - 9.1.1 Global 2018-2025 Wood Coating Market Size (Volume and Value) Forecast
  - 9.1.2 Global 2018-2025 Wood Coating Sales Price Forecast
- 9.2 Wood Coating Regional Market Trend
  - 9.2.1 North America 2018-2025 Wood Coating Consumption Forecast
  - 9.2.2 Europe 2018-2025 Wood Coating Consumption Forecast
  - 9.2.3 China 2018-2025 Wood Coating Consumption Forecast



- 9.2.4 Japan 2018-2025 Wood Coating Consumption Forecast
- 9.2.5 Southeast Asia 2018-2025 Wood Coating Consumption Forecast
- 9.2.6 India 2018-2025 Wood Coating Consumption Forecast
- 9.3 Wood Coating Market Trend (Product Type)
- 9.4 Wood Coating Market Trend (Application)

#### 10 WOOD COATING MARKETING TYPE ANALYSIS

- 10.1 Wood Coating Regional Marketing Type Analysis
- 10.2 Wood Coating International Trade Type Analysis
- 10.3 Traders or Distributors with Contact Information of Wood Coating by Region
- 10.4 Wood Coating Supply Chain Analysis

#### 11 CONSUMERS ANALYSIS OF WOOD COATING

- 11.1 Consumer 1 Analysis
- 11.2 Consumer 2 Analysis
- 11.3 Consumer 3 Analysis
- 11.4 Consumer 4 Analysis

# 12 CONCLUSION OF THE GLOBAL WOOD COATING MARKET PROFESSIONAL SURVEY REPORT 2017

Methodology
Analyst Introduction
Data Source

The report requires updating with new data and is sent in 2-3 business days after order is placed.



### **List Of Tables**

#### LIST OF TABLES AND FIGURES

Figure Picture of Wood Coating

Table Product Specifications of Wood Coating

Table Classification of Wood Coating

Figure Global Production Market Share of Wood Coating by Type in 2017

Figure Curing Type Picture

Table Major Manufacturers of Curing Type

Figure Solvent Type Picture

Table Major Manufacturers of Solvent Type

**Table Applications of Wood Coating** 

Figure Global Consumption Volume Market Share of Wood Coating by Application in 2017

Figure Wooden Furniture Examples

Table Major Consumers in Wooden Furniture

Figure Indoor Decoration Examples

Table Major Consumers in Indoor Decoration

Figure Wood Floor Examples

Table Major Consumers in Wood Floor

Figure Wooden Toys Examples

Table Major Consumers in Wooden Toys

Figure Wooden Outdoor Examples

Table Major Consumers in Wooden Outdoor

Figure Others Examples

Table Major Consumers in Others

Figure Market Share of Wood Coating by Regions

Figure North America Wood Coating Market Size (Million USD) (2013-2025)

Figure Europe Wood Coating Market Size (Million USD) (2013-2025)

Figure China Wood Coating Market Size (Million USD) (2013-2025)

Figure Japan Wood Coating Market Size (Million USD) (2013-2025)

Figure Southeast Asia Wood Coating Market Size (Million USD) (2013-2025)

Figure India Wood Coating Market Size (Million USD) (2013-2025)

Table Wood Coating Raw Material and Suppliers

Table Manufacturing Cost Structure Analysis of Wood Coating in 2017

Figure Manufacturing Process Analysis of Wood Coating

Figure Industry Chain Structure of Wood Coating

Table Capacity and Commercial Production Date of Global Wood Coating Major



Manufacturers in 2017

Table Manufacturing Plants Distribution of Global Wood Coating Major Manufacturers in 2017

Table R&D Status and Technology Source of Global Wood Coating Major Manufacturers in 2017

Table Raw Materials Sources Analysis of Global Wood Coating Major Manufacturers in 2017

Table Global Capacity, Sales, Price, Cost, Sales Revenue (M USD) and Gross Margin of Wood Coating 2013-2018E

Figure Global 2013-2018E Wood Coating Market Size (Volume) and Growth Rate

Figure Global 2013-2018E Wood Coating Market Size (Value) and Growth Rate

Table 2013-2018E Global Wood Coating Capacity and Growth Rate

Table 2017 Global Wood Coating Capacity (K MT) List (Company Segment)

Table 2013-2018E Global Wood Coating Sales (K MT) and Growth Rate

Table 2017 Global Wood Coating Sales (K MT) List (Company Segment)

Table 2013-2018E Global Wood Coating Sales Price (USD/MT)

Table 2017 Global Wood Coating Sales Price (USD/MT) List (Company Segment)

Figure North America Capacity Overview

Table North America Supply, Import, Export and Consumption (K MT) of Wood Coating 2013-2018E

Figure North America 2013-2018E Wood Coating Sales Price (USD/MT)

Figure North America 2017 Wood Coating Sales Market Share

Figure Europe Capacity Overview

Table Europe Supply, Import, Export and Consumption (K MT) of Wood Coating 2013-2018E

Figure Europe 2013-2018E Wood Coating Sales Price (USD/MT)

Figure Europe 2017 Wood Coating Sales Market Share

Figure China Capacity Overview

Table China Supply, Import, Export and Consumption (K MT) of Wood Coating 2013-2018E

Figure China 2013-2018E Wood Coating Sales Price (USD/MT)

Figure China 2017 Wood Coating Sales Market Share

Figure Japan Capacity Overview

Table Japan Supply, Import, Export and Consumption (K MT) of Wood Coating 2013-2018E

Figure Japan 2013-2018E Wood Coating Sales Price (USD/MT)

Figure Japan 2017 Wood Coating Sales Market Share

Figure Southeast Asia Capacity Overview

Table Southeast Asia Supply, Import, Export and Consumption (K MT) of Wood Coating



2013-2018E

Figure Southeast Asia 2013-2018E Wood Coating Sales Price (USD/MT)

Figure Southeast Asia 2017 Wood Coating Sales Market Share

Figure India Capacity Overview

Table India Supply, Import, Export and Consumption (K MT) of Wood Coating 2013-2018E

Figure India 2013-2018E Wood Coating Sales Price (USD/MT)

Figure India 2017 Wood Coating Sales Market Share

Table Global 2013-2018E Wood Coating Sales (K MT) by Type

Table Different Types Wood Coating Product Interview Price

Table Global 2013-2018E Wood Coating Sales (K MT) by Application

Table Different Application Wood Coating Product Interview Price

Table Akzo Nobel(NL) Information List

**Table Product Overview** 

Table 2017 Akzo Nobel(NL) Wood Coating Revenue (Million USD), Sales (K MT), Exfactory Price (USD/MT)

Figure 2017 Akzo Nobel(NL) Wood Coating Business Region Distribution

Table PPG Industrial Coatings(US) Information List

**Table Product Overview** 

Table 2017 PPG Industrial Coatings(US) Wood Coating Revenue (Million USD), Sales (K MT), Ex-factory Price (USD/MT)

Figure 2017 PPG Industrial Coatings(US) Wood Coating Business Region Distribution Table Nippon Paint(JP) Information List

**Table Product Overview** 

Table 2017 Nippon Paint(JP) Wood Coating Revenue (Million USD), Sales (K MT), Exfactory Price (USD/MT)

Figure 2017 Nippon Paint(JP) Wood Coating Business Region Distribution

Table Valspar Corporation(US) Information List

**Table Product Overview** 

Table 2017 Valspar Corporation(US) Wood Coating Revenue (Million USD), Sales (K MT), Ex-factory Price (USD/MT)

Figure 2017 Valspar Corporation(US) Wood Coating Business Region Distribution

Table Sherwin Williams(US) Information List

**Table Product Overview** 

Table 2017 Sherwin Williams(US) Wood Coating Revenue (Million USD), Sales (K MT), Ex-factory Price (USD/MT)

Figure 2017 Sherwin Williams(US) Wood Coating Business Region Distribution

Table San Marco Group(IT) Information List

**Table Product Overview** 



Table 2017 San Marco Group(IT) Wood Coating Revenue (Million USD), Sales (K MT), Ex-factory Price (USD/MT)

Figure 2017 San Marco Group(IT) Wood Coating Business Region Distribution

Table RPM Inc(US) Information List

**Table Product Overview** 

Table 2017 RPM Inc(US) Wood Coating Revenue (Million USD), Sales (K MT), Exfactory Price (USD/MT)

Figure 2017 RPM Inc(US) Wood Coating Business Region Distribution

Table Brillux(DE) Information List

**Table Product Overview** 

Table 2017 Brillux(DE) Wood Coating Revenue (Million USD), Sales (K MT), Ex-factory Price (USD/MT)

Figure 2017 Brillux(DE) Wood Coating Business Region Distribution

Table Tikkurila(FI) Information List

**Table Product Overview** 

Table 2017 Tikkurila(FI) Wood Coating Revenue (Million USD), Sales (K MT), Ex-

factory Price (USD/MT)

Figure 2017 Tikkurila(FI) Wood Coating Business Region Distribution

Table Henkel(DE) Information List

**Table Product Overview** 

Table 2017 Henkel(DE) Wood Coating Revenue (Million USD), Sales (K MT), Ex-factory Price (USD/MT)

Figure 2017 Henkel(DE) Wood Coating Business Region Distribution

Table Diamond Vogel Paint(US) Information List

Table Kansai Paint(JP) Information List

Table Basf(US) Information List

Table Craig & Rose(UK) Information List

Table Dupont(US) Information List

Table Meffert AG(DE) Information List

Table Taihog Group(TW) Information List

Table Sacal(UK) Information List

Table Hempel(DK) Information List

Table Carpoly Chemical(CN) Information List

Table Yip's Chemical(CN) Information List

Table Zhanchen Coating(CN) Information List

Table China paints(CN) Information List

Table Guangdong Junedos Building Materials(CN) Information List

Table SanKeShu(CN) Information List

Table JunZiLan coating group(CN) Information List



Table Guangdong Badese(CN) Information List

Table Hebei Chenyang Industry & Trade Group(CN) Information List

Table Sanxia Painting(CN) Information List

Table Guangdong Huilong(CN) Information List

Figure Global 2018-2025 Wood Coating Market Size (K MT) and Growth Rate Forecast Figure Global 2018-2025 Wood Coating Market Size (Million USD) and Growth Rate Forecast

Figure Global 2018-2025 Wood Coating Sales Price (USD/MT) Forecast Figure North America 2018-2025 Wood Coating Consumption Volume (K MT) and

Growth Rate Forecast

Figure China 2018-2025 Wood Coating Consumption Volume (K MT) and Growth Rate Forecast

Figure Europe 2018-2025 Wood Coating Consumption Volume (K MT) and Growth Rate Forecast

Figure Southeast Asia 2018-2025 Wood Coating Consumption Volume (K MT) and Growth Rate Forecast

Figure Japan 2018-2025 Wood Coating Consumption Volume (K MT) and Growth Rate Forecast

Figure India 2018-2025 Wood Coating Consumption Volume (K MT) and Growth Rate Forecast

Table Global Sales Volume (K MT) of Wood Coating by Type 2018-2025

Table Global Consumption Volume (K MT) of Wood Coating by Application 2018-2025

Table Traders or Distributors with Contact Information of Wood Coating by Region



#### I would like to order

Product name: Global Wood Coating Market Professional Survey Report 2018

Product link: <a href="https://marketpublishers.com/r/G75F3438C36EN.html">https://marketpublishers.com/r/G75F3438C36EN.html</a>

Price: US\$ 3,500.00 (Single User License / Electronic Delivery)

If you want to order Corporate License or Hard Copy, please, contact our Customer

Service:

info@marketpublishers.com

## **Payment**

First name: Last name:

To pay by Credit Card (Visa, MasterCard, American Express, PayPal), please, click button on product page <a href="https://marketpublishers.com/r/G75F3438C36EN.html">https://marketpublishers.com/r/G75F3438C36EN.html</a>

To pay by Wire Transfer, please, fill in your contact details in the form below:

Email:	
Company:	
Address:	
City:	
Zip code:	
Country:	
Tel:	
Fax:	
Your message:	
	**All fields are required
	Custumer signature

To place an order via fax simply print this form, fill in the information below and fax the completed form to +44 20 7900 3970

& Conditions at https://marketpublishers.com/docs/terms.html

Please, note that by ordering from marketpublishers.com you are agreeing to our Terms