

Global Whole-house Ventilation System Market Professional Survey Report 2018

https://marketpublishers.com/r/G933205BE24EN.html

Date: June 2018

Pages: 112

Price: US\$ 3,500.00 (Single User License)

ID: G933205BE24EN

Abstracts

This report studies the global Whole-house Ventilation System market status and forecast, categorizes the global Whole-house Ventilation System market size (value & volume) by manufacturers, type, application, and region. This report focuses on the top manufacturers in North America, Europe, Japan, China, India, Southeast Asia and other regions (Central & South America, and Middle East & Africa).

Whole-house Ventilation System is a set of independent air treatment system, consisting of fresh air ventilator and pipe accessories. Fresh air will be transported through the pipeline to the interior by fresh air ventilator, while the indoor dirty, low oxygen content of air will be emitted to outdoor.

Panasonic and Zehnder have the highest market share of sales (37.96%), is the giants in Chinese home fresh air system market. Ziefir, BROAD, BLLC, SAIFI and Dream Maker are the important supplier of home air systems, a total of 16.22% market share. Domestic enterprises BROAD and Ziefir are the leader in home fresh air system industry. At the same time, BROAD and Ziefir as the representative of the emerging markets are increasing investment in science and technology.

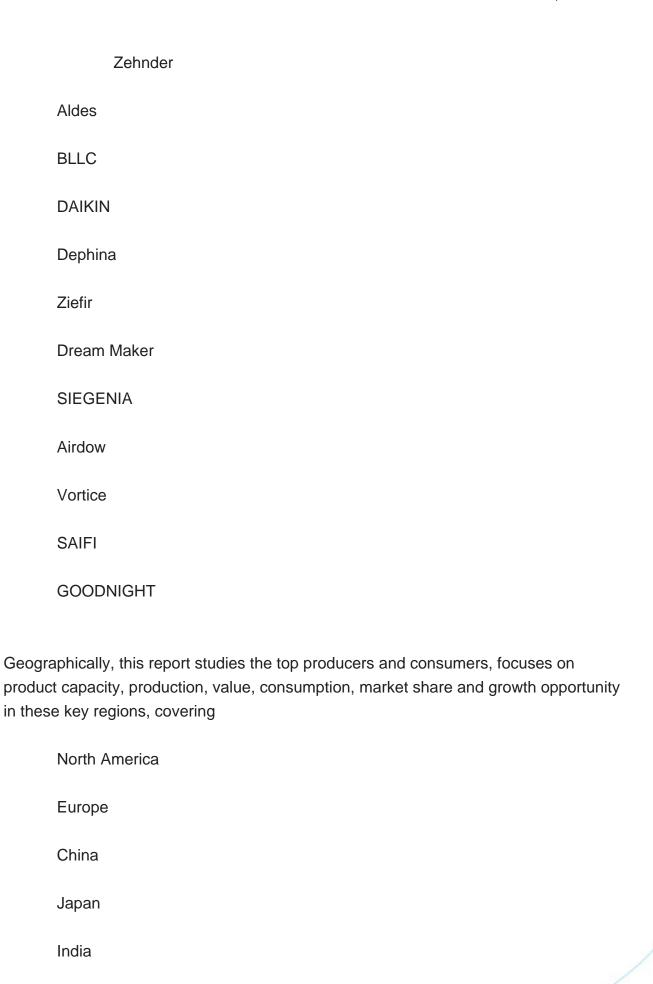
The global Whole-house Ventilation System market is valued at xx million US\$ in 2017 and will reach xx million US\$ by the end of 2025, growing at a CAGR of xx% during 2018-2025.

The major manu	fact	urers	covered	in	this	report
----------------	------	-------	---------	----	------	--------

Panasonic

Honeywell



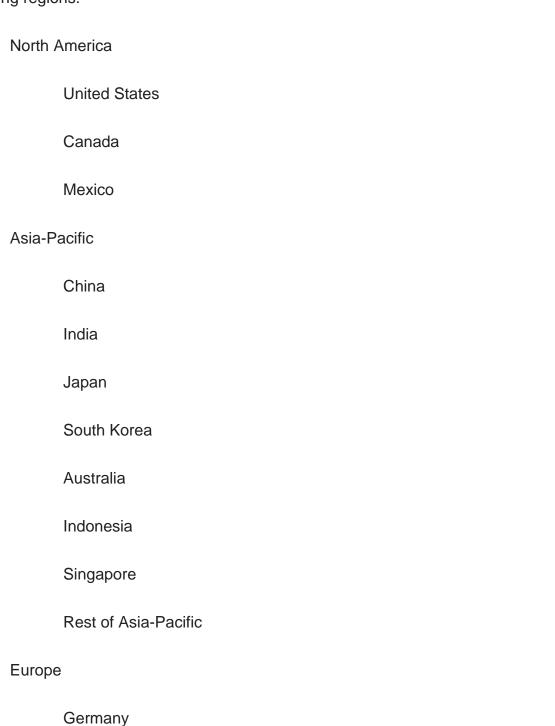




Southeast Asia

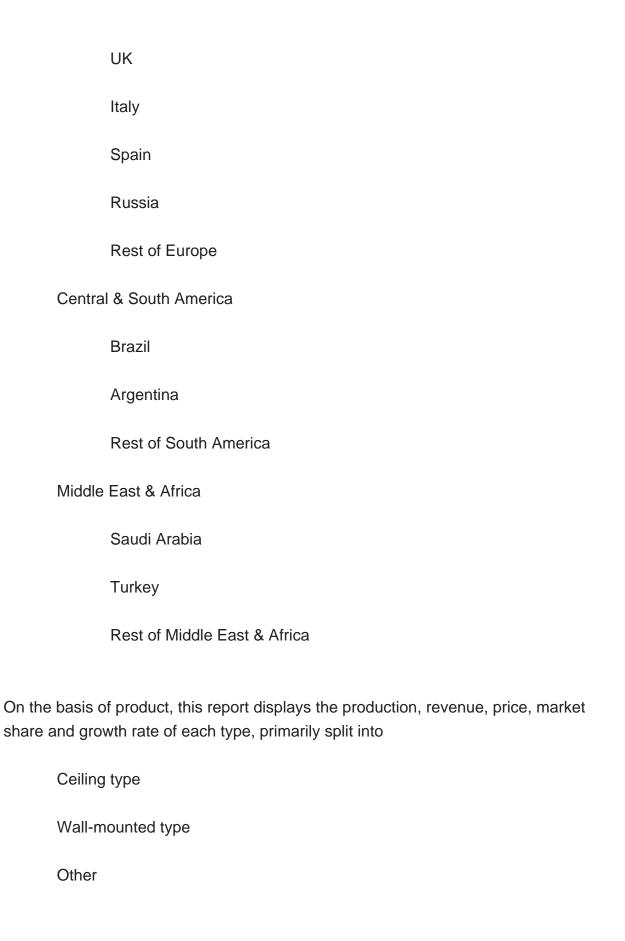
Other regions (Central & South America, Middle East & Africa)

We can also provide the customized separate regional or country-level reports, for the following regions:



France





By Application, the market can be split into



Residential

Commercial

The study objectives of this report are:

To analyze and study the global Whole-house Ventilation System capacity, production, value, consumption, status (2013-2017) and forecast (2018-2025);

Focuses on the key Whole-house Ventilation System manufacturers, to study the capacity, production, value, market share and development plans in future.

Focuses on the global key manufacturers, to define, describe and analyze the market competition landscape, SWOT analysis.

To define, describe and forecast the market by type, application and region.

To analyze the global and key regions market potential and advantage, opportunity and challenge, restraints and risks.

To identify significant trends and factors driving or inhibiting the market growth.

To analyze the opportunities in the market for stakeholders by identifying the high growth segments.

To strategically analyze each submarket with respect to individual growth trend and their contribution to the market.

To analyze competitive developments such as expansions, agreements, new product launches, and acquisitions in the market.

To strategically profile the key players and comprehensively analyze their growth strategies.

In this study, the years considered to estimate the market size of Whole-house Ventilation System are as follows:



History Year: 2013-2017

Base Year: 2017

Estimated Year: 2018

Forecast Year 2018 to 2025

For the data information by region, company, type and application, 2017 is considered as the base year. Whenever data information was unavailable for the base year, the prior year has been considered.

Key Stakeholders
Whole-house Ventilation System Manufacturers
Whole-house Ventilation System Distributors/Traders/Wholesalers
Whole-house Ventilation System Subcomponent Manufacturers
Industry Association
Downstream Vendors

Available Customizations

With the given market data, QYResearch offers customizations according to the company's specific needs. The following customization options are available for the report:

Regional and country-level analysis of the Whole-house Ventilation System market, by end-use.

Detailed analysis and profiles of additional market players.



Contents

Global Whole-house Ventilation System Market Professional Survey Report 2018

1 INDUSTRY OVERVIEW OF WHOLE-HOUSE VENTILATION SYSTEM

- 1.1 Definition and Specifications of Whole-house Ventilation System
 - 1.1.1 Definition of Whole-house Ventilation System
 - 1.1.2 Specifications of Whole-house Ventilation System
- 1.2 Classification of Whole-house Ventilation System
 - 1.2.1 Ceiling type
 - 1.2.2 Wall-mounted type
 - 1.2.3 Other
- 1.3 Applications of Whole-house Ventilation System
 - 1.3.1 Residential
 - 1.3.2 Commercial
- 1.4 Market Segment by Regions
 - 1.4.1 North America
 - 1.4.2 Europe
 - 1.4.3 China
 - 1.4.4 Japan
 - 1.4.5 Southeast Asia
 - 1.4.6 India

2 MANUFACTURING COST STRUCTURE ANALYSIS OF WHOLE-HOUSE VENTILATION SYSTEM

- 2.1 Raw Material and Suppliers
- 2.2 Manufacturing Cost Structure Analysis of Whole-house Ventilation System
- 2.3 Manufacturing Process Analysis of Whole-house Ventilation System
- 2.4 Industry Chain Structure of Whole-house Ventilation System

3 TECHNICAL DATA AND MANUFACTURING PLANTS ANALYSIS OF WHOLE-HOUSE VENTILATION SYSTEM

- 3.1 Capacity and Commercial Production Date of Global Whole-house Ventilation System Major Manufacturers in 2017
- 3.2 Manufacturing Plants Distribution of Global Whole-house Ventilation System Major Manufacturers in 2017



- 3.3 R&D Status and Technology Source of Global Whole-house Ventilation System Major Manufacturers in 2017
- 3.4 Raw Materials Sources Analysis of Global Whole-house Ventilation System Major Manufacturers in 2017

4 GLOBAL WHOLE-HOUSE VENTILATION SYSTEM OVERALL MARKET OVERVIEW

- 4.1 2013-2018E Overall Market Analysis
- 4.2 Capacity Analysis
- 4.2.1 2013-2018E Global Whole-house Ventilation System Capacity and Growth Rate Analysis
- 4.2.2 2017 Whole-house Ventilation System Capacity Analysis (Company Segment)
- 4.3 Sales Analysis
- 4.3.1 2013-2018E Global Whole-house Ventilation System Sales and Growth Rate Analysis
- 4.3.2 2017 Whole-house Ventilation System Sales Analysis (Company Segment)
- 4.4 Sales Price Analysis
- 4.4.1 2013-2018E Global Whole-house Ventilation System Sales Price
- 4.4.2 2017 Whole-house Ventilation System Sales Price Analysis (Company Segment)

5 WHOLE-HOUSE VENTILATION SYSTEM REGIONAL MARKET ANALYSIS

- 5.1 North America Whole-house Ventilation System Market Analysis
- 5.1.1 North America Whole-house Ventilation System Market Overview
- 5.1.2 North America 2013-2018E Whole-house Ventilation System Local Supply, Import, Export, Local Consumption Analysis
- 5.1.3 North America 2013-2018E Whole-house Ventilation System Sales Price Analysis
- 5.1.4 North America 2017 Whole-house Ventilation System Market Share Analysis
- 5.2 Europe Whole-house Ventilation System Market Analysis
 - 5.2.1 Europe Whole-house Ventilation System Market Overview
- 5.2.2 Europe 2013-2018E Whole-house Ventilation System Local Supply, Import, Export, Local Consumption Analysis
 - 5.2.3 Europe 2013-2018E Whole-house Ventilation System Sales Price Analysis
 - 5.2.4 Europe 2017 Whole-house Ventilation System Market Share Analysis
- 5.3 China Whole-house Ventilation System Market Analysis
- 5.3.1 China Whole-house Ventilation System Market Overview
- 5.3.2 China 2013-2018E Whole-house Ventilation System Local Supply, Import,



Export, Local Consumption Analysis

- 5.3.3 China 2013-2018E Whole-house Ventilation System Sales Price Analysis
- 5.3.4 China 2017 Whole-house Ventilation System Market Share Analysis
- 5.4 Japan Whole-house Ventilation System Market Analysis
- 5.4.1 Japan Whole-house Ventilation System Market Overview
- 5.4.2 Japan 2013-2018E Whole-house Ventilation System Local Supply, Import, Export, Local Consumption Analysis
 - 5.4.3 Japan 2013-2018E Whole-house Ventilation System Sales Price Analysis
- 5.4.4 Japan 2017 Whole-house Ventilation System Market Share Analysis
- 5.5 Southeast Asia Whole-house Ventilation System Market Analysis
 - 5.5.1 Southeast Asia Whole-house Ventilation System Market Overview
- 5.5.2 Southeast Asia 2013-2018E Whole-house Ventilation System Local Supply, Import, Export, Local Consumption Analysis
- 5.5.3 Southeast Asia 2013-2018E Whole-house Ventilation System Sales Price Analysis
- 5.5.4 Southeast Asia 2017 Whole-house Ventilation System Market Share Analysis5.6 India Whole-house Ventilation System Market Analysis
 - 5.6.1 India Whole-house Ventilation System Market Overview
- 5.6.2 India 2013-2018E Whole-house Ventilation System Local Supply, Import, Export, Local Consumption Analysis
 - 5.6.3 India 2013-2018E Whole-house Ventilation System Sales Price Analysis
- 5.6.4 India 2017 Whole-house Ventilation System Market Share Analysis

6 GLOBAL 2013-2018E WHOLE-HOUSE VENTILATION SYSTEM SEGMENT MARKET ANALYSIS (BY TYPE)

- 6.1 Global 2013-2018E Whole-house Ventilation System Sales by Type
- 6.2 Different Types of Whole-house Ventilation System Product Interview Price Analysis
- 6.3 Different Types of Whole-house Ventilation System Product Driving Factors Analysis
 - 6.3.1 Ceiling type Growth Driving Factor Analysis
 - 6.3.2 Wall-mounted type Growth Driving Factor Analysis
 - 6.3.3 Other Growth Driving Factor Analysis

7 GLOBAL 2013-2018E WHOLE-HOUSE VENTILATION SYSTEM SEGMENT MARKET ANALYSIS (BY APPLICATION)

- 7.1 Global 2013-2018E Whole-house Ventilation System Consumption by Application
- 7.2 Different Application of Whole-house Ventilation System Product Interview Price



Analysis

- 7.3 Different Application of Whole-house Ventilation System Product Driving Factors Analysis
 - 7.3.1 Residential of Whole-house Ventilation System Growth Driving Factor Analysis
 - 7.3.2 Commercial of Whole-house Ventilation System Growth Driving Factor Analysis

8 MAJOR MANUFACTURERS ANALYSIS OF WHOLE-HOUSE VENTILATION SYSTEM

- 8.1 Panasonic
 - 8.1.1 Company Profile
 - 8.1.2 Product Picture and Specifications
 - 8.1.2.1 Product A
 - 8.1.2.2 Product B
- 8.1.3 Panasonic 2017 Whole-house Ventilation System Sales, Ex-factory Price, Revenue, Gross Margin Analysis
- 8.1.4 Panasonic 2017 Whole-house Ventilation System Business Region Distribution Analysis
- 8.2 Honeywell
 - 8.2.1 Company Profile
 - 8.2.2 Product Picture and Specifications
 - 8.2.2.1 Product A
 - 8.2.2.2 Product B
- 8.2.3 Honeywell 2017 Whole-house Ventilation System Sales, Ex-factory Price,

Revenue, Gross Margin Analysis

- 8.2.4 Honeywell 2017 Whole-house Ventilation System Business Region Distribution Analysis
- 8.3 Zehnder
 - 8.3.1 Company Profile
 - 8.3.2 Product Picture and Specifications
 - 8.3.2.1 Product A
 - 8.3.2.2 Product B
- 8.3.3 Zehnder 2017 Whole-house Ventilation System Sales, Ex-factory Price,

Revenue, Gross Margin Analysis

- 8.3.4 Zehnder 2017 Whole-house Ventilation System Business Region Distribution Analysis
- 8.4 Aldes
 - 8.4.1 Company Profile
 - 8.4.2 Product Picture and Specifications



- 8.4.2.1 Product A
- 8.4.2.2 Product B
- 8.4.3 Aldes 2017 Whole-house Ventilation System Sales, Ex-factory Price, Revenue, Gross Margin Analysis
- 8.4.4 Aldes 2017 Whole-house Ventilation System Business Region Distribution Analysis
- **8.5 BLLC**
 - 8.5.1 Company Profile
 - 8.5.2 Product Picture and Specifications
 - 8.5.2.1 Product A
 - 8.5.2.2 Product B
- 8.5.3 BLLC 2017 Whole-house Ventilation System Sales, Ex-factory Price, Revenue, Gross Margin Analysis
- 8.5.4 BLLC 2017 Whole-house Ventilation System Business Region Distribution Analysis
- 8.6 DAIKIN
 - 8.6.1 Company Profile
 - 8.6.2 Product Picture and Specifications
 - 8.6.2.1 Product A
 - 8.6.2.2 Product B
- 8.6.3 DAIKIN 2017 Whole-house Ventilation System Sales, Ex-factory Price, Revenue, Gross Margin Analysis
- 8.6.4 DAIKIN 2017 Whole-house Ventilation System Business Region Distribution Analysis
- 8.7 Dephina
 - 8.7.1 Company Profile
 - 8.7.2 Product Picture and Specifications
 - 8.7.2.1 Product A
 - 8.7.2.2 Product B
- 8.7.3 Dephina 2017 Whole-house Ventilation System Sales, Ex-factory Price,

Revenue, Gross Margin Analysis

- 8.7.4 Dephina 2017 Whole-house Ventilation System Business Region Distribution Analysis
- 8.8 Ziefir
 - 8.8.1 Company Profile
 - 8.8.2 Product Picture and Specifications
 - 8.8.2.1 Product A
 - 8.8.2.2 Product B
- 8.8.3 Ziefir 2017 Whole-house Ventilation System Sales, Ex-factory Price, Revenue,



Gross Margin Analysis

- 8.8.4 Ziefir 2017 Whole-house Ventilation System Business Region Distribution Analysis
- 8.9 Dream Maker
 - 8.9.1 Company Profile
 - 8.9.2 Product Picture and Specifications
 - 8.9.2.1 Product A
 - 8.9.2.2 Product B
- 8.9.3 Dream Maker 2017 Whole-house Ventilation System Sales, Ex-factory Price, Revenue, Gross Margin Analysis
- 8.9.4 Dream Maker 2017 Whole-house Ventilation System Business Region Distribution Analysis
- 8.10 SIEGENIA
 - 8.10.1 Company Profile
 - 8.10.2 Product Picture and Specifications
 - 8.10.2.1 Product A
 - 8.10.2.2 Product B
- 8.10.3 SIEGENIA 2017 Whole-house Ventilation System Sales, Ex-factory Price, Revenue, Gross Margin Analysis
- 8.10.4 SIEGENIA 2017 Whole-house Ventilation System Business Region Distribution Analysis
- 8.11 Airdow
- 8.12 Vortice
- 8.13 SAIFI
- 8.14 GOODNIGHT

9 DEVELOPMENT TREND OF ANALYSIS OF WHOLE-HOUSE VENTILATION SYSTEM MARKET

- 9.1 Global Whole-house Ventilation System Market Trend Analysis
- 9.1.1 Global 2018-2025 Whole-house Ventilation System Market Size (Volume and Value) Forecast
- 9.1.2 Global 2018-2025 Whole-house Ventilation System Sales Price Forecast
- 9.2 Whole-house Ventilation System Regional Market Trend
- 9.2.1 North America 2018-2025 Whole-house Ventilation System Consumption Forecast
 - 9.2.2 Europe 2018-2025 Whole-house Ventilation System Consumption Forecast
- 9.2.3 China 2018-2025 Whole-house Ventilation System Consumption Forecast
- 9.2.4 Japan 2018-2025 Whole-house Ventilation System Consumption Forecast



- 9.2.5 Southeast Asia 2018-2025 Whole-house Ventilation System Consumption Forecast
- 9.2.6 India 2018-2025 Whole-house Ventilation System Consumption Forecast
- 9.3 Whole-house Ventilation System Market Trend (Product Type)
- 9.4 Whole-house Ventilation System Market Trend (Application)

10 WHOLE-HOUSE VENTILATION SYSTEM MARKETING TYPE ANALYSIS

- 10.1 Whole-house Ventilation System Regional Marketing Type Analysis
- 10.2 Whole-house Ventilation System International Trade Type Analysis
- 10.3 Traders or Distributors with Contact Information of Whole-house Ventilation System by Region
- 10.4 Whole-house Ventilation System Supply Chain Analysis

11 CONSUMERS ANALYSIS OF WHOLE-HOUSE VENTILATION SYSTEM

- 11.1 Consumer 1 Analysis
- 11.2 Consumer 2 Analysis
- 11.3 Consumer 3 Analysis
- 11.4 Consumer 4 Analysis

12 CONCLUSION OF THE GLOBAL WHOLE-HOUSE VENTILATION SYSTEM MARKET PROFESSIONAL SURVEY REPORT 2017

Methodology Analyst Introduction Data Source

The report requires updating with new data and is sent in 2-3 business days after order is placed.



List Of Tables

LIST OF TABLES AND FIGURES

Figure Picture of Whole-house Ventilation System

Table Product Specifications of Whole-house Ventilation System

Table Classification of Whole-house Ventilation System

Figure Global Production Market Share of Whole-house Ventilation System by Type in 2017

Figure Ceiling type Picture

Table Major Manufacturers of Ceiling type

Figure Wall-mounted type Picture

Table Major Manufacturers of Wall-mounted type

Figure Other Picture

Table Major Manufacturers of Other

Table Applications of Whole-house Ventilation System

Figure Global Consumption Volume Market Share of Whole-house Ventilation System by Application in 2017

Figure Residential Examples

Table Major Consumers in Residential

Figure Commercial Examples

Table Major Consumers in Commercial

Figure Market Share of Whole-house Ventilation System by Regions

Figure North America Whole-house Ventilation System Market Size (Million USD) (2013-2025)

Figure Europe Whole-house Ventilation System Market Size (Million USD) (2013-2025)

Figure China Whole-house Ventilation System Market Size (Million USD) (2013-2025)

Figure Japan Whole-house Ventilation System Market Size (Million USD) (2013-2025)

Figure Southeast Asia Whole-house Ventilation System Market Size (Million USD) (2013-2025)

Figure India Whole-house Ventilation System Market Size (Million USD) (2013-2025)

Table Whole-house Ventilation System Raw Material and Suppliers

Table Manufacturing Cost Structure Analysis of Whole-house Ventilation System in 2017

Figure Manufacturing Process Analysis of Whole-house Ventilation System

Figure Industry Chain Structure of Whole-house Ventilation System

Table Capacity and Commercial Production Date of Global Whole-house Ventilation System Major Manufacturers in 2017

Table Manufacturing Plants Distribution of Global Whole-house Ventilation System



Major Manufacturers in 2017

Table R&D Status and Technology Source of Global Whole-house Ventilation System Major Manufacturers in 2017

Table Raw Materials Sources Analysis of Global Whole-house Ventilation System Major Manufacturers in 2017

Table Global Capacity, Sales, Price, Cost, Sales Revenue (M USD) and Gross Margin of Whole-house Ventilation System 2013-2018E

Figure Global 2013-2018E Whole-house Ventilation System Market Size (Volume) and Growth Rate

Figure Global 2013-2018E Whole-house Ventilation System Market Size (Value) and Growth Rate

Table 2013-2018E Global Whole-house Ventilation System Capacity and Growth Rate Table 2017 Global Whole-house Ventilation System Capacity (K Units) List (Company Segment)

Table 2013-2018E Global Whole-house Ventilation System Sales (K Units) and Growth Rate

Table 2017 Global Whole-house Ventilation System Sales (K Units) List (Company Segment)

Table 2013-2018E Global Whole-house Ventilation System Sales Price (USD/Unit) Table 2017 Global Whole-house Ventilation System Sales Price (USD/Unit) List (Company Segment)

Figure North America Capacity Overview

Table North America Supply, Import, Export and Consumption (K Units) of Whole-house Ventilation System 2013-2018E

Figure North America 2013-2018E Whole-house Ventilation System Sales Price (USD/Unit)

Figure North America 2017 Whole-house Ventilation System Sales Market Share Figure Europe Capacity Overview

Table Europe Supply, Import, Export and Consumption (K Units) of Whole-house Ventilation System 2013-2018E

Figure Europe 2013-2018E Whole-house Ventilation System Sales Price (USD/Unit)

Figure Europe 2017 Whole-house Ventilation System Sales Market Share

Figure China Capacity Overview

Table China Supply, Import, Export and Consumption (K Units) of Whole-house Ventilation System 2013-2018E

Figure China 2013-2018E Whole-house Ventilation System Sales Price (USD/Unit)

Figure China 2017 Whole-house Ventilation System Sales Market Share

Figure Japan Capacity Overview

Table Japan Supply, Import, Export and Consumption (K Units) of Whole-house



Ventilation System 2013-2018E

Figure Japan 2013-2018E Whole-house Ventilation System Sales Price (USD/Unit)

Figure Japan 2017 Whole-house Ventilation System Sales Market Share

Figure Southeast Asia Capacity Overview

Table Southeast Asia Supply, Import, Export and Consumption (K Units) of Wholehouse Ventilation System 2013-2018E

Figure Southeast Asia 2013-2018E Whole-house Ventilation System Sales Price (USD/Unit)

Figure Southeast Asia 2017 Whole-house Ventilation System Sales Market Share Figure India Capacity Overview

Table India Supply, Import, Export and Consumption (K Units) of Whole-house Ventilation System 2013-2018E

Figure India 2013-2018E Whole-house Ventilation System Sales Price (USD/Unit)

Figure India 2017 Whole-house Ventilation System Sales Market Share

Table Global 2013-2018E Whole-house Ventilation System Sales (K Units) by Type

Table Different Types Whole-house Ventilation System Product Interview Price

Table Global 2013-2018E Whole-house Ventilation System Sales (K Units) by Application

Table Different Application Whole-house Ventilation System Product Interview Price Table Panasonic Information List

Table Product Overview

Table 2017 Panasonic Whole-house Ventilation System Revenue (Million USD), Sales (K Units), Ex-factory Price (USD/Unit)

Figure 2017 Panasonic Whole-house Ventilation System Business Region Distribution Table Honeywell Information List

Table Product Overview

Table 2017 Honeywell Whole-house Ventilation System Revenue (Million USD), Sales (K Units), Ex-factory Price (USD/Unit)

Figure 2017 Honeywell Whole-house Ventilation System Business Region Distribution Table Zehnder Information List

Table Product Overview

Table 2017 Zehnder Whole-house Ventilation System Revenue (Million USD), Sales (K Units), Ex-factory Price (USD/Unit)

Figure 2017 Zehnder Whole-house Ventilation System Business Region Distribution Table Aldes Information List

Table Product Overview

Table 2017 Aldes Whole-house Ventilation System Revenue (Million USD), Sales (K Units), Ex-factory Price (USD/Unit)

Figure 2017 Aldes Whole-house Ventilation System Business Region Distribution



Table BLLC Information List

Table Product Overview

Table 2017 BLLC Whole-house Ventilation System Revenue (Million USD), Sales (K

Units), Ex-factory Price (USD/Unit)

Figure 2017 BLLC Whole-house Ventilation System Business Region Distribution

Table DAIKIN Information List

Table Product Overview

Table 2017 DAIKIN Whole-house Ventilation System Revenue (Million USD), Sales (K

Units), Ex-factory Price (USD/Unit)

Figure 2017 DAIKIN Whole-house Ventilation System Business Region Distribution

Table Dephina Information List

Table Product Overview

Table 2017 Dephina Whole-house Ventilation System Revenue (Million USD), Sales (K

Units), Ex-factory Price (USD/Unit)

Figure 2017 Dephina Whole-house Ventilation System Business Region Distribution

Table Ziefir Information List

Table Product Overview

Table 2017 Ziefir Whole-house Ventilation System Revenue (Million USD), Sales (K

Units), Ex-factory Price (USD/Unit)

Figure 2017 Ziefir Whole-house Ventilation System Business Region Distribution

Table Dream Maker Information List

Table Product Overview

Table 2017 Dream Maker Whole-house Ventilation System Revenue (Million USD),

Sales (K Units), Ex-factory Price (USD/Unit)

Figure 2017 Dream Maker Whole-house Ventilation System Business Region

Distribution

Table SIEGENIA Information List

Table Product Overview

Table 2017 SIEGENIA Whole-house Ventilation System Revenue (Million USD), Sales

(K Units), Ex-factory Price (USD/Unit)

Figure 2017 SIEGENIA Whole-house Ventilation System Business Region Distribution

Table Airdow Information List

Table Vortice Information List

Table SAIFI Information List

Table GOODNIGHT Information List

Figure Global 2018-2025 Whole-house Ventilation System Market Size (K Units) and

Growth Rate Forecast

Figure Global 2018-2025 Whole-house Ventilation System Market Size (Million USD)

and Growth Rate Forecast



Figure Global 2018-2025 Whole-house Ventilation System Sales Price (USD/Unit) Forecast

Figure North America 2018-2025 Whole-house Ventilation System Consumption Volume (K Units) and Growth Rate Forecast

Figure China 2018-2025 Whole-house Ventilation System Consumption Volume (K Units) and Growth Rate Forecast

Figure Europe 2018-2025 Whole-house Ventilation System Consumption Volume (K Units) and Growth Rate Forecast

Figure Southeast Asia 2018-2025 Whole-house Ventilation System Consumption Volume (K Units) and Growth Rate Forecast

Figure Japan 2018-2025 Whole-house Ventilation System Consumption Volume (K Units) and Growth Rate Forecast

Figure India 2018-2025 Whole-house Ventilation System Consumption Volume (K Units) and Growth Rate Forecast

Table Global Sales Volume (K Units) of Whole-house Ventilation System by Type 2018-2025

Table Global Consumption Volume (K Units) of Whole-house Ventilation System by Application 2018-2025

Table Traders or Distributors with Contact Information of Whole-house Ventilation System by Region



I would like to order

Product name: Global Whole-house Ventilation System Market Professional Survey Report 2018

Product link: https://marketpublishers.com/r/G933205BE24EN.html

Price: US\$ 3,500.00 (Single User License / Electronic Delivery)

If you want to order Corporate License or Hard Copy, please, contact our Customer

Service:

info@marketpublishers.com

Payment

To pay by Credit Card (Visa, MasterCard, American Express, PayPal), please, click button on product page https://marketpublishers.com/r/G933205BE24EN.html

To pay by Wire Transfer, please, fill in your contact details in the form below:

riist name.		
Last name:		
Email:		
Company:		
Address:		
City:		
Zip code:		
Country:		
Tel:		
Fax:		
Your message:		
	**All fields are required	
	Custumer signature	

Please, note that by ordering from marketpublishers.com you are agreeing to our Terms & Conditions at https://marketpublishers.com/docs/terms.html

To place an order via fax simply print this form, fill in the information below and fax the completed form to +44 20 7900 3970