

Global Welding Smoke Purifiers Market Research Report 2018

https://marketpublishers.com/r/G449B55C19DEN.html

Date: March 2018

Pages: 113


Price: US\$ 2,900.00 (Single User License)

ID: G449B55C19DEN

Abstracts

In this report, the global Welding Smoke Purifiers market is valued at USD XX million in 2017 and is expected to reach USD XX million by the end of 2025, growing at a CAGR of XX% between 2017 and 2025.

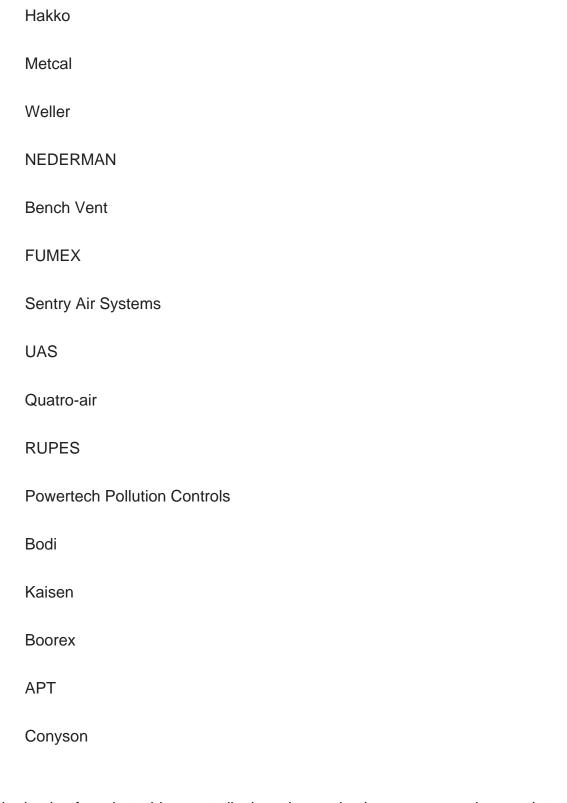
Geographically, this report is segmented into several key Regions, with production, consumption, revenue (million USD), market share and growth rate of Welding Smoke Purifiers in these regions, from 2013 to 2025 (forecast), covering



Global Welding Smoke Purifiers market competition by top manufacturers, with production, price, revenue (value) and market share for each manufacturer; the top players including

Purex






On the basis of product, this report displays the production, revenue, price, market share and growth rate of each type, primarily split into

Portable Welding Smoke Purifiers



Fixed Welding Smoke Purifiers

On the basis of the end users/applications, this report focuses on the status and outlook for major applications/end users, consumption (sales), market share and growth rate for each application, including



If you have any special requirements, please let us know and we will offer you the report as you want.



Contents

Global Welding Smoke Purifiers Market Research Report 2018

1 WELDING SMOKE PURIFIERS MARKET OVERVIEW

- 1.1 Product Overview and Scope of Welding Smoke Purifiers
- 1.2 Welding Smoke Purifiers Segment by Type (Product Category)
- 1.2.1 Global Welding Smoke Purifiers Production and CAGR (%) Comparison by Type (Product Category)(2013-2025)
- 1.2.2 Global Welding Smoke Purifiers Production Market Share by Type (Product Category) in 2017
 - 1.2.3 Portable Welding Smoke Purifiers
 - 1.2.4 Fixed Welding Smoke Purifiers
- 1.3 Global Welding Smoke Purifiers Segment by Application
- 1.3.1 Welding Smoke Purifiers Consumption (Sales) Comparison by Application (2013-2025)
 - 1.3.2 Chemical Industry
 - 1.3.3 Electronic
 - 1.3.4 Metal Processing
 - 1.3.5 Food Processing
 - 1.3.6 Pharmaceuticals
- 1.4 Global Welding Smoke Purifiers Market by Region (2013-2025)
- 1.4.1 Global Welding Smoke Purifiers Market Size (Value) and CAGR (%) Comparison by Region (2013-2025)
 - 1.4.2 North America Status and Prospect (2013-2025)
 - 1.4.3 Europe Status and Prospect (2013-2025)
 - 1.4.4 China Status and Prospect (2013-2025)
 - 1.4.5 Japan Status and Prospect (2013-2025)
 - 1.4.6 Southeast Asia Status and Prospect (2013-2025)
 - 1.4.7 India Status and Prospect (2013-2025)
- 1.5 Global Market Size (Value) of Welding Smoke Purifiers (2013-2025)
- 1.5.1 Global Welding Smoke Purifiers Revenue Status and Outlook (2013-2025)
- 1.5.2 Global Welding Smoke Purifiers Capacity, Production Status and Outlook (2013-2025)

2 GLOBAL WELDING SMOKE PURIFIERS MARKET COMPETITION BY MANUFACTURERS



- 2.1 Global Welding Smoke Purifiers Capacity, Production and Share by Manufacturers (2013-2018)
- 2.1.1 Global Welding Smoke Purifiers Capacity and Share by Manufacturers (2013-2018)
- 2.1.2 Global Welding Smoke Purifiers Production and Share by Manufacturers (2013-2018)
- 2.2 Global Welding Smoke Purifiers Revenue and Share by Manufacturers (2013-2018)
- 2.3 Global Welding Smoke Purifiers Average Price by Manufacturers (2013-2018)
- 2.4 Manufacturers Welding Smoke Purifiers Manufacturing Base Distribution, Sales Area and Product Type
- 2.5 Welding Smoke Purifiers Market Competitive Situation and Trends
 - 2.5.1 Welding Smoke Purifiers Market Concentration Rate
 - 2.5.2 Welding Smoke Purifiers Market Share of Top 3 and Top 5 Manufacturers
 - 2.5.3 Mergers & Acquisitions, Expansion

3 GLOBAL WELDING SMOKE PURIFIERS CAPACITY, PRODUCTION, REVENUE (VALUE) BY REGION (2013-2018)

- 3.1 Global Welding Smoke Purifiers Capacity and Market Share by Region (2013-2018)
- 3.2 Global Welding Smoke Purifiers Production and Market Share by Region (2013-2018)
- 3.3 Global Welding Smoke Purifiers Revenue (Value) and Market Share by Region (2013-2018)
- 3.4 Global Welding Smoke Purifiers Capacity, Production, Revenue, Price and Gross Margin (2013-2018)
- 3.5 North America Welding Smoke Purifiers Capacity, Production, Revenue, Price and Gross Margin (2013-2018)
- 3.6 Europe Welding Smoke Purifiers Capacity, Production, Revenue, Price and Gross Margin (2013-2018)
- 3.7 China Welding Smoke Purifiers Capacity, Production, Revenue, Price and Gross Margin (2013-2018)
- 3.8 Japan Welding Smoke Purifiers Capacity, Production, Revenue, Price and Gross Margin (2013-2018)
- 3.9 Southeast Asia Welding Smoke Purifiers Capacity, Production, Revenue, Price and Gross Margin (2013-2018)
- 3.10 India Welding Smoke Purifiers Capacity, Production, Revenue, Price and Gross Margin (2013-2018)

4 GLOBAL WELDING SMOKE PURIFIERS SUPPLY (PRODUCTION),



CONSUMPTION, EXPORT, IMPORT BY REGION (2013-2018)

- 4.1 Global Welding Smoke Purifiers Consumption by Region (2013-2018)
- 4.2 North America Welding Smoke Purifiers Production, Consumption, Export, Import (2013-2018)
- 4.3 Europe Welding Smoke Purifiers Production, Consumption, Export, Import (2013-2018)
- 4.4 China Welding Smoke Purifiers Production, Consumption, Export, Import (2013-2018)
- 4.5 Japan Welding Smoke Purifiers Production, Consumption, Export, Import (2013-2018)
- 4.6 Southeast Asia Welding Smoke Purifiers Production, Consumption, Export, Import (2013-2018)
- 4.7 India Welding Smoke Purifiers Production, Consumption, Export, Import (2013-2018)

5 GLOBAL WELDING SMOKE PURIFIERS PRODUCTION, REVENUE (VALUE), PRICE TREND BY TYPE

- 5.1 Global Welding Smoke Purifiers Production and Market Share by Type (2013-2018)
- 5.2 Global Welding Smoke Purifiers Revenue and Market Share by Type (2013-2018)
- 5.3 Global Welding Smoke Purifiers Price by Type (2013-2018)
- 5.4 Global Welding Smoke Purifiers Production Growth by Type (2013-2018)

6 GLOBAL WELDING SMOKE PURIFIERS MARKET ANALYSIS BY APPLICATION

- 6.1 Global Welding Smoke Purifiers Consumption and Market Share by Application (2013-2018)
- 6.2 Global Welding Smoke Purifiers Consumption Growth Rate by Application (2013-2018)
- 6.3 Market Drivers and Opportunities
 - 6.3.1 Potential Applications
 - 6.3.2 Emerging Markets/Countries

7 GLOBAL WELDING SMOKE PURIFIERS MANUFACTURERS PROFILES/ANALYSIS

7.1 Purex

7.1.1 Company Basic Information, Manufacturing Base, Sales Area and Its



Competitors

- 7.1.2 Welding Smoke Purifiers Product Category, Application and Specification
 - 7.1.2.1 Product A
 - 7.1.2.2 Product B
- 7.1.3 Purex Welding Smoke Purifiers Capacity, Production, Revenue, Price and Gross Margin (2013-2018)
 - 7.1.4 Main Business/Business Overview
- 7.2 Hakko
- 7.2.1 Company Basic Information, Manufacturing Base, Sales Area and Its Competitors
 - 7.2.2 Welding Smoke Purifiers Product Category, Application and Specification
 - 7.2.2.1 Product A
 - 7.2.2.2 Product B
- 7.2.3 Hakko Welding Smoke Purifiers Capacity, Production, Revenue, Price and Gross Margin (2013-2018)
 - 7.2.4 Main Business/Business Overview
- 7.3 Metcal
- 7.3.1 Company Basic Information, Manufacturing Base, Sales Area and Its Competitors
 - 7.3.2 Welding Smoke Purifiers Product Category, Application and Specification
 - 7.3.2.1 Product A
 - 7.3.2.2 Product B
- 7.3.3 Metcal Welding Smoke Purifiers Capacity, Production, Revenue, Price and Gross Margin (2013-2018)
 - 7.3.4 Main Business/Business Overview
- 7.4 Weller
- 7.4.1 Company Basic Information, Manufacturing Base, Sales Area and Its Competitors
 - 7.4.2 Welding Smoke Purifiers Product Category, Application and Specification
 - 7.4.2.1 Product A
 - 7.4.2.2 Product B
- 7.4.3 Weller Welding Smoke Purifiers Capacity, Production, Revenue, Price and Gross Margin (2013-2018)
 - 7.4.4 Main Business/Business Overview
- 7.5 NEDERMAN
- 7.5.1 Company Basic Information, Manufacturing Base, Sales Area and Its Competitors
 - 7.5.2 Welding Smoke Purifiers Product Category, Application and Specification
 - 7.5.2.1 Product A



- 7.5.2.2 Product B
- 7.5.3 NEDERMAN Welding Smoke Purifiers Capacity, Production, Revenue, Price and Gross Margin (2013-2018)
 - 7.5.4 Main Business/Business Overview
- 7.6 Bench Vent
- 7.6.1 Company Basic Information, Manufacturing Base, Sales Area and Its Competitors
 - 7.6.2 Welding Smoke Purifiers Product Category, Application and Specification
 - 7.6.2.1 Product A
 - 7.6.2.2 Product B
- 7.6.3 Bench Vent Welding Smoke Purifiers Capacity, Production, Revenue, Price and Gross Margin (2013-2018)
 - 7.6.4 Main Business/Business Overview
- 7.7 FUMEX
- 7.7.1 Company Basic Information, Manufacturing Base, Sales Area and Its Competitors
 - 7.7.2 Welding Smoke Purifiers Product Category, Application and Specification
 - 7.7.2.1 Product A
 - 7.7.2.2 Product B
- 7.7.3 FUMEX Welding Smoke Purifiers Capacity, Production, Revenue, Price and Gross Margin (2013-2018)
 - 7.7.4 Main Business/Business Overview
- 7.8 Sentry Air Systems
- 7.8.1 Company Basic Information, Manufacturing Base, Sales Area and Its Competitors
 - 7.8.2 Welding Smoke Purifiers Product Category, Application and Specification
 - 7.8.2.1 Product A
 - 7.8.2.2 Product B
- 7.8.3 Sentry Air Systems Welding Smoke Purifiers Capacity, Production, Revenue, Price and Gross Margin (2013-2018)
 - 7.8.4 Main Business/Business Overview
- 7.9 UAS
- 7.9.1 Company Basic Information, Manufacturing Base, Sales Area and Its Competitors
 - 7.9.2 Welding Smoke Purifiers Product Category, Application and Specification
 - 7.9.2.1 Product A
 - 7.9.2.2 Product B
- 7.9.3 UAS Welding Smoke Purifiers Capacity, Production, Revenue, Price and Gross Margin (2013-2018)



- 7.9.4 Main Business/Business Overview
- 7.10 Quatro-air
- 7.10.1 Company Basic Information, Manufacturing Base, Sales Area and Its Competitors
 - 7.10.2 Welding Smoke Purifiers Product Category, Application and Specification
 - 7.10.2.1 Product A
 - 7.10.2.2 Product B
- 7.10.3 Quatro-air Welding Smoke Purifiers Capacity, Production, Revenue, Price and Gross Margin (2013-2018)
 - 7.10.4 Main Business/Business Overview
- **7.11 RUPES**
- 7.12 Powertech Pollution Controls
- 7.13 Bodi
- 7.14 Kaisen
- 7.15 Boorex
- 7.16 APT
- 7.17 Conyson

8 WELDING SMOKE PURIFIERS MANUFACTURING COST ANALYSIS

- 8.1 Welding Smoke Purifiers Key Raw Materials Analysis
 - 8.1.1 Key Raw Materials
 - 8.1.2 Price Trend of Key Raw Materials
 - 8.1.3 Key Suppliers of Raw Materials
 - 8.1.4 Market Concentration Rate of Raw Materials
- 8.2 Proportion of Manufacturing Cost Structure
 - 8.2.1 Raw Materials
 - 8.2.2 Labor Cost
 - 8.2.3 Manufacturing Expenses
- 8.3 Manufacturing Process Analysis of Welding Smoke Purifiers

9 INDUSTRIAL CHAIN, SOURCING STRATEGY AND DOWNSTREAM BUYERS

- 9.1 Welding Smoke Purifiers Industrial Chain Analysis
- 9.2 Upstream Raw Materials Sourcing
- 9.3 Raw Materials Sources of Welding Smoke Purifiers Major Manufacturers in 2017
- 9.4 Downstream Buyers

10 MARKETING STRATEGY ANALYSIS, DISTRIBUTORS/TRADERS



- 10.1 Marketing Channel
 - 10.1.1 Direct Marketing
 - 10.1.2 Indirect Marketing
- 10.1.3 Marketing Channel Development Trend
- 10.2 Market Positioning
 - 10.2.1 Pricing Strategy
- 10.2.2 Brand Strategy
- 10.2.3 Target Client
- 10.3 Distributors/Traders List

11 MARKET EFFECT FACTORS ANALYSIS

- 11.1 Technology Progress/Risk
 - 11.1.1 Substitutes Threat
 - 11.1.2 Technology Progress in Related Industry
- 11.2 Consumer Needs/Customer Preference Change
- 11.3 Economic/Political Environmental Change

12 GLOBAL WELDING SMOKE PURIFIERS MARKET FORECAST (2018-2025)

- 12.1 Global Welding Smoke Purifiers Capacity, Production, Revenue Forecast (2018-2025)
- 12.1.1 Global Welding Smoke Purifiers Capacity, Production and Growth Rate Forecast (2018-2025)
- 12.1.2 Global Welding Smoke Purifiers Revenue and Growth Rate Forecast (2018-2025)
- 12.1.3 Global Welding Smoke Purifiers Price and Trend Forecast (2018-2025)
- 12.2 Global Welding Smoke Purifiers Production, Consumption, Import and Export Forecast by Region (2018-2025)
- 12.2.1 North America Welding Smoke Purifiers Production, Revenue, Consumption, Export and Import Forecast (2018-2025)
- 12.2.2 Europe Welding Smoke Purifiers Production, Revenue, Consumption, Export and Import Forecast (2018-2025)
- 12.2.3 China Welding Smoke Purifiers Production, Revenue, Consumption, Export and Import Forecast (2018-2025)
- 12.2.4 Japan Welding Smoke Purifiers Production, Revenue, Consumption, Export and Import Forecast (2018-2025)
 - 12.2.5 Southeast Asia Welding Smoke Purifiers Production, Revenue, Consumption,



Export and Import Forecast (2018-2025)

- 12.2.6 India Welding Smoke Purifiers Production, Revenue, Consumption, Export and Import Forecast (2018-2025)
- 12.3 Global Welding Smoke Purifiers Production, Revenue and Price Forecast by Type (2018-2025)
- 12.4 Global Welding Smoke Purifiers Consumption Forecast by Application (2018-2025)

13 RESEARCH FINDINGS AND CONCLUSION

14 APPENDIX

- 14.1 Methodology/Research Approach
 - 14.1.1 Research Programs/Design
 - 14.1.2 Market Size Estimation
 - 14.1.3 Market Breakdown and Data Triangulation
- 14.2 Data Source
 - 14.2.1 Secondary Sources
 - 14.2.2 Primary Sources
- 14.3 Disclaimer

The report requires updating with new data and is sent in 2-3 business days after order is placed.



List Of Tables

LIST OF TABLES AND FIGURES

Figure Picture of Welding Smoke Purifiers

Figure Global Welding Smoke Purifiers Production (K Units) and CAGR (%)

Comparison by Types (Product Category) (2013-2025)

Figure Global Welding Smoke Purifiers Production Market Share by Types (Product Category) in 2017

Figure Product Picture of Portable Welding Smoke Purifiers

Table Major Manufacturers of Portable Welding Smoke Purifiers

Figure Product Picture of Fixed Welding Smoke Purifiers

Table Major Manufacturers of Fixed Welding Smoke Purifiers

Figure Global Welding Smoke Purifiers Consumption (K Units) by Applications (2013-2025)

Figure Global Welding Smoke Purifiers Consumption Market Share by Applications in 2017

Figure Chemical Industry Examples

Table Key Downstream Customer in Chemical Industry

Figure Electronic Examples

Table Key Downstream Customer in Electronic

Figure Metal Processing Examples

Table Key Downstream Customer in Metal Processing

Figure Food Processing Examples

Table Key Downstream Customer in Food Processing

Figure Pharmaceuticals Examples

Table Key Downstream Customer in Pharmaceuticals

Figure Global Welding Smoke Purifiers Market Size (Million USD), Comparison (K Units) and CAGR (%) by Regions (2013-2025)

Figure North America Welding Smoke Purifiers Revenue (Million USD) and Growth Rate (2013-2025)

Figure Europe Welding Smoke Purifiers Revenue (Million USD) and Growth Rate (2013-2025)

Figure China Welding Smoke Purifiers Revenue (Million USD) and Growth Rate (2013-2025)

Figure Japan Welding Smoke Purifiers Revenue (Million USD) and Growth Rate (2013-2025)

Figure Southeast Asia Welding Smoke Purifiers Revenue (Million USD) and Growth Rate (2013-2025)



Figure India Welding Smoke Purifiers Revenue (Million USD) and Growth Rate (2013-2025)

Figure Global Welding Smoke Purifiers Revenue (Million USD) Status and Outlook (2013-2025)

Figure Global Welding Smoke Purifiers Capacity, Production (K Units) Status and Outlook (2013-2025)

Figure Global Welding Smoke Purifiers Major Players Product Capacity (K Units) (2013-2018)

Table Global Welding Smoke Purifiers Capacity (K Units) of Key Manufacturers (2013-2018)

Table Global Welding Smoke Purifiers Capacity Market Share of Key Manufacturers (2013-2018)

Figure Global Welding Smoke Purifiers Capacity (K Units) of Key Manufacturers in 2017 Figure Global Welding Smoke Purifiers Capacity (K Units) of Key Manufacturers in 2018 Figure Global Welding Smoke Purifiers Major Players Product Production (K Units) (2013-2018)

Table Global Welding Smoke Purifiers Production (K Units) of Key Manufacturers (2013-2018)

Table Global Welding Smoke Purifiers Production Share by Manufacturers (2013-2018)

Figure 2017 Welding Smoke Purifiers Production Share by Manufacturers

Figure 2017 Welding Smoke Purifiers Production Share by Manufacturers

Figure Global Welding Smoke Purifiers Major Players Product Revenue (Million USD) (2013-2018)

Table Global Welding Smoke Purifiers Revenue (Million USD) by Manufacturers (2013-2018)

Table Global Welding Smoke Purifiers Revenue Share by Manufacturers (2013-2018)

Table 2017 Global Welding Smoke Purifiers Revenue Share by Manufacturers

Table 2018 Global Welding Smoke Purifiers Revenue Share by Manufacturers

Table Global Market Welding Smoke Purifiers Average Price (USD/Unit) of Key Manufacturers (2013-2018)

Figure Global Market Welding Smoke Purifiers Average Price (USD/Unit) of Key Manufacturers in 2017

Table Manufacturers Welding Smoke Purifiers Manufacturing Base Distribution and Sales Area

Table Manufacturers Welding Smoke Purifiers Product Category

Figure Welding Smoke Purifiers Market Share of Top 3 Manufacturers

Figure Welding Smoke Purifiers Market Share of Top 5 Manufacturers

Table Global Welding Smoke Purifiers Capacity (K Units) by Region (2013-2018)

Figure Global Welding Smoke Purifiers Capacity Market Share by Region (2013-2018)



Figure Global Welding Smoke Purifiers Capacity Market Share by Region (2013-2018)

Figure 2017 Global Welding Smoke Purifiers Capacity Market Share by Region

Table Global Welding Smoke Purifiers Production by Region (2013-2018)

Figure Global Welding Smoke Purifiers Production (K Units) by Region (2013-2018)

Figure Global Welding Smoke Purifiers Production Market Share by Region (2013-2018)

Figure 2017 Global Welding Smoke Purifiers Production Market Share by Region

Table Global Welding Smoke Purifiers Revenue (Million USD) by Region (2013-2018)

Table Global Welding Smoke Purifiers Revenue Market Share by Region (2013-2018)

Figure Global Welding Smoke Purifiers Revenue Market Share by Region (2013-2018)

Table 2017 Global Welding Smoke Purifiers Revenue Market Share by Region

Figure Global Welding Smoke Purifiers Capacity, Production (K Units) and Growth Rate (2013-2018)

Table Global Welding Smoke Purifiers Capacity, Production (K Units), Revenue (Million USD), Price (USD/Unit) and Gross Margin (2013-2018)

Table North America Welding Smoke Purifiers Capacity, Production (K Units), Revenue (Million USD), Price (USD/Unit) and Gross Margin (2013-2018)

Table Europe Welding Smoke Purifiers Capacity, Production (K Units), Revenue (Million USD), Price (USD/Unit) and Gross Margin (2013-2018)

Table China Welding Smoke Purifiers Capacity, Production (K Units), Revenue (Million USD), Price (USD/Unit) and Gross Margin (2013-2018)

Table Japan Welding Smoke Purifiers Capacity, Production (K Units), Revenue (Million USD), Price (USD/Unit) and Gross Margin (2013-2018)

Table Southeast Asia Welding Smoke Purifiers Capacity, Production (K Units), Revenue (Million USD), Price (USD/Unit) and Gross Margin (2013-2018)

Table India Welding Smoke Purifiers Capacity, Production (K Units), Revenue (Million USD), Price (USD/Unit) and Gross Margin (2013-2018)

Table Global Welding Smoke Purifiers Consumption (K Units) Market by Region (2013-2018)

Table Global Welding Smoke Purifiers Consumption Market Share by Region (2013-2018)

Figure Global Welding Smoke Purifiers Consumption Market Share by Region (2013-2018)

Figure 2017 Global Welding Smoke Purifiers Consumption (K Units) Market Share by Region

Table North America Welding Smoke Purifiers Production, Consumption, Import & Export (K Units) (2013-2018)

Table Europe Welding Smoke Purifiers Production, Consumption, Import & Export (K Units) (2013-2018)



Table China Welding Smoke Purifiers Production, Consumption, Import & Export (K Units) (2013-2018)

Table Japan Welding Smoke Purifiers Production, Consumption, Import & Export (K Units) (2013-2018)

Table Southeast Asia Welding Smoke Purifiers Production, Consumption, Import & Export (K Units) (2013-2018)

Table India Welding Smoke Purifiers Production, Consumption, Import & Export (K Units) (2013-2018)

Table Global Welding Smoke Purifiers Production (K Units) by Type (2013-2018)

Table Global Welding Smoke Purifiers Production Share by Type (2013-2018)

Figure Production Market Share of Welding Smoke Purifiers by Type (2013-2018)

Figure 2017 Production Market Share of Welding Smoke Purifiers by Type

Table Global Welding Smoke Purifiers Revenue (Million USD) by Type (2013-2018)

Table Global Welding Smoke Purifiers Revenue Share by Type (2013-2018)

Figure Production Revenue Share of Welding Smoke Purifiers by Type (2013-2018)

Figure 2017 Revenue Market Share of Welding Smoke Purifiers by Type

Table Global Welding Smoke Purifiers Price (USD/Unit) by Type (2013-2018)

Figure Global Welding Smoke Purifiers Production Growth by Type (2013-2018)

Table Global Welding Smoke Purifiers Consumption (K Units) by Application (2013-2018)

Table Global Welding Smoke Purifiers Consumption Market Share by Application (2013-2018)

Figure Global Welding Smoke Purifiers Consumption Market Share by Applications (2013-2018)

Figure Global Welding Smoke Purifiers Consumption Market Share by Application in 2017

Table Global Welding Smoke Purifiers Consumption Growth Rate by Application (2013-2018)

Figure Global Welding Smoke Purifiers Consumption Growth Rate by Application (2013-2018)

Table Purex Basic Information, Manufacturing Base, Sales Area and Its Competitors Table Purex Welding Smoke Purifiers Capacity, Production (K Units), Revenue (Million USD), Price (USD/Unit) and Gross Margin (2013-2018)

Figure Purex Welding Smoke Purifiers Production Growth Rate (2013-2018)

Figure Purex Welding Smoke Purifiers Production Market Share (2013-2018)

Figure Purex Welding Smoke Purifiers Revenue Market Share (2013-2018)

Table Hakko Basic Information, Manufacturing Base, Sales Area and Its Competitors Table Hakko Welding Smoke Purifiers Capacity, Production (K Units), Revenue (Million USD), Price (USD/Unit) and Gross Margin (2013-2018)



Figure Hakko Welding Smoke Purifiers Production Growth Rate (2013-2018)

Figure Hakko Welding Smoke Purifiers Production Market Share (2013-2018)

Figure Hakko Welding Smoke Purifiers Revenue Market Share (2013-2018)

Table Metcal Basic Information, Manufacturing Base, Sales Area and Its Competitors Table Metcal Welding Smoke Purifiers Capacity, Production (K Units), Revenue (Million

USD), Price (USD/Unit) and Gross Margin (2013-2018)

Figure Metcal Welding Smoke Purifiers Production Growth Rate (2013-2018)

Figure Metcal Welding Smoke Purifiers Production Market Share (2013-2018)

Figure Metcal Welding Smoke Purifiers Revenue Market Share (2013-2018)

Table Weller Basic Information, Manufacturing Base, Sales Area and Its Competitors

Table Weller Welding Smoke Purifiers Capacity, Production (K Units), Revenue (Million USD), Price (USD/Unit) and Gross Margin (2013-2018)

Figure Weller Welding Smoke Purifiers Production Growth Rate (2013-2018)

Figure Weller Welding Smoke Purifiers Production Market Share (2013-2018)

Figure Weller Welding Smoke Purifiers Revenue Market Share (2013-2018)

Table NEDERMAN Basic Information, Manufacturing Base, Sales Area and Its Competitors

Table NEDERMAN Welding Smoke Purifiers Capacity, Production (K Units), Revenue (Million USD), Price (USD/Unit) and Gross Margin (2013-2018)

Figure NEDERMAN Welding Smoke Purifiers Production Growth Rate (2013-2018)

Figure NEDERMAN Welding Smoke Purifiers Production Market Share (2013-2018)

Figure NEDERMAN Welding Smoke Purifiers Revenue Market Share (2013-2018)

Table Bench Vent Basic Information, Manufacturing Base, Sales Area and Its Competitors

Table Bench Vent Welding Smoke Purifiers Capacity, Production (K Units), Revenue (Million USD), Price (USD/Unit) and Gross Margin (2013-2018)

Figure Bench Vent Welding Smoke Purifiers Production Growth Rate (2013-2018)

Figure Bench Vent Welding Smoke Purifiers Production Market Share (2013-2018)

Figure Bench Vent Welding Smoke Purifiers Revenue Market Share (2013-2018)

Table FUMEX Basic Information, Manufacturing Base, Sales Area and Its Competitors

Table FUMEX Welding Smoke Purifiers Capacity, Production (K Units), Revenue

(Million USD), Price (USD/Unit) and Gross Margin (2013-2018)

Figure FUMEX Welding Smoke Purifiers Production Growth Rate (2013-2018)

Figure FUMEX Welding Smoke Purifiers Production Market Share (2013-2018)

Figure FUMEX Welding Smoke Purifiers Revenue Market Share (2013-2018)

Table Sentry Air Systems Basic Information, Manufacturing Base, Sales Area and Its Competitors

Table Sentry Air Systems Welding Smoke Purifiers Capacity, Production (K Units), Revenue (Million USD), Price (USD/Unit) and Gross Margin (2013-2018)



Figure Sentry Air Systems Welding Smoke Purifiers Production Growth Rate (2013-2018)

Figure Sentry Air Systems Welding Smoke Purifiers Production Market Share (2013-2018)

Figure Sentry Air Systems Welding Smoke Purifiers Revenue Market Share (2013-2018)

Table UAS Basic Information, Manufacturing Base, Sales Area and Its Competitors Table UAS Welding Smoke Purifiers Capacity, Production (K Units), Revenue (Million USD), Price (USD/Unit) and Gross Margin (2013-2018)

Figure UAS Welding Smoke Purifiers Production Growth Rate (2013-2018)

Figure UAS Welding Smoke Purifiers Production Market Share (2013-2018)

Figure UAS Welding Smoke Purifiers Revenue Market Share (2013-2018)

Table Quatro-air Basic Information, Manufacturing Base, Sales Area and Its Competitors

Table Quatro-air Welding Smoke Purifiers Capacity, Production (K Units), Revenue (Million USD), Price (USD/Unit) and Gross Margin (2013-2018)

Figure Quatro-air Welding Smoke Purifiers Production Growth Rate (2013-2018)

Figure Quatro-air Welding Smoke Purifiers Production Market Share (2013-2018)

Figure Quatro-air Welding Smoke Purifiers Revenue Market Share (2013-2018)

Table Production Base and Market Concentration Rate of Raw Material

Figure Price Trend of Key Raw Materials

Table Key Suppliers of Raw Materials

Figure Manufacturing Cost Structure of Welding Smoke Purifiers

Figure Manufacturing Process Analysis of Welding Smoke Purifiers

Figure Welding Smoke Purifiers Industrial Chain Analysis

Table Raw Materials Sources of Welding Smoke Purifiers Major Manufacturers in 2017 Table Major Buyers of Welding Smoke Purifiers

Table Distributors/Traders List

Figure Global Welding Smoke Purifiers Capacity, Production (K Units) and Growth Rate Forecast (2018-2025)

Figure Global Welding Smoke Purifiers Revenue (Million USD) and Growth Rate Forecast (2018-2025)

Figure Global Welding Smoke Purifiers Price (Million USD) and Trend Forecast (2018-2025)

Table Global Welding Smoke Purifiers Production (K Units) Forecast by Region (2018-2025)

Figure Global Welding Smoke Purifiers Production Market Share Forecast by Region (2018-2025)

Table Global Welding Smoke Purifiers Consumption (K Units) Forecast by Region



(2018-2025)

Figure Global Welding Smoke Purifiers Consumption Market Share Forecast by Region (2018-2025)

Figure North America Welding Smoke Purifiers Production (K Units) and Growth Rate Forecast (2018-2025)

Figure North America Welding Smoke Purifiers Revenue (Million USD) and Growth Rate Forecast (2018-2025)

Table North America Welding Smoke Purifiers Production, Consumption, Export and Import (K Units) Forecast (2018-2025)

Figure Europe Welding Smoke Purifiers Production (K Units) and Growth Rate Forecast (2018-2025)

Figure Europe Welding Smoke Purifiers Revenue (Million USD) and Growth Rate Forecast (2018-2025)

Table Europe Welding Smoke Purifiers Production, Consumption, Export and Import (K Units) Forecast (2018-2025)

Figure China Welding Smoke Purifiers Production (K Units) and Growth Rate Forecast (2018-2025)

Figure China Welding Smoke Purifiers Revenue (Million USD) and Growth Rate Forecast (2018-2025)

Table China Welding Smoke Purifiers Production, Consumption, Export and Import (K Units) Forecast (2018-2025)

Figure Japan Welding Smoke Purifiers Production (K Units) and Growth Rate Forecast (2018-2025)

Figure Japan Welding Smoke Purifiers Revenue (Million USD) and Growth Rate Forecast (2018-2025)

Table Japan Welding Smoke Purifiers Production, Consumption, Export and Import (K Units) Forecast (2018-2025)

Figure Southeast Asia Welding Smoke Purifiers Production (K Units) and Growth Rate Forecast (2018-2025)

Figure Southeast Asia Welding Smoke Purifiers Revenue (Million USD) and Growth Rate Forecast (2018-2025)

Table Southeast Asia Welding Smoke Purifiers Production, Consumption, Export and Import (K Units) Forecast (2018-2025)

Figure India Welding Smoke Purifiers Production (K Units) and Growth Rate Forecast (2018-2025)

Figure India Welding Smoke Purifiers Revenue (Million USD) and Growth Rate Forecast (2018-2025)

Table India Welding Smoke Purifiers Production, Consumption, Export and Import (K Units) Forecast (2018-2025)



Table Global Welding Smoke Purifiers Production (K Units) Forecast by Type (2018-2025)

Figure Global Welding Smoke Purifiers Production (K Units) Forecast by Type (2018-2025)

Table Global Welding Smoke Purifiers Revenue (Million USD) Forecast by Type (2018-2025)

Figure Global Welding Smoke Purifiers Revenue Market Share Forecast by Type (2018-2025)

Table Global Welding Smoke Purifiers Price Forecast by Type (2018-2025)

Table Global Welding Smoke Purifiers Consumption (K Units) Forecast by Application (2018-2025)

Figure Global Welding Smoke Purifiers Consumption (K Units) Forecast by Application (2018-2025)

Table Research Programs/Design for This Report

Figure Bottom-up and Top-down Approaches for This Report

Figure Data Triangulation

Table Key Data Information from Secondary Sources

Table Key Data Information from Primary Source



I would like to order

Product name: Global Welding Smoke Purifiers Market Research Report 2018

Product link: https://marketpublishers.com/r/G449B55C19DEN.html

Price: US\$ 2,900.00 (Single User License / Electronic Delivery)

If you want to order Corporate License or Hard Copy, please, contact our Customer

Service:

info@marketpublishers.com

Payment

First name:

To pay by Credit Card (Visa, MasterCard, American Express, PayPal), please, click button on product page https://marketpublishers.com/r/G449B55C19DEN.html

To pay by Wire Transfer, please, fill in your contact details in the form below:

Last name:	
Email:	
Company:	
Address:	
City:	
Zip code:	
Country:	
Tel:	
Fax:	
Your message:	
	**All fields are required
	Custumer signature
	Odotamor dignaturo

Please, note that by ordering from marketpublishers.com you are agreeing to our Terms & Conditions at https://marketpublishers.com/docs/terms.html

To place an order via fax simply print this form, fill in the information below and fax the completed form to +44 20 7900 3970