

Global Water Bath Heaters Market Professional Survey Report 2018

https://marketpublishers.com/r/G97A5724518EN.html

Date: June 2018

Pages: 112

Price: US\$ 3,500.00 (Single User License)

ID: G97A5724518EN

Abstracts

This report studies the global Water Bath Heaters market status and forecast, categorizes the global Water Bath Heaters market size (value & volume) by manufacturers, type, application, and region.

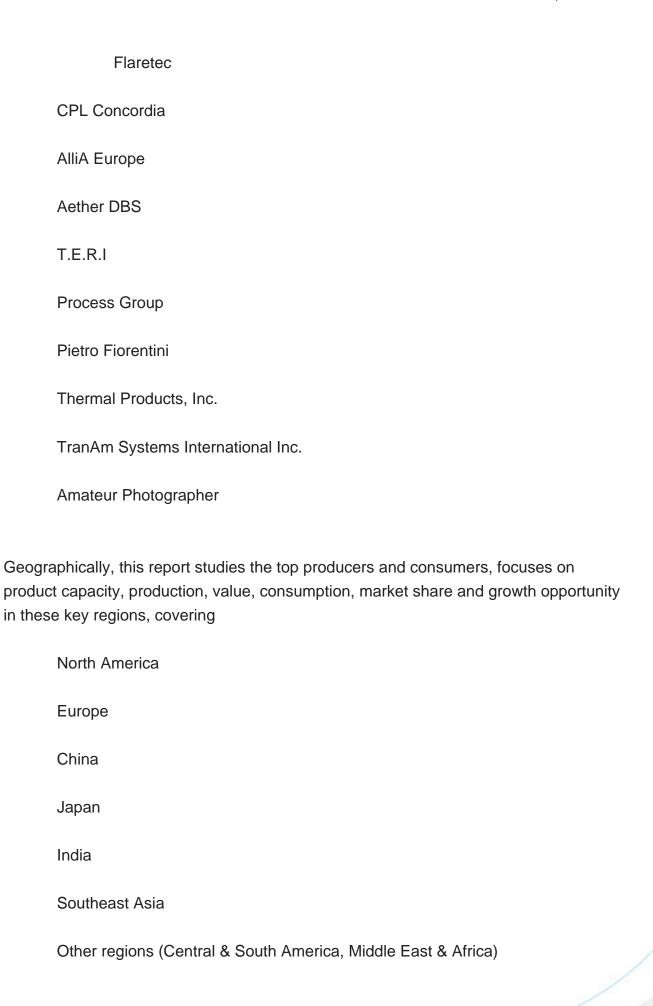
This report focuses on the top manufacturers in North America, Europe, Japan, China, India, Southeast Asia and other regions (Central & South America, and Middle East & Africa).

The global Water Bath Heaters market is valued at xx million US\$ in 2017 and will reach xx million US\$ by the end of 2025, growing at a CAGR of xx% during 2018-2025.

The major manufacturers covered in this report

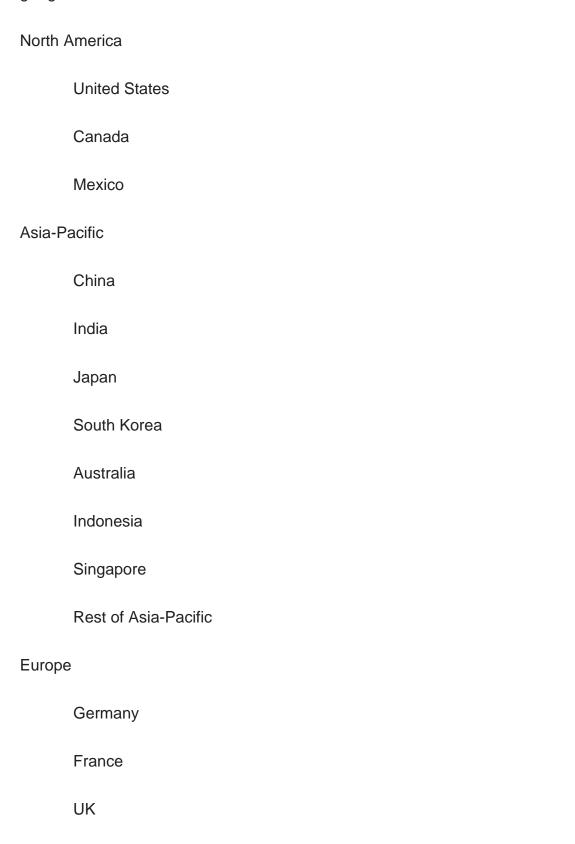
Gasco
SPEC Oil & Gas Technologies
Sigma Thermal
Ceba s.r.l.
Heatec
Dalian Energas Gas-System
Exotherm





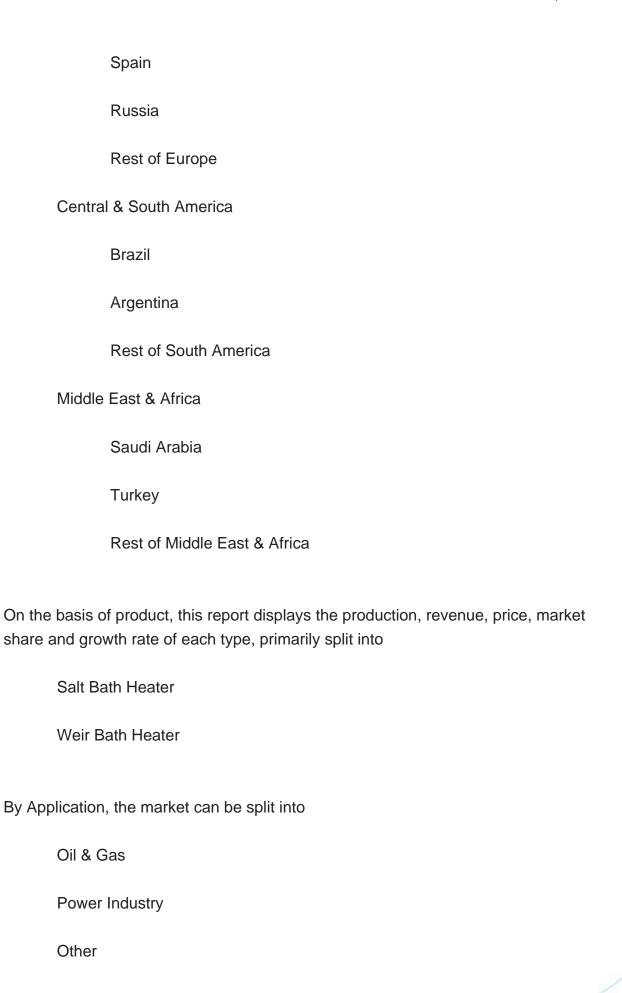


We can also provide the customized separate regional or country-level reports, for the following regions:



Italy







The study objectives of this report are:

To analyze and study the global Water Bath Heaters capacity, production, value, consumption, status (2013-2017) and forecast (2018-2025);

Focuses on the key Water Bath Heaters manufacturers, to study the capacity, production, value, market share and development plans in future.

Focuses on the global key manufacturers, to define, describe and analyze the market competition landscape, SWOT analysis.

To define, describe and forecast the market by type, application and region.

To analyze the global and key regions market potential and advantage, opportunity and challenge, restraints and risks.

To identify significant trends and factors driving or inhibiting the market growth.

To analyze the opportunities in the market for stakeholders by identifying the high growth segments.

To strategically analyze each submarket with respect to individual growth trend and their contribution to the market.

To analyze competitive developments such as expansions, agreements, new product launches, and acquisitions in the market.

To strategically profile the key players and comprehensively analyze their growth strategies.

In this study, the years considered to estimate the market size of Water Bath Heaters are as follows:

History Year: 2013-2017

Base Year: 2017

Estimated Year: 2018



Forecast Year 2018 to 2025

For the data information by region, company, type and application, 2017 is considered as the base year. Whenever data information was unavailable for the base year, the prior year has been considered.

Key Stakeholders

Water Bath Heaters Manufacturers
Water Bath Heaters Distributors/Traders/Wholesalers
Water Bath Heaters Subcomponent Manufacturers
Industry Association
Downstream Vendors
Available Customizations

With the given market data, QYResearch offers customizations according to the company's specific needs. The following customization options are available for the report:

Regional and country-level analysis of the Water Bath Heaters market, by enduse.

Detailed analysis and profiles of additional market players.



Contents

Global Water Bath Heaters Market Professional Survey Report 2018

1 INDUSTRY OVERVIEW OF WATER BATH HEATERS

- 1.1 Definition and Specifications of Water Bath Heaters
 - 1.1.1 Definition of Water Bath Heaters
 - 1.1.2 Specifications of Water Bath Heaters
- 1.2 Classification of Water Bath Heaters
 - 1.2.1 Salt Bath Heater
 - 1.2.2 Weir Bath Heater
- 1.3 Applications of Water Bath Heaters
 - 1.3.1 Oil & Gas
 - 1.3.2 Power Industry
 - 1.3.3 Other
- 1.4 Market Segment by Regions
 - 1.4.1 North America
 - 1.4.2 Europe
 - 1.4.3 China
- 1.4.4 Japan
- 1.4.5 Southeast Asia
- 1.4.6 India

2 MANUFACTURING COST STRUCTURE ANALYSIS OF WATER BATH HEATERS

- 2.1 Raw Material and Suppliers
- 2.2 Manufacturing Cost Structure Analysis of Water Bath Heaters
- 2.3 Manufacturing Process Analysis of Water Bath Heaters
- 2.4 Industry Chain Structure of Water Bath Heaters

3 TECHNICAL DATA AND MANUFACTURING PLANTS ANALYSIS OF WATER BATH HEATERS

- 3.1 Capacity and Commercial Production Date of Global Water Bath Heaters Major Manufacturers in 2017
- 3.2 Manufacturing Plants Distribution of Global Water Bath Heaters Major Manufacturers in 2017
- 3.3 R&D Status and Technology Source of Global Water Bath Heaters Major



Manufacturers in 2017

3.4 Raw Materials Sources Analysis of Global Water Bath Heaters Major Manufacturers in 2017

4 GLOBAL WATER BATH HEATERS OVERALL MARKET OVERVIEW

- 4.1 2013-2018E Overall Market Analysis
- 4.2 Capacity Analysis
 - 4.2.1 2013-2018E Global Water Bath Heaters Capacity and Growth Rate Analysis
 - 4.2.2 2017 Water Bath Heaters Capacity Analysis (Company Segment)
- 4.3 Sales Analysis
 - 4.3.1 2013-2018E Global Water Bath Heaters Sales and Growth Rate Analysis
- 4.3.2 2017 Water Bath Heaters Sales Analysis (Company Segment)
- 4.4 Sales Price Analysis
 - 4.4.1 2013-2018E Global Water Bath Heaters Sales Price
 - 4.4.2 2017 Water Bath Heaters Sales Price Analysis (Company Segment)

5 WATER BATH HEATERS REGIONAL MARKET ANALYSIS

- 5.1 North America Water Bath Heaters Market Analysis
- 5.1.1 North America Water Bath Heaters Market Overview
- 5.1.2 North America 2013-2018E Water Bath Heaters Local Supply, Import, Export, Local Consumption Analysis
 - 5.1.3 North America 2013-2018E Water Bath Heaters Sales Price Analysis
 - 5.1.4 North America 2017 Water Bath Heaters Market Share Analysis
- 5.2 Europe Water Bath Heaters Market Analysis
 - 5.2.1 Europe Water Bath Heaters Market Overview
- 5.2.2 Europe 2013-2018E Water Bath Heaters Local Supply, Import, Export, Local Consumption Analysis
- 5.2.3 Europe 2013-2018E Water Bath Heaters Sales Price Analysis
- 5.2.4 Europe 2017 Water Bath Heaters Market Share Analysis
- 5.3 China Water Bath Heaters Market Analysis
 - 5.3.1 China Water Bath Heaters Market Overview
- 5.3.2 China 2013-2018E Water Bath Heaters Local Supply, Import, Export, Local Consumption Analysis
 - 5.3.3 China 2013-2018E Water Bath Heaters Sales Price Analysis
 - 5.3.4 China 2017 Water Bath Heaters Market Share Analysis
- 5.4 Japan Water Bath Heaters Market Analysis
 - 5.4.1 Japan Water Bath Heaters Market Overview



- 5.4.2 Japan 2013-2018E Water Bath Heaters Local Supply, Import, Export, Local Consumption Analysis
- 5.4.3 Japan 2013-2018E Water Bath Heaters Sales Price Analysis
- 5.4.4 Japan 2017 Water Bath Heaters Market Share Analysis
- 5.5 Southeast Asia Water Bath Heaters Market Analysis
 - 5.5.1 Southeast Asia Water Bath Heaters Market Overview
- 5.5.2 Southeast Asia 2013-2018E Water Bath Heaters Local Supply, Import, Export, Local Consumption Analysis
- 5.5.3 Southeast Asia 2013-2018E Water Bath Heaters Sales Price Analysis
- 5.5.4 Southeast Asia 2017 Water Bath Heaters Market Share Analysis
- 5.6 India Water Bath Heaters Market Analysis
 - 5.6.1 India Water Bath Heaters Market Overview
- 5.6.2 India 2013-2018E Water Bath Heaters Local Supply, Import, Export, Local Consumption Analysis
- 5.6.3 India 2013-2018E Water Bath Heaters Sales Price Analysis
- 5.6.4 India 2017 Water Bath Heaters Market Share Analysis

6 GLOBAL 2013-2018E WATER BATH HEATERS SEGMENT MARKET ANALYSIS (BY TYPE)

- 6.1 Global 2013-2018E Water Bath Heaters Sales by Type
- 6.2 Different Types of Water Bath Heaters Product Interview Price Analysis
- 6.3 Different Types of Water Bath Heaters Product Driving Factors Analysis
 - 6.3.1 Salt Bath Heater Growth Driving Factor Analysis
 - 6.3.2 Weir Bath Heater Growth Driving Factor Analysis

7 GLOBAL 2013-2018E WATER BATH HEATERS SEGMENT MARKET ANALYSIS (BY APPLICATION)

- 7.1 Global 2013-2018E Water Bath Heaters Consumption by Application
- 7.2 Different Application of Water Bath Heaters Product Interview Price Analysis
- 7.3 Different Application of Water Bath Heaters Product Driving Factors Analysis
 - 7.3.1 Oil & Gas of Water Bath Heaters Growth Driving Factor Analysis
 - 7.3.2 Power Industry of Water Bath Heaters Growth Driving Factor Analysis
 - 7.3.3 Other of Water Bath Heaters Growth Driving Factor Analysis

8 MAJOR MANUFACTURERS ANALYSIS OF WATER BATH HEATERS

8.1 Gasco



- 8.1.1 Company Profile
- 8.1.2 Product Picture and Specifications
 - 8.1.2.1 Product A
 - 8.1.2.2 Product B
- 8.1.3 Gasco 2017 Water Bath Heaters Sales, Ex-factory Price, Revenue, Gross Margin Analysis
- 8.1.4 Gasco 2017 Water Bath Heaters Business Region Distribution Analysis
- 8.2 SPEC Oil & Gas Technologies
 - 8.2.1 Company Profile
 - 8.2.2 Product Picture and Specifications
 - 8.2.2.1 Product A
 - 8.2.2.2 Product B
- 8.2.3 SPEC Oil & Gas Technologies 2017 Water Bath Heaters Sales, Ex-factory Price, Revenue, Gross Margin Analysis
- 8.2.4 SPEC Oil & Gas Technologies 2017 Water Bath Heaters Business Region Distribution Analysis
- 8.3 Sigma Thermal
 - 8.3.1 Company Profile
 - 8.3.2 Product Picture and Specifications
 - 8.3.2.1 Product A
 - 8.3.2.2 Product B
- 8.3.3 Sigma Thermal 2017 Water Bath Heaters Sales, Ex-factory Price, Revenue, Gross Margin Analysis
- 8.3.4 Sigma Thermal 2017 Water Bath Heaters Business Region Distribution Analysis 8.4 Ceba s.r.l.
 - 8.4.1 Company Profile
 - 8.4.2 Product Picture and Specifications
 - 8.4.2.1 Product A
 - 8.4.2.2 Product B
- 8.4.3 Ceba s.r.l. 2017 Water Bath Heaters Sales, Ex-factory Price, Revenue, Gross Margin Analysis
- 8.4.4 Ceba s.r.l. 2017 Water Bath Heaters Business Region Distribution Analysis 8.5 Heatec
 - 8.5.1 Company Profile
 - 8.5.2 Product Picture and Specifications
 - 8.5.2.1 Product A
 - 8.5.2.2 Product B
- 8.5.3 Heatec 2017 Water Bath Heaters Sales, Ex-factory Price, Revenue, Gross Margin Analysis



- 8.5.4 Heatec 2017 Water Bath Heaters Business Region Distribution Analysis
- 8.6 Dalian Energas Gas-System
 - 8.6.1 Company Profile
 - 8.6.2 Product Picture and Specifications
 - 8.6.2.1 Product A
 - 8.6.2.2 Product B
- 8.6.3 Dalian Energas Gas-System 2017 Water Bath Heaters Sales, Ex-factory Price, Revenue, Gross Margin Analysis
- 8.6.4 Dalian Energas Gas-System 2017 Water Bath Heaters Business Region Distribution Analysis
- 8.7 Exotherm
 - 8.7.1 Company Profile
 - 8.7.2 Product Picture and Specifications
 - 8.7.2.1 Product A
 - 8.7.2.2 Product B
- 8.7.3 Exotherm 2017 Water Bath Heaters Sales, Ex-factory Price, Revenue, Gross Margin Analysis
- 8.7.4 Exotherm 2017 Water Bath Heaters Business Region Distribution Analysis
- 8.8 Flaretec
 - 8.8.1 Company Profile
 - 8.8.2 Product Picture and Specifications
 - 8.8.2.1 Product A
 - 8.8.2.2 Product B
- 8.8.3 Flaretec 2017 Water Bath Heaters Sales, Ex-factory Price, Revenue, Gross Margin Analysis
 - 8.8.4 Flaretec 2017 Water Bath Heaters Business Region Distribution Analysis
- 8.9 CPL Concordia
 - 8.9.1 Company Profile
 - 8.9.2 Product Picture and Specifications
 - 8.9.2.1 Product A
 - 8.9.2.2 Product B
- 8.9.3 CPL Concordia 2017 Water Bath Heaters Sales, Ex-factory Price, Revenue,

Gross Margin Analysis

- 8.9.4 CPL Concordia 2017 Water Bath Heaters Business Region Distribution Analysis
- 8.10 AlliA Europe
 - 8.10.1 Company Profile
 - 8.10.2 Product Picture and Specifications
 - 8.10.2.1 Product A
 - 8.10.2.2 Product B



- 8.10.3 AlliA Europe 2017 Water Bath Heaters Sales, Ex-factory Price, Revenue, Gross Margin Analysis
 - 8.10.4 AlliA Europe 2017 Water Bath Heaters Business Region Distribution Analysis
- 8.11 Aether DBS
- 8.12 T.E.R.I
- 8.13 Process Group
- 8.14 Pietro Fiorentini
- 8.15 Thermal Products, Inc.
- 8.16 TranAm Systems International Inc.
- 8.17 Amateur Photographer

9 DEVELOPMENT TREND OF ANALYSIS OF WATER BATH HEATERS MARKET

- 9.1 Global Water Bath Heaters Market Trend Analysis
 - 9.1.1 Global 2018-2025 Water Bath Heaters Market Size (Volume and Value) Forecast
 - 9.1.2 Global 2018-2025 Water Bath Heaters Sales Price Forecast
- 9.2 Water Bath Heaters Regional Market Trend
 - 9.2.1 North America 2018-2025 Water Bath Heaters Consumption Forecast
 - 9.2.2 Europe 2018-2025 Water Bath Heaters Consumption Forecast
 - 9.2.3 China 2018-2025 Water Bath Heaters Consumption Forecast
 - 9.2.4 Japan 2018-2025 Water Bath Heaters Consumption Forecast
 - 9.2.5 Southeast Asia 2018-2025 Water Bath Heaters Consumption Forecast
 - 9.2.6 India 2018-2025 Water Bath Heaters Consumption Forecast
- 9.3 Water Bath Heaters Market Trend (Product Type)
- 9.4 Water Bath Heaters Market Trend (Application)

10 WATER BATH HEATERS MARKETING TYPE ANALYSIS

- 10.1 Water Bath Heaters Regional Marketing Type Analysis
- 10.2 Water Bath Heaters International Trade Type Analysis
- 10.3 Traders or Distributors with Contact Information of Water Bath Heaters by Region
- 10.4 Water Bath Heaters Supply Chain Analysis

11 CONSUMERS ANALYSIS OF WATER BATH HEATERS

- 11.1 Consumer 1 Analysis
- 11.2 Consumer 2 Analysis
- 11.3 Consumer 3 Analysis
- 11.4 Consumer 4 Analysis



12 CONCLUSION OF THE GLOBAL WATER BATH HEATERS MARKET PROFESSIONAL SURVEY REPORT 2017

Methodology Analyst Introduction Data Source

The report requires updating with new data and is sent in 2-3 business days after order is placed.



List Of Tables

LIST OF TABLES AND FIGURES

Figure Picture of Water Bath Heaters

Table Product Specifications of Water Bath Heaters

Table Classification of Water Bath Heaters

Figure Global Production Market Share of Water Bath Heaters by Type in 2017

Figure Salt Bath Heater Picture

Table Major Manufacturers of Salt Bath Heater

Figure Weir Bath Heater Picture

Table Major Manufacturers of Weir Bath Heater

Table Applications of Water Bath Heaters

Figure Global Consumption Volume Market Share of Water Bath Heaters by Application in 2017

Figure Oil & Gas Examples

Table Major Consumers in Oil & Gas

Figure Power Industry Examples

Table Major Consumers in Power Industry

Figure Other Examples

Table Major Consumers in Other

Figure Market Share of Water Bath Heaters by Regions

Figure North America Water Bath Heaters Market Size (Million USD) (2013-2025)

Figure Europe Water Bath Heaters Market Size (Million USD) (2013-2025)

Figure China Water Bath Heaters Market Size (Million USD) (2013-2025)

Figure Japan Water Bath Heaters Market Size (Million USD) (2013-2025)

Figure Southeast Asia Water Bath Heaters Market Size (Million USD) (2013-2025)

Figure India Water Bath Heaters Market Size (Million USD) (2013-2025)

Table Water Bath Heaters Raw Material and Suppliers

Table Manufacturing Cost Structure Analysis of Water Bath Heaters in 2017

Figure Manufacturing Process Analysis of Water Bath Heaters

Figure Industry Chain Structure of Water Bath Heaters

Table Capacity and Commercial Production Date of Global Water Bath Heaters Major Manufacturers in 2017

Table Manufacturing Plants Distribution of Global Water Bath Heaters Major

Manufacturers in 2017

Table R&D Status and Technology Source of Global Water Bath Heaters Major

Manufacturers in 2017

Table Raw Materials Sources Analysis of Global Water Bath Heaters Major



Manufacturers in 2017

Table Global Capacity, Sales, Price, Cost, Sales Revenue (M USD) and Gross Margin of Water Bath Heaters 2013-2018E

Figure Global 2013-2018E Water Bath Heaters Market Size (Volume) and Growth Rate

Figure Global 2013-2018E Water Bath Heaters Market Size (Value) and Growth Rate

Table 2013-2018E Global Water Bath Heaters Capacity and Growth Rate

Table 2017 Global Water Bath Heaters Capacity (K Units) List (Company Segment)

Table 2013-2018E Global Water Bath Heaters Sales (K Units) and Growth Rate

Table 2017 Global Water Bath Heaters Sales (K Units) List (Company Segment)

Table 2013-2018E Global Water Bath Heaters Sales Price (USD/Unit)

Table 2017 Global Water Bath Heaters Sales Price (USD/Unit) List (Company Segment)

Figure North America Capacity Overview

Table North America Supply, Import, Export and Consumption (K Units) of Water Bath Heaters 2013-2018E

Figure North America 2013-2018E Water Bath Heaters Sales Price (USD/Unit)

Figure North America 2017 Water Bath Heaters Sales Market Share

Figure Europe Capacity Overview

Table Europe Supply, Import, Export and Consumption (K Units) of Water Bath Heaters 2013-2018E

Figure Europe 2013-2018E Water Bath Heaters Sales Price (USD/Unit)

Figure Europe 2017 Water Bath Heaters Sales Market Share

Figure China Capacity Overview

Table China Supply, Import, Export and Consumption (K Units) of Water Bath Heaters 2013-2018E

Figure China 2013-2018E Water Bath Heaters Sales Price (USD/Unit)

Figure China 2017 Water Bath Heaters Sales Market Share

Figure Japan Capacity Overview

Table Japan Supply, Import, Export and Consumption (K Units) of Water Bath Heaters 2013-2018E

Figure Japan 2013-2018E Water Bath Heaters Sales Price (USD/Unit)

Figure Japan 2017 Water Bath Heaters Sales Market Share

Figure Southeast Asia Capacity Overview

Table Southeast Asia Supply, Import, Export and Consumption (K Units) of Water Bath Heaters 2013-2018E

Figure Southeast Asia 2013-2018E Water Bath Heaters Sales Price (USD/Unit)

Figure Southeast Asia 2017 Water Bath Heaters Sales Market Share

Figure India Capacity Overview

Table India Supply, Import, Export and Consumption (K Units) of Water Bath Heaters



2013-2018E

Figure India 2013-2018E Water Bath Heaters Sales Price (USD/Unit)

Figure India 2017 Water Bath Heaters Sales Market Share

Table Global 2013-2018E Water Bath Heaters Sales (K Units) by Type

Table Different Types Water Bath Heaters Product Interview Price

Table Global 2013-2018E Water Bath Heaters Sales (K Units) by Application

Table Different Application Water Bath Heaters Product Interview Price

Table Gasco Information List

Table Product Overview

Table 2017 Gasco Water Bath Heaters Revenue (Million USD), Sales (K Units), Exfactory Price (USD/Unit)

Figure 2017 Gasco Water Bath Heaters Business Region Distribution

Table SPEC Oil & Gas Technologies Information List

Table Product Overview

Table 2017 SPEC Oil & Gas Technologies Water Bath Heaters Revenue (Million USD),

Sales (K Units), Ex-factory Price (USD/Unit)

Figure 2017 SPEC Oil & Gas Technologies Water Bath Heaters Business Region Distribution

Table Sigma Thermal Information List

Table Product Overview

Table 2017 Sigma Thermal Water Bath Heaters Revenue (Million USD), Sales (K

Units), Ex-factory Price (USD/Unit)

Figure 2017 Sigma Thermal Water Bath Heaters Business Region Distribution

Table Ceba s.r.l. Information List

Table Product Overview

Table 2017 Ceba s.r.l. Water Bath Heaters Revenue (Million USD), Sales (K Units), Exfactory Price (USD/Unit)

Figure 2017 Ceba s.r.l. Water Bath Heaters Business Region Distribution

Table Heatec Information List

Table Product Overview

Table 2017 Heatec Water Bath Heaters Revenue (Million USD), Sales (K Units), Exfactory Price (USD/Unit)

Figure 2017 Heatec Water Bath Heaters Business Region Distribution

Table Dalian Energas Gas-System Information List

Table Product Overview

Table 2017 Dalian Energas Gas-System Water Bath Heaters Revenue (Million USD),

Sales (K Units), Ex-factory Price (USD/Unit)

Figure 2017 Dalian Energas Gas-System Water Bath Heaters Business Region Distribution



Table Exotherm Information List

Table Product Overview

Table 2017 Exotherm Water Bath Heaters Revenue (Million USD), Sales (K Units), Exfactory Price (USD/Unit)

Figure 2017 Exotherm Water Bath Heaters Business Region Distribution

Table Flaretec Information List

Table Product Overview

Table 2017 Flaretec Water Bath Heaters Revenue (Million USD), Sales (K Units), Exfactory Price (USD/Unit)

Figure 2017 Flaretec Water Bath Heaters Business Region Distribution

Table CPL Concordia Information List

Table Product Overview

Table 2017 CPL Concordia Water Bath Heaters Revenue (Million USD), Sales (K Units), Ex-factory Price (USD/Unit)

Figure 2017 CPL Concordia Water Bath Heaters Business Region Distribution

Table AlliA Europe Information List

Table Product Overview

Table 2017 AlliA Europe Water Bath Heaters Revenue (Million USD), Sales (K Units),

Ex-factory Price (USD/Unit)

Figure 2017 AlliA Europe Water Bath Heaters Business Region Distribution

Table Aether DBS Information List

Table T.E.R.I Information List

Table Process Group Information List

Table Pietro Fiorentini Information List

Table Thermal Products, Inc. Information List

Table TranAm Systems International Inc. Information List

Table Amateur Photographer Information List

Figure Global 2018-2025 Water Bath Heaters Market Size (K Units) and Growth Rate Forecast

Figure Global 2018-2025 Water Bath Heaters Market Size (Million USD) and Growth Rate Forecast

Figure Global 2018-2025 Water Bath Heaters Sales Price (USD/Unit) Forecast

Figure North America 2018-2025 Water Bath Heaters Consumption Volume (K Units) and Growth Rate Forecast

Figure China 2018-2025 Water Bath Heaters Consumption Volume (K Units) and Growth Rate Forecast

Figure Europe 2018-2025 Water Bath Heaters Consumption Volume (K Units) and Growth Rate Forecast

Figure Southeast Asia 2018-2025 Water Bath Heaters Consumption Volume (K Units)



and Growth Rate Forecast

Figure Japan 2018-2025 Water Bath Heaters Consumption Volume (K Units) and Growth Rate Forecast

Figure India 2018-2025 Water Bath Heaters Consumption Volume (K Units) and Growth Rate Forecast

Table Global Sales Volume (K Units) of Water Bath Heaters by Type 2018-2025 Table Global Consumption Volume (K Units) of Water Bath Heaters by Application 2018-2025

Table Traders or Distributors with Contact Information of Water Bath Heaters by Region



I would like to order

Product name: Global Water Bath Heaters Market Professional Survey Report 2018

Product link: https://marketpublishers.com/r/G97A5724518EN.html

Price: US\$ 3,500.00 (Single User License / Electronic Delivery)

If you want to order Corporate License or Hard Copy, please, contact our Customer

Service:

info@marketpublishers.com

Payment

To pay by Credit Card (Visa, MasterCard, American Express, PayPal), please, click button on product page https://marketpublishers.com/r/G97A5724518EN.html

To pay by Wire Transfer, please, fill in your contact details in the form below:

First name:		
Last name:		
Email:		
Company:		
Address:		
City:		
Zip code:		
Country:		
Tel:		
Fax:		
Your message:		
	**All fields are required	
	Custumer signature	

Please, note that by ordering from marketpublishers.com you are agreeing to our Terms & Conditions at https://marketpublishers.com/docs/terms.html

To place an order via fax simply print this form, fill in the information below and fax the completed form to +44 20 7900 3970