

# Global Vegetable Transplanters Market Professional Survey Report 2018

https://marketpublishers.com/r/GD07C2AE34CEN.html

Date: June 2018

Pages: 120

Price: US\$ 3,500.00 (Single User License)

ID: GD07C2AE34CEN

### **Abstracts**

This report studies the global Vegetable Transplanters market status and forecast, categorizes the global Vegetable Transplanters market size (value & volume) by manufacturers, type, application, and region.

This report focuses on the top manufacturers in North America, Europe, Japan, China, India, Southeast Asia and other regions (Central & South America, and Middle East & Africa).

The global Vegetable Transplanters market is valued at xx million US\$ in 2017 and is expected to reach xx million US\$ by the end of 2025, growing at a CAGR of xx.x % between 2018 and 2025.

The major manufacturers covered in this report

AVR byba (Netherlands)

Bomet Sp. z o.o. Sp. K. (Poland)

Changzhou LEFA Industry and Trade Co., Ltd. (China)

CHECCHI & MAGLI S.r.I. (Italy)

CM REGERO Industries (France)

Demsan Demirdogen (Turkey)

ERME SAS (France)



Ferrari Costruzioni Meccaniche S.r.l. (Italy) Grimme Landmaschinenfabrik GmbH & Co. KG (Germany) II E-VARTAI (Lithuania) IMAC Srl (Italy) Jaulent Industrie (France) JJ Broch S.L. (Spain) SFOGGIA Agriculture Division S.r.l. (Italy) Lommers Tuinbouwmachines BV (Netherlands) LUKAS (Turkey) LUSNA (Turkey) Mahindra (India) Miedema (Netherlands) Pannon Gep Kft. (Hungary) Remprodex Sp. z o.o. (Poland)

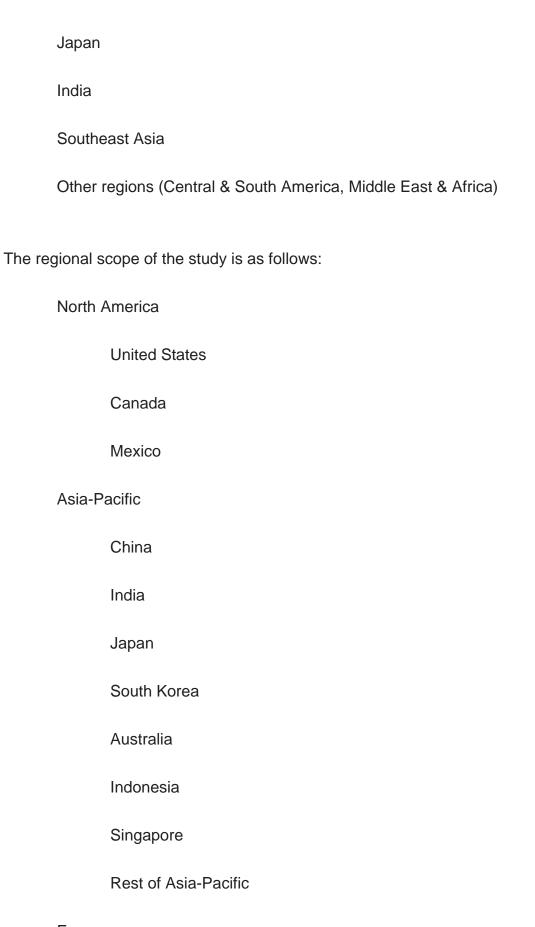
Geographically, this report studies the top producers and consumers, focuses on product capacity, production, value, consumption, market share and growth opportunity in these key regions, covering

North America

Europe

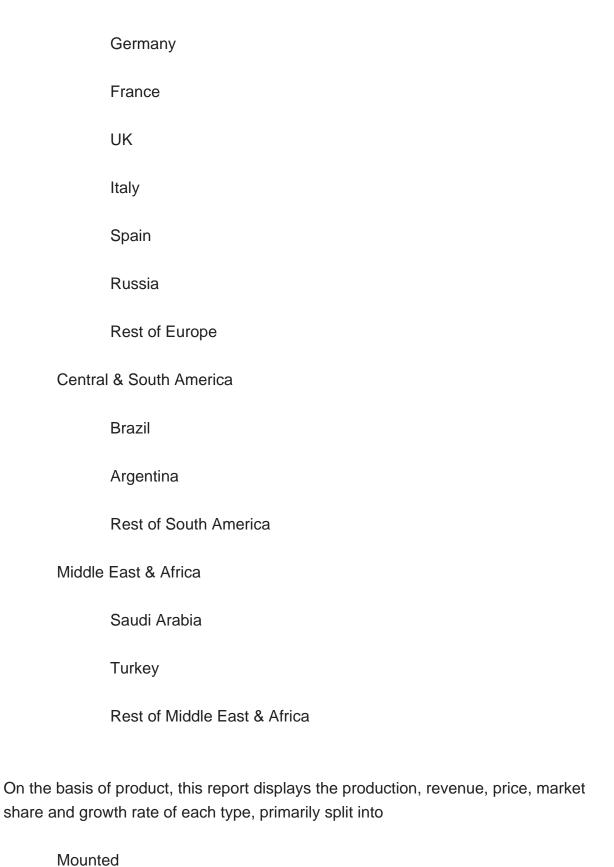
China





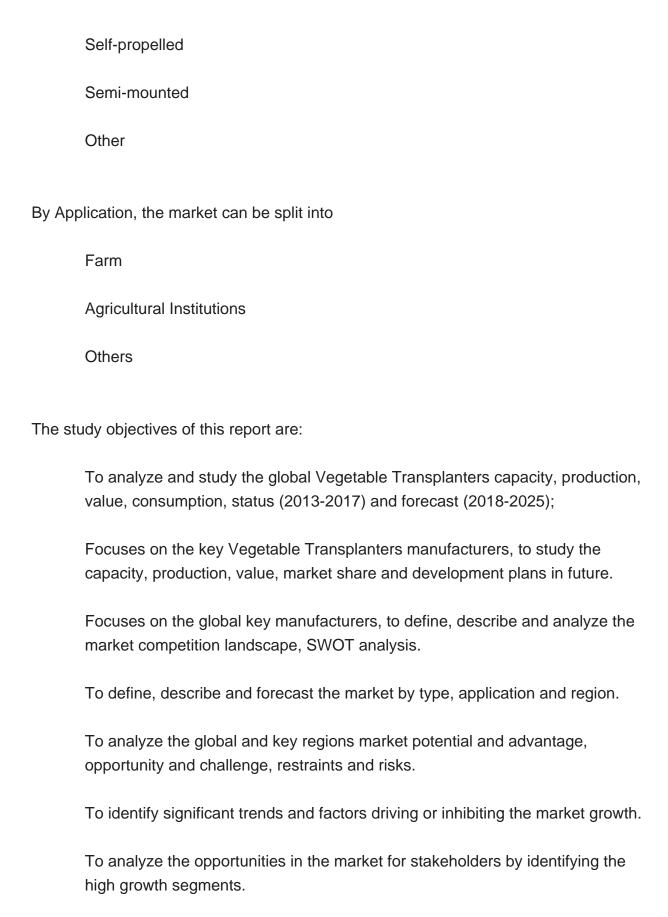
Europe





Trailed





To strategically analyze each submarket with respect to individual growth trend

Global Vegetable Transplanters Market Professional Survey Report 2018

and their contribution to the market.



To analyze competitive developments such as expansions, agreements, new product launches, and acquisitions in the market.

To strategically profile the key players and comprehensively analyze their growth strategies.

In this study, the years considered to estimate the market size of Vegetable Transplanters are as follows:

History Year: 2013-2017

Base Year: 2017

Estimated Year: 2018

Forecast Year 2018 to 2025

For the data information by region, company, type and application, 2017 is considered as the base year. Whenever data information was unavailable for the base year, the prior year has been considered.

Key Stakeholders

Vegetable Transplanters Manufacturers
Vegetable Transplanters Distributors/Traders/Wholesalers
Vegetable Transplanters Subcomponent Manufacturers
Industry Association
Downstream Vendors
Available Customizations

With the given market data, QYResearch offers customizations according to the company's specific needs. The following customization options are available for the report:

Regional and country-level analysis of the Vegetable Transplanters market, by end-use.



Detailed analysis and profiles of additional market players.



### **Contents**

Global Vegetable Transplanters Market Professional Survey Report 2018

#### 1 INDUSTRY OVERVIEW OF VEGETABLE TRANSPLANTERS

- 1.1 Definition and Specifications of Vegetable Transplanters
  - 1.1.1 Definition of Vegetable Transplanters
- 1.1.2 Specifications of Vegetable Transplanters
- 1.2 Classification of Vegetable Transplanters
  - 1.2.1 Mounted
  - 1.2.2 Trailed
  - 1.2.3 Self-propelled
  - 1.2.4 Semi-mounted
  - 1.2.5 Other
- 1.3 Applications of Vegetable Transplanters
  - 1.3.1 Farm
  - 1.3.2 Agricultural Institutions
  - 1.3.3 Others
- 1.4 Market Segment by Regions
  - 1.4.1 North America
  - 1.4.2 Europe
  - 1.4.3 China
  - 1.4.4 Japan
  - 1.4.5 Southeast Asia
  - 1.4.6 India

## 2 MANUFACTURING COST STRUCTURE ANALYSIS OF VEGETABLE TRANSPLANTERS

- 2.1 Raw Material and Suppliers
- 2.2 Manufacturing Cost Structure Analysis of Vegetable Transplanters
- 2.3 Manufacturing Process Analysis of Vegetable Transplanters
- 2.4 Industry Chain Structure of Vegetable Transplanters

# 3 TECHNICAL DATA AND MANUFACTURING PLANTS ANALYSIS OF VEGETABLE TRANSPLANTERS

3.1 Capacity and Commercial Production Date of Global Vegetable Transplanters Major



#### Manufacturers in 2017

- 3.2 Manufacturing Plants Distribution of Global Vegetable Transplanters Major Manufacturers in 2017
- 3.3 R&D Status and Technology Source of Global Vegetable Transplanters Major Manufacturers in 2017
- 3.4 Raw Materials Sources Analysis of Global Vegetable Transplanters Major Manufacturers in 2017

#### 4 GLOBAL VEGETABLE TRANSPLANTERS OVERALL MARKET OVERVIEW

- 4.1 2013-2018E Overall Market Analysis
- 4.2 Capacity Analysis
  - 4.2.1 2013-2018E Global Vegetable Transplanters Capacity and Growth Rate Analysis
  - 4.2.2 2017 Vegetable Transplanters Capacity Analysis (Company Segment)
- 4.3 Sales Analysis
  - 4.3.1 2013-2018E Global Vegetable Transplanters Sales and Growth Rate Analysis
  - 4.3.2 2017 Vegetable Transplanters Sales Analysis (Company Segment)
- 4.4 Sales Price Analysis
  - 4.4.1 2013-2018E Global Vegetable Transplanters Sales Price
  - 4.4.2 2017 Vegetable Transplanters Sales Price Analysis (Company Segment)

#### **5 VEGETABLE TRANSPLANTERS REGIONAL MARKET ANALYSIS**

- 5.1 North America Vegetable Transplanters Market Analysis
  - 5.1.1 North America Vegetable Transplanters Market Overview
- 5.1.2 North America 2013-2018E Vegetable Transplanters Local Supply, Import, Export, Local Consumption Analysis
- 5.1.3 North America 2013-2018E Vegetable Transplanters Sales Price Analysis
- 5.1.4 North America 2017 Vegetable Transplanters Market Share Analysis
- 5.2 Europe Vegetable Transplanters Market Analysis
  - 5.2.1 Europe Vegetable Transplanters Market Overview
- 5.2.2 Europe 2013-2018E Vegetable Transplanters Local Supply, Import, Export, Local Consumption Analysis
  - 5.2.3 Europe 2013-2018E Vegetable Transplanters Sales Price Analysis
- 5.2.4 Europe 2017 Vegetable Transplanters Market Share Analysis
- 5.3 China Vegetable Transplanters Market Analysis
  - 5.3.1 China Vegetable Transplanters Market Overview
- 5.3.2 China 2013-2018E Vegetable Transplanters Local Supply, Import, Export, Local Consumption Analysis



- 5.3.3 China 2013-2018E Vegetable Transplanters Sales Price Analysis
- 5.3.4 China 2017 Vegetable Transplanters Market Share Analysis
- 5.4 Japan Vegetable Transplanters Market Analysis
  - 5.4.1 Japan Vegetable Transplanters Market Overview
- 5.4.2 Japan 2013-2018E Vegetable Transplanters Local Supply, Import, Export, Local Consumption Analysis
- 5.4.3 Japan 2013-2018E Vegetable Transplanters Sales Price Analysis
- 5.4.4 Japan 2017 Vegetable Transplanters Market Share Analysis
- 5.5 Southeast Asia Vegetable Transplanters Market Analysis
- 5.5.1 Southeast Asia Vegetable Transplanters Market Overview
- 5.5.2 Southeast Asia 2013-2018E Vegetable Transplanters Local Supply, Import, Export, Local Consumption Analysis
- 5.5.3 Southeast Asia 2013-2018E Vegetable Transplanters Sales Price Analysis
- 5.5.4 Southeast Asia 2017 Vegetable Transplanters Market Share Analysis
- 5.6 India Vegetable Transplanters Market Analysis
  - 5.6.1 India Vegetable Transplanters Market Overview
- 5.6.2 India 2013-2018E Vegetable Transplanters Local Supply, Import, Export, Local Consumption Analysis
- 5.6.3 India 2013-2018E Vegetable Transplanters Sales Price Analysis
- 5.6.4 India 2017 Vegetable Transplanters Market Share Analysis

# 6 GLOBAL 2013-2018E VEGETABLE TRANSPLANTERS SEGMENT MARKET ANALYSIS (BY TYPE)

- 6.1 Global 2013-2018E Vegetable Transplanters Sales by Type
- 6.2 Different Types of Vegetable Transplanters Product Interview Price Analysis
- 6.3 Different Types of Vegetable Transplanters Product Driving Factors Analysis
  - 6.3.1 Mounted of Vegetable Transplanters Growth Driving Factor Analysis
  - 6.3.2 Trailed of Vegetable Transplanters Growth Driving Factor Analysis
  - 6.3.3 Self-propelled of Vegetable Transplanters Growth Driving Factor Analysis
  - 6.3.4 Semi-mounted of Vegetable Transplanters Growth Driving Factor Analysis
  - 6.3.5 Other of Vegetable Transplanters Growth Driving Factor Analysis

# 7 GLOBAL 2013-2018E VEGETABLE TRANSPLANTERS SEGMENT MARKET ANALYSIS (BY APPLICATION)

- 7.1 Global 2013-2018E Vegetable Transplanters Consumption by Application
- 7.2 Different Application of Vegetable Transplanters Product Interview Price Analysis
- 7.3 Different Application of Vegetable Transplanters Product Driving Factors Analysis



- 7.3.1 Farm of Vegetable Transplanters Growth Driving Factor Analysis
- 7.3.2 Agricultural Institutions of Vegetable Transplanters Growth Driving Factor Analysis
  - 7.3.3 Others of Vegetable Transplanters Growth Driving Factor Analysis

#### **8 MAJOR MANUFACTURERS ANALYSIS OF VEGETABLE TRANSPLANTERS**

- 8.1 AVR byba (Netherlands)
  - 8.1.1 Company Profile
  - 8.1.2 Product Picture and Specifications
    - 8.1.2.1 Product A
    - 8.1.2.2 Product B
- 8.1.3 AVR bvba (Netherlands) 2017 Vegetable Transplanters Sales, Ex-factory Price, Revenue, Gross Margin Analysis
- 8.1.4 AVR bvba (Netherlands) 2017 Vegetable Transplanters Business Region Distribution Analysis
- 8.2 Bomet Sp. z o.o. Sp. K. (Poland)
  - 8.2.1 Company Profile
  - 8.2.2 Product Picture and Specifications
    - 8.2.2.1 Product A
    - 8.2.2.2 Product B
- 8.2.3 Bomet Sp. z o.o. Sp. K. (Poland) 2017 Vegetable Transplanters Sales, Exfactory Price, Revenue, Gross Margin Analysis
- 8.2.4 Bomet Sp. z o.o. Sp. K. (Poland) 2017 Vegetable Transplanters Business Region Distribution Analysis
- 8.3 Changzhou LEFA Industry and Trade Co., Ltd. (China)
  - 8.3.1 Company Profile
  - 8.3.2 Product Picture and Specifications
    - 8.3.2.1 Product A
    - 8.3.2.2 Product B
- 8.3.3 Changzhou LEFA Industry and Trade Co., Ltd. (China) 2017 Vegetable

Transplanters Sales, Ex-factory Price, Revenue, Gross Margin Analysis

- 8.3.4 Changzhou LEFA Industry and Trade Co., Ltd. (China) 2017 Vegetable Transplanters Business Region Distribution Analysis
- 8.4 CHECCHI & MAGLI S.r.l. (Italy)
  - 8.4.1 Company Profile
  - 8.4.2 Product Picture and Specifications
    - 8.4.2.1 Product A
    - 8.4.2.2 Product B



- 8.4.3 CHECCHI & MAGLI S.r.I. (Italy) 2017 Vegetable Transplanters Sales, Ex-factory Price, Revenue, Gross Margin Analysis
- 8.4.4 CHECCHI & MAGLI S.r.I. (Italy) 2017 Vegetable Transplanters Business Region Distribution Analysis
- 8.5 CM REGERO Industries (France)
  - 8.5.1 Company Profile
  - 8.5.2 Product Picture and Specifications
    - 8.5.2.1 Product A
    - 8.5.2.2 Product B
- 8.5.3 CM REGERO Industries (France) 2017 Vegetable Transplanters Sales, Exfactory Price, Revenue, Gross Margin Analysis
- 8.5.4 CM REGERO Industries (France) 2017 Vegetable Transplanters Business Region Distribution Analysis
- 8.6 Demsan Demirdogen (Turkey)
  - 8.6.1 Company Profile
  - 8.6.2 Product Picture and Specifications
    - 8.6.2.1 Product A
    - 8.6.2.2 Product B
- 8.6.3 Demsan Demirdogen (Turkey) 2017 Vegetable Transplanters Sales, Ex-factory Price, Revenue, Gross Margin Analysis
- 8.6.4 Demsan Demirdogen (Turkey) 2017 Vegetable Transplanters Business Region Distribution Analysis
- 8.7 ERME SAS (France)
  - 8.7.1 Company Profile
  - 8.7.2 Product Picture and Specifications
    - 8.7.2.1 Product A
    - 8.7.2.2 Product B
- 8.7.3 ERME SAS (France) 2017 Vegetable Transplanters Sales, Ex-factory Price, Revenue, Gross Margin Analysis
- 8.7.4 ERME SAS (France) 2017 Vegetable Transplanters Business Region Distribution Analysis
- 8.8 Ferrari Costruzioni Meccaniche S.r.l. (Italy)
  - 8.8.1 Company Profile
  - 8.8.2 Product Picture and Specifications
    - 8.8.2.1 Product A
    - 8.8.2.2 Product B
- 8.8.3 Ferrari Costruzioni Meccaniche S.r.l. (Italy) 2017 Vegetable Transplanters Sales, Ex-factory Price, Revenue, Gross Margin Analysis
- 8.8.4 Ferrari Costruzioni Meccaniche S.r.l. (Italy) 2017 Vegetable Transplanters



### **Business Region Distribution Analysis**

- 8.9 Grimme Landmaschinenfabrik GmbH & Co. KG (Germany)
  - 8.9.1 Company Profile
  - 8.9.2 Product Picture and Specifications
    - 8.9.2.1 Product A
    - 8.9.2.2 Product B
- 8.9.3 Grimme Landmaschinenfabrik GmbH & Co. KG (Germany) 2017 Vegetable

Transplanters Sales, Ex-factory Price, Revenue, Gross Margin Analysis

8.9.4 Grimme Landmaschinenfabrik GmbH & Co. KG (Germany) 2017 Vegetable

Transplanters Business Region Distribution Analysis

- 8.10 II E-VARTAI (Lithuania)
  - 8.10.1 Company Profile
  - 8.10.2 Product Picture and Specifications
    - 8.10.2.1 Product A
    - 8.10.2.2 Product B
- 8.10.3 II E-VARTAI (Lithuania) 2017 Vegetable Transplanters Sales, Ex-factory Price,

Revenue, Gross Margin Analysis

8.10.4 II E-VARTAI (Lithuania) 2017 Vegetable Transplanters Business Region

**Distribution Analysis** 

- 8.11 IMAC Srl (Italy)
- 8.12 Jaulent Industrie (France)
- 8.13 JJ Broch S.L. (Spain)
- 8.14 SFOGGIA Agriculture Division S.r.I. (Italy)
- 8.15 Lommers Tuinbouwmachines BV (Netherlands)
- 8.16 LUKAS (Turkey)
- 8.17 LUSNA (Turkey)
- 8.18 Mahindra (India)
- 8.19 Miedema (Netherlands)
- 8.20 Pannon Gep Kft. (Hungary)
- 8.21 Remprodex Sp. z o.o. (Poland)

# 9 DEVELOPMENT TREND OF ANALYSIS OF VEGETABLE TRANSPLANTERS MARKET

- 9.1 Global Vegetable Transplanters Market Trend Analysis
- 9.1.1 Global 2018-2025 Vegetable Transplanters Market Size (Volume and Value) Forecast
- 9.1.2 Global 2018-2025 Vegetable Transplanters Sales Price Forecast
- 9.2 Vegetable Transplanters Regional Market Trend



- 9.2.1 North America 2018-2025 Vegetable Transplanters Consumption Forecast
- 9.2.2 Europe 2018-2025 Vegetable Transplanters Consumption Forecast
- 9.2.3 China 2018-2025 Vegetable Transplanters Consumption Forecast
- 9.2.4 Japan 2018-2025 Vegetable Transplanters Consumption Forecast
- 9.2.5 Southeast Asia 2018-2025 Vegetable Transplanters Consumption Forecast
- 9.2.6 India 2018-2025 Vegetable Transplanters Consumption Forecast
- 9.3 Vegetable Transplanters Market Trend (Product Type)
- 9.4 Vegetable Transplanters Market Trend (Application)

#### 10 VEGETABLE TRANSPLANTERS MARKETING TYPE ANALYSIS

- 10.1 Vegetable Transplanters Regional Marketing Type Analysis
- 10.2 Vegetable Transplanters International Trade Type Analysis
- 10.3 Traders or Distributors with Contact Information of Vegetable Transplanters by Region
- 10.4 Vegetable Transplanters Supply Chain Analysis

#### 11 CONSUMERS ANALYSIS OF VEGETABLE TRANSPLANTERS

- 11.1 Consumer 1 Analysis
- 11.2 Consumer 2 Analysis
- 11.3 Consumer 3 Analysis
- 11.4 Consumer 4 Analysis

# 12 CONCLUSION OF THE GLOBAL VEGETABLE TRANSPLANTERS MARKET PROFESSIONAL SURVEY REPORT 2017

Methodology
Analyst Introduction
Data Source

The report requires updating with new data and is sent in 2-3 business days after order is placed.



### **List Of Tables**

#### LIST OF TABLES AND FIGURES

Figure Picture of Vegetable Transplanters

Table Product Specifications of Vegetable Transplanters

Table Classification of Vegetable Transplanters

Figure Global Production Market Share of Vegetable Transplanters by Type in 2017

Figure Mounted Picture

Table Major Manufacturers of Mounted

Figure Trailed Picture

Table Major Manufacturers of Trailed

Figure Self-propelled Picture

Table Major Manufacturers of Self-propelled

Figure Semi-mounted Picture

Table Major Manufacturers of Semi-mounted

Figure Other Picture

Table Major Manufacturers of Other

Table Applications of Vegetable Transplanters

Figure Global Consumption Volume Market Share of Vegetable Transplanters by

Application in 2017

Figure Farm Examples

Table Major Consumers in Farm

Figure Agricultural Institutions Examples

Table Major Consumers in Agricultural Institutions

Figure Others Examples

Table Major Consumers in Others

Figure Market Share of Vegetable Transplanters by Regions

Figure North America Vegetable Transplanters Market Size (Million USD) (2013-2025)

Figure Europe Vegetable Transplanters Market Size (Million USD) (2013-2025)

Figure China Vegetable Transplanters Market Size (Million USD) (2013-2025)

Figure Japan Vegetable Transplanters Market Size (Million USD) (2013-2025)

Figure Southeast Asia Vegetable Transplanters Market Size (Million USD) (2013-2025)

Figure India Vegetable Transplanters Market Size (Million USD) (2013-2025)

Table Vegetable Transplanters Raw Material and Suppliers

Table Manufacturing Cost Structure Analysis of Vegetable Transplanters in 2017

Figure Manufacturing Process Analysis of Vegetable Transplanters

Figure Industry Chain Structure of Vegetable Transplanters

Table Capacity and Commercial Production Date of Global Vegetable Transplanters



Major Manufacturers in 2017

Table Manufacturing Plants Distribution of Global Vegetable Transplanters Major Manufacturers in 2017

Table R&D Status and Technology Source of Global Vegetable Transplanters Major Manufacturers in 2017

Table Raw Materials Sources Analysis of Global Vegetable Transplanters Major Manufacturers in 2017

Table Global Capacity, Sales, Price, Cost, Sales Revenue (M USD) and Gross Margin of Vegetable Transplanters 2013-2018E

Figure Global 2013-2018E Vegetable Transplanters Market Size (Volume) and Growth Rate

Figure Global 2013-2018E Vegetable Transplanters Market Size (Value) and Growth Rate

Table 2013-2018E Global Vegetable Transplanters Capacity and Growth Rate Table 2017 Global Vegetable Transplanters Capacity (K Units) List (Company Segment)

Table 2013-2018E Global Vegetable Transplanters Sales (K Units) and Growth Rate Table 2017 Global Vegetable Transplanters Sales (K Units) List (Company Segment) Table 2013-2018E Global Vegetable Transplanters Sales Price (USD/Unit)

Table 2017 Global Vegetable Transplanters Sales Price (USD/Unit) List (Company Segment)

Figure North America Capacity Overview

Table North America Supply, Import, Export and Consumption (K Units) of Vegetable Transplanters 2013-2018E

Figure North America 2013-2018E Vegetable Transplanters Sales Price (USD/Unit)

Figure North America 2017 Vegetable Transplanters Sales Market Share

Figure Europe Capacity Overview

Table Europe Supply, Import, Export and Consumption (K Units) of Vegetable Transplanters 2013-2018E

Figure Europe 2013-2018E Vegetable Transplanters Sales Price (USD/Unit)

Figure Europe 2017 Vegetable Transplanters Sales Market Share

Figure China Capacity Overview

Table China Supply, Import, Export and Consumption (K Units) of Vegetable Transplanters 2013-2018E

Figure China 2013-2018E Vegetable Transplanters Sales Price (USD/Unit)

Figure China 2017 Vegetable Transplanters Sales Market Share

Figure Japan Capacity Overview

Table Japan Supply, Import, Export and Consumption (K Units) of Vegetable Transplanters 2013-2018E



Figure Japan 2013-2018E Vegetable Transplanters Sales Price (USD/Unit)

Figure Japan 2017 Vegetable Transplanters Sales Market Share

Figure Southeast Asia Capacity Overview

Table Southeast Asia Supply, Import, Export and Consumption (K Units) of Vegetable Transplanters 2013-2018E

Figure Southeast Asia 2013-2018E Vegetable Transplanters Sales Price (USD/Unit)

Figure Southeast Asia 2017 Vegetable Transplanters Sales Market Share

Figure India Capacity Overview

Table India Supply, Import, Export and Consumption (K Units) of Vegetable Transplanters 2013-2018E

Figure India 2013-2018E Vegetable Transplanters Sales Price (USD/Unit)

Figure India 2017 Vegetable Transplanters Sales Market Share

Table Global 2013-2018E Vegetable Transplanters Sales (K Units) by Type

Table Different Types Vegetable Transplanters Product Interview Price

Table Global 2013-2018E Vegetable Transplanters Sales (K Units) by Application

Table Different Application Vegetable Transplanters Product Interview Price

Table AVR bvba (Netherlands) Information List

**Table Product A Overview** 

Table Product B Overview

Table 2017 AVR bvba (Netherlands) Vegetable Transplanters Revenue (Million USD),

Sales (K Units), Ex-factory Price (USD/Unit)

Figure 2017 AVR bvba (Netherlands) Vegetable Transplanters Business Region Distribution

Table Bomet Sp. z o.o. Sp. K. (Poland) Information List

Table Product A Overview

Table Product B Overview

Table 2017 Bomet Sp. z o.o. Sp. K. (Poland) Vegetable Transplanters Revenue (Million USD), Sales (K Units), Ex-factory Price (USD/Unit)

Figure 2017 Bomet Sp. z o.o. Sp. K. (Poland) Vegetable Transplanters Business Region Distribution

Table Changzhou LEFA Industry and Trade Co., Ltd. (China) Information List

**Table Product A Overview** 

Table Product B Overview

Table 2015 Changzhou LEFA Industry and Trade Co., Ltd. (China) Vegetable

Transplanters Revenue (Million USD), Sales (K Units), Ex-factory Price (USD/Unit)

Figure 2017 Changzhou LEFA Industry and Trade Co., Ltd. (China) Vegetable

Transplanters Business Region Distribution

Table CHECCHI & MAGLI S.r.I. (Italy) Information List

**Table Product A Overview** 



**Table Product B Overview** 

Table 2017 CHECCHI & MAGLI S.r.I. (Italy) Vegetable Transplanters Revenue (Million USD), Sales (K Units), Ex-factory Price (USD/Unit)

Figure 2017 CHECCHI & MAGLI S.r.I. (Italy) Vegetable Transplanters Business Region Distribution

Table CM REGERO Industries (France) Information List

**Table Product A Overview** 

Table Product B Overview

Table 2017 CM REGERO Industries (France) Vegetable Transplanters Revenue (Million USD), Sales (K Units), Ex-factory Price (USD/Unit)

Figure 2017 CM REGERO Industries (France) Vegetable Transplanters Business Region Distribution

Table Demsan Demirdogen (Turkey) Information List

Table Product A Overview

**Table Product B Overview** 

Table 2017 Demsan Demirdogen (Turkey) Vegetable Transplanters Revenue (Million USD), Sales (K Units), Ex-factory Price (USD/Unit)

Figure 2017 Demsan Demirdogen (Turkey) Vegetable Transplanters Business Region Distribution

Table ERME SAS (France) Information List

Table Product A Overview

Table Product B Overview

Table 2017 ERME SAS (France) Vegetable Transplanters Revenue (Million USD),

Sales (K Units), Ex-factory Price (USD/Unit)

Figure 2017 ERME SAS (France) Vegetable Transplanters Business Region Distribution

Table Ferrari Costruzioni Meccaniche S.r.l. (Italy) Information List

**Table Product A Overview** 

Table Product B Overview

Table 2017 Ferrari Costruzioni Meccaniche S.r.I. (Italy) Vegetable Transplanters Revenue (Million USD), Sales (K Units), Ex-factory Price (USD/Unit)

Figure 2017 Ferrari Costruzioni Meccaniche S.r.I. (Italy) Vegetable Transplanters Business Region Distribution

Table Grimme Landmaschinenfabrik GmbH & Co. KG (Germany) Information List

**Table Product A Overview** 

**Table Product B Overview** 

Table 2017 Grimme Landmaschinenfabrik GmbH & Co. KG (Germany) Vegetable Transplanters Revenue (Million USD), Sales (K Units), Ex-factory Price (USD/Unit) Figure 2017 Grimme Landmaschinenfabrik GmbH & Co. KG (Germany) Vegetable



Transplanters Business Region Distribution

Table II E-VARTAI (Lithuania) Information List

**Table Product A Overview** 

Table Product B Overview

Table 2017 II E-VARTAI (Lithuania) Vegetable Transplanters Revenue (Million USD),

Sales (K Units), Ex-factory Price (USD/Unit)

Figure 2017 II E-VARTAI (Lithuania) Vegetable Transplanters Business Region

Distribution

Table IMAC Srl (Italy) Information List

Table Jaulent Industrie (France) Information List

Table JJ Broch S.L. (Spain) Information List

Table SFOGGIA Agriculture Division S.r.l. (Italy) Information List

Table Lommers Tuinbouwmachines BV (Netherlands) Information List

Table LUKAS (Turkey) Information List

Table LUSNA (Turkey) Information List

Table Mahindra (India) Information List

Table Miedema (Netherlands) Information List

Table Pannon Gep Kft. (Hungary) Information List

Table Remprodex Sp. z o.o. (Poland) Information List

Figure Global 2018-2025 Vegetable Transplanters Market Size (K Units) and Growth

Rate Forecast

Figure Global 2018-2025 Vegetable Transplanters Market Size (Million USD) and

**Growth Rate Forecast** 

Figure Global 2018-2025 Vegetable Transplanters Sales Price (USD/Unit) Forecast

Figure North America 2018-2025 Vegetable Transplanters Consumption Volume (K

Units) and Growth Rate Forecast

Figure China 2018-2025 Vegetable Transplanters Consumption Volume (K Units) and

**Growth Rate Forecast** 

Figure Europe 2018-2025 Vegetable Transplanters Consumption Volume (K Units) and

Growth Rate Forecast

Figure Southeast Asia 2018-2025 Vegetable Transplanters Consumption Volume (K

Units) and Growth Rate Forecast

Figure Japan 2018-2025 Vegetable Transplanters Consumption Volume (K Units) and

**Growth Rate Forecast** 

Figure India 2018-2025 Vegetable Transplanters Consumption Volume (K Units) and

**Growth Rate Forecast** 

Table Global Sales Volume (K Units) of Vegetable Transplanters by Type 2018-2025

Table Global Consumption Volume (K Units) of Vegetable Transplanters by Application

2018-2025



Table Traders or Distributors with Contact Information of Vegetable Transplanters by Region



#### I would like to order

Product name: Global Vegetable Transplanters Market Professional Survey Report 2018

Product link: <a href="https://marketpublishers.com/r/GD07C2AE34CEN.html">https://marketpublishers.com/r/GD07C2AE34CEN.html</a>

Price: US\$ 3,500.00 (Single User License / Electronic Delivery)

If you want to order Corporate License or Hard Copy, please, contact our Customer

Service:

info@marketpublishers.com

### **Payment**

To pay by Credit Card (Visa, MasterCard, American Express, PayPal), please, click button on product page <a href="https://marketpublishers.com/r/GD07C2AE34CEN.html">https://marketpublishers.com/r/GD07C2AE34CEN.html</a>

To pay by Wire Transfer, please, fill in your contact details in the form below:

First name:	
Last name:	
Email:	
Company:	
Address:	
City:	
Zip code:	
Country:	
Tel:	
Fax:	
Your message:	
	**All fields are required
	Custumer signature

Please, note that by ordering from marketpublishers.com you are agreeing to our Terms & Conditions at <a href="https://marketpublishers.com/docs/terms.html">https://marketpublishers.com/docs/terms.html</a>

To place an order via fax simply print this form, fill in the information below and fax the completed form to +44 20 7900 3970