

Global UAV Camera Gimbals Sales Market Report 2018

https://marketpublishers.com/r/GE9545255C5EN.html

Date: June 2018

Pages: 112

Price: US\$ 4,000.00 (Single User License)

ID: GE9545255C5EN

Abstracts

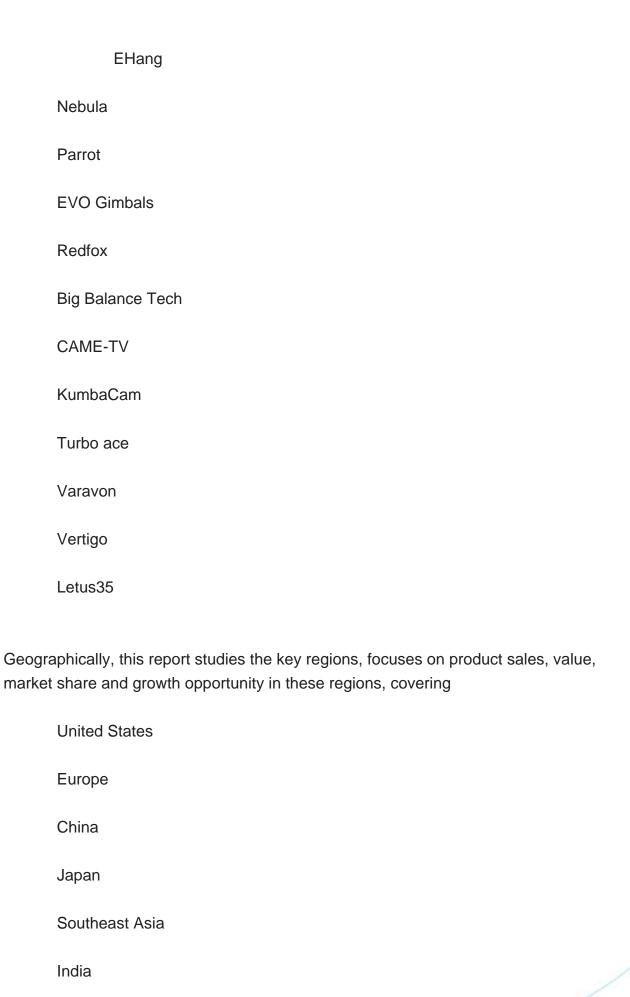
This report studies the global UAV Camera Gimbals market status and forecast, categorizes the global UAV Camera Gimbals market size (value & volume) by key players, type, application, and region. This report focuses on the top players in North America, Europe, China, Japan, Southeast Asia India and Other regions (Middle East & Africa, Central & South America).

The global UAV Camera Gimbals market is valued at million US\$ in 2017 and will reach million US\$ by the end of 2025, growing at a CAGR of during 2018-2025.

The major players covered in this report

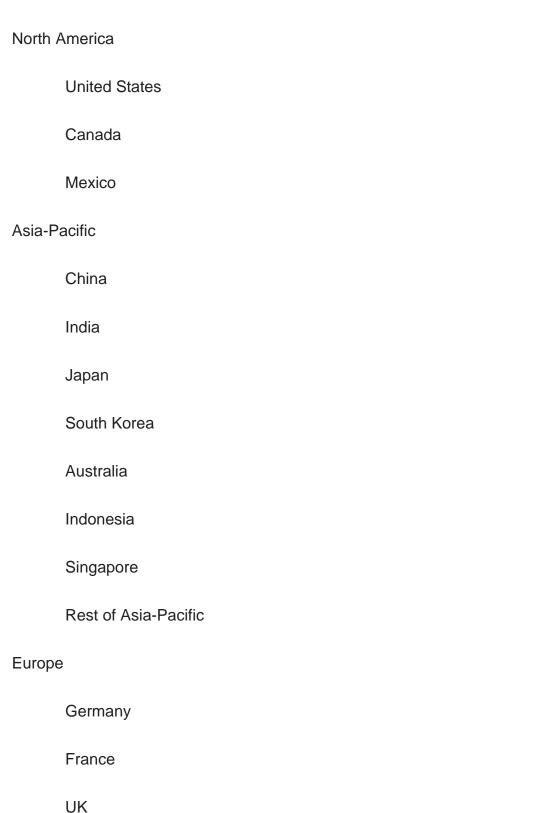
DJI
Feiyu tech
Zhiyun-Tech
Freefly
WenPod ?WEWOW?
Xiro
Moza
Yuneec



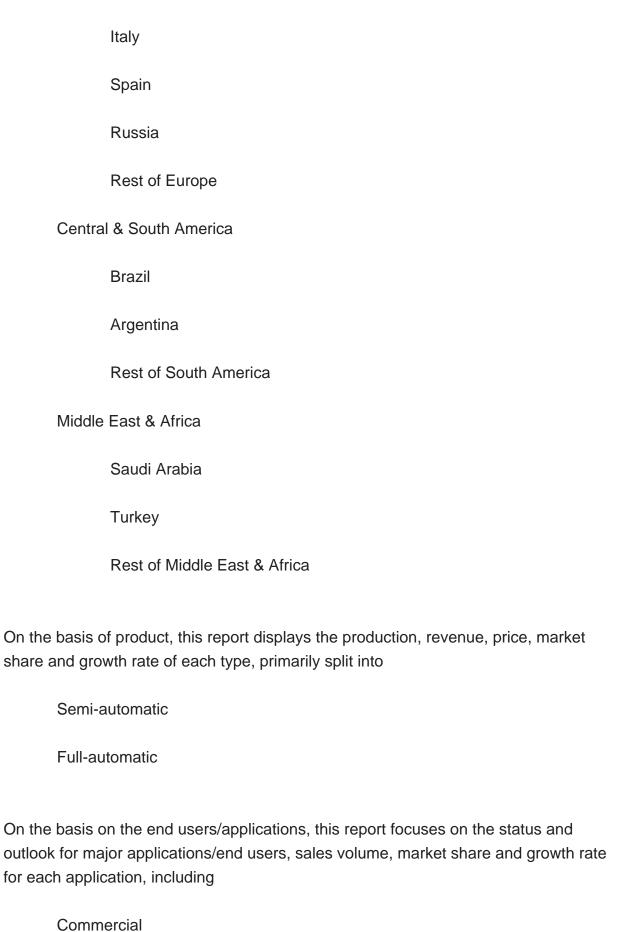




We can also provide the customized separate regional or country-level reports, for the following regions:









Military

The study objectives of this report are:

To analyze and study the global UAV Camera Gimbals sales, value, status (2013-2017) and forecast (2018-2025);

To analyze the top players in North America, Europe, China, Japan, Southeast Asia and India, to study the sales, value and market share of top players in these regions.

Focuses on the key UAV Camera Gimbals players, to study the sales, value, market share and development plans in future.

Focuses on the global key manufacturers, to define, describe and analyze the market competition landscape, SWOT analysis.

To define, describe and forecast the market by type, application and region.

To analyze the global and key regions market potential and advantage, opportunity and challenge, restraints and risks.

To identify significant trends and factors driving or inhibiting the market growth.

To analyze the opportunities in the market for stakeholders by identifying the high growth segments.

To strategically analyze each submarket with respect to individual growth trend and their contribution to the market

To analyze competitive developments such as expansions, agreements, new product launches, and acquisitions in the market

To strategically profile the key players and comprehensively analyze their growth strategies.

In this study, the years considered to estimate the market size of UAV Camera Gimbals



are as follows:

History Year: 2013-2017

Base Year: 2017

Estimated Year: 2018

Forecast Year 2018 to 2025

For the data information by region, company, type and application, 2017 is considered as the base year. Whenever data information was unavailable for the base year, the prior year has been considered.

Key Stakeholders
UAV Camera Gimbals Manufacturers
UAV Camera Gimbals Distributors/Traders/Wholesalers
UAV Camera Gimbals Subcomponent Manufacturers
Industry Association
Downstream Vendors
Available Customizations

With the given market data, QYResearch offers customizations according to the company's specific needs. The following customization options are available for the report:

Regional and country-level analysis of the UAV Camera Gimbals market, by end-use. Detailed analysis and profiles of additional market players.



Contents

Global UAV Camera Gimbals Sales Market Report 2018

1 UAV CAMERA GIMBALS MARKET OVERVIEW

- 1.1 Product Overview and Scope of UAV Camera Gimbals
- 1.2 Classification of UAV Camera Gimbals by Product Category
- 1.2.1 Global UAV Camera Gimbals Market Size (Sales) Comparison by Type (2013-2025)
- 1.2.2 Global UAV Camera Gimbals Market Size (Sales) Market Share by Type (Product Category) in 2017
 - 1.2.3 Semi-automatic
 - 1.2.4 Full-automatic
- 1.3 Global UAV Camera Gimbals Market by Application/End Users
- 1.3.1 Global UAV Camera Gimbals Sales (Volume) and Market Share Comparison by Application (2013-2025)
 - 1.3.1 Commercial
 - 1.3.2 Military
- 1.4 Global UAV Camera Gimbals Market by Region
- 1.4.1 Global UAV Camera Gimbals Market Size (Value) Comparison by Region (2013-2025)
 - 1.4.2 United States UAV Camera Gimbals Status and Prospect (2013-2025)
 - 1.4.3 Europe UAV Camera Gimbals Status and Prospect (2013-2025)
- 1.4.4 China UAV Camera Gimbals Status and Prospect (2013-2025)
- 1.4.5 Japan UAV Camera Gimbals Status and Prospect (2013-2025)
- 1.4.6 Southeast Asia UAV Camera Gimbals Status and Prospect (2013-2025)
- 1.4.7 India UAV Camera Gimbals Status and Prospect (2013-2025)
- 1.5 Global Market Size (Value and Volume) of UAV Camera Gimbals (2013-2025)
 - 1.5.1 Global UAV Camera Gimbals Sales and Growth Rate (2013-2025)
 - 1.5.2 Global UAV Camera Gimbals Revenue and Growth Rate (2013-2025)

2 GLOBAL UAV CAMERA GIMBALS COMPETITION BY PLAYERS/SUPPLIERS, TYPE AND APPLICATION

- 2.1 Global UAV Camera Gimbals Market Competition by Players/Suppliers
- 2.1.1 Global UAV Camera Gimbals Sales and Market Share of Key Players/Suppliers (2013-2018)
- 2.1.2 Global UAV Camera Gimbals Revenue and Share by Players/Suppliers



(2013-2018)

- 2.2 Global UAV Camera Gimbals (Volume and Value) by Type
- 2.2.1 Global UAV Camera Gimbals Sales and Market Share by Type (2013-2018)
- 2.2.2 Global UAV Camera Gimbals Revenue and Market Share by Type (2013-2018)
- 2.3 Global UAV Camera Gimbals (Volume and Value) by Region
 - 2.3.1 Global UAV Camera Gimbals Sales and Market Share by Region (2013-2018)
- 2.3.2 Global UAV Camera Gimbals Revenue and Market Share by Region (2013-2018)
- 2.4 Global UAV Camera Gimbals (Volume) by Application

3 UNITED STATES UAV CAMERA GIMBALS (VOLUME, VALUE AND SALES PRICE)

- 3.1 United States UAV Camera Gimbals Sales and Value (2013-2018)
 - 3.1.1 United States UAV Camera Gimbals Sales and Growth Rate (2013-2018)
- 3.1.2 United States UAV Camera Gimbals Revenue and Growth Rate (2013-2018)
- 3.1.3 United States UAV Camera Gimbals Sales Price Trend (2013-2018)
- 3.2 United States UAV Camera Gimbals Sales Volume and Market Share by Players (2013-2018)
- 3.3 United States UAV Camera Gimbals Sales Volume and Market Share by Type (2013-2018)
- 3.4 United States UAV Camera Gimbals Sales Volume and Market Share by Application (2013-2018)

4 EUROPE UAV CAMERA GIMBALS (VOLUME, VALUE AND SALES PRICE)

- 4.1 Europe UAV Camera Gimbals Sales and Value (2013-2018)
- 4.1.1 Europe UAV Camera Gimbals Sales and Growth Rate (2013-2018)
- 4.1.2 Europe UAV Camera Gimbals Revenue and Growth Rate (2013-2018)
- 4.1.3 Europe UAV Camera Gimbals Sales Price Trend (2013-2018)
- 4.2 Europe UAV Camera Gimbals Sales Volume and Market Share by Players (2013-2018)
- 4.3 Europe UAV Camera Gimbals Sales Volume and Market Share by Type (2013-2018)
- 4.4 Europe UAV Camera Gimbals Sales Volume and Market Share by Application (2013-2018)

5 CHINA UAV CAMERA GIMBALS (VOLUME, VALUE AND SALES PRICE)



- 5.1 China UAV Camera Gimbals Sales and Value (2013-2018)
 - 5.1.1 China UAV Camera Gimbals Sales and Growth Rate (2013-2018)
 - 5.1.2 China UAV Camera Gimbals Revenue and Growth Rate (2013-2018)
 - 5.1.3 China UAV Camera Gimbals Sales Price Trend (2013-2018)
- 5.2 China UAV Camera Gimbals Sales Volume and Market Share by Players (2013-2018)
- 5.3 China UAV Camera Gimbals Sales Volume and Market Share by Type (2013-2018)
- 5.4 China UAV Camera Gimbals Sales Volume and Market Share by Application (2013-2018)

6 JAPAN UAV CAMERA GIMBALS (VOLUME, VALUE AND SALES PRICE)

- 6.1 Japan UAV Camera Gimbals Sales and Value (2013-2018)
 - 6.1.1 Japan UAV Camera Gimbals Sales and Growth Rate (2013-2018)
 - 6.1.2 Japan UAV Camera Gimbals Revenue and Growth Rate (2013-2018)
 - 6.1.3 Japan UAV Camera Gimbals Sales Price Trend (2013-2018)
- 6.2 Japan UAV Camera Gimbals Sales Volume and Market Share by Players (2013-2018)
- 6.3 Japan UAV Camera Gimbals Sales Volume and Market Share by Type (2013-2018)
- 6.4 Japan UAV Camera Gimbals Sales Volume and Market Share by Application (2013-2018)

7 SOUTHEAST ASIA UAV CAMERA GIMBALS (VOLUME, VALUE AND SALES PRICE)

- 7.1 Southeast Asia UAV Camera Gimbals Sales and Value (2013-2018)
 - 7.1.1 Southeast Asia UAV Camera Gimbals Sales and Growth Rate (2013-2018)
 - 7.1.2 Southeast Asia UAV Camera Gimbals Revenue and Growth Rate (2013-2018)
 - 7.1.3 Southeast Asia UAV Camera Gimbals Sales Price Trend (2013-2018)
- 7.2 Southeast Asia UAV Camera Gimbals Sales Volume and Market Share by Players (2013-2018)
- 7.3 Southeast Asia UAV Camera Gimbals Sales Volume and Market Share by Type (2013-2018)
- 7.4 Southeast Asia UAV Camera Gimbals Sales Volume and Market Share by Application (2013-2018)

8 INDIA UAV CAMERA GIMBALS (VOLUME, VALUE AND SALES PRICE)

8.1 India UAV Camera Gimbals Sales and Value (2013-2018)



- 8.1.1 India UAV Camera Gimbals Sales and Growth Rate (2013-2018)
- 8.1.2 India UAV Camera Gimbals Revenue and Growth Rate (2013-2018)
- 8.1.3 India UAV Camera Gimbals Sales Price Trend (2013-2018)
- 8.2 India UAV Camera Gimbals Sales Volume and Market Share by Players (2013-2018)
- 8.3 India UAV Camera Gimbals Sales Volume and Market Share by Type (2013-2018)
- 8.4 India UAV Camera Gimbals Sales Volume and Market Share by Application (2013-2018)

9 GLOBAL UAV CAMERA GIMBALS PLAYERS/SUPPLIERS PROFILES AND SALES DATA

- 9.1 DJI
 - 9.1.1 Company Basic Information, Manufacturing Base and Competitors
 - 9.1.2 UAV Camera Gimbals Product Category, Application and Specification
 - 9.1.2.1 Product A
 - 9.1.2.2 Product B
 - 9.1.3 DJI UAV Camera Gimbals Sales, Revenue, Price and Gross Margin (2013-2018)
 - 9.1.4 Main Business/Business Overview
- 9.2 Feiyu tech
 - 9.2.1 Company Basic Information, Manufacturing Base and Competitors
 - 9.2.2 UAV Camera Gimbals Product Category, Application and Specification
 - 9.2.2.1 Product A
 - 9.2.2.2 Product B
- 9.2.3 Feiyu tech UAV Camera Gimbals Sales, Revenue, Price and Gross Margin (2013-2018)
 - 9.2.4 Main Business/Business Overview
- 9.3 Zhiyun-Tech
 - 9.3.1 Company Basic Information, Manufacturing Base and Competitors
 - 9.3.2 UAV Camera Gimbals Product Category, Application and Specification
 - 9.3.2.1 Product A
 - 9.3.2.2 Product B
- 9.3.3 Zhiyun-Tech UAV Camera Gimbals Sales, Revenue, Price and Gross Margin (2013-2018)
 - 9.3.4 Main Business/Business Overview
- 9.4 Freefly
 - 9.4.1 Company Basic Information, Manufacturing Base and Competitors
 - 9.4.2 UAV Camera Gimbals Product Category, Application and Specification
 - 9.4.2.1 Product A



- 9.4.2.2 Product B
- 9.4.3 Freefly UAV Camera Gimbals Sales, Revenue, Price and Gross Margin (2013-2018)
 - 9.4.4 Main Business/Business Overview
- 9.5 WenPod ?WEWOW?
 - 9.5.1 Company Basic Information, Manufacturing Base and Competitors
 - 9.5.2 UAV Camera Gimbals Product Category, Application and Specification
 - 9.5.2.1 Product A
 - 9.5.2.2 Product B
- 9.5.3 WenPod ?WEWOW? UAV Camera Gimbals Sales, Revenue, Price and Gross Margin (2013-2018)
 - 9.5.4 Main Business/Business Overview
- 9.6 Xiro
 - 9.6.1 Company Basic Information, Manufacturing Base and Competitors
- 9.6.2 UAV Camera Gimbals Product Category, Application and Specification
 - 9.6.2.1 Product A
 - 9.6.2.2 Product B
- 9.6.3 Xiro UAV Camera Gimbals Sales, Revenue, Price and Gross Margin (2013-2018)
 - 9.6.4 Main Business/Business Overview
- 9.7 Moza
 - 9.7.1 Company Basic Information, Manufacturing Base and Competitors
 - 9.7.2 UAV Camera Gimbals Product Category, Application and Specification
 - 9.7.2.1 Product A
 - 9.7.2.2 Product B
- 9.7.3 Moza UAV Camera Gimbals Sales, Revenue, Price and Gross Margin (2013-2018)
 - 9.7.4 Main Business/Business Overview
- 9.8 Yuneec
 - 9.8.1 Company Basic Information, Manufacturing Base and Competitors
 - 9.8.2 UAV Camera Gimbals Product Category, Application and Specification
 - 9.8.2.1 Product A
 - 9.8.2.2 Product B
- 9.8.3 Yuneec UAV Camera Gimbals Sales, Revenue, Price and Gross Margin (2013-2018)
 - 9.8.4 Main Business/Business Overview
- 9.9 EHang
 - 9.9.1 Company Basic Information, Manufacturing Base and Competitors
 - 9.9.2 UAV Camera Gimbals Product Category, Application and Specification



- 9.9.2.1 Product A
- 9.9.2.2 Product B
- 9.9.3 EHang UAV Camera Gimbals Sales, Revenue, Price and Gross Margin (2013-2018)
- 9.9.4 Main Business/Business Overview
- 9.10 Nebula
 - 9.10.1 Company Basic Information, Manufacturing Base and Competitors
 - 9.10.2 UAV Camera Gimbals Product Category, Application and Specification
 - 9.10.2.1 Product A
 - 9.10.2.2 Product B
- 9.10.3 Nebula UAV Camera Gimbals Sales, Revenue, Price and Gross Margin (2013-2018)
 - 9.10.4 Main Business/Business Overview
- 9.11 Parrot
- 9.12 EVO Gimbals
- 9.13 Redfox
- 9.14 Big Balance Tech
- 9.15 CAME-TV
- 9.16 KumbaCam
- 9.17 Turbo ace
- 9.18 Varavon
- 9.19 Vertigo
- 9.20 Letus35

10 UAV CAMERA GIMBALS MAUFACTURING COST ANALYSIS

- 10.1 UAV Camera Gimbals Key Raw Materials Analysis
 - 10.1.1 Key Raw Materials
 - 10.1.2 Price Trend of Key Raw Materials
 - 10.1.3 Key Suppliers of Raw Materials
 - 10.1.4 Market Concentration Rate of Raw Materials
- 10.2 Proportion of Manufacturing Cost Structure
 - 10.2.1 Raw Materials
 - 10.2.2 Labor Cost
 - 10.2.3 Manufacturing Process Analysis of UAV Camera Gimbals
- 10.3 Manufacturing Process Analysis of UAV Camera Gimbals

11 INDUSTRIAL CHAIN, SOURCING STRATEGY AND DOWNSTREAM BUYERS



- 11.1 UAV Camera Gimbals Industrial Chain Analysis
- 11.2 Upstream Raw Materials Sourcing
- 11.3 Raw Materials Sources of UAV Camera Gimbals Major Manufacturers in 2017
- 11.4 Downstream Buyers

12 MARKETING STRATEGY ANALYSIS, DISTRIBUTORS/TRADERS

- 12.1 Marketing Channel
 - 12.1.1 Direct Marketing
 - 12.1.2 Indirect Marketing
 - 12.1.3 Marketing Channel Development Trend
- 12.2 Market Positioning
 - 12.2.1 Pricing Strategy
 - 12.2.2 Brand Strategy
 - 12.2.3 Target Client
- 12.3 Distributors/Traders List

13 MARKET EFFECT FACTORS ANALYSIS

- 13.1 Technology Progress/Risk
 - 13.1.1 Substitutes Threat
 - 13.1.2 Technology Progress in Related Industry
- 13.2 Consumer Needs/Customer Preference Change
- 13.3 Economic/Political Environmental Change

14 GLOBAL UAV CAMERA GIMBALS MARKET FORECAST (2018-2025)

- 14.1 Global UAV Camera Gimbals Sales Volume, Revenue and Price Forecast (2018-2025)
- 14.1.1 Global UAV Camera Gimbals Sales Volume and Growth Rate Forecast (2018-2025)
 - 14.1.2 Global UAV Camera Gimbals Revenue and Growth Rate Forecast (2018-2025)
- 14.1.3 Global UAV Camera Gimbals Price and Trend Forecast (2018-2025)
- 14.2 Global UAV Camera Gimbals Sales Volume, Revenue and Growth Rate Forecast by Region (2018-2025)
- 14.2.1 Global UAV Camera Gimbals Sales Volume and Growth Rate Forecast by Regions (2018-2025)
- 14.2.2 Global UAV Camera Gimbals Revenue and Growth Rate Forecast by Regions (2018-2025)



- 14.2.3 United States UAV Camera Gimbals Sales Volume, Revenue and Growth Rate Forecast (2018-2025)
- 14.2.4 Europe UAV Camera Gimbals Sales Volume, Revenue and Growth Rate Forecast (2018-2025)
- 14.2.5 China UAV Camera Gimbals Sales Volume, Revenue and Growth Rate Forecast (2018-2025)
- 14.2.6 Japan UAV Camera Gimbals Sales Volume, Revenue and Growth Rate Forecast (2018-2025)
- 14.2.7 Southeast Asia UAV Camera Gimbals Sales Volume, Revenue and Growth Rate Forecast (2018-2025)
- 14.2.8 India UAV Camera Gimbals Sales Volume, Revenue and Growth Rate Forecast (2018-2025)
- 14.3 Global UAV Camera Gimbals Sales Volume, Revenue and Price Forecast by Type (2018-2025)
 - 14.3.1 Global UAV Camera Gimbals Sales Forecast by Type (2018-2025)
 - 14.3.2 Global UAV Camera Gimbals Revenue Forecast by Type (2018-2025)
 - 14.3.3 Global UAV Camera Gimbals Price Forecast by Type (2018-2025)
- 14.4 Global UAV Camera Gimbals Sales Volume Forecast by Application (2018-2025)

15 RESEARCH FINDINGS AND CONCLUSION

16 APPENDIX

- 16.1 Methodology/Research Approach
 - 16.1.1 Research Programs/Design
 - 16.1.2 Market Size Estimation
 - 16.1.3 Market Breakdown and Data Triangulation
- 16.2 Data Source
 - 16.2.1 Secondary Sources
- 16.2.2 Primary Sources
- 16.3 Disclaimer

The report requires updating with new data and is sent in 2-3 business days after order is placed.



List Of Tables

LIST OF TABLES AND FIGURES

Figure Product Picture of UAV Camera Gimbals

Figure Global UAV Camera Gimbals Sales Volume Comparison (K Units) by Type (2013-2025)

Figure Global UAV Camera Gimbals Sales Volume Market Share by Type (Product Category) in 2017

Figure Semi-automatic Product Picture

Figure Full-automatic Product Picture

Figure Global UAV Camera Gimbals Sales Comparison (K Units) by Application (2013-2025)

Figure Global Sales Market Share of UAV Camera Gimbals by Application in 2017 Figure Commercial Examples

Table Key Downstream Customer in Commercial

Figure Military Examples

Table Key Downstream Customer in Military

Figure Global UAV Camera Gimbals Market Size (Million USD) by Regions (2013-2025)

Figure United States UAV Camera Gimbals Revenue (Million USD) and Growth Rate (2013-2025)

Figure Europe UAV Camera Gimbals Revenue (Million USD) and Growth Rate (2013-2025)

Figure China UAV Camera Gimbals Revenue (Million USD) and Growth Rate (2013-2025)

Figure Japan UAV Camera Gimbals Revenue (Million USD) and Growth Rate (2013-2025)

Figure Southeast Asia UAV Camera Gimbals Revenue (Million USD) and Growth Rate (2013-2025)

Figure India UAV Camera Gimbals Revenue (Million USD) and Growth Rate (2013-2025)

Figure Global UAV Camera Gimbals Sales Volume (K Units) and Growth Rate (2013-2025)

Figure Global UAV Camera Gimbals Revenue (Million USD) and Growth Rate (2013-2025)

Figure Global Market Major Players UAV Camera Gimbals Sales Volume (K Units) (2013-2018)

Table Global UAV Camera Gimbals Sales (K Units) of Key Players/Suppliers (2013-2018)

Table Global UAV Camera Gimbals Sales Share by Players/Suppliers (2013-2018)



Figure 2017 UAV Camera Gimbals Sales Share by Players/Suppliers
Figure 2017 UAV Camera Gimbals Sales Share by Players/Suppliers
Figure Global UAV Camera Gimbals Revenue (Million USD) by Players/Suppliers
(2013-2018)

Table Global UAV Camera Gimbals Revenue (Million USD) by Players/Suppliers (2013-2018)

Table Global UAV Camera Gimbals Revenue Share by Players/Suppliers (2013-2018)

Table 2017 Global UAV Camera Gimbals Revenue Share by Players

Table 2017 Global UAV Camera Gimbals Revenue Share by Players

Table Global UAV Camera Gimbals Sales (K Units) and Market Share by Type (2013-2018)

Table Global UAV Camera Gimbals Sales Share (K Units) by Type (2013-2018)

Figure Sales Market Share of UAV Camera Gimbals by Type (2013-2018)

Figure Global UAV Camera Gimbals Sales Growth Rate by Type (2013-2018)

Table Global UAV Camera Gimbals Revenue (Million USD) and Market Share by Type (2013-2018)

Table Global UAV Camera Gimbals Revenue Share by Type (2013-2018)

Figure Revenue Market Share of UAV Camera Gimbals by Type (2013-2018)

Figure Global UAV Camera Gimbals Revenue Growth Rate by Type (2013-2018)

Table Global UAV Camera Gimbals Sales Volume (K Units) and Market Share by Region (2013-2018)

Table Global UAV Camera Gimbals Sales Share by Region (2013-2018)

Figure Sales Market Share of UAV Camera Gimbals by Region (2013-2018)

Figure Global UAV Camera Gimbals Sales Growth Rate by Region in 2017

Table Global UAV Camera Gimbals Revenue (Million USD) and Market Share by Region (2013-2018)

Table Global UAV Camera Gimbals Revenue Share (%) by Region (2013-2018)

Figure Revenue Market Share of UAV Camera Gimbals by Region (2013-2018)

Figure Global UAV Camera Gimbals Revenue Growth Rate by Region in 2017

Table Global UAV Camera Gimbals Revenue (Million USD) and Market Share by Region (2013-2018)

Table Global UAV Camera Gimbals Revenue Share (%) by Region (2013-2018)

Figure Revenue Market Share of UAV Camera Gimbals by Region (2013-2018)

Figure Global UAV Camera Gimbals Revenue Market Share by Region in 2017

Table Global UAV Camera Gimbals Sales Volume (K Units) and Market Share by Application (2013-2018)

Table Global UAV Camera Gimbals Sales Share (%) by Application (2013-2018)

Figure Sales Market Share of UAV Camera Gimbals by Application (2013-2018)

Figure Global UAV Camera Gimbals Sales Market Share by Application (2013-2018)



Figure United States UAV Camera Gimbals Sales (K Units) and Growth Rate (2013-2018)

Figure United States UAV Camera Gimbals Revenue (Million USD) and Growth Rate (2013-2018)

Figure United States UAV Camera Gimbals Sales Price (USD/Unit) Trend (2013-2018) Table United States UAV Camera Gimbals Sales Volume (K Units) by Players (2013-2018)

Table United States UAV Camera Gimbals Sales Volume Market Share by Players (2013-2018)

Figure United States UAV Camera Gimbals Sales Volume Market Share by Players in 2017

Table United States UAV Camera Gimbals Sales Volume (K Units) by Type (2013-2018)

Table United States UAV Camera Gimbals Sales Volume Market Share by Type (2013-2018)

Figure United States UAV Camera Gimbals Sales Volume Market Share by Type in 2017

Table United States UAV Camera Gimbals Sales Volume (K Units) by Application (2013-2018)

Table United States UAV Camera Gimbals Sales Volume Market Share by Application (2013-2018)

Figure United States UAV Camera Gimbals Sales Volume Market Share by Application in 2017

Figure Europe UAV Camera Gimbals Sales (K Units) and Growth Rate (2013-2018) Figure Europe UAV Camera Gimbals Revenue (Million USD) and Growth Rate (2013-2018)

Figure Europe UAV Camera Gimbals Sales Price (USD/Unit) Trend (2013-2018)
Table Europe UAV Camera Gimbals Sales Volume (K Units) by Players (2013-2018)
Table Europe UAV Camera Gimbals Sales Volume Market Share by Players (2013-2018)

Figure Europe UAV Camera Gimbals Sales Volume Market Share by Players in 2017
Table Europe UAV Camera Gimbals Sales Volume (K Units) by Type (2013-2018)
Table Europe UAV Camera Gimbals Sales Volume Market Share by Type (2013-2018)
Figure Europe UAV Camera Gimbals Sales Volume Market Share by Type in 2017
Table Europe UAV Camera Gimbals Sales Volume (K Units) by Application (2013-2018)
Table Europe UAV Camera Gimbals Sales Volume Market Share by Application (2013-2018)

Figure Europe UAV Camera Gimbals Sales Volume Market Share by Application in 2017



Figure China UAV Camera Gimbals Sales (K Units) and Growth Rate (2013-2018) Figure China UAV Camera Gimbals Revenue (Million USD) and Growth Rate (2013-2018)

Figure China UAV Camera Gimbals Sales Price (USD/Unit) Trend (2013-2018)
Table China UAV Camera Gimbals Sales Volume (K Units) by Players (2013-2018)
Table China UAV Camera Gimbals Sales Volume Market Share by Players (2013-2018)
Figure China UAV Camera Gimbals Sales Volume Market Share by Players in 2017
Table China UAV Camera Gimbals Sales Volume (K Units) by Type (2013-2018)
Table China UAV Camera Gimbals Sales Volume Market Share by Type (2013-2018)
Figure China UAV Camera Gimbals Sales Volume Market Share by Type in 2017
Table China UAV Camera Gimbals Sales Volume (K Units) by Application (2013-2018)
Table China UAV Camera Gimbals Sales Volume Market Share by Application (2013-2018)

Figure China UAV Camera Gimbals Sales Volume Market Share by Application in 2017 Figure Japan UAV Camera Gimbals Sales (K Units) and Growth Rate (2013-2018) Figure Japan UAV Camera Gimbals Revenue (Million USD) and Growth Rate (2013-2018)

Figure Japan UAV Camera Gimbals Sales Price (USD/Unit) Trend (2013-2018)
Table Japan UAV Camera Gimbals Sales Volume (K Units) by Players (2013-2018)
Table Japan UAV Camera Gimbals Sales Volume Market Share by Players (2013-2018)

Figure Japan UAV Camera Gimbals Sales Volume Market Share by Players in 2017
Table Japan UAV Camera Gimbals Sales Volume (K Units) by Type (2013-2018)
Table Japan UAV Camera Gimbals Sales Volume Market Share by Type (2013-2018)
Figure Japan UAV Camera Gimbals Sales Volume Market Share by Type in 2017
Table Japan UAV Camera Gimbals Sales Volume (K Units) by Application (2013-2018)
Table Japan UAV Camera Gimbals Sales Volume Market Share by Application (2013-2018)

Figure Japan UAV Camera Gimbals Sales Volume Market Share by Application in 2017 Figure Southeast Asia UAV Camera Gimbals Sales (K Units) and Growth Rate (2013-2018)

Figure Southeast Asia UAV Camera Gimbals Revenue (Million USD) and Growth Rate (2013-2018)

Figure Southeast Asia UAV Camera Gimbals Sales Price (USD/Unit) Trend (2013-2018)

Table Southeast Asia UAV Camera Gimbals Sales Volume (K Units) by Players (2013-2018)

Table Southeast Asia UAV Camera Gimbals Sales Volume Market Share by Players (2013-2018)



Figure Southeast Asia UAV Camera Gimbals Sales Volume Market Share by Players in 2017

Table Southeast Asia UAV Camera Gimbals Sales Volume (K Units) by Type (2013-2018)

Table Southeast Asia UAV Camera Gimbals Sales Volume Market Share by Type (2013-2018)

Figure Southeast Asia UAV Camera Gimbals Sales Volume Market Share by Type in 2017

Table Southeast Asia UAV Camera Gimbals Sales Volume (K Units) by Application (2013-2018)

Table Southeast Asia UAV Camera Gimbals Sales Volume Market Share by Application (2013-2018)

Figure Southeast Asia UAV Camera Gimbals Sales Volume Market Share by Application in 2017

Figure India UAV Camera Gimbals Sales (K Units) and Growth Rate (2013-2018) Figure India UAV Camera Gimbals Revenue (Million USD) and Growth Rate (2013-2018)

Figure India UAV Camera Gimbals Sales Price (USD/Unit) Trend (2013-2018)

Table India UAV Camera Gimbals Sales Volume (K Units) by Players (2013-2018)

Table India UAV Camera Gimbals Sales Volume Market Share by Players (2013-2018)

Figure India UAV Camera Gimbals Sales Volume Market Share by Players in 2017

Table India UAV Camera Gimbals Sales Volume (K Units) by Type (2013-2018)

Table India UAV Camera Gimbals Sales Volume Market Share by Type (2013-2018)

Figure India UAV Camera Gimbals Sales Volume Market Share by Type in 2017

Table India UAV Camera Gimbals Sales Volume (K Units) by Application (2013-2018)

Table India UAV Camera Gimbals Sales Volume Market Share by Application (2013-2018)

Figure India UAV Camera Gimbals Sales Volume Market Share by Application in 2017 Table DJI Basic Information List

Table DJI UAV Camera Gimbals Sales (K Units), Revenue (Million USD), Price (USD/Unit) and Gross Margin (2013-2018)

Figure DJI UAV Camera Gimbals Sales Growth Rate (2013-2018)

Figure DJI UAV Camera Gimbals Sales Global Market Share (2013-2018)

Figure DJI UAV Camera Gimbals Revenue Global Market Share (2013-2018)

Table Feiyu tech Basic Information List

Table Feiyu tech UAV Camera Gimbals Sales (K Units), Revenue (Million USD), Price (USD/Unit) and Gross Margin (2013-2018)

Figure Feivu tech UAV Camera Gimbals Sales Growth Rate (2013-2018)

Figure Feiyu tech UAV Camera Gimbals Sales Global Market Share (2013-2018)



Figure Feiyu tech UAV Camera Gimbals Revenue Global Market Share (2013-2018) Table Zhiyun-Tech Basic Information List

Table Zhiyun-Tech UAV Camera Gimbals Sales (K Units), Revenue (Million USD), Price (USD/Unit) and Gross Margin (2013-2018)

Figure Zhiyun-Tech UAV Camera Gimbals Sales Growth Rate (2013-2018)

Figure Zhiyun-Tech UAV Camera Gimbals Sales Global Market Share (2013-2018

Figure Zhiyun-Tech UAV Camera Gimbals Revenue Global Market Share (2013-2018)

Table Freefly Basic Information List

Table Freefly UAV Camera Gimbals Sales (K Units), Revenue (Million USD), Price (USD/Unit) and Gross Margin (2013-2018)

Figure Freefly UAV Camera Gimbals Sales Growth Rate (2013-2018)

Figure Freefly UAV Camera Gimbals Sales Global Market Share (2013-2018)

Figure Freefly UAV Camera Gimbals Revenue Global Market Share (2013-2018)

Table WenPod ?WEWOW? Basic Information List

Table WenPod ?WEWOW? UAV Camera Gimbals Sales (K Units), Revenue (Million USD), Price (USD/Unit) and Gross Margin (2013-2018)

Figure WenPod ?WEWOW? UAV Camera Gimbals Sales Growth Rate (2013-2018)

Figure WenPod ?WEWOW? UAV Camera Gimbals Sales Global Market Share (2013-2018)

Figure WenPod ?WEWOW? UAV Camera Gimbals Revenue Global Market Share (2013-2018)

Table Xiro Basic Information List

Table Xiro UAV Camera Gimbals Sales (K Units), Revenue (Million USD), Price (USD/Unit) and Gross Margin (2013-2018)

Figure Xiro UAV Camera Gimbals Sales Growth Rate (2013-2018)

Figure Xiro UAV Camera Gimbals Sales Global Market Share (2013-2018

Figure Xiro UAV Camera Gimbals Revenue Global Market Share (2013-2018)

Table Moza Basic Information List

Table Moza UAV Camera Gimbals Sales (K Units), Revenue (Million USD), Price (USD/Unit) and Gross Margin (2013-2018)

Figure Moza UAV Camera Gimbals Sales Growth Rate (2013-2018)

Figure Moza UAV Camera Gimbals Sales Global Market Share (2013-2018)

Figure Moza UAV Camera Gimbals Revenue Global Market Share (2013-2018)

Table Yuneec Basic Information List

Table Yuneec UAV Camera Gimbals Sales (K Units), Revenue (Million USD), Price (USD/Unit) and Gross Margin (2013-2018)

Figure Yuneec UAV Camera Gimbals Sales Growth Rate (2013-2018)

Figure Yuneec UAV Camera Gimbals Sales Global Market Share (2013-2018)

Figure Yuneec UAV Camera Gimbals Revenue Global Market Share (2013-2018)



Table EHang Basic Information List

Table EHang UAV Camera Gimbals Sales (K Units), Revenue (Million USD), Price (USD/Unit) and Gross Margin (2013-2018)

Figure EHang UAV Camera Gimbals Sales Growth Rate (2013-2018)

Figure EHang UAV Camera Gimbals Sales Global Market Share (2013-2018)

Figure EHang UAV Camera Gimbals Revenue Global Market Share (2013-2018)

Table Nebula Basic Information List

Table Nebula UAV Camera Gimbals Sales (K Units), Revenue (Million USD), Price (USD/Unit) and Gross Margin (2013-2018)

Figure Nebula UAV Camera Gimbals Sales Growth Rate (2013-2018)

Figure Nebula UAV Camera Gimbals Sales Global Market Share (2013-2018)

Figure Nebula UAV Camera Gimbals Revenue Global Market Share (2013-2018)

Table Parrot Basic Information List

Table EVO Gimbals Basic Information List

Table Redfox Basic Information List

Table Big Balance Tech Basic Information List

Table CAME-TV Basic Information List

Table KumbaCam Basic Information List

Table Turbo ace Basic Information List

Table Varavon Basic Information List

Table Vertigo Basic Information List

Table Letus35 Basic Information List

Table Production Base and Market Concentration Rate of Raw Material

Figure Price Trend of Key Raw Materials

Table Key Suppliers of Raw Materials

Figure Manufacturing Cost Structure of UAV Camera Gimbals

Figure Manufacturing Process Analysis of UAV Camera Gimbals

Figure UAV Camera Gimbals Industrial Chain Analysis

Table Raw Materials Sources of UAV Camera Gimbals Major Players in 2017

Table Major Buyers of UAV Camera Gimbals

Table Distributors/Traders List

Figure Global UAV Camera Gimbals Sales Volume (K Units) and Growth Rate Forecast (2018-2025)

Figure Global UAV Camera Gimbals Revenue (Million USD) and Growth Rate Forecast (2018-2025)

Figure Global UAV Camera Gimbals Price (USD/Unit) and Trend Forecast (2018-2025)

Table Global UAV Camera Gimbals Sales Volume (K Units) Forecast by Regions (2018-2025)

Figure Global UAV Camera Gimbals Sales Volume Market Share Forecast by Regions



(2018-2025)

Figure Global UAV Camera Gimbals Sales Volume Market Share Forecast by Regions in 2025

Table Global UAV Camera Gimbals Revenue (Million USD) Forecast by Regions (2018-2025)

Figure Global UAV Camera Gimbals Revenue Market Share Forecast by Regions (2018-2025)

Figure Global UAV Camera Gimbals Revenue Market Share Forecast by Regions in 2025

Figure United States UAV Camera Gimbals Sales Volume (K Units) and Growth Rate Forecast (2018-2025)

Figure United States UAV Camera Gimbals Revenue (Million USD) and Growth Rate Forecast (2018-2025)

Figure Europe UAV Camera Gimbals Sales Volume (K Units) and Growth Rate Forecast (2018-2025)

Figure Europe UAV Camera Gimbals Revenue and Growth Rate Forecast (2018-2025) Figure China UAV Camera Gimbals Sales Volume (K Units) and Growth Rate Forecast (2018-2025)

Figure China UAV Camera Gimbals Revenue (Million USD) and Growth Rate Forecast (2018-2025)

Figure Japan UAV Camera Gimbals Sales Volume (K Units) and Growth Rate Forecast (2018-2025)

Figure Japan UAV Camera Gimbals Revenue (Million USD) and Growth Rate Forecast (2018-2025)

Figure Southeast Asia UAV Camera Gimbals Sales Volume (K Units) and Growth Rate Forecast (2018-2025)

Figure Southeast Asia UAV Camera Gimbals Revenue (Million USD) and Growth Rate Forecast (2018-2025)

Figure India UAV Camera Gimbals Sales Volume (K Units) and Growth Rate Forecast (2018-2025)

Figure India UAV Camera Gimbals Revenue (Million USD) and Growth Rate Forecast (2018-2025)

Table Global UAV Camera Gimbals Sales (K Units) Forecast by Type (2018-2025) Figure Global UAV Camera Gimbals Sales Volume Market Share Forecast by Type (2018-2025)

Table Global UAV Camera Gimbals Revenue (Million USD) Forecast by Type (2018-2025)

Figure Global UAV Camera Gimbals Revenue Market Share Forecast by Type (2018-2025)



Table Global UAV Camera Gimbals Price (USD/Unit) Forecast by Type (2018-2025) Table Global UAV Camera Gimbals Sales (K Units) Forecast by Application (2018-2025)

Figure Global UAV Camera Gimbals Sales Market Share Forecast by Application (2018-2025)

Table Research Programs/Design for This Report
Figure Bottom-up and Top-down Approaches for This Report
Figure Data Triangulation
Table Key Data Information from Secondary Sources
Table Key Data Information from Primary Sources



I would like to order

Product name: Global UAV Camera Gimbals Sales Market Report 2018
Product link: https://marketpublishers.com/r/GE9545255C5EN.html

Price: US\$ 4,000.00 (Single User License / Electronic Delivery)

If you want to order Corporate License or Hard Copy, please, contact our Customer

Service:

info@marketpublishers.com

Payment

To pay by Credit Card (Visa, MasterCard, American Express, PayPal), please, click button on product page https://marketpublishers.com/r/GE9545255C5EN.html

To pay by Wire Transfer, please, fill in your contact details in the form below:

First name:		
Last name:		
Email:		
Company:		
Address:		
City:		
Zip code:		
Country:		
Tel:		
Fax:		
Your message:		
	**All fields are required	
	Custumer signature	

Please, note that by ordering from marketpublishers.com you are agreeing to our Terms & Conditions at https://marketpublishers.com/docs/terms.html

To place an order via fax simply print this form, fill in the information below and fax the completed form to +44 20 7900 3970