

Global Sulfur Hexafluoride (SF6) Sales Market Report 2018

https://marketpublishers.com/r/GFE8C4D9BD4EN.html

Date: June 2018

Pages: 119

Price: US\$ 4,000.00 (Single User License)

ID: GFE8C4D9BD4EN

Abstracts

This report studies the global Sulfur Hexafluoride (SF6) market status and forecast, categorizes the global Sulfur Hexafluoride (SF6) market size (value & volume) by key players, type, application, and region.

This report focuses on the top players in North America, Europe, China, Japan, Southeast Asia India and Other regions (Middle East & Africa, Central & South America).

Sulfur hexafluoride (SF6) is an inorganic, colorless, odorless, non-flammable, extremely potent greenhouse gas, which is an excellent electrical insulator.

SF6 has an octahedral geometry, consisting of six fluorine atoms attached to a central sulfur atom. It is a hypervalent molecule. Typical for a nonpolar gas, it is poorly soluble in water but quite soluble in nonpolar organic solvents. Sulfur hexafluoride (SF6) is a relatively nontoxic gas used in a number of applications for its inert qualities.

North America is the largest consumption of Sulfur Hexafluoride (SF6), with sales market share nearly 27.90% in 2015.

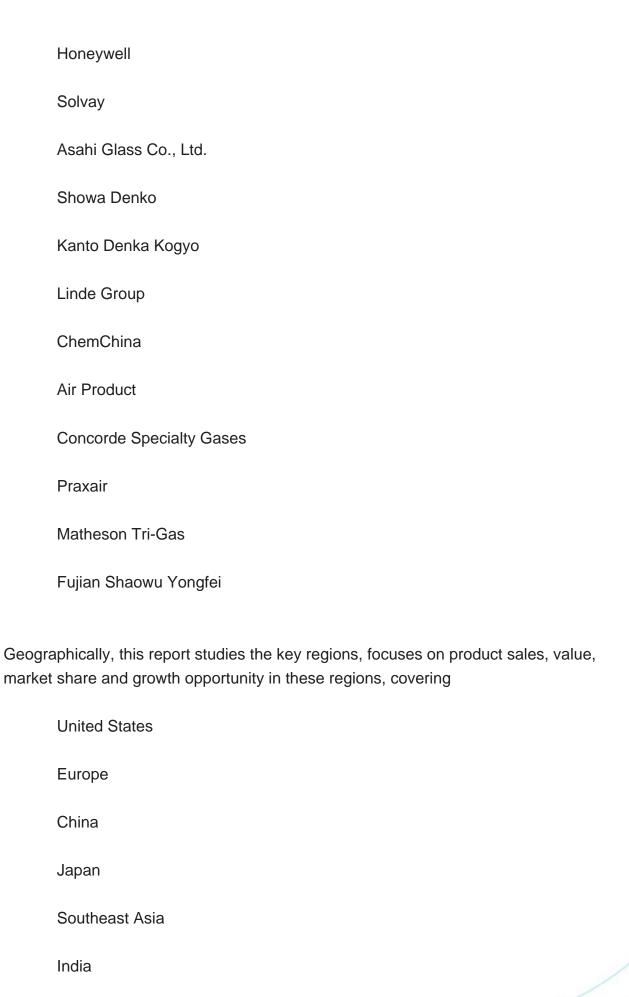
The second place is China regions, following North America, with the sales market share over 24.42%. Europe region is another important consumption market of Sulfur Hexafluoride (SF6), enjoying 20.03% sales market share.

Sulfur Hexafluoride (SF6) is used by Electric Power Industry, Metals Melting, Medical, Electronics and Others. Report data showed that 54.92% of the Sulfur Hexafluoride (SF6) market demand in Electric Power Industry, about 6.69% in Metals Melting 7.71% in Medical and about 11.11% in Electronics in 2015.

The global Sulfur Hexafluoride (SF6) market is valued at 170 million US\$ in 2017 and will reach 180 million US\$ by the end of 2025, growing at a CAGR of 0.4% during 2018-2025.


The major players covered in this report



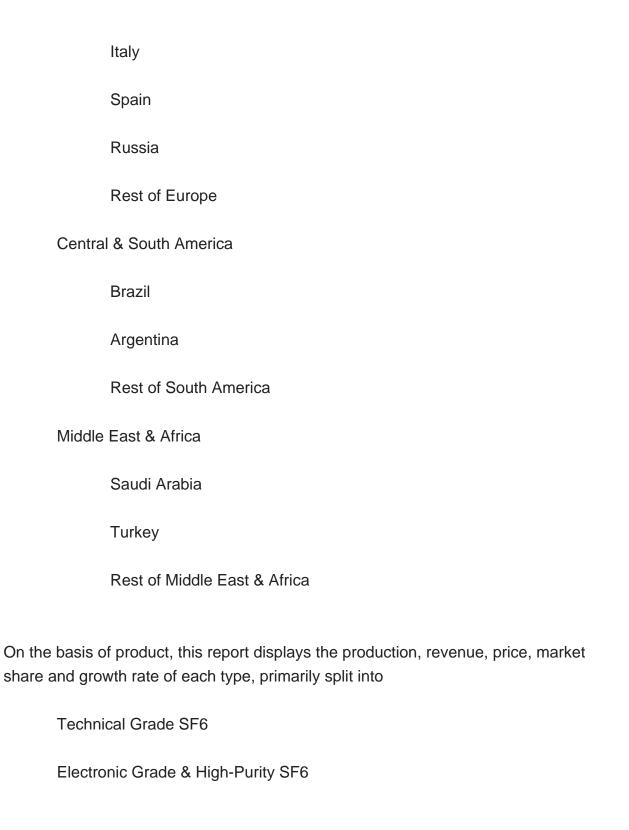




We can also provide the customized separate regional or country-level reports, for the following regions:







On the basis on the end users/applications, this report focuses on the status and outlook for major applications/end users, sales volume, market share and growth rate for each application, including

Electric Power Industry



The

	Metals Melting		
	Medical		
	Electronics		
	Others		
st	study objectives of this report are:		
	To analyze and study the global Sulfur Hexafluoride (SF6) sales, value, status (2013-2017) and forecast (2018-2025);		
	To analyze the top players in North America, Europe, China, Japan, Southeast Asia and India, to study the sales, value and market share of top players in these regions.		
	Focuses on the key Sulfur Hexafluoride (SF6) players, to study the sales, value market share and development plans in future.		
	Focuses on the global key manufacturers, to define, describe and analyze the market competition landscape, SWOT analysis.		
	To define, describe and forecast the market by type, application and region.		
	To analyze the global and key regions market potential and advantage, opportunity and challenge, restraints and risks.		
	To identify significant trends and factors driving or inhibiting the market growth.		
	To analyze the opportunities in the market for stakeholders by identifying the high growth segments.		
	To strategically analyze each submarket with respect to individual growth trend		

To analyze competitive developments such as expansions, agreements, new

and their contribution to the market

product launches, and acquisitions in the market



To strategically profile the key players and comprehensively analyze their growth strategies.

In this study, the years considered to estimate the market size of Sulfur Hexafluoride (SF6) are as follows:

History Year: 2013-2017

Base Year: 2017

Estimated Year: 2018

Forecast Year 2018 to 2025

For the data information by region, company, type and application, 2017 is considered as the base year. Whenever data information was unavailable for the base year, the prior year has been considered.

Key Stakeholders

Sulfur Hexafluoride (SF6) Manufacturers

Sulfur Hexafluoride (SF6) Distributors/Traders/Wholesalers

Sulfur Hexafluoride (SF6) Subcomponent Manufacturers

Industry Association

Downstream Vendors

Available Customizations

With the given market data, QYResearch offers customizations according to the company's specific needs. The following customization options are available for the report:

Regional and country-level analysis of the Sulfur Hexafluoride (SF6) market, by enduse.

Detailed analysis and profiles of additional market players.



Contents

Global Sulfur Hexafluoride (SF6) Sales Market Report 2018

1 SULFUR HEXAFLUORIDE (SF6) MARKET OVERVIEW

- 1.1 Product Overview and Scope of Sulfur Hexafluoride (SF6)
- 1.2 Classification of Sulfur Hexafluoride (SF6) by Product Category
- 1.2.1 Global Sulfur Hexafluoride (SF6) Market Size (Sales) Comparison by Type (2013-2025)
- 1.2.2 Global Sulfur Hexafluoride (SF6) Market Size (Sales) Market Share by Type (Product Category) in 2017
 - 1.2.3 Technical Grade SF6
 - 1.2.4 Electronic Grade & High-Purity SF6
- 1.3 Global Sulfur Hexafluoride (SF6) Market by Application/End Users
- 1.3.1 Global Sulfur Hexafluoride (SF6) Sales (Volume) and Market Share Comparison by Application (2013-2025)
 - 1.3.1 Electric Power Industry
 - 1.3.2 Metals Melting
 - 1.3.3 Medical
 - 1.3.4 Electronics
 - 1.3.5 Others
- 1.4 Global Sulfur Hexafluoride (SF6) Market by Region
- 1.4.1 Global Sulfur Hexafluoride (SF6) Market Size (Value) Comparison by Region (2013-2025)
 - 1.4.2 United States Sulfur Hexafluoride (SF6) Status and Prospect (2013-2025)
 - 1.4.3 Europe Sulfur Hexafluoride (SF6) Status and Prospect (2013-2025)
 - 1.4.4 China Sulfur Hexafluoride (SF6) Status and Prospect (2013-2025)
 - 1.4.5 Japan Sulfur Hexafluoride (SF6) Status and Prospect (2013-2025)
 - 1.4.6 Southeast Asia Sulfur Hexafluoride (SF6) Status and Prospect (2013-2025)
- 1.4.7 India Sulfur Hexafluoride (SF6) Status and Prospect (2013-2025)
- 1.5 Global Market Size (Value and Volume) of Sulfur Hexafluoride (SF6) (2013-2025)
 - 1.5.1 Global Sulfur Hexafluoride (SF6) Sales and Growth Rate (2013-2025)
 - 1.5.2 Global Sulfur Hexafluoride (SF6) Revenue and Growth Rate (2013-2025)

2 GLOBAL SULFUR HEXAFLUORIDE (SF6) COMPETITION BY PLAYERS/SUPPLIERS, TYPE AND APPLICATION

2.1 Global Sulfur Hexafluoride (SF6) Market Competition by Players/Suppliers



- 2.1.1 Global Sulfur Hexafluoride (SF6) Sales and Market Share of Key Players/Suppliers (2013-2018)
- 2.1.2 Global Sulfur Hexafluoride (SF6) Revenue and Share by Players/Suppliers (2013-2018)
- 2.2 Global Sulfur Hexafluoride (SF6) (Volume and Value) by Type
- 2.2.1 Global Sulfur Hexafluoride (SF6) Sales and Market Share by Type (2013-2018)
- 2.2.2 Global Sulfur Hexafluoride (SF6) Revenue and Market Share by Type (2013-2018)
- 2.3 Global Sulfur Hexafluoride (SF6) (Volume and Value) by Region
- 2.3.1 Global Sulfur Hexafluoride (SF6) Sales and Market Share by Region (2013-2018)
- 2.3.2 Global Sulfur Hexafluoride (SF6) Revenue and Market Share by Region (2013-2018)
- 2.4 Global Sulfur Hexafluoride (SF6) (Volume) by Application

3 UNITED STATES SULFUR HEXAFLUORIDE (SF6) (VOLUME, VALUE AND SALES PRICE)

- 3.1 United States Sulfur Hexafluoride (SF6) Sales and Value (2013-2018)
 - 3.1.1 United States Sulfur Hexafluoride (SF6) Sales and Growth Rate (2013-2018)
 - 3.1.2 United States Sulfur Hexafluoride (SF6) Revenue and Growth Rate (2013-2018)
- 3.1.3 United States Sulfur Hexafluoride (SF6) Sales Price Trend (2013-2018)
- 3.2 United States Sulfur Hexafluoride (SF6) Sales Volume and Market Share by Players (2013-2018)
- 3.3 United States Sulfur Hexafluoride (SF6) Sales Volume and Market Share by Type (2013-2018)
- 3.4 United States Sulfur Hexafluoride (SF6) Sales Volume and Market Share by Application (2013-2018)

4 EUROPE SULFUR HEXAFLUORIDE (SF6) (VOLUME, VALUE AND SALES PRICE)

- 4.1 Europe Sulfur Hexafluoride (SF6) Sales and Value (2013-2018)
- 4.1.1 Europe Sulfur Hexafluoride (SF6) Sales and Growth Rate (2013-2018)
- 4.1.2 Europe Sulfur Hexafluoride (SF6) Revenue and Growth Rate (2013-2018)
- 4.1.3 Europe Sulfur Hexafluoride (SF6) Sales Price Trend (2013-2018)
- 4.2 Europe Sulfur Hexafluoride (SF6) Sales Volume and Market Share by Players (2013-2018)
- 4.3 Europe Sulfur Hexafluoride (SF6) Sales Volume and Market Share by Type (2013-2018)



4.4 Europe Sulfur Hexafluoride (SF6) Sales Volume and Market Share by Application (2013-2018)

5 CHINA SULFUR HEXAFLUORIDE (SF6) (VOLUME, VALUE AND SALES PRICE)

- 5.1 China Sulfur Hexafluoride (SF6) Sales and Value (2013-2018)
 - 5.1.1 China Sulfur Hexafluoride (SF6) Sales and Growth Rate (2013-2018)
- 5.1.2 China Sulfur Hexafluoride (SF6) Revenue and Growth Rate (2013-2018)
- 5.1.3 China Sulfur Hexafluoride (SF6) Sales Price Trend (2013-2018)
- 5.2 China Sulfur Hexafluoride (SF6) Sales Volume and Market Share by Players (2013-2018)
- 5.3 China Sulfur Hexafluoride (SF6) Sales Volume and Market Share by Type (2013-2018)
- 5.4 China Sulfur Hexafluoride (SF6) Sales Volume and Market Share by Application (2013-2018)

6 JAPAN SULFUR HEXAFLUORIDE (SF6) (VOLUME, VALUE AND SALES PRICE)

- 6.1 Japan Sulfur Hexafluoride (SF6) Sales and Value (2013-2018)
 - 6.1.1 Japan Sulfur Hexafluoride (SF6) Sales and Growth Rate (2013-2018)
 - 6.1.2 Japan Sulfur Hexafluoride (SF6) Revenue and Growth Rate (2013-2018)
 - 6.1.3 Japan Sulfur Hexafluoride (SF6) Sales Price Trend (2013-2018)
- 6.2 Japan Sulfur Hexafluoride (SF6) Sales Volume and Market Share by Players (2013-2018)
- 6.3 Japan Sulfur Hexafluoride (SF6) Sales Volume and Market Share by Type (2013-2018)
- 6.4 Japan Sulfur Hexafluoride (SF6) Sales Volume and Market Share by Application (2013-2018)

7 SOUTHEAST ASIA SULFUR HEXAFLUORIDE (SF6) (VOLUME, VALUE AND SALES PRICE)

- 7.1 Southeast Asia Sulfur Hexafluoride (SF6) Sales and Value (2013-2018)
 - 7.1.1 Southeast Asia Sulfur Hexafluoride (SF6) Sales and Growth Rate (2013-2018)
- 7.1.2 Southeast Asia Sulfur Hexafluoride (SF6) Revenue and Growth Rate (2013-2018)
 - 7.1.3 Southeast Asia Sulfur Hexafluoride (SF6) Sales Price Trend (2013-2018)
- 7.2 Southeast Asia Sulfur Hexafluoride (SF6) Sales Volume and Market Share by Players (2013-2018)



- 7.3 Southeast Asia Sulfur Hexafluoride (SF6) Sales Volume and Market Share by Type (2013-2018)
- 7.4 Southeast Asia Sulfur Hexafluoride (SF6) Sales Volume and Market Share by Application (2013-2018)

8 INDIA SULFUR HEXAFLUORIDE (SF6) (VOLUME, VALUE AND SALES PRICE)

- 8.1 India Sulfur Hexafluoride (SF6) Sales and Value (2013-2018)
 - 8.1.1 India Sulfur Hexafluoride (SF6) Sales and Growth Rate (2013-2018)
- 8.1.2 India Sulfur Hexafluoride (SF6) Revenue and Growth Rate (2013-2018)
- 8.1.3 India Sulfur Hexafluoride (SF6) Sales Price Trend (2013-2018)
- 8.2 India Sulfur Hexafluoride (SF6) Sales Volume and Market Share by Players (2013-2018)
- 8.3 India Sulfur Hexafluoride (SF6) Sales Volume and Market Share by Type (2013-2018)
- 8.4 India Sulfur Hexafluoride (SF6) Sales Volume and Market Share by Application (2013-2018)

9 GLOBAL SULFUR HEXAFLUORIDE (SF6) PLAYERS/SUPPLIERS PROFILES AND SALES DATA

- 9.1 Honeywell
 - 9.1.1 Company Basic Information, Manufacturing Base and Competitors
 - 9.1.2 Sulfur Hexafluoride (SF6) Product Category, Application and Specification
 - 9.1.2.1 Product A
 - 9.1.2.2 Product B
- 9.1.3 Honeywell Sulfur Hexafluoride (SF6) Sales, Revenue, Price and Gross Margin (2013-2018)
- 9.1.4 Main Business/Business Overview
- 9.2 Solvay
 - 9.2.1 Company Basic Information, Manufacturing Base and Competitors
 - 9.2.2 Sulfur Hexafluoride (SF6) Product Category, Application and Specification
 - 9.2.2.1 Product A
 - 9.2.2.2 Product B
- 9.2.3 Solvay Sulfur Hexafluoride (SF6) Sales, Revenue, Price and Gross Margin (2013-2018)
 - 9.2.4 Main Business/Business Overview
- 9.3 Asahi Glass Co., Ltd.
 - 9.3.1 Company Basic Information, Manufacturing Base and Competitors



- 9.3.2 Sulfur Hexafluoride (SF6) Product Category, Application and Specification
 - 9.3.2.1 Product A
 - 9.3.2.2 Product B
- 9.3.3 Asahi Glass Co., Ltd. Sulfur Hexafluoride (SF6) Sales, Revenue, Price and Gross Margin (2013-2018)
 - 9.3.4 Main Business/Business Overview
- 9.4 Showa Denko
 - 9.4.1 Company Basic Information, Manufacturing Base and Competitors
 - 9.4.2 Sulfur Hexafluoride (SF6) Product Category, Application and Specification
 - 9.4.2.1 Product A
 - 9.4.2.2 Product B
- 9.4.3 Showa Denko Sulfur Hexafluoride (SF6) Sales, Revenue, Price and Gross Margin (2013-2018)
 - 9.4.4 Main Business/Business Overview
- 9.5 Kanto Denka Kogyo
 - 9.5.1 Company Basic Information, Manufacturing Base and Competitors
 - 9.5.2 Sulfur Hexafluoride (SF6) Product Category, Application and Specification
 - 9.5.2.1 Product A
 - 9.5.2.2 Product B
- 9.5.3 Kanto Denka Kogyo Sulfur Hexafluoride (SF6) Sales, Revenue, Price and Gross Margin (2013-2018)
 - 9.5.4 Main Business/Business Overview
- 9.6 Linde Group
 - 9.6.1 Company Basic Information, Manufacturing Base and Competitors
 - 9.6.2 Sulfur Hexafluoride (SF6) Product Category, Application and Specification
 - 9.6.2.1 Product A
 - 9.6.2.2 Product B
- 9.6.3 Linde Group Sulfur Hexafluoride (SF6) Sales, Revenue, Price and Gross Margin (2013-2018)
 - 9.6.4 Main Business/Business Overview
- 9.7 ChemChina
 - 9.7.1 Company Basic Information, Manufacturing Base and Competitors
 - 9.7.2 Sulfur Hexafluoride (SF6) Product Category, Application and Specification
 - 9.7.2.1 Product A
 - 9.7.2.2 Product B
- 9.7.3 ChemChina Sulfur Hexafluoride (SF6) Sales, Revenue, Price and Gross Margin (2013-2018)
 - 9.7.4 Main Business/Business Overview
- 9.8 Air Product



- 9.8.1 Company Basic Information, Manufacturing Base and Competitors
- 9.8.2 Sulfur Hexafluoride (SF6) Product Category, Application and Specification
 - 9.8.2.1 Product A
 - 9.8.2.2 Product B
- 9.8.3 Air Product Sulfur Hexafluoride (SF6) Sales, Revenue, Price and Gross Margin (2013-2018)
 - 9.8.4 Main Business/Business Overview
- 9.9 Concorde Specialty Gases
 - 9.9.1 Company Basic Information, Manufacturing Base and Competitors
 - 9.9.2 Sulfur Hexafluoride (SF6) Product Category, Application and Specification
 - 9.9.2.1 Product A
 - 9.9.2.2 Product B
- 9.9.3 Concorde Specialty Gases Sulfur Hexafluoride (SF6) Sales, Revenue, Price and Gross Margin (2013-2018)
 - 9.9.4 Main Business/Business Overview
- 9.10 Praxair
 - 9.10.1 Company Basic Information, Manufacturing Base and Competitors
 - 9.10.2 Sulfur Hexafluoride (SF6) Product Category, Application and Specification
 - 9.10.2.1 Product A
 - 9.10.2.2 Product B
- 9.10.3 Praxair Sulfur Hexafluoride (SF6) Sales, Revenue, Price and Gross Margin (2013-2018)
 - 9.10.4 Main Business/Business Overview
- 9.11 Matheson Tri-Gas
- 9.12 Fujian Shaowu Yongfei

10 SULFUR HEXAFLUORIDE (SF6) MAUFACTURING COST ANALYSIS

- 10.1 Sulfur Hexafluoride (SF6) Key Raw Materials Analysis
 - 10.1.1 Key Raw Materials
 - 10.1.2 Price Trend of Key Raw Materials
 - 10.1.3 Key Suppliers of Raw Materials
 - 10.1.4 Market Concentration Rate of Raw Materials
- 10.2 Proportion of Manufacturing Cost Structure
 - 10.2.1 Raw Materials
 - 10.2.2 Labor Cost
 - 10.2.3 Manufacturing Process Analysis of Sulfur Hexafluoride (SF6)
- 10.3 Manufacturing Process Analysis of Sulfur Hexafluoride (SF6)



11 INDUSTRIAL CHAIN, SOURCING STRATEGY AND DOWNSTREAM BUYERS

- 11.1 Sulfur Hexafluoride (SF6) Industrial Chain Analysis
- 11.2 Upstream Raw Materials Sourcing
- 11.3 Raw Materials Sources of Sulfur Hexafluoride (SF6) Major Manufacturers in 2017
- 11.4 Downstream Buyers

12 MARKETING STRATEGY ANALYSIS, DISTRIBUTORS/TRADERS

- 12.1 Marketing Channel
 - 12.1.1 Direct Marketing
 - 12.1.2 Indirect Marketing
 - 12.1.3 Marketing Channel Development Trend
- 12.2 Market Positioning
 - 12.2.1 Pricing Strategy
- 12.2.2 Brand Strategy
- 12.2.3 Target Client
- 12.3 Distributors/Traders List

13 MARKET EFFECT FACTORS ANALYSIS

- 13.1 Technology Progress/Risk
 - 13.1.1 Substitutes Threat
- 13.1.2 Technology Progress in Related Industry
- 13.2 Consumer Needs/Customer Preference Change
- 13.3 Economic/Political Environmental Change

14 GLOBAL SULFUR HEXAFLUORIDE (SF6) MARKET FORECAST (2018-2025)

- 14.1 Global Sulfur Hexafluoride (SF6) Sales Volume, Revenue and Price Forecast (2018-2025)
- 14.1.1 Global Sulfur Hexafluoride (SF6) Sales Volume and Growth Rate Forecast (2018-2025)
- 14.1.2 Global Sulfur Hexafluoride (SF6) Revenue and Growth Rate Forecast (2018-2025)
 - 14.1.3 Global Sulfur Hexafluoride (SF6) Price and Trend Forecast (2018-2025)
- 14.2 Global Sulfur Hexafluoride (SF6) Sales Volume, Revenue and Growth Rate Forecast by Region (2018-2025)
- 14.2.1 Global Sulfur Hexafluoride (SF6) Sales Volume and Growth Rate Forecast by



Regions (2018-2025)

- 14.2.2 Global Sulfur Hexafluoride (SF6) Revenue and Growth Rate Forecast by Regions (2018-2025)
- 14.2.3 United States Sulfur Hexafluoride (SF6) Sales Volume, Revenue and Growth Rate Forecast (2018-2025)
- 14.2.4 Europe Sulfur Hexafluoride (SF6) Sales Volume, Revenue and Growth Rate Forecast (2018-2025)
- 14.2.5 China Sulfur Hexafluoride (SF6) Sales Volume, Revenue and Growth Rate Forecast (2018-2025)
- 14.2.6 Japan Sulfur Hexafluoride (SF6) Sales Volume, Revenue and Growth Rate Forecast (2018-2025)
- 14.2.7 Southeast Asia Sulfur Hexafluoride (SF6) Sales Volume, Revenue and Growth Rate Forecast (2018-2025)
- 14.2.8 India Sulfur Hexafluoride (SF6) Sales Volume, Revenue and Growth Rate Forecast (2018-2025)
- 14.3 Global Sulfur Hexafluoride (SF6) Sales Volume, Revenue and Price Forecast by Type (2018-2025)
 - 14.3.1 Global Sulfur Hexafluoride (SF6) Sales Forecast by Type (2018-2025)
 - 14.3.2 Global Sulfur Hexafluoride (SF6) Revenue Forecast by Type (2018-2025)
 - 14.3.3 Global Sulfur Hexafluoride (SF6) Price Forecast by Type (2018-2025)
- 14.4 Global Sulfur Hexafluoride (SF6) Sales Volume Forecast by Application (2018-2025)

15 RESEARCH FINDINGS AND CONCLUSION

16 APPENDIX

- 16.1 Methodology/Research Approach
 - 16.1.1 Research Programs/Design
 - 16.1.2 Market Size Estimation
 - 16.1.3 Market Breakdown and Data Triangulation
- 16.2 Data Source
 - 16.2.1 Secondary Sources
 - 16.2.2 Primary Sources
- 16.3 Disclaimer

The report requires updating with new data and is sent in 2-3 business days after order is placed.



List Of Tables

LIST OF TABLES AND FIGURES

Figure Product Picture of Sulfur Hexafluoride (SF6)

Figure Global Sulfur Hexafluoride (SF6) Sales Volume Comparison (MT) by Type (2013-2025)

Figure Global Sulfur Hexafluoride (SF6) Sales Volume Market Share by Type (Product Category) in 2017

Figure Technical Grade SF6 Product Picture

Figure Electronic Grade & High-Purity SF6 Product Picture

Figure Global Sulfur Hexafluoride (SF6) Sales Comparison (MT) by Application (2013-2025)

Figure Global Sales Market Share of Sulfur Hexafluoride (SF6) by Application in 2017

Figure Electric Power Industry Examples

Table Key Downstream Customer in Electric Power Industry

Figure Metals Melting Examples

Table Key Downstream Customer in Metals Melting

Figure Medical Examples

Table Key Downstream Customer in Medical

Figure Electronics Examples

Table Key Downstream Customer in Electronics

Figure Others Examples

Table Key Downstream Customer in Others

Figure Global Sulfur Hexafluoride (SF6) Market Size (Million USD) by Regions (2013-2025)

Figure United States Sulfur Hexafluoride (SF6) Revenue (Million USD) and Growth Rate (2013-2025)

Figure Europe Sulfur Hexafluoride (SF6) Revenue (Million USD) and Growth Rate (2013-2025)

Figure China Sulfur Hexafluoride (SF6) Revenue (Million USD) and Growth Rate (2013-2025)

Figure Japan Sulfur Hexafluoride (SF6) Revenue (Million USD) and Growth Rate (2013-2025)

Figure Southeast Asia Sulfur Hexafluoride (SF6) Revenue (Million USD) and Growth Rate (2013-2025)

Figure India Sulfur Hexafluoride (SF6) Revenue (Million USD) and Growth Rate (2013-2025)

Figure Global Sulfur Hexafluoride (SF6) Sales Volume (MT) and Growth Rate



(2013-2025)

Type (2013-2018)

Figure Global Sulfur Hexafluoride (SF6) Revenue (Million USD) and Growth Rate (2013-2025)

Figure Global Market Major Players Sulfur Hexafluoride (SF6) Sales Volume (MT) (2013-2018)

Table Global Sulfur Hexafluoride (SF6) Sales (MT) of Key Players/Suppliers (2013-2018)

Table Global Sulfur Hexafluoride (SF6) Sales Share by Players/Suppliers (2013-2018)

Figure 2017 Sulfur Hexafluoride (SF6) Sales Share by Players/Suppliers

Figure 2017 Sulfur Hexafluoride (SF6) Sales Share by Players/Suppliers

Figure Global Sulfur Hexafluoride (SF6) Revenue (Million USD) by Players/Suppliers (2013-2018)

Table Global Sulfur Hexafluoride (SF6) Revenue (Million USD) by Players/Suppliers (2013-2018)

Table Global Sulfur Hexafluoride (SF6) Revenue Share by Players/Suppliers (2013-2018)

Table 2017 Global Sulfur Hexafluoride (SF6) Revenue Share by Players Table 2017 Global Sulfur Hexafluoride (SF6) Revenue Share by Players Table Global Sulfur Hexafluoride (SF6) Sales (MT) and Market Share by Type (2013-2018)

Table Global Sulfur Hexafluoride (SF6) Sales Share (MT) by Type (2013-2018) Figure Sales Market Share of Sulfur Hexafluoride (SF6) by Type (2013-2018) Figure Global Sulfur Hexafluoride (SF6) Sales Growth Rate by Type (2013-2018) Table Global Sulfur Hexafluoride (SF6) Revenue (Million USD) and Market Share by

Table Global Sulfur Hexafluoride (SF6) Revenue Share by Type (2013-2018) Figure Revenue Market Share of Sulfur Hexafluoride (SF6) by Type (2013-2018) Figure Global Sulfur Hexafluoride (SF6) Revenue Growth Rate by Type (2013-2018) Table Global Sulfur Hexafluoride (SF6) Sales Volume (MT) and Market Share by Region (2013-2018)

Table Global Sulfur Hexafluoride (SF6) Sales Share by Region (2013-2018)
Figure Sales Market Share of Sulfur Hexafluoride (SF6) by Region (2013-2018)
Figure Global Sulfur Hexafluoride (SF6) Sales Growth Rate by Region in 2017
Table Global Sulfur Hexafluoride (SF6) Revenue (Million USD) and Market Share by Region (2013-2018)

Table Global Sulfur Hexafluoride (SF6) Revenue Share (%) by Region (2013-2018) Figure Revenue Market Share of Sulfur Hexafluoride (SF6) by Region (2013-2018) Figure Global Sulfur Hexafluoride (SF6) Revenue Growth Rate by Region in 2017 Table Global Sulfur Hexafluoride (SF6) Revenue (Million USD) and Market Share by



Region (2013-2018)

Table Global Sulfur Hexafluoride (SF6) Revenue Share (%) by Region (2013-2018) Figure Revenue Market Share of Sulfur Hexafluoride (SF6) by Region (2013-2018)

Figure Global Sulfur Hexafluoride (SF6) Revenue Market Share by Region in 2017 Table Global Sulfur Hexafluoride (SF6) Sales Volume (MT) and Market Share by Application (2013-2018)

Table Global Sulfur Hexafluoride (SF6) Sales Share (%) by Application (2013-2018) Figure Sales Market Share of Sulfur Hexafluoride (SF6) by Application (2013-2018) Figure Global Sulfur Hexafluoride (SF6) Sales Market Share by Application (2013-2018) Figure United States Sulfur Hexafluoride (SF6) Sales (MT) and Growth Rate (2013-2018)

Figure United States Sulfur Hexafluoride (SF6) Revenue (Million USD) and Growth Rate (2013-2018)

Figure United States Sulfur Hexafluoride (SF6) Sales Price (USD/MT) Trend (2013-2018)

Table United States Sulfur Hexafluoride (SF6) Sales Volume (MT) by Players (2013-2018)

Table United States Sulfur Hexafluoride (SF6) Sales Volume Market Share by Players (2013-2018)

Figure United States Sulfur Hexafluoride (SF6) Sales Volume Market Share by Players in 2017

Table United States Sulfur Hexafluoride (SF6) Sales Volume (MT) by Type (2013-2018) Table United States Sulfur Hexafluoride (SF6) Sales Volume Market Share by Type (2013-2018)

Figure United States Sulfur Hexafluoride (SF6) Sales Volume Market Share by Type in 2017

Table United States Sulfur Hexafluoride (SF6) Sales Volume (MT) by Application (2013-2018)

Table United States Sulfur Hexafluoride (SF6) Sales Volume Market Share by Application (2013-2018)

Figure United States Sulfur Hexafluoride (SF6) Sales Volume Market Share by Application in 2017

Figure Europe Sulfur Hexafluoride (SF6) Sales (MT) and Growth Rate (2013-2018) Figure Europe Sulfur Hexafluoride (SF6) Revenue (Million USD) and Growth Rate (2013-2018)

Figure Europe Sulfur Hexafluoride (SF6) Sales Price (USD/MT) Trend (2013-2018) Table Europe Sulfur Hexafluoride (SF6) Sales Volume (MT) by Players (2013-2018) Table Europe Sulfur Hexafluoride (SF6) Sales Volume Market Share by Players (2013-2018)



Figure Europe Sulfur Hexafluoride (SF6) Sales Volume Market Share by Players in 2017

Table Europe Sulfur Hexafluoride (SF6) Sales Volume (MT) by Type (2013-2018) Table Europe Sulfur Hexafluoride (SF6) Sales Volume Market Share by Type (2013-2018)

Figure Europe Sulfur Hexafluoride (SF6) Sales Volume Market Share by Type in 2017 Table Europe Sulfur Hexafluoride (SF6) Sales Volume (MT) by Application (2013-2018) Table Europe Sulfur Hexafluoride (SF6) Sales Volume Market Share by Application (2013-2018)

Figure Europe Sulfur Hexafluoride (SF6) Sales Volume Market Share by Application in 2017

Figure China Sulfur Hexafluoride (SF6) Sales (MT) and Growth Rate (2013-2018) Figure China Sulfur Hexafluoride (SF6) Revenue (Million USD) and Growth Rate (2013-2018)

Figure China Sulfur Hexafluoride (SF6) Sales Price (USD/MT) Trend (2013-2018) Table China Sulfur Hexafluoride (SF6) Sales Volume (MT) by Players (2013-2018) Table China Sulfur Hexafluoride (SF6) Sales Volume Market Share by Players (2013-2018)

Figure China Sulfur Hexafluoride (SF6) Sales Volume Market Share by Players in 2017 Table China Sulfur Hexafluoride (SF6) Sales Volume (MT) by Type (2013-2018) Table China Sulfur Hexafluoride (SF6) Sales Volume Market Share by Type (2013-2018)

Figure China Sulfur Hexafluoride (SF6) Sales Volume Market Share by Type in 2017 Table China Sulfur Hexafluoride (SF6) Sales Volume (MT) by Application (2013-2018) Table China Sulfur Hexafluoride (SF6) Sales Volume Market Share by Application (2013-2018)

Figure China Sulfur Hexafluoride (SF6) Sales Volume Market Share by Application in 2017

Figure Japan Sulfur Hexafluoride (SF6) Sales (MT) and Growth Rate (2013-2018) Figure Japan Sulfur Hexafluoride (SF6) Revenue (Million USD) and Growth Rate (2013-2018)

Figure Japan Sulfur Hexafluoride (SF6) Sales Price (USD/MT) Trend (2013-2018) Table Japan Sulfur Hexafluoride (SF6) Sales Volume (MT) by Players (2013-2018) Table Japan Sulfur Hexafluoride (SF6) Sales Volume Market Share by Players (2013-2018)

Figure Japan Sulfur Hexafluoride (SF6) Sales Volume Market Share by Players in 2017 Table Japan Sulfur Hexafluoride (SF6) Sales Volume (MT) by Type (2013-2018) Table Japan Sulfur Hexafluoride (SF6) Sales Volume Market Share by Type (2013-2018)



Figure Japan Sulfur Hexafluoride (SF6) Sales Volume Market Share by Type in 2017 Table Japan Sulfur Hexafluoride (SF6) Sales Volume (MT) by Application (2013-2018) Table Japan Sulfur Hexafluoride (SF6) Sales Volume Market Share by Application (2013-2018)

Figure Japan Sulfur Hexafluoride (SF6) Sales Volume Market Share by Application in 2017

Figure Southeast Asia Sulfur Hexafluoride (SF6) Sales (MT) and Growth Rate (2013-2018)

Figure Southeast Asia Sulfur Hexafluoride (SF6) Revenue (Million USD) and Growth Rate (2013-2018)

Figure Southeast Asia Sulfur Hexafluoride (SF6) Sales Price (USD/MT) Trend (2013-2018)

Table Southeast Asia Sulfur Hexafluoride (SF6) Sales Volume (MT) by Players (2013-2018)

Table Southeast Asia Sulfur Hexafluoride (SF6) Sales Volume Market Share by Players (2013-2018)

Figure Southeast Asia Sulfur Hexafluoride (SF6) Sales Volume Market Share by Players in 2017

Table Southeast Asia Sulfur Hexafluoride (SF6) Sales Volume (MT) by Type (2013-2018)

Table Southeast Asia Sulfur Hexafluoride (SF6) Sales Volume Market Share by Type (2013-2018)

Figure Southeast Asia Sulfur Hexafluoride (SF6) Sales Volume Market Share by Type in 2017

Table Southeast Asia Sulfur Hexafluoride (SF6) Sales Volume (MT) by Application (2013-2018)

Table Southeast Asia Sulfur Hexafluoride (SF6) Sales Volume Market Share by Application (2013-2018)

Figure Southeast Asia Sulfur Hexafluoride (SF6) Sales Volume Market Share by Application in 2017

Figure India Sulfur Hexafluoride (SF6) Sales (MT) and Growth Rate (2013-2018) Figure India Sulfur Hexafluoride (SF6) Revenue (Million USD) and Growth Rate (2013-2018)

Figure India Sulfur Hexafluoride (SF6) Sales Price (USD/MT) Trend (2013-2018) Table India Sulfur Hexafluoride (SF6) Sales Volume (MT) by Players (2013-2018) Table India Sulfur Hexafluoride (SF6) Sales Volume Market Share by Players (2013-2018)

Figure India Sulfur Hexafluoride (SF6) Sales Volume Market Share by Players in 2017 Table India Sulfur Hexafluoride (SF6) Sales Volume (MT) by Type (2013-2018)



Table India Sulfur Hexafluoride (SF6) Sales Volume Market Share by Type (2013-2018) Figure India Sulfur Hexafluoride (SF6) Sales Volume Market Share by Type in 2017 Table India Sulfur Hexafluoride (SF6) Sales Volume (MT) by Application (2013-2018) Table India Sulfur Hexafluoride (SF6) Sales Volume Market Share by Application (2013-2018)

Figure India Sulfur Hexafluoride (SF6) Sales Volume Market Share by Application in 2017

Table Honeywell Basic Information List

Table Honeywell Sulfur Hexafluoride (SF6) Sales (MT), Revenue (Million USD), Price (USD/MT) and Gross Margin (2013-2018)

Figure Honeywell Sulfur Hexafluoride (SF6) Sales Growth Rate (2013-2018)

Figure Honeywell Sulfur Hexafluoride (SF6) Sales Global Market Share (2013-2018)

Figure Honeywell Sulfur Hexafluoride (SF6) Revenue Global Market Share (2013-2018)

Table Solvay Basic Information List

Table Solvay Sulfur Hexafluoride (SF6) Sales (MT), Revenue (Million USD), Price (USD/MT) and Gross Margin (2013-2018)

Figure Solvay Sulfur Hexafluoride (SF6) Sales Growth Rate (2013-2018)

Figure Solvay Sulfur Hexafluoride (SF6) Sales Global Market Share (2013-2018)

Figure Solvay Sulfur Hexafluoride (SF6) Revenue Global Market Share (2013-2018)

Table Asahi Glass Co., Ltd. Basic Information List

Table Asahi Glass Co., Ltd. Sulfur Hexafluoride (SF6) Sales (MT), Revenue (Million USD), Price (USD/MT) and Gross Margin (2013-2018)

Figure Asahi Glass Co., Ltd. Sulfur Hexafluoride (SF6) Sales Growth Rate (2013-2018) Figure Asahi Glass Co., Ltd. Sulfur Hexafluoride (SF6) Sales Global Market Share (2013-2018)

Figure Asahi Glass Co., Ltd. Sulfur Hexafluoride (SF6) Revenue Global Market Share (2013-2018)

Table Showa Denko Basic Information List

Table Showa Denko Sulfur Hexafluoride (SF6) Sales (MT), Revenue (Million USD),

Price (USD/MT) and Gross Margin (2013-2018)

Figure Showa Denko Sulfur Hexafluoride (SF6) Sales Growth Rate (2013-2018)

Figure Showa Denko Sulfur Hexafluoride (SF6) Sales Global Market Share (2013-2018)

Figure Showa Denko Sulfur Hexafluoride (SF6) Revenue Global Market Share (2013-2018)

Table Kanto Denka Kogyo Basic Information List

Table Kanto Denka Kogyo Sulfur Hexafluoride (SF6) Sales (MT), Revenue (Million USD), Price (USD/MT) and Gross Margin (2013-2018)

Figure Kanto Denka Kogyo Sulfur Hexafluoride (SF6) Sales Growth Rate (2013-2018)

Figure Kanto Denka Kogyo Sulfur Hexafluoride (SF6) Sales Global Market Share



(2013-2018)

Figure Kanto Denka Kogyo Sulfur Hexafluoride (SF6) Revenue Global Market Share (2013-2018)

Table Linde Group Basic Information List

Table Linde Group Sulfur Hexafluoride (SF6) Sales (MT), Revenue (Million USD), Price (USD/MT) and Gross Margin (2013-2018)

Figure Linde Group Sulfur Hexafluoride (SF6) Sales Growth Rate (2013-2018)

Figure Linde Group Sulfur Hexafluoride (SF6) Sales Global Market Share (2013-2018

Figure Linde Group Sulfur Hexafluoride (SF6) Revenue Global Market Share (2013-2018)

Table ChemChina Basic Information List

Table ChemChina Sulfur Hexafluoride (SF6) Sales (MT), Revenue (Million USD), Price (USD/MT) and Gross Margin (2013-2018)

Figure ChemChina Sulfur Hexafluoride (SF6) Sales Growth Rate (2013-2018)

Figure ChemChina Sulfur Hexafluoride (SF6) Sales Global Market Share (2013-2018)

Figure ChemChina Sulfur Hexafluoride (SF6) Revenue Global Market Share (2013-2018)

Table Air Product Basic Information List

Table Air Product Sulfur Hexafluoride (SF6) Sales (MT), Revenue (Million USD), Price (USD/MT) and Gross Margin (2013-2018)

Figure Air Product Sulfur Hexafluoride (SF6) Sales Growth Rate (2013-2018)

Figure Air Product Sulfur Hexafluoride (SF6) Sales Global Market Share (2013-2018

Figure Air Product Sulfur Hexafluoride (SF6) Revenue Global Market Share (2013-2018)

Table Concorde Specialty Gases Basic Information List

Table Concorde Specialty Gases Sulfur Hexafluoride (SF6) Sales (MT), Revenue (Million USD), Price (USD/MT) and Gross Margin (2013-2018)

Figure Concorde Specialty Gases Sulfur Hexafluoride (SF6) Sales Growth Rate (2013-2018)

Figure Concorde Specialty Gases Sulfur Hexafluoride (SF6) Sales Global Market Share (2013-2018)

Figure Concorde Specialty Gases Sulfur Hexafluoride (SF6) Revenue Global Market Share (2013-2018)

Table Praxair Basic Information List

Table Praxair Sulfur Hexafluoride (SF6) Sales (MT), Revenue (Million USD), Price (USD/MT) and Gross Margin (2013-2018)

Figure Praxair Sulfur Hexafluoride (SF6) Sales Growth Rate (2013-2018)

Figure Praxair Sulfur Hexafluoride (SF6) Sales Global Market Share (2013-2018)

Figure Praxair Sulfur Hexafluoride (SF6) Revenue Global Market Share (2013-2018)



Table Matheson Tri-Gas Basic Information List

Table Fujian Shaowu Yongfei Basic Information List

Table Production Base and Market Concentration Rate of Raw Material

Figure Price Trend of Key Raw Materials

Table Key Suppliers of Raw Materials

Figure Manufacturing Cost Structure of Sulfur Hexafluoride (SF6)

Figure Manufacturing Process Analysis of Sulfur Hexafluoride (SF6)

Figure Sulfur Hexafluoride (SF6) Industrial Chain Analysis

Table Raw Materials Sources of Sulfur Hexafluoride (SF6) Major Players in 2017

Table Major Buyers of Sulfur Hexafluoride (SF6)

Table Distributors/Traders List

Figure Global Sulfur Hexafluoride (SF6) Sales Volume (MT) and Growth Rate Forecast (2018-2025)

Figure Global Sulfur Hexafluoride (SF6) Revenue (Million USD) and Growth Rate Forecast (2018-2025)

Figure Global Sulfur Hexafluoride (SF6) Price (USD/MT) and Trend Forecast (2018-2025)

Table Global Sulfur Hexafluoride (SF6) Sales Volume (MT) Forecast by Regions (2018-2025)

Figure Global Sulfur Hexafluoride (SF6) Sales Volume Market Share Forecast by Regions (2018-2025)

Figure Global Sulfur Hexafluoride (SF6) Sales Volume Market Share Forecast by Regions in 2025

Table Global Sulfur Hexafluoride (SF6) Revenue (Million USD) Forecast by Regions (2018-2025)

Figure Global Sulfur Hexafluoride (SF6) Revenue Market Share Forecast by Regions (2018-2025)

Figure Global Sulfur Hexafluoride (SF6) Revenue Market Share Forecast by Regions in 2025

Figure United States Sulfur Hexafluoride (SF6) Sales Volume (MT) and Growth Rate Forecast (2018-2025)

Figure United States Sulfur Hexafluoride (SF6) Revenue (Million USD) and Growth Rate Forecast (2018-2025)

Figure Europe Sulfur Hexafluoride (SF6) Sales Volume (MT) and Growth Rate Forecast (2018-2025)

Figure Europe Sulfur Hexafluoride (SF6) Revenue and Growth Rate Forecast (2018-2025)

Figure China Sulfur Hexafluoride (SF6) Sales Volume (MT) and Growth Rate Forecast (2018-2025)



Figure China Sulfur Hexafluoride (SF6) Revenue (Million USD) and Growth Rate Forecast (2018-2025)

Figure Japan Sulfur Hexafluoride (SF6) Sales Volume (MT) and Growth Rate Forecast (2018-2025)

Figure Japan Sulfur Hexafluoride (SF6) Revenue (Million USD) and Growth Rate Forecast (2018-2025)

Figure Southeast Asia Sulfur Hexafluoride (SF6) Sales Volume (MT) and Growth Rate Forecast (2018-2025)

Figure Southeast Asia Sulfur Hexafluoride (SF6) Revenue (Million USD) and Growth Rate Forecast (2018-2025)

Figure India Sulfur Hexafluoride (SF6) Sales Volume (MT) and Growth Rate Forecast (2018-2025)

Figure India Sulfur Hexafluoride (SF6) Revenue (Million USD) and Growth Rate Forecast (2018-2025)

Table Global Sulfur Hexafluoride (SF6) Sales (MT) Forecast by Type (2018-2025) Figure Global Sulfur Hexafluoride (SF6) Sales Volume Market Share Forecast by Type (2018-2025)

Table Global Sulfur Hexafluoride (SF6) Revenue (Million USD) Forecast by Type (2018-2025)

Figure Global Sulfur Hexafluoride (SF6) Revenue Market Share Forecast by Type (2018-2025)

Table Global Sulfur Hexafluoride (SF6) Price (USD/MT) Forecast by Type (2018-2025) Table Global Sulfur Hexafluoride (SF6) Sales (MT) Forecast by Application (2018-2025) Figure Global Sulfur Hexafluoride (SF6) Sales Market Share Forecast by Application (2018-2025)

Table Research Programs/Design for This Report

Figure Bottom-up and Top-down Approaches for This Report

Figure Data Triangulation

Table Key Data Information from Secondary Sources

Table Key Data Information from Primary Sources



I would like to order

Product name: Global Sulfur Hexafluoride (SF6) Sales Market Report 2018

Product link: https://marketpublishers.com/r/GFE8C4D9BD4EN.html

Price: US\$ 4,000.00 (Single User License / Electronic Delivery)

If you want to order Corporate License or Hard Copy, please, contact our Customer

Service:

info@marketpublishers.com

Payment

To pay by Credit Card (Visa, MasterCard, American Express, PayPal), please, click button on product page https://marketpublishers.com/r/GFE8C4D9BD4EN.html

To pay by Wire Transfer, please, fill in your contact details in the form below:

First name:	
Last name:	
Email:	
Company:	
Address:	
City:	
Zip code:	
Country:	
Tel:	
Fax:	
Your message:	
	**All fields are required
	Custumer signature

Please, note that by ordering from marketpublishers.com you are agreeing to our Terms & Conditions at https://marketpublishers.com/docs/terms.html

To place an order via fax simply print this form, fill in the information below and fax the completed form to +44 20 7900 3970