

Global Steering Column System Market Research Report 2018

https://marketpublishers.com/r/GF4CDFF312FEN.html

Date: June 2018

Pages: 109

Price: US\$ 2,900.00 (Single User License)

ID: GF4CDFF312FEN

Abstracts

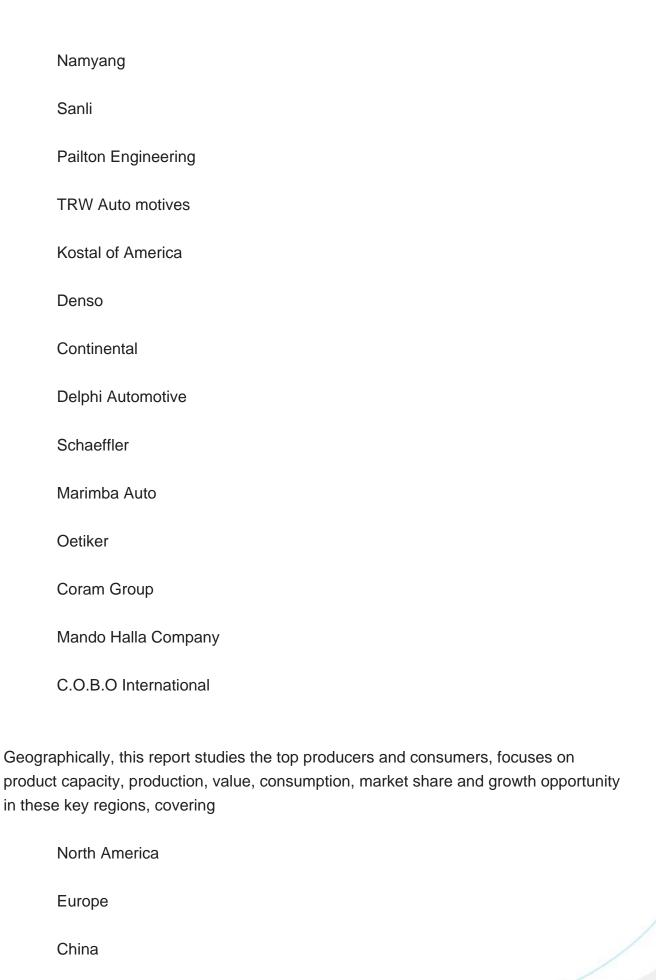
This report studies the global Steering Column System market status and forecast, categorizes the global Steering Column System market size (value & volume) by manufacturers, type, application, and region. This report focuses on the top manufacturers in North America, Europe, Japan, China and other regions (India, Southeast Asia, Central & South America, and Middle East & Africa).

The global Steering Column System market is valued at million US\$ in 2017 and will reach million US\$ by the end of 2025, growing at a CAGR of during 2018-2025.

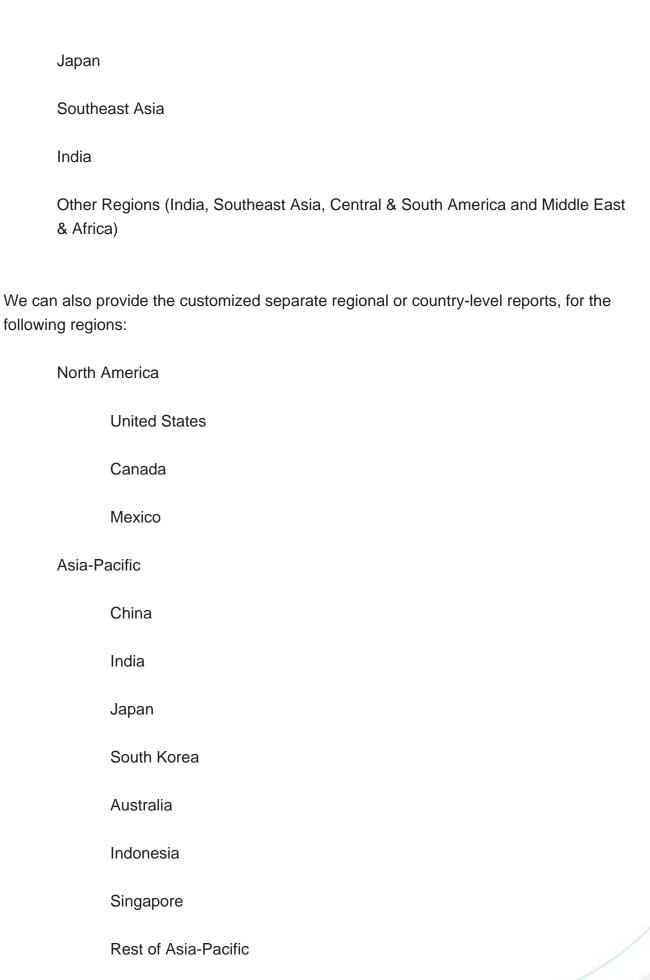
The major manufacturers covered in this report

| Bosch |
|---------------|
| Thyssen Krupp |
| Nexteer |
| NSK |
| Mando |
| Fuji Kiko |
| Yamada |
| Henglong |

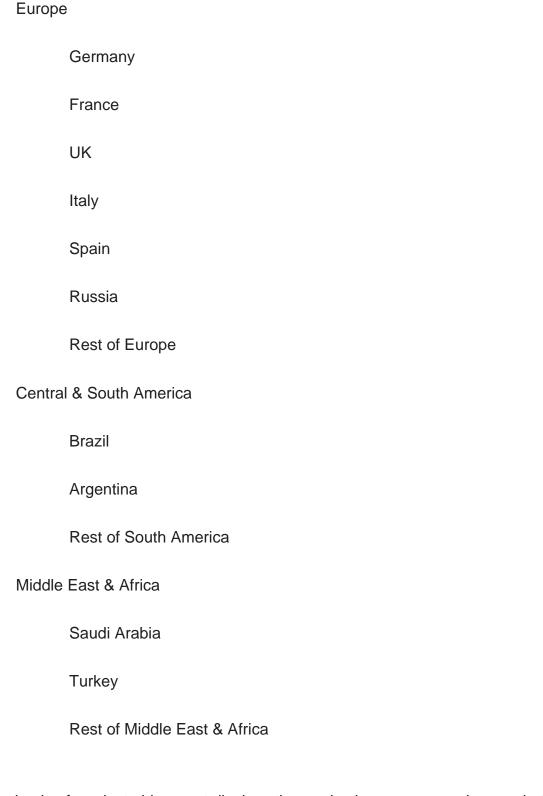












On the basis of product, this report displays the production, revenue, price, market share and growth rate of each type, primarily split into

Non-adjustable Steering Columns



Manually adjustable Steering Columns

Electrically adjustable Steering Columns

On the basis of the end users/applications, this report focuses on the status and outlook for major applications/end users, consumption (sales), market share and growth rate for each application, including

Agricultural Vehicles

Passenger Cars

Engineering Vehicles

Other

The study objectives of this report are:

To analyze and study the global Steering Column System capacity, production, value, consumption, status (2013-2017) and forecast (2018-2025);

Focuses on the key Steering Column System manufacturers, to study the capacity, production, value, market share and development plans in future.

Focuses on the global key manufacturers, to define, describe and analyze the market competition landscape, SWOT analysis.

To define, describe and forecast the market by type, application and region.

To analyze the global and key regions market potential and advantage, opportunity and challenge, restraints and risks.

To identify significant trends and factors driving or inhibiting the market growth.

To analyze the opportunities in the market for stakeholders by identifying the high growth segments.



To strategically analyze each submarket with respect to individual growth trend and their contribution to the market

To analyze competitive developments such as expansions, agreements, new product launches, and acquisitions in the market

To strategically profile the key players and comprehensively analyze their growth strategies.

In this study, the years considered to estimate the market size of Steering Column System are as follows:

History Year: 2013-2017

Base Year: 2017

Estimated Year: 2018

Forecast Year 2018 to 2025

For the data information by region, company, type and application, 2017 is considered as the base year. Whenever data information was unavailable for the base year, the prior year has been considered.

Key Stakeholders

Steering Column System Manufacturers

Steering Column System Distributors/Traders/Wholesalers

Steering Column System Subcomponent Manufacturers

Industry Association

Downstream Vendors

Available Customizations

With the given market data, QYResearch offers customizations according to the company's specific needs. The following customization options are available for the report:

Regional and country-level analysis of the Steering Column System market, by end-use. Detailed analysis and profiles of additional market players.



Contents

Global Steering Column System Market Research Report 2018

1 STEERING COLUMN SYSTEM MARKET OVERVIEW

- 1.1 Product Overview and Scope of Steering Column System
- 1.2 Steering Column System Segment by Type (Product Category)
- 1.2.1 Global Steering Column System Production and CAGR (%) Comparison by Type (Product Category)(2013-2025)
- 1.2.2 Global Steering Column System Production Market Share by Type (Product Category) in 2017
 - 1.2.3 Non-adjustable Steering Columns
 - 1.2.4 Manually adjustable Steering Columns
 - 1.2.5 Electrically adjustable Steering Columns
- 1.3 Global Steering Column System Segment by Application
- 1.3.1 Steering Column System Consumption (Sales) Comparison by Application (2013-2025)
 - 1.3.2 Agricultural Vehicles
 - 1.3.3 Passenger Cars
 - 1.3.4 Engineering Vehicles
 - 1.3.5 Other
- 1.4 Global Steering Column System Market by Region (2013-2025)
- 1.4.1 Global Steering Column System Market Size (Value) and CAGR (%) Comparison by Region (2013-2025)
 - 1.4.2 Status and Prospect (2013-2025)
 - 1.4.3 26 Status and Prospect (2013-2025)
 - 1.4.4 North America Status and Prospect (2013-2025)
 - 1.4.5 Europe Status and Prospect (2013-2025)
 - 1.4.6 China Status and Prospect (2013-2025)
 - 1.4.7 Japan Status and Prospect (2013-2025)
- 1.5 Global Market Size (Value) of Steering Column System (2013-2025)
 - 1.5.1 Global Steering Column System Revenue Status and Outlook (2013-2025)
- 1.5.2 Global Steering Column System Capacity, Production Status and Outlook (2013-2025)

2 GLOBAL STEERING COLUMN SYSTEM MARKET COMPETITION BY MANUFACTURERS



- 2.1 Global Steering Column System Capacity, Production and Share by Manufacturers (2013-2018)
- 2.1.1 Global Steering Column System Capacity and Share by Manufacturers (2013-2018)
- 2.1.2 Global Steering Column System Production and Share by Manufacturers (2013-2018)
- 2.2 Global Steering Column System Revenue and Share by Manufacturers (2013-2018)
- 2.3 Global Steering Column System Average Price by Manufacturers (2013-2018)
- 2.4 Manufacturers Steering Column System Manufacturing Base Distribution, Sales Area and Product Type
- 2.5 Steering Column System Market Competitive Situation and Trends
 - 2.5.1 Steering Column System Market Concentration Rate
 - 2.5.2 Steering Column System Market Share of Top 3 and Top 5 Manufacturers
 - 2.5.3 Mergers & Acquisitions, Expansion

3 GLOBAL STEERING COLUMN SYSTEM CAPACITY, PRODUCTION, REVENUE (VALUE) BY REGION (2013-2018)

- 3.1 Global Steering Column System Capacity and Market Share by Region (2013-2018)
- 3.2 Global Steering Column System Production and Market Share by Region (2013-2018)
- 3.3 Global Steering Column System Revenue (Value) and Market Share by Region (2013-2018)
- 3.4 Global Steering Column System Capacity, Production, Revenue, Price and Gross Margin (2013-2018)
- 3.5 North America Steering Column System Capacity, Production, Revenue, Price and Gross Margin (2013-2018)
- 3.6 Europe Steering Column System Capacity, Production, Revenue, Price and Gross Margin (2013-2018)
- 3.7 China Steering Column System Capacity, Production, Revenue, Price and Gross Margin (2013-2018)
- 3.8 Japan Steering Column System Capacity, Production, Revenue, Price and Gross Margin (2013-2018)
- 3.9 Southeast Asia Steering Column System Capacity, Production, Revenue, Price and Gross Margin (2013-2018)
- 3.10 India Steering Column System Capacity, Production, Revenue, Price and Gross Margin (2013-2018)

4 GLOBAL STEERING COLUMN SYSTEM SUPPLY (PRODUCTION),



CONSUMPTION, EXPORT, IMPORT BY REGION (2013-2018)

- 4.1 Global Steering Column System Consumption by Region (2013-2018)
- 4.2 North America Steering Column System Production, Consumption, Export, Import (2013-2018)
- 4.3 Europe Steering Column System Production, Consumption, Export, Import (2013-2018)
- 4.4 China Steering Column System Production, Consumption, Export, Import (2013-2018)
- 4.5 Japan Steering Column System Production, Consumption, Export, Import (2013-2018)
- 4.6 Southeast Asia Steering Column System Production, Consumption, Export, Import (2013-2018)
- 4.7 India Steering Column System Production, Consumption, Export, Import (2013-2018)
- 4.6 Southeast Asia Steering Column System Production, Consumption, Export, Import (2013-2018)
- 4.7 India Steering Column System Production, Consumption, Export, Import (2013-2018)
- 4.8 South America Steering Column System Production, Consumption, Export, Import (2013-2018)
- 4.9 Middle East and Africa Steering Column System Production, Consumption, Export, Import (2013-2018)

5 GLOBAL STEERING COLUMN SYSTEM PRODUCTION, REVENUE (VALUE), PRICE TREND BY TYPE

- 5.1 Global Steering Column System Production and Market Share by Type (2013-2018)
- 5.2 Global Steering Column System Revenue and Market Share by Type (2013-2018)
- 5.3 Global Steering Column System Price by Type (2013-2018)
- 5.4 Global Steering Column System Production Growth by Type (2013-2018)

6 GLOBAL STEERING COLUMN SYSTEM MARKET ANALYSIS BY APPLICATION

- 6.1 Global Steering Column System Consumption and Market Share by Application (2013-2018)
- 6.2 Global Steering Column System Consumption Growth Rate by Application (2013-2018)
- 6.3 Market Drivers and Opportunities



- 6.3.1 Potential Applications
- 6.3.2 Emerging Markets/Countries

7 GLOBAL STEERING COLUMN SYSTEM MANUFACTURERS PROFILES/ANALYSIS

- 7.1 Bosch
- 7.1.1 Company Basic Information, Manufacturing Base, Sales Area and Its Competitors
- 7.1.2 Steering Column System Product Category, Application and Specification
 - 7.1.2.1 Product A
 - 7.1.2.2 Product B
- 7.1.3 Bosch Steering Column System Capacity, Production, Revenue, Price and Gross Margin (2013-2018)
 - 7.1.4 Main Business/Business Overview
- 7.2 Thyssen Krupp
- 7.2.1 Company Basic Information, Manufacturing Base, Sales Area and Its Competitors
 - 7.2.2 Steering Column System Product Category, Application and Specification
 - 7.2.2.1 Product A
 - 7.2.2.2 Product B
- 7.2.3 Thyssen Krupp Steering Column System Capacity, Production, Revenue, Price and Gross Margin (2013-2018)
 - 7.2.4 Main Business/Business Overview
- 7.3 Nexteer
- 7.3.1 Company Basic Information, Manufacturing Base, Sales Area and Its Competitors
 - 7.3.2 Steering Column System Product Category, Application and Specification
 - 7.3.2.1 Product A
 - 7.3.2.2 Product B
- 7.3.3 Nexteer Steering Column System Capacity, Production, Revenue, Price and Gross Margin (2013-2018)
 - 7.3.4 Main Business/Business Overview
- **7.4 NSK**
- 7.4.1 Company Basic Information, Manufacturing Base, Sales Area and Its Competitors
 - 7.4.2 Steering Column System Product Category, Application and Specification
 - 7.4.2.1 Product A
 - 7.4.2.2 Product B



- 7.4.3 NSK Steering Column System Capacity, Production, Revenue, Price and Gross Margin (2013-2018)
 - 7.4.4 Main Business/Business Overview
- 7.5 Mando
- 7.5.1 Company Basic Information, Manufacturing Base, Sales Area and Its Competitors
 - 7.5.2 Steering Column System Product Category, Application and Specification
 - 7.5.2.1 Product A
 - 7.5.2.2 Product B
- 7.5.3 Mando Steering Column System Capacity, Production, Revenue, Price and Gross Margin (2015-2018)
 - 7.5.4 Main Business/Business Overview
- 7.6 Fuji Kiko
- 7.6.1 Company Basic Information, Manufacturing Base, Sales Area and Its Competitors
 - 7.6.2 Steering Column System Product Category, Application and Specification
 - 7.6.2.1 Product A
 - 7.6.2.2 Product B
- 7.6.3 Fuji Kiko Steering Column System Capacity, Production, Revenue, Price and Gross Margin (2013-2018)
 - 7.6.4 Main Business/Business Overview
- 7.7 Yamada
- 7.7.1 Company Basic Information, Manufacturing Base, Sales Area and Its Competitors
 - 7.7.2 Steering Column System Product Category, Application and Specification
 - 7.7.2.1 Product A
 - 7.7.2.2 Product B
- 7.7.3 Yamada Steering Column System Capacity, Production, Revenue, Price and Gross Margin (2013-2018)
 - 7.7.4 Main Business/Business Overview
- 7.8 Henglong
- 7.8.1 Company Basic Information, Manufacturing Base, Sales Area and Its Competitors
 - 7.8.2 Steering Column System Product Category, Application and Specification
 - 7.8.2.1 Product A
 - 7.8.2.2 Product B
- 7.8.3 Henglong Steering Column System Capacity, Production, Revenue, Price and Gross Margin (2013-2018)
 - 7.8.4 Main Business/Business Overview



7.9 Namyang

- 7.9.1 Company Basic Information, Manufacturing Base, Sales Area and Its Competitors
 - 7.9.2 Steering Column System Product Category, Application and Specification
 - 7.9.2.1 Product A
 - 7.9.2.2 Product B
- 7.9.3 Namyang Steering Column System Capacity, Production, Revenue, Price and Gross Margin (2013-2020)
 - 7.9.4 Main Business/Business Overview
- 7.10 Sanli
- 7.10.1 Company Basic Information, Manufacturing Base, Sales Area and Its Competitors
 - 7.10.2 Steering Column System Product Category, Application and Specification
 - 7.10.2.1 Product A
 - 7.10.2.2 Product B
- 7.10.3 Sanli Steering Column System Capacity, Production, Revenue, Price and Gross Margin (2013-2020)
 - 7.10.4 Main Business/Business Overview
- 7.11 Pailton Engineering
- 7.12 TRW Auto motives
- 7.13 Kostal of America
- 7.14 Denso
- 7.15 Continental
- 7.16 Delphi Automotive
- 7.17 Schaeffler
- 7.18 Marimba Auto
- 7.19 Oetiker
- 7.20 Coram Group
- 7.21 Mando Halla Company
- 7.22 C.O.B.O International

8 STEERING COLUMN SYSTEM MANUFACTURING COST ANALYSIS

- 8.1 Steering Column System Key Raw Materials Analysis
 - 8.1.1 Key Raw Materials
 - 8.1.2 Price Trend of Key Raw Materials
 - 8.1.3 Key Suppliers of Raw Materials
 - 8.1.4 Market Concentration Rate of Raw Materials
- 8.2 Proportion of Manufacturing Cost Structure



- 8.2.1 Raw Materials
- 8.2.2 Labor Cost
- 8.2.3 Manufacturing Expenses
- 8.3 Manufacturing Process Analysis of Steering Column System

9 INDUSTRIAL CHAIN, SOURCING STRATEGY AND DOWNSTREAM BUYERS

- 9.1 Steering Column System Industrial Chain Analysis
- 9.2 Upstream Raw Materials Sourcing
- 9.3 Raw Materials Sources of Steering Column System Major Manufacturers in 2017
- 9.4 Downstream Buyers

10 MARKETING STRATEGY ANALYSIS, DISTRIBUTORS/TRADERS

- 10.1 Marketing Channel
 - 10.1.1 Direct Marketing
 - 10.1.2 Indirect Marketing
 - 10.1.3 Marketing Channel Development Trend
- 10.2 Market Positioning
 - 10.2.1 Pricing Strategy
 - 10.2.2 Brand Strategy
 - 10.2.3 Target Client
- 10.3 Distributors/Traders List

11 MARKET EFFECT FACTORS ANALYSIS

- 11.1 Technology Progress/Risk
 - 11.1.1 Substitutes Threat
 - 11.1.2 Technology Progress in Related Industry
- 11.2 Consumer Needs/Customer Preference Change
- 11.3 Economic/Political Environmental Change

12 GLOBAL STEERING COLUMN SYSTEM MARKET FORECAST (2018-2025)

- 12.1 Global Steering Column System Capacity, Production, Revenue Forecast (2018-2025)
- 12.1.1 Global Steering Column System Capacity, Production and Growth Rate Forecast (2018-2025)
 - 12.1.2 Global Steering Column System Revenue and Growth Rate Forecast



(2018-2025)

- 12.1.3 Global Steering Column System Price and Trend Forecast (2018-2025)
- 12.2 Global Steering Column System Production, Consumption, Import and Export Forecast by Region (2018-2025)
- 12.2.1 North America Steering Column System Production, Revenue, Consumption, Export and Import Forecast (2018-2025)
- 12.2.2 Europe Steering Column System Production, Revenue, Consumption, Export and Import Forecast (2018-2025)
- 12.2.3 China Steering Column System Production, Revenue, Consumption, Export and Import Forecast (2018-2025)
- 12.2.4 Japan Steering Column System Production, Revenue, Consumption, Export and Import Forecast (2018-2025)
- 12.2.5 Southeast Asia Steering Column System Production, Revenue, Consumption, Export and Import Forecast (2018-2025)
- 12.2.6 India Steering Column System Production, Revenue, Consumption, Export and Import Forecast (2018-2025)
- 12.3 Global Steering Column System Production, Revenue and Price Forecast by Type (2018-2025)
 - 12.3.1 North America Steering Column System Consumption Forecast (2018-2025)
 - 12.3.2 Europe Steering Column System Consumption Forecast (2018-2025)
 - 12.3.3 China Steering Column System Consumption Forecast (2018-2025)
 - 12.3.4 Japan Steering Column System Consumption Forecast (2018-2025)
 - 12.3.5 Southeast Asia Steering Column System Consumption Forecast (2018-2025)
- 12.3.6 India Steering Column System Consumption Forecast (2018-2025)
- 12.3.7 South America Steering Column System Consumption Forecast (2018-2025)
- 12.3.8 Middle East Steering Column System Consumption Forecast (2018-2025)
- 12.4 Global Steering Column System Production, Revenue and Price Forecast by Type (2018-2025)
- 12.5 Global Steering Column System Consumption Forecast by Application (2018-2025)

13 RESEARCH FINDINGS AND CONCLUSION

14 APPENDIX

- 14.1 Methodology/Research Approach
 - 14.1.1 Research Programs/Design
 - 14.1.2 Market Size Estimation
 - 14.1.3 Market Breakdown and Data Triangulation



14.2 Data Source14.2.1 Secondary Sources14.2.2 Primary Sources14.3 Disclaimer

The report requires updating with new data and is sent in 2-3 business days after order is placed.



List Of Tables

LIST OF TABLES AND FIGURES

Figure Picture of Steering Column System

Figure Global Steering Column System Production (K Units) and CAGR (%)

Comparison by Types (Product Category) (2013-2025)

Figure Global Steering Column System Production Market Share by Types (Product Category) in 2017

Figure Product Picture of Non-adjustable Steering Columns

Table Major Manufacturers of Non-adjustable Steering Columns

Figure Product Picture of Manually adjustable Steering Columns

Table Major Manufacturers of Manually adjustable Steering Columns

Figure Product Picture of Electrically adjustable Steering Columns

Table Major Manufacturers of Electrically adjustable Steering Columns

Figure Global Steering Column System Consumption (K Units) by Applications (2013-2025)

Figure Global Steering Column System Consumption Market Share by Applications in 2017

Figure Agricultural Vehicles Examples

Table Key Downstream Customer in Agricultural Vehicles

Figure Passenger Cars Examples

Table Key Downstream Customer in Passenger Cars

Figure Engineering Vehicles Examples

Table Key Downstream Customer in Engineering Vehicles

Figure Other Examples

Table Key Downstream Customer in Other

Figure Global Steering Column System Market Size (Million USD), Comparison (K Units) and CAGR (%) by Regions (2013-2025)

Figure North America Steering Column System Revenue (Million USD) and Growth Rate (2013-2025)

Figure Europe Steering Column System Revenue (Million USD) and Growth Rate (2013-2025)

Figure China Steering Column System Revenue (Million USD) and Growth Rate (2013-2025)

Figure Japan Steering Column System Revenue (Million USD) and Growth Rate (2013-2025)

Figure Southeast Asia Steering Column System Revenue (Million USD) and Growth Rate (2013-2025)

Figure India Steering Column System Revenue (Million USD) and Growth Rate



(2013-2025)

Figure Global Steering Column System Revenue (Million USD) Status and Outlook (2013-2025)

Figure Global Steering Column System Capacity, Production (K Units) Status and Outlook (2013-2025)

Figure Global Steering Column System Major Players Product Capacity (K Units) (2013-2018)

Table Global Steering Column System Capacity (K Units) of Key Manufacturers (2013-2018)

Table Global Steering Column System Capacity Market Share of Key Manufacturers (2013-2018)

Figure Global Steering Column System Capacity (K Units) of Key Manufacturers in 2017

Figure Global Steering Column System Capacity (K Units) of Key Manufacturers in 2018

Figure Global Steering Column System Major Players Product Production (K Units) (2013-2018)

Table Global Steering Column System Production (K Units) of Key Manufacturers (2013-2018)

Table Global Steering Column System Production Share by Manufacturers (2013-2018)

Figure 2017 Steering Column System Production Share by Manufacturers

Figure 2017 Steering Column System Production Share by Manufacturers

Figure Global Steering Column System Major Players Product Revenue (Million USD) (2013-2018)

Table Global Steering Column System Revenue (Million USD) by Manufacturers (2013-2018)

Table Global Steering Column System Revenue Share by Manufacturers (2013-2018)

Table 2017 Global Steering Column System Revenue Share by Manufacturers

Table 2018 Global Steering Column System Revenue Share by Manufacturers

Table Global Market Steering Column System Average Price (USD/Unit) of Key Manufacturers (2013-2018)

Figure Global Market Steering Column System Average Price (USD/Unit) of Key Manufacturers in 2017

Table Manufacturers Steering Column System Manufacturing Base Distribution and Sales Area

Table Manufacturers Steering Column System Product Category

Figure Steering Column System Market Share of Top 3 Manufacturers

Figure Steering Column System Market Share of Top 5 Manufacturers

Table Global Steering Column System Capacity (K Units) by Region (2013-2018)



Figure Global Steering Column System Capacity Market Share by Region (2013-2018)

Figure Global Steering Column System Capacity Market Share by Region (2013-2018)

Figure 2017 Global Steering Column System Capacity Market Share by Region

Table Global Steering Column System Production by Region (2013-2018)

Figure Global Steering Column System Production (K Units) by Region (2013-2018)

Figure Global Steering Column System Production Market Share by Region (2013-2018)

Figure 2017 Global Steering Column System Production Market Share by Region

Table Global Steering Column System Revenue (Million USD) by Region (2013-2018)

Table Global Steering Column System Revenue Market Share by Region (2013-2018)

Figure Global Steering Column System Revenue Market Share by Region (2013-2018)

Table 2017 Global Steering Column System Revenue Market Share by Region

Figure Global Steering Column System Capacity, Production (K Units) and Growth Rate (2013-2018)

Table Global Steering Column System Capacity, Production (K Units), Revenue (Million USD), Price (USD/Unit) and Gross Margin (2013-2018)

Table North America Steering Column System Capacity, Production (K Units), Revenue (Million USD), Price (USD/Unit) and Gross Margin (2013-2018)

Table Europe Steering Column System Capacity, Production (K Units), Revenue (Million USD), Price (USD/Unit) and Gross Margin (2013-2018)

Table China Steering Column System Capacity, Production (K Units), Revenue (Million USD), Price (USD/Unit) and Gross Margin (2013-2018)

Table Japan Steering Column System Capacity, Production (K Units), Revenue (Million USD), Price (USD/Unit) and Gross Margin (2013-2018)

Table Southeast Asia Steering Column System Capacity, Production (K Units),

Revenue (Million USD), Price (USD/Unit) and Gross Margin (2013-2018)

Table India Steering Column System Capacity, Production (K Units), Revenue (Million USD), Price (USD/Unit) and Gross Margin (2013-2018)

Table Global Steering Column System Consumption (K Units) Market by Region (2013-2018)

Table Global Steering Column System Consumption Market Share by Region (2013-2018)

Figure Global Steering Column System Consumption Market Share by Region (2013-2018)

Figure 2017 Global Steering Column System Consumption (K Units) Market Share by Region

Table North America Steering Column System Production, Consumption, Import & Export (K Units) (2013-2018)

Table Europe Steering Column System Production, Consumption, Import & Export (K



Units) (2013-2018)

Table China Steering Column System Production, Consumption, Import & Export (K Units) (2013-2018)

Table Japan Steering Column System Production, Consumption, Import & Export (K Units) (2013-2018)

Table Southeast Asia Steering Column System Production, Consumption, Import & Export (K Units) (2013-2018)

Table India Steering Column System Production, Consumption, Import & Export (K Units) (2013-2018)

Table Global Steering Column System Production (K Units) by Type (2013-2018)

Table Global Steering Column System Production Share by Type (2013-2018)

Figure Production Market Share of Steering Column System by Type (2013-2018)

Figure 2017 Production Market Share of Steering Column System by Type

Table Global Steering Column System Revenue (Million USD) by Type (2013-2018)

Table Global Steering Column System Revenue Share by Type (2013-2018)

Figure Production Revenue Share of Steering Column System by Type (2013-2018)

Figure 2017 Revenue Market Share of Steering Column System by Type

Table Global Steering Column System Price (USD/Unit) by Type (2013-2018)

Figure Global Steering Column System Production Growth by Type (2013-2018)

Table Global Steering Column System Consumption (K Units) by Application (2013-2018)

Table Global Steering Column System Consumption Market Share by Application (2013-2018)

Figure Global Steering Column System Consumption Market Share by Applications (2013-2018)

Figure Global Steering Column System Consumption Market Share by Application in 2017

Table Global Steering Column System Consumption Growth Rate by Application (2013-2018)

Figure Global Steering Column System Consumption Growth Rate by Application (2013-2018)

Table Bosch Basic Information, Manufacturing Base, Sales Area and Its Competitors Table Bosch Steering Column System Capacity, Production (K Units), Revenue (Million USD), Price (Bosch) and Gross Margin (2013-2018)

Figure Bosch Steering Column System Production Growth Rate (2013-2018)

Figure Bosch Steering Column System Production Market Share (2013-2018)

Figure Bosch Steering Column System Revenue Market Share (2013-2018)

Table Thyssen Krupp Basic Information, Manufacturing Base, Sales Area and Its Competitors



Table Thyssen Krupp Steering Column System Capacity, Production (K Units),

Revenue (Million USD), Price (USD/Unit) and Gross Margin (2013-2018)

Figure Thyssen Krupp Steering Column System Production Growth Rate (2013-2018)

Figure Thyssen Krupp Steering Column System Production Market Share (2013-2018)

Figure Thyssen Krupp Steering Column System Revenue Market Share (2013-2018)

Table Nexteer Basic Information, Manufacturing Base, Sales Area and Its Competitors

Table Nexteer Steering Column System Capacity, Production (K Units), Revenue (Million USD), Price (USD/Unit) and Gross Margin (2013-2018)

Figure Nexteer Steering Column System Production Growth Rate (2013-2018)

Figure Nexteer Steering Column System Production Market Share (2013-2018)

Figure Nexteer Steering Column System Revenue Market Share (2013-2018)

Table NSK Basic Information, Manufacturing Base, Sales Area and Its Competitors

Table NSK Steering Column System Capacity, Production (K Units), Revenue (Million USD), Price (USD/Unit) and Gross Margin (2013-2018)

Figure NSK Steering Column System Production Growth Rate (2013-2018)

Figure NSK Steering Column System Production Market Share (2013-2018)

Figure NSK Steering Column System Revenue Market Share (2013-2018)

Table Mando Basic Information, Manufacturing Base, Sales Area and Its Competitors

Table Mando Steering Column System Capacity, Production (K Units), Revenue (Million USD), Price (USD/Unit) and Gross Margin (2013-2018)

Figure Mando Steering Column System Production Growth Rate (2013-2018)

Figure Mando Steering Column System Production Market Share (2013-2018)

Figure Mando Steering Column System Revenue Market Share (2013-2018)

Table Fuji Kiko Basic Information, Manufacturing Base, Sales Area and Its Competitors

Table Fuji Kiko Steering Column System Capacity, Production (K Units), Revenue (Million USD), Price (USD/Unit) and Gross Margin (2013-2018)

Figure Fuji Kiko Steering Column System Production Growth Rate (2013-2018)

Figure Fuji Kiko Steering Column System Production Market Share (2013-2018)

Figure Fuji Kiko Steering Column System Revenue Market Share (2013-2018)

Table Yamada Basic Information, Manufacturing Base, Sales Area and Its Competitors

Table Yamada Steering Column System Capacity, Production (K Units), Revenue

(Million USD), Price (USD/Unit) and Gross Margin (2013-2018)

Figure Yamada Steering Column System Production Growth Rate (2013-2018)

Figure Yamada Steering Column System Production Market Share (2013-2018)

Figure Yamada Steering Column System Revenue Market Share (2013-2018)

Table Henglong Basic Information, Manufacturing Base, Sales Area and Its Competitors

Table Henglong Steering Column System Capacity, Production (K Units), Revenue (Million USD), Price (USD/Unit) and Gross Margin (2013-2018)

(Million 03D), Fride (03D/01111) and 91033 Margin (2013-2010)

Figure Henglong Steering Column System Production Growth Rate (2013-2018)



Figure Henglong Steering Column System Production Market Share (2013-2018)

Figure Henglong Steering Column System Revenue Market Share (2013-2018)

Table Namyang Basic Information, Manufacturing Base, Sales Area and Its Competitors

Table Namyang Steering Column System Capacity, Production (K Units), Revenue (Million USD), Price (USD/Unit) and Gross Margin (2013-2018)

Figure Namyang Steering Column System Production Growth Rate (2013-2018)

Figure Namyang Steering Column System Production Market Share (2013-2018)

Figure Namyang Steering Column System Revenue Market Share (2013-2018)

Table Sanli Basic Information, Manufacturing Base, Sales Area and Its Competitors

Table Sanli Steering Column System Capacity, Production (K Units), Revenue (Million

USD), Price (USD/Unit) and Gross Margin (2013-2018)

Figure Sanli Steering Column System Production Growth Rate (2013-2018)

Figure Sanli Steering Column System Production Market Share (2013-2018)

Figure Sanli Steering Column System Revenue Market Share (2013-2018)

Table Production Base and Market Concentration Rate of Raw Material

Figure Price Trend of Key Raw Materials

Table Key Suppliers of Raw Materials

Figure Manufacturing Cost Structure of Steering Column System

Figure Manufacturing Process Analysis of Steering Column System

Figure Steering Column System Industrial Chain Analysis

Table Raw Materials Sources of Steering Column System Major Manufacturers in 2017

Table Major Buyers of Steering Column System

Table Distributors/Traders List

Figure Global Steering Column System Capacity, Production (K Units) and Growth Rate Forecast (2018-2025)

Figure Global Steering Column System Revenue (Million USD) and Growth Rate Forecast (2018-2025)

Figure Global Steering Column System Price (Million USD) and Trend Forecast (2018-2025)

Table Global Steering Column System Production (K Units) Forecast by Region (2018-2025)

Figure Global Steering Column System Production Market Share Forecast by Region (2018-2025)

Table Global Steering Column System Consumption (K Units) Forecast by Region (2018-2025)

Figure Global Steering Column System Consumption Market Share Forecast by Region (2018-2025)

Figure North America Steering Column System Production (K Units) and Growth Rate Forecast (2018-2025)



Figure North America Steering Column System Revenue (Million USD) and Growth Rate Forecast (2018-2025)

Table North America Steering Column System Production, Consumption, Export and Import (K Units) Forecast (2018-2025)

Figure Europe Steering Column System Production (K Units) and Growth Rate Forecast (2018-2025)

Figure Europe Steering Column System Revenue (Million USD) and Growth Rate Forecast (2018-2025)

Table Europe Steering Column System Production, Consumption, Export and Import (K Units) Forecast (2018-2025)

Figure China Steering Column System Production (K Units) and Growth Rate Forecast (2018-2025)

Figure China Steering Column System Revenue (Million USD) and Growth Rate Forecast (2018-2025)

Table China Steering Column System Production, Consumption, Export and Import (K Units) Forecast (2018-2025)

Figure Japan Steering Column System Production (K Units) and Growth Rate Forecast (2018-2025)

Figure Japan Steering Column System Revenue (Million USD) and Growth Rate Forecast (2018-2025)

Table Japan Steering Column System Production, Consumption, Export and Import (K Units) Forecast (2018-2025)

Table Global Steering Column System Production (K Units) Forecast by Type (2018-2025)

Figure Global Steering Column System Production (K Units) Forecast by Type (2018-2025)

Table Global Steering Column System Revenue (Million USD) Forecast by Type (2018-2025)

Figure Global Steering Column System Revenue Market Share Forecast by Type (2018-2025)

Table Global Steering Column System Price Forecast by Type (2018-2025)

Table Global Steering Column System Consumption (K Units) Forecast by Application (2018-2025)

Figure Global Steering Column System Consumption (K Units) Forecast by Application (2018-2025)

Table Research Programs/Design for This Report

Figure Bottom-up and Top-down Approaches for This Report

Figure Data Triangulation

Table Key Data Information from Secondary Sources



Table Key Data Information from Primary Source



I would like to order

Product name: Global Steering Column System Market Research Report 2018

Product link: https://marketpublishers.com/r/GF4CDFF312FEN.html

Price: US\$ 2,900.00 (Single User License / Electronic Delivery)

If you want to order Corporate License or Hard Copy, please, contact our Customer

Service:

info@marketpublishers.com

Payment

First name: Last name:

To pay by Credit Card (Visa, MasterCard, American Express, PayPal), please, click button on product page https://marketpublishers.com/r/GF4CDFF312FEN.html

To pay by Wire Transfer, please, fill in your contact details in the form below:

| Email: | |
|---------------|---------------------------|
| Company: | |
| Address: | |
| City: | |
| Zip code: | |
| Country: | |
| Tel: | |
| Fax: | |
| Your message: | |
| | |
| | |
| | |
| | **All fields are required |
| | Custumer signature |
| | |

Please, note that by ordering from marketpublishers.com you are agreeing to our Terms & Conditions at https://marketpublishers.com/docs/terms.html

To place an order via fax simply print this form, fill in the information below and fax the completed form to +44 20 7900 3970