

# Global Stand-Up Pouches Market Professional Survey Report 2018

https://marketpublishers.com/r/G95162FADE0EN.html

Date: June 2018

Pages: 120

Price: US\$ 3,500.00 (Single User License)

ID: G95162FADE0EN

### **Abstracts**

This report studies the global Stand-Up Pouches market status and forecast, categorizes the global Stand-Up Pouches market size (value & volume) by manufacturers, type, application, and region.

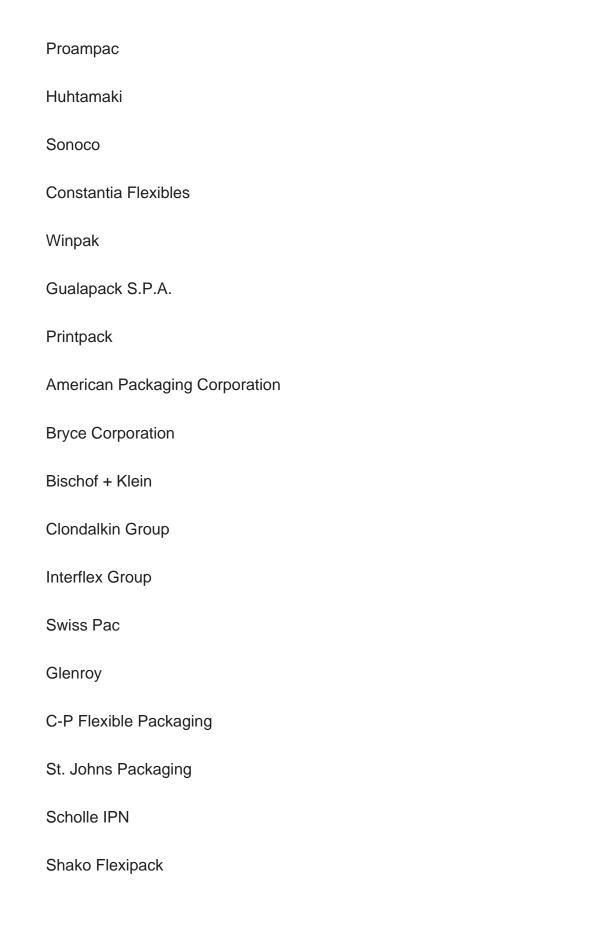
This report focuses on the top manufacturers in North America, Europe, Japan, China, India, Southeast Asia and other regions (Central & South America, and Middle East & Africa).

The global Stand-Up Pouches market is valued at xx million US\$ in 2017 and is expected to reach xx million US\$ by the end of 2025, growing at a CAGR of xx.x % between 2018 and 2025.

The major manufacturers covered in this report

Amcor
Bemis
Berry Global Group
Mondi
Sealed Air
Smurfit Kappa
Coveris

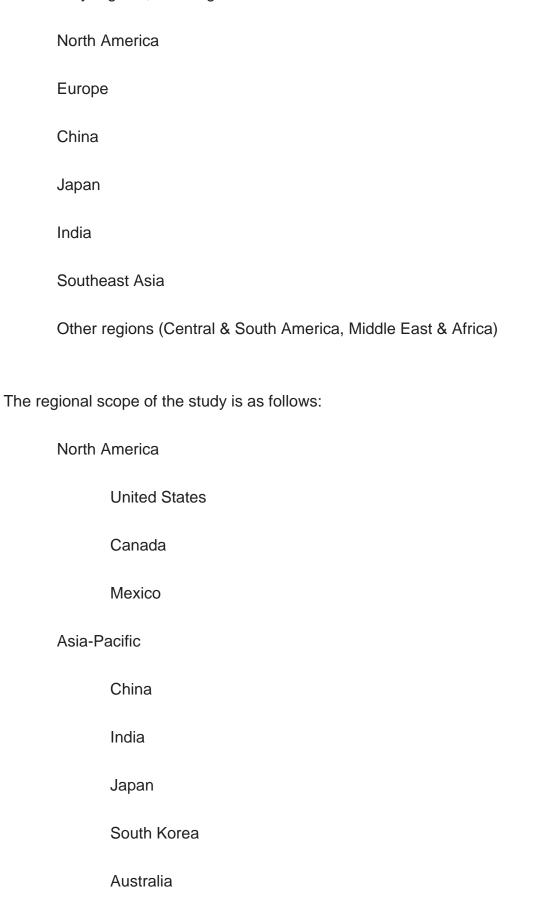




Geographically, this report studies the top producers and consumers, focuses on



product capacity, production, value, consumption, market share and growth opportunity in these key regions, covering

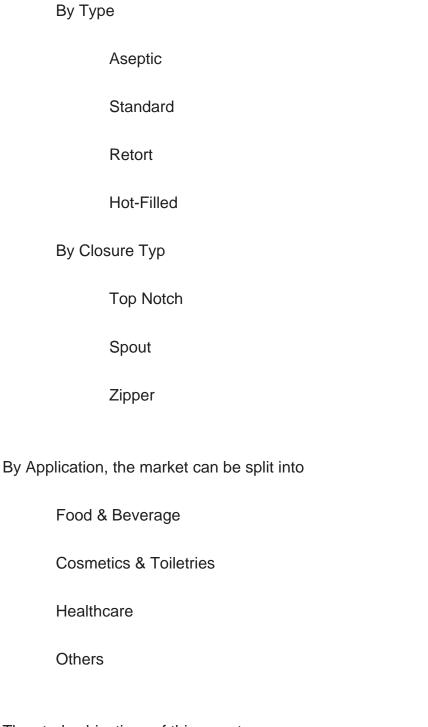




	Indonesia	
	Singapore	
	Rest of Asia-Pacific	
Europe		
	Germany	
	France	
	UK	
	Italy	
	Spain	
	Russia	
	Rest of Europe	
Central & South America		
	Brazil	
	Argentina	
	Rest of South America	
Middle East & Africa		
	Saudi Arabia	
	Turkey	
	Rest of Middle East & Africa	



On the basis of product, this report displays the production, revenue, price, market share and growth rate of each type, primarily split into



The study objectives of this report are:

To analyze and study the global Stand-Up Pouches capacity, production, value, consumption, status (2013-2017) and forecast (2018-2025);

Focuses on the key Stand-Up Pouches manufacturers, to study the capacity,

+44 20 8123 2220 info@marketpublishers.com

Market Publishers

production, value, market share and development plans in future.

Focuses on the global key manufacturers, to define, describe and analyze the market competition landscape, SWOT analysis.

To define, describe and forecast the market by type, application and region.

To analyze the global and key regions market potential and advantage, opportunity and challenge, restraints and risks.

To identify significant trends and factors driving or inhibiting the market growth.

To analyze the opportunities in the market for stakeholders by identifying the high growth segments.

To strategically analyze each submarket with respect to individual growth trend and their contribution to the market.

To analyze competitive developments such as expansions, agreements, new product launches, and acquisitions in the market.

To strategically profile the key players and comprehensively analyze their growth strategies.

In this study, the years considered to estimate the market size of Stand-Up Pouches are as follows:

History Year: 2013-2017

Base Year: 2017

Estimated Year: 2018

Forecast Year 2018 to 2025

For the data information by region, company, type and application, 2017 is considered as the base year. Whenever data information was unavailable for the base year, the



prior year has been considered.

Key Stakeholders

Stand-Up Pouches Manufacturers

Stand-Up Pouches Distributors/Traders/Wholesalers

Stand-Up Pouches Subcomponent Manufacturers

**Industry Association** 

Downstream Vendors

**Available Customizations** 

With the given market data, QYResearch offers customizations according to the company's specific needs. The following customization options are available for the report:

Regional and country-level analysis of the Stand-Up Pouches market, by end-use. Detailed analysis and profiles of additional market players.



#### **Contents**

Global Stand-Up Pouches Market Professional Survey Report 2018

#### 1 INDUSTRY OVERVIEW OF STAND-UP POUCHES

- 1.1 Definition and Specifications of Stand-Up Pouches
  - 1.1.1 Definition of Stand-Up Pouches
  - 1.1.2 Specifications of Stand-Up Pouches
- 1.2 Classification of Stand-Up Pouches
  - 1.2.1 Aseptic
  - 1.2.2 Standard
  - 1.2.3 Retort
- 1.2.4 Hot-Filled
- 1.3 Applications of Stand-Up Pouches
  - 1.3.1 Food & Beverage
  - 1.3.2 Cosmetics & Toiletries
  - 1.3.3 Healthcare
  - 1.3.4 Others
- 1.4 Market Segment by Regions
  - 1.4.1 North America
  - 1.4.2 Europe
  - 1.4.3 China
  - 1.4.4 Japan
  - 1.4.5 Southeast Asia
  - 1.4.6 India

#### 2 MANUFACTURING COST STRUCTURE ANALYSIS OF STAND-UP POUCHES

- 2.1 Raw Material and Suppliers
- 2.2 Manufacturing Cost Structure Analysis of Stand-Up Pouches
- 2.3 Manufacturing Process Analysis of Stand-Up Pouches
- 2.4 Industry Chain Structure of Stand-Up Pouches

### 3 TECHNICAL DATA AND MANUFACTURING PLANTS ANALYSIS OF STAND-UP POUCHES

3.1 Capacity and Commercial Production Date of Global Stand-Up Pouches Major Manufacturers in 2017



- 3.2 Manufacturing Plants Distribution of Global Stand-Up Pouches Major Manufacturers in 2017
- 3.3 R&D Status and Technology Source of Global Stand-Up Pouches Major Manufacturers in 2017
- 3.4 Raw Materials Sources Analysis of Global Stand-Up Pouches Major Manufacturers in 2017

#### 4 GLOBAL STAND-UP POUCHES OVERALL MARKET OVERVIEW

- 4.1 2013-2018E Overall Market Analysis
- 4.2 Capacity Analysis
  - 4.2.1 2013-2018E Global Stand-Up Pouches Capacity and Growth Rate Analysis
  - 4.2.2 2017 Stand-Up Pouches Capacity Analysis (Company Segment)
- 4.3 Sales Analysis
- 4.3.1 2013-2018E Global Stand-Up Pouches Sales and Growth Rate Analysis
- 4.3.2 2017 Stand-Up Pouches Sales Analysis (Company Segment)
- 4.4 Sales Price Analysis
  - 4.4.1 2013-2018E Global Stand-Up Pouches Sales Price
  - 4.4.2 2017 Stand-Up Pouches Sales Price Analysis (Company Segment)

#### **5 STAND-UP POUCHES REGIONAL MARKET ANALYSIS**

- 5.1 North America Stand-Up Pouches Market Analysis
  - 5.1.1 North America Stand-Up Pouches Market Overview
- 5.1.2 North America 2013-2018E Stand-Up Pouches Local Supply, Import, Export, Local Consumption Analysis
  - 5.1.3 North America 2013-2018E Stand-Up Pouches Sales Price Analysis
  - 5.1.4 North America 2017 Stand-Up Pouches Market Share Analysis
- 5.2 Europe Stand-Up Pouches Market Analysis
  - 5.2.1 Europe Stand-Up Pouches Market Overview
- 5.2.2 Europe 2013-2018E Stand-Up Pouches Local Supply, Import, Export, Local Consumption Analysis
  - 5.2.3 Europe 2013-2018E Stand-Up Pouches Sales Price Analysis
- 5.2.4 Europe 2017 Stand-Up Pouches Market Share Analysis
- 5.3 China Stand-Up Pouches Market Analysis
  - 5.3.1 China Stand-Up Pouches Market Overview
- 5.3.2 China 2013-2018E Stand-Up Pouches Local Supply, Import, Export, Local Consumption Analysis
- 5.3.3 China 2013-2018E Stand-Up Pouches Sales Price Analysis



- 5.3.4 China 2017 Stand-Up Pouches Market Share Analysis
- 5.4 Japan Stand-Up Pouches Market Analysis
  - 5.4.1 Japan Stand-Up Pouches Market Overview
- 5.4.2 Japan 2013-2018E Stand-Up Pouches Local Supply, Import, Export, Local Consumption Analysis
- 5.4.3 Japan 2013-2018E Stand-Up Pouches Sales Price Analysis
- 5.4.4 Japan 2017 Stand-Up Pouches Market Share Analysis
- 5.5 Southeast Asia Stand-Up Pouches Market Analysis
  - 5.5.1 Southeast Asia Stand-Up Pouches Market Overview
- 5.5.2 Southeast Asia 2013-2018E Stand-Up Pouches Local Supply, Import, Export, Local Consumption Analysis
  - 5.5.3 Southeast Asia 2013-2018E Stand-Up Pouches Sales Price Analysis
  - 5.5.4 Southeast Asia 2017 Stand-Up Pouches Market Share Analysis
- 5.6 India Stand-Up Pouches Market Analysis
  - 5.6.1 India Stand-Up Pouches Market Overview
- 5.6.2 India 2013-2018E Stand-Up Pouches Local Supply, Import, Export, Local Consumption Analysis
- 5.6.3 India 2013-2018E Stand-Up Pouches Sales Price Analysis
- 5.6.4 India 2017 Stand-Up Pouches Market Share Analysis

# 6 GLOBAL 2013-2018E STAND-UP POUCHES SEGMENT MARKET ANALYSIS (BY TYPE)

- 6.1 Global 2013-2018E Stand-Up Pouches Sales by Type
- 6.2 Different Types of Stand-Up Pouches Product Interview Price Analysis
- 6.3 Different Types of Stand-Up Pouches Product Driving Factors Analysis
- 6.3.1 By Type of Stand-Up Pouches Growth Driving Factor Analysis
- 6.3.2 By Closure Typ of Stand-Up Pouches Growth Driving Factor Analysis

## 7 GLOBAL 2013-2018E STAND-UP POUCHES SEGMENT MARKET ANALYSIS (BY APPLICATION)

- 7.1 Global 2013-2018E Stand-Up Pouches Consumption by Application
- 7.2 Different Application of Stand-Up Pouches Product Interview Price Analysis
- 7.3 Different Application of Stand-Up Pouches Product Driving Factors Analysis
  - 7.3.1 Food & Beverage of Stand-Up Pouches Growth Driving Factor Analysis
  - 7.3.2 Cosmetics & Toiletries of Stand-Up Pouches Growth Driving Factor Analysis
  - 7.3.3 Healthcare of Stand-Up Pouches Growth Driving Factor Analysis
- 7.3.4 Others of Stand-Up Pouches Growth Driving Factor Analysis



#### **8 MAJOR MANUFACTURERS ANALYSIS OF STAND-UP POUCHES**

- 8.1 Amcor
  - 8.1.1 Company Profile
  - 8.1.2 Product Picture and Specifications
    - 8.1.2.1 Product A
    - 8.1.2.2 Product B
- 8.1.3 Amcor 2017 Stand-Up Pouches Sales, Ex-factory Price, Revenue, Gross Margin Analysis
  - 8.1.4 Amcor 2017 Stand-Up Pouches Business Region Distribution Analysis
- 8.2 Bemis
  - 8.2.1 Company Profile
  - 8.2.2 Product Picture and Specifications
    - 8.2.2.1 Product A
    - 8.2.2.2 Product B
- 8.2.3 Bemis 2017 Stand-Up Pouches Sales, Ex-factory Price, Revenue, Gross Margin Analysis
  - 8.2.4 Bemis 2017 Stand-Up Pouches Business Region Distribution Analysis
- 8.3 Berry Global Group
  - 8.3.1 Company Profile
  - 8.3.2 Product Picture and Specifications
    - 8.3.2.1 Product A
    - 8.3.2.2 Product B
- 8.3.3 Berry Global Group 2017 Stand-Up Pouches Sales, Ex-factory Price, Revenue, Gross Margin Analysis
- 8.3.4 Berry Global Group 2017 Stand-Up Pouches Business Region Distribution Analysis
- 8.4 Mondi
  - 8.4.1 Company Profile
  - 8.4.2 Product Picture and Specifications
    - 8.4.2.1 Product A
    - 8.4.2.2 Product B
- 8.4.3 Mondi 2017 Stand-Up Pouches Sales, Ex-factory Price, Revenue, Gross Margin Analysis
- 8.4.4 Mondi 2017 Stand-Up Pouches Business Region Distribution Analysis
- 8.5 Sealed Air
  - 8.5.1 Company Profile
- 8.5.2 Product Picture and Specifications



- 8.5.2.1 Product A
- 8.5.2.2 Product B
- 8.5.3 Sealed Air 2017 Stand-Up Pouches Sales, Ex-factory Price, Revenue, Gross Margin Analysis
- 8.5.4 Sealed Air 2017 Stand-Up Pouches Business Region Distribution Analysis
- 8.6 Smurfit Kappa
  - 8.6.1 Company Profile
  - 8.6.2 Product Picture and Specifications
    - 8.6.2.1 Product A
    - 8.6.2.2 Product B
- 8.6.3 Smurfit Kappa 2017 Stand-Up Pouches Sales, Ex-factory Price, Revenue, Gross Margin Analysis
- 8.6.4 Smurfit Kappa 2017 Stand-Up Pouches Business Region Distribution Analysis
- 8.7 Coveris
  - 8.7.1 Company Profile
  - 8.7.2 Product Picture and Specifications
    - 8.7.2.1 Product A
    - 8.7.2.2 Product B
- 8.7.3 Coveris 2017 Stand-Up Pouches Sales, Ex-factory Price, Revenue, Gross Margin Analysis
  - 8.7.4 Coveris 2017 Stand-Up Pouches Business Region Distribution Analysis
- 8.8 Proampac
  - 8.8.1 Company Profile
  - 8.8.2 Product Picture and Specifications
    - 8.8.2.1 Product A
    - 8.8.2.2 Product B
- 8.8.3 Proampac 2017 Stand-Up Pouches Sales, Ex-factory Price, Revenue, Gross Margin Analysis
- 8.8.4 Proampac 2017 Stand-Up Pouches Business Region Distribution Analysis
- 8.9 Huhtamaki
  - 8.9.1 Company Profile
  - 8.9.2 Product Picture and Specifications
    - 8.9.2.1 Product A
    - 8.9.2.2 Product B
- 8.9.3 Huhtamaki 2017 Stand-Up Pouches Sales, Ex-factory Price, Revenue, Gross Margin Analysis
  - 8.9.4 Huhtamaki 2017 Stand-Up Pouches Business Region Distribution Analysis
- 8.10 Sonoco
  - 8.10.1 Company Profile



- 8.10.2 Product Picture and Specifications
  - 8.10.2.1 Product A
  - 8.10.2.2 Product B
- 8.10.3 Sonoco 2017 Stand-Up Pouches Sales, Ex-factory Price, Revenue, Gross Margin Analysis
- 8.10.4 Sonoco 2017 Stand-Up Pouches Business Region Distribution Analysis
- 8.11 Constantia Flexibles
- 8.12 Winpak
- 8.13 Gualapack S.P.A.
- 8.14 Printpack
- 8.15 American Packaging Corporation
- 8.16 Bryce Corporation
- 8.17 Bischof + Klein
- 8.18 Clondalkin Group
- 8.19 Interflex Group
- 8.20 Swiss Pac
- 8.21 Glenroy
- 8.22 C-P Flexible Packaging
- 8.23 St. Johns Packaging
- 8.24 Scholle IPN
- 8.25 Shako Flexipack

#### 9 DEVELOPMENT TREND OF ANALYSIS OF STAND-UP POUCHES MARKET

- 9.1 Global Stand-Up Pouches Market Trend Analysis
  - 9.1.1 Global 2018-2025 Stand-Up Pouches Market Size (Volume and Value) Forecast
  - 9.1.2 Global 2018-2025 Stand-Up Pouches Sales Price Forecast
- 9.2 Stand-Up Pouches Regional Market Trend
  - 9.2.1 North America 2018-2025 Stand-Up Pouches Consumption Forecast
  - 9.2.2 Europe 2018-2025 Stand-Up Pouches Consumption Forecast
  - 9.2.3 China 2018-2025 Stand-Up Pouches Consumption Forecast
  - 9.2.4 Japan 2018-2025 Stand-Up Pouches Consumption Forecast
  - 9.2.5 Southeast Asia 2018-2025 Stand-Up Pouches Consumption Forecast
  - 9.2.6 India 2018-2025 Stand-Up Pouches Consumption Forecast
- 9.3 Stand-Up Pouches Market Trend (Product Type)
- 9.4 Stand-Up Pouches Market Trend (Application)

#### 10 STAND-UP POUCHES MARKETING TYPE ANALYSIS



- 10.1 Stand-Up Pouches Regional Marketing Type Analysis
- 10.2 Stand-Up Pouches International Trade Type Analysis
- 10.3 Traders or Distributors with Contact Information of Stand-Up Pouches by Region
- 10.4 Stand-Up Pouches Supply Chain Analysis

#### 11 CONSUMERS ANALYSIS OF STAND-UP POUCHES

- 11.1 Consumer 1 Analysis
- 11.2 Consumer 2 Analysis
- 11.3 Consumer 3 Analysis
- 11.4 Consumer 4 Analysis

# 12 CONCLUSION OF THE GLOBAL STAND-UP POUCHES MARKET PROFESSIONAL SURVEY REPORT 2017

Methodology
Analyst Introduction
Data Source

The report requires updating with new data and is sent in 2-3 business days after order is placed.



#### **List Of Tables**

#### LIST OF TABLES AND FIGURES

Figure Picture of Stand-Up Pouches

Table Product Specifications of Stand-Up Pouches

Table Classification of Stand-Up Pouches

Figure Global Production Market Share of Stand-Up Pouches by Type in 2017

Figure Aseptic Picture

Table Major Manufacturers of Aseptic

Figure Standard Picture

Table Major Manufacturers of Standard

Figure Retort Picture

Table Major Manufacturers of Retort

Figure Hot-Filled Picture

Table Major Manufacturers of Hot-Filled

Table Applications of Stand-Up Pouches

Figure Global Consumption Volume Market Share of Stand-Up Pouches by Application in 2017

Figure Food & Beverage Examples

Table Major Consumers in Food & Beverage

Figure Cosmetics & Toiletries Examples

Table Major Consumers in Cosmetics & Toiletries

Figure Healthcare Examples

Table Major Consumers in Healthcare

Figure Others Examples

Table Major Consumers in Others

Figure Market Share of Stand-Up Pouches by Regions

Figure North America Stand-Up Pouches Market Size (Million USD) (2013-2025)

Figure Europe Stand-Up Pouches Market Size (Million USD) (2013-2025)

Figure China Stand-Up Pouches Market Size (Million USD) (2013-2025)

Figure Japan Stand-Up Pouches Market Size (Million USD) (2013-2025)

Figure Southeast Asia Stand-Up Pouches Market Size (Million USD) (2013-2025)

Figure India Stand-Up Pouches Market Size (Million USD) (2013-2025)

Table Stand-Up Pouches Raw Material and Suppliers

Table Manufacturing Cost Structure Analysis of Stand-Up Pouches in 2017

Figure Manufacturing Process Analysis of Stand-Up Pouches

Figure Industry Chain Structure of Stand-Up Pouches

Table Capacity and Commercial Production Date of Global Stand-Up Pouches Major Manufacturers in 2017



Table Manufacturing Plants Distribution of Global Stand-Up Pouches Major Manufacturers in 2017

Table R&D Status and Technology Source of Global Stand-Up Pouches Major Manufacturers in 2017

Table Raw Materials Sources Analysis of Global Stand-Up Pouches Major Manufacturers in 2017

Table Global Capacity, Sales, Price, Cost, Sales Revenue (M USD) and Gross Margin of Stand-Up Pouches 2013-2018E

Figure Global 2013-2018E Stand-Up Pouches Market Size (Volume) and Growth Rate

Figure Global 2013-2018E Stand-Up Pouches Market Size (Value) and Growth Rate

Table 2013-2018E Global Stand-Up Pouches Capacity and Growth Rate

Table 2017 Global Stand-Up Pouches Capacity (K Units) List (Company Segment)

Table 2013-2018E Global Stand-Up Pouches Sales (K Units) and Growth Rate

Table 2017 Global Stand-Up Pouches Sales (K Units) List (Company Segment)

Table 2013-2018E Global Stand-Up Pouches Sales Price (USD/Unit)

Table 2017 Global Stand-Up Pouches Sales Price (USD/Unit) List (Company Segment)

Figure North America Capacity Overview

Table North America Supply, Import, Export and Consumption (K Units) of Stand-Up Pouches 2013-2018E

Figure North America 2013-2018E Stand-Up Pouches Sales Price (USD/Unit)

Figure North America 2017 Stand-Up Pouches Sales Market Share

Figure Europe Capacity Overview

Table Europe Supply, Import, Export and Consumption (K Units) of Stand-Up Pouches 2013-2018E

Figure Europe 2013-2018E Stand-Up Pouches Sales Price (USD/Unit)

Figure Europe 2017 Stand-Up Pouches Sales Market Share

Figure China Capacity Overview

Table China Supply, Import, Export and Consumption (K Units) of Stand-Up Pouches 2013-2018E

Figure China 2013-2018E Stand-Up Pouches Sales Price (USD/Unit)

Figure China 2017 Stand-Up Pouches Sales Market Share

Figure Japan Capacity Overview

Table Japan Supply, Import, Export and Consumption (K Units) of Stand-Up Pouches 2013-2018E

Figure Japan 2013-2018E Stand-Up Pouches Sales Price (USD/Unit)

Figure Japan 2017 Stand-Up Pouches Sales Market Share

Figure Southeast Asia Capacity Overview

Table Southeast Asia Supply, Import, Export and Consumption (K Units) of Stand-Up Pouches 2013-2018E



Figure Southeast Asia 2013-2018E Stand-Up Pouches Sales Price (USD/Unit)

Figure Southeast Asia 2017 Stand-Up Pouches Sales Market Share

Figure India Capacity Overview

Table India Supply, Import, Export and Consumption (K Units) of Stand-Up Pouches 2013-2018E

Figure India 2013-2018E Stand-Up Pouches Sales Price (USD/Unit)

Figure India 2017 Stand-Up Pouches Sales Market Share

Table Global 2013-2018E Stand-Up Pouches Sales (K Units) by Type

Table Different Types Stand-Up Pouches Product Interview Price

Table Global 2013-2018E Stand-Up Pouches Sales (K Units) by Application

Table Different Application Stand-Up Pouches Product Interview Price

Table Amcor Information List

**Table Product A Overview** 

Table Product B Overview

Table 2017 Amcor Stand-Up Pouches Revenue (Million USD), Sales (K Units), Exfactory Price (USD/Unit)

Figure 2017 Amcor Stand-Up Pouches Business Region Distribution

**Table Bemis Information List** 

**Table Product A Overview** 

**Table Product B Overview** 

Table 2017 Bemis Stand-Up Pouches Revenue (Million USD), Sales (K Units), Exfactory Price (USD/Unit)

Figure 2017 Bemis Stand-Up Pouches Business Region Distribution

Table Berry Global Group Information List

Table Product A Overview

Table Product B Overview

Table 2015 Berry Global Group Stand-Up Pouches Revenue (Million USD), Sales (K Units), Ex-factory Price (USD/Unit)

Figure 2017 Berry Global Group Stand-Up Pouches Business Region Distribution

**Table Mondi Information List** 

**Table Product A Overview** 

Table Product B Overview

Table 2017 Mondi Stand-Up Pouches Revenue (Million USD), Sales (K Units), Exfactory Price (USD/Unit)

Figure 2017 Mondi Stand-Up Pouches Business Region Distribution

Table Sealed Air Information List

**Table Product A Overview** 

**Table Product B Overview** 

Table 2017 Sealed Air Stand-Up Pouches Revenue (Million USD), Sales (K Units), Ex-



factory Price (USD/Unit)

Figure 2017 Sealed Air Stand-Up Pouches Business Region Distribution

Table Smurfit Kappa Information List

**Table Product A Overview** 

**Table Product B Overview** 

Table 2017 Smurfit Kappa Stand-Up Pouches Revenue (Million USD), Sales (K Units),

Ex-factory Price (USD/Unit)

Figure 2017 Smurfit Kappa Stand-Up Pouches Business Region Distribution

**Table Coveris Information List** 

Table Product A Overview

**Table Product B Overview** 

Table 2017 Coveris Stand-Up Pouches Revenue (Million USD), Sales (K Units), Ex-

factory Price (USD/Unit)

Figure 2017 Coveris Stand-Up Pouches Business Region Distribution

Table Proampac Information List

**Table Product A Overview** 

Table Product B Overview

Table 2017 Proampac Stand-Up Pouches Revenue (Million USD), Sales (K Units), Ex-

factory Price (USD/Unit)

Figure 2017 Proampac Stand-Up Pouches Business Region Distribution

Table Huhtamaki Information List

**Table Product A Overview** 

**Table Product B Overview** 

Table 2017 Huhtamaki Stand-Up Pouches Revenue (Million USD), Sales (K Units), Ex-

factory Price (USD/Unit)

Figure 2017 Huhtamaki Stand-Up Pouches Business Region Distribution

**Table Sonoco Information List** 

**Table Product A Overview** 

**Table Product B Overview** 

Table 2017 Sonoco Stand-Up Pouches Revenue (Million USD), Sales (K Units), Ex-

factory Price (USD/Unit)

Figure 2017 Sonoco Stand-Up Pouches Business Region Distribution

Table Constantia Flexibles Information List

**Table Winpak Information List** 

Table Gualapack S.P.A. Information List

**Table Printpack Information List** 

Table American Packaging Corporation Information List

Table Bryce Corporation Information List

Table Bischof + Klein Information List



Table Clondalkin Group Information List

Table Interflex Group Information List

Table Swiss Pac Information List

**Table Glenroy Information List** 

Table C-P Flexible Packaging Information List

Table St. Johns Packaging Information List

Table Scholle IPN Information List

Table Shako Flexipack Information List

Figure Global 2018-2025 Stand-Up Pouches Market Size (K Units) and Growth Rate Forecast

Figure Global 2018-2025 Stand-Up Pouches Market Size (Million USD) and Growth Rate Forecast

Figure Global 2018-2025 Stand-Up Pouches Sales Price (USD/Unit) Forecast Figure North America 2018-2025 Stand-Up Pouches Consumption Volume (K Units) and Growth Rate Forecast

Figure China 2018-2025 Stand-Up Pouches Consumption Volume (K Units) and Growth Rate Forecast

Figure Europe 2018-2025 Stand-Up Pouches Consumption Volume (K Units) and Growth Rate Forecast

Figure Southeast Asia 2018-2025 Stand-Up Pouches Consumption Volume (K Units) and Growth Rate Forecast

Figure Japan 2018-2025 Stand-Up Pouches Consumption Volume (K Units) and Growth Rate Forecast

Figure India 2018-2025 Stand-Up Pouches Consumption Volume (K Units) and Growth Rate Forecast

Table Global Sales Volume (K Units) of Stand-Up Pouches by Type 2018-2025 Table Global Consumption Volume (K Units) of Stand-Up Pouches by Application 2018-2025

Table Traders or Distributors with Contact Information of Stand-Up Pouches by Region



#### I would like to order

Product name: Global Stand-Up Pouches Market Professional Survey Report 2018

Product link: https://marketpublishers.com/r/G95162FADE0EN.html

Price: US\$ 3,500.00 (Single User License / Electronic Delivery)

If you want to order Corporate License or Hard Copy, please, contact our Customer

Service:

info@marketpublishers.com

### **Payment**

To pay by Credit Card (Visa, MasterCard, American Express, PayPal), please, click button on product page <a href="https://marketpublishers.com/r/G95162FADE0EN.html">https://marketpublishers.com/r/G95162FADE0EN.html</a>

To pay by Wire Transfer, please, fill in your contact details in the form below:

First name:	
Last name:	
Email:	
Company:	
Address:	
City:	
Zip code:	
Country:	
Tel:	
Fax:	
Your message:	
	**All fields are required
	Custumer signature

Please, note that by ordering from marketpublishers.com you are agreeing to our Terms & Conditions at <a href="https://marketpublishers.com/docs/terms.html">https://marketpublishers.com/docs/terms.html</a>

To place an order via fax simply print this form, fill in the information below and fax the completed form to +44 20 7900 3970