

Global Snowblower Market Research Report 2018

https://marketpublishers.com/r/G10C7321654EN.html

Date: June 2018

Pages: 104

Price: US\$ 2,900.00 (Single User License)

ID: G10C7321654EN

Abstracts

This report studies the global Snowblower market status and forecast, categorizes the global Snowblower market size (value & volume) by manufacturers, type, application, and region.

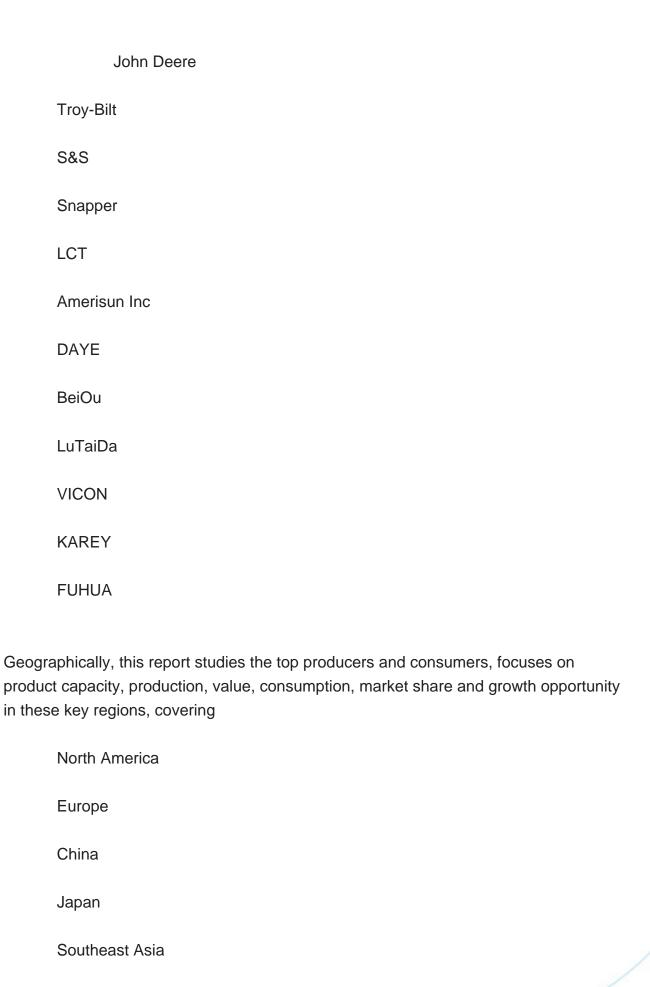
This report focuses on the top manufacturers in North America, Europe, Japan, China, and other regions (India, Southeast Asia, Central & South America, and Middle East & Africa).

The global Snowblower market is valued at million US\$ in 2017 and will reach million US\$ by the end of 2025, growing at a CAGR of during 2018-2025.

The major manufacturers covered in this report

Toro
Ariens
Honda Power Equipment
MTD
Snow Joe
Greenworks
Briggs & Stratton
Husqvarna
MARCEL BOSCHUNG








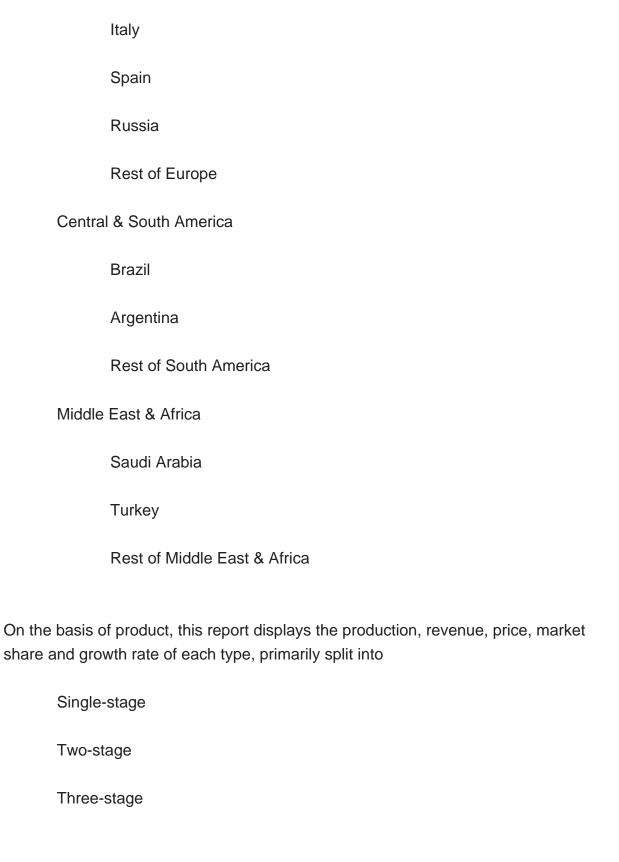
India

We can also provide the customized separate regional or country-level reports, for the following regions:



UK





On the basis of the end users/applications, this report focuses on the status and outlook for major applications/end users, consumption (sales), market share and growth rate for each application, including



Municipal Transportation

Home Use

Commercial Use

The study objectives of this report are:

To analyze and study the global Snowblower capacity, production, value, consumption, status (2013-2017) and forecast (2018-2025);

Focuses on the key Snowblower manufacturers, to study the capacity, production, value, market share and development plans in future.

Focuses on the global key manufacturers, to define, describe and analyze the market competition landscape, SWOT analysis.

To define, describe and forecast the market by type, application and region.

To analyze the global and key regions market potential and advantage, opportunity and challenge, restraints and risks.

To identify significant trends and factors driving or inhibiting the market growth.

To analyze the opportunities in the market for stakeholders by identifying the high growth segments.

To strategically analyze each submarket with respect to individual growth trend and their contribution to the market

To analyze competitive developments such as expansions, agreements, new product launches, and acquisitions in the market

To strategically profile the key players and comprehensively analyze their growth strategies.

In this study, the years considered to estimate the market size of Snowblower are as



follows:

History Year: 2013-2017

Base Year: 2017

Estimated Year: 2018

Forecast Year 2018 to 2025

For the data information by region, company, type and application, 2017 is considered as the base year. Whenever data information was unavailable for the base year, the prior year has been considered.

Key Stakeholders

Snowblower Manufacturers

Snowblower Distributors/Traders/Wholesalers

Snowblower Subcomponent Manufacturers

Industry Association

Downstream Vendors

Available Customizations

With the given market data, QYResearch offers customizations according to the company's specific needs. The following customization options are available for the report:

Regional and country-level analysis of the Snowblower market, by end-use.

Detailed analysis and profiles of additional market players.



Contents

Global Snowblower Market Research Report 2018

1 SNOWBLOWER MARKET OVERVIEW

- 1.1 Product Overview and Scope of Snowblower
- 1.2 Snowblower Segment by Type (Product Category)
- 1.2.1 Global Snowblower Production and CAGR (%) Comparison by Type (Product Category)(2013-2025)
- 1.2.2 Global Snowblower Production Market Share by Type (Product Category) in 2017
 - 1.2.3 Single-stage
 - 1.2.4 Two-stage
 - 1.2.5 Three-stage
- 1.3 Global Snowblower Segment by Application
 - 1.3.1 Snowblower Consumption (Sales) Comparison by Application (2013-2025)
 - 1.3.2 Municipal Transportation
 - 1.3.3 Home Use
 - 1.3.4 Commercial Use
- 1.4 Global Snowblower Market by Region (2013-2025)
- 1.4.1 Global Snowblower Market Size (Value) and CAGR (%) Comparison by Region (2013-2025)
 - 1.4.2 North America Status and Prospect (2013-2025)
 - 1.4.3 Europe Status and Prospect (2013-2025)
 - 1.4.4 China Status and Prospect (2013-2025)
 - 1.4.5 Japan Status and Prospect (2013-2025)
 - 1.4.6 Southeast Asia Status and Prospect (2013-2025)
 - 1.4.7 India Status and Prospect (2013-2025)
- 1.5 Global Market Size (Value) of Snowblower (2013-2025)
 - 1.5.1 Global Snowblower Revenue Status and Outlook (2013-2025)
 - 1.5.2 Global Snowblower Capacity, Production Status and Outlook (2013-2025)

2 GLOBAL SNOWBLOWER MARKET COMPETITION BY MANUFACTURERS

- 2.1 Global Snowblower Capacity, Production and Share by Manufacturers (2013-2018)
 - 2.1.1 Global Snowblower Capacity and Share by Manufacturers (2013-2018)
 - 2.1.2 Global Snowblower Production and Share by Manufacturers (2013-2018)
- 2.2 Global Snowblower Revenue and Share by Manufacturers (2013-2018)



- 2.3 Global Snowblower Average Price by Manufacturers (2013-2018)
- 2.4 Manufacturers Snowblower Manufacturing Base Distribution, Sales Area and Product Type
- 2.5 Snowblower Market Competitive Situation and Trends
 - 2.5.1 Snowblower Market Concentration Rate
 - 2.5.2 Snowblower Market Share of Top 3 and Top 5 Manufacturers
 - 2.5.3 Mergers & Acquisitions, Expansion

3 GLOBAL SNOWBLOWER CAPACITY, PRODUCTION, REVENUE (VALUE) BY REGION (2013-2018)

- 3.1 Global Snowblower Capacity and Market Share by Region (2013-2018)
- 3.2 Global Snowblower Production and Market Share by Region (2013-2018)
- 3.3 Global Snowblower Revenue (Value) and Market Share by Region (2013-2018)
- 3.4 Global Snowblower Capacity, Production, Revenue, Price and Gross Margin (2013-2018)
- 3.5 North America Snowblower Capacity, Production, Revenue, Price and Gross Margin (2013-2018)
- 3.6 Europe Snowblower Capacity, Production, Revenue, Price and Gross Margin (2013-2018)
- 3.7 China Snowblower Capacity, Production, Revenue, Price and Gross Margin (2013-2018)
- 3.8 Japan Snowblower Capacity, Production, Revenue, Price and Gross Margin (2013-2018)
- 3.9 Southeast Asia Snowblower Capacity, Production, Revenue, Price and Gross Margin (2013-2018)
- 3.10 India Snowblower Capacity, Production, Revenue, Price and Gross Margin (2013-2018)

4 GLOBAL SNOWBLOWER SUPPLY (PRODUCTION), CONSUMPTION, EXPORT, IMPORT BY REGION (2013-2018)

- 4.1 Global Snowblower Consumption by Region (2013-2018)
- 4.2 North America Snowblower Production, Consumption, Export, Import (2013-2018)
- 4.3 Europe Snowblower Production, Consumption, Export, Import (2013-2018)
- 4.4 China Snowblower Production, Consumption, Export, Import (2013-2018)
- 4.5 Japan Snowblower Production, Consumption, Export, Import (2013-2018)
- 4.6 Southeast Asia Snowblower Production, Consumption, Export, Import (2013-2018)
- 4.7 India Snowblower Production, Consumption, Export, Import (2013-2018)



5 GLOBAL SNOWBLOWER PRODUCTION, REVENUE (VALUE), PRICE TREND BY TYPE

- 5.1 Global Snowblower Production and Market Share by Type (2013-2018)
- 5.2 Global Snowblower Revenue and Market Share by Type (2013-2018)
- 5.3 Global Snowblower Price by Type (2013-2018)
- 5.4 Global Snowblower Production Growth by Type (2013-2018)

6 GLOBAL SNOWBLOWER MARKET ANALYSIS BY APPLICATION

- 6.1 Global Snowblower Consumption and Market Share by Application (2013-2018)
- 6.2 Global Snowblower Consumption Growth Rate by Application (2013-2018)
- 6.3 Market Drivers and Opportunities
 - 6.3.1 Potential Applications
 - 6.3.2 Emerging Markets/Countries

7 GLOBAL SNOWBLOWER MANUFACTURERS PROFILES/ANALYSIS

7.1 Toro

- 7.1.1 Company Basic Information, Manufacturing Base, Sales Area and Its Competitors
 - 7.1.2 Snowblower Product Category, Application and Specification
 - 7.1.2.1 Product A
 - 7.1.2.2 Product B
- 7.1.3 Toro Snowblower Capacity, Production, Revenue, Price and Gross Margin (2013-2018)
 - 7.1.4 Main Business/Business Overview
- 7.2 Ariens
- 7.2.1 Company Basic Information, Manufacturing Base, Sales Area and Its Competitors
 - 7.2.2 Snowblower Product Category, Application and Specification
 - 7.2.2.1 Product A
 - 7.2.2.2 Product B
- 7.2.3 Ariens Snowblower Capacity, Production, Revenue, Price and Gross Margin (2013-2018)
 - 7.2.4 Main Business/Business Overview
- 7.3 Honda Power Equipment
 - 7.3.1 Company Basic Information, Manufacturing Base, Sales Area and Its



Competitors

- 7.3.2 Snowblower Product Category, Application and Specification
 - 7.3.2.1 Product A
 - 7.3.2.2 Product B
- 7.3.3 Honda Power Equipment Snowblower Capacity, Production, Revenue, Price and Gross Margin (2013-2018)
 - 7.3.4 Main Business/Business Overview

7.4 MTD

- 7.4.1 Company Basic Information, Manufacturing Base, Sales Area and Its Competitors
 - 7.4.2 Snowblower Product Category, Application and Specification
 - 7.4.2.1 Product A
 - 7.4.2.2 Product B
- 7.4.3 MTD Snowblower Capacity, Production, Revenue, Price and Gross Margin (2013-2018)
- 7.4.4 Main Business/Business Overview
- 7.5 Snow Joe
- 7.5.1 Company Basic Information, Manufacturing Base, Sales Area and Its Competitors
 - 7.5.2 Snowblower Product Category, Application and Specification
 - 7.5.2.1 Product A
 - 7.5.2.2 Product B
- 7.5.3 Snow Joe Snowblower Capacity, Production, Revenue, Price and Gross Margin (2015-2018)
 - 7.5.4 Main Business/Business Overview
- 7.6 Greenworks
- 7.6.1 Company Basic Information, Manufacturing Base, Sales Area and Its Competitors
 - 7.6.2 Snowblower Product Category, Application and Specification
 - 7.6.2.1 Product A
 - 7.6.2.2 Product B
- 7.6.3 Greenworks Snowblower Capacity, Production, Revenue, Price and Gross Margin (2013-2018)
 - 7.6.4 Main Business/Business Overview
- 7.7 Briggs & Stratton
- 7.7.1 Company Basic Information, Manufacturing Base, Sales Area and Its Competitors
 - 7.7.2 Snowblower Product Category, Application and Specification
 - 7.7.2.1 Product A



7.7.2.2 Product B

- 7.7.3 Briggs & Stratton Snowblower Capacity, Production, Revenue, Price and Gross Margin (2013-2018)
 - 7.7.4 Main Business/Business Overview
- 7.8 Husqvarna
- 7.8.1 Company Basic Information, Manufacturing Base, Sales Area and Its Competitors
 - 7.8.2 Snowblower Product Category, Application and Specification
 - 7.8.2.1 Product A
 - 7.8.2.2 Product B
- 7.8.3 Husqvarna Snowblower Capacity, Production, Revenue, Price and Gross Margin (2013-2018)
 - 7.8.4 Main Business/Business Overview
- 7.9 MARCEL BOSCHUNG
- 7.9.1 Company Basic Information, Manufacturing Base, Sales Area and Its Competitors
 - 7.9.2 Snowblower Product Category, Application and Specification
 - 7.9.2.1 Product A
 - 7.9.2.2 Product B
- 7.9.3 MARCEL BOSCHUNG Snowblower Capacity, Production, Revenue, Price and Gross Margin (2013-2018)
 - 7.9.4 Main Business/Business Overview
- 7.8 John Deere
- 7.10.1 Company Basic Information, Manufacturing Base, Sales Area and Its Competitors
 - 7.10.2 Snowblower Product Category, Application and Specification
 - 7.10.2.1 Product A
 - 7.10.2.2 Product B
- 7.10.3 John Deere Snowblower Capacity, Production, Revenue, Price and Gross Margin (2013-2018)
 - 7.10.4 Main Business/Business Overview
- 7.11 Troy-Bilt
- 7.12 S&S
- 7.13 Snapper
- 7.14 LCT
- 7.15 Amerisun Inc
- 7.16 DAYE
- 7.17 BeiOu
- 7.18 LuTaiDa



7.19 VICON

7.20 KAREY

7.21 FUHUA

8 SNOWBLOWER MANUFACTURING COST ANALYSIS

- 8.1 Snowblower Key Raw Materials Analysis
 - 8.1.1 Key Raw Materials
 - 8.1.2 Price Trend of Key Raw Materials
 - 8.1.3 Key Suppliers of Raw Materials
 - 8.1.4 Market Concentration Rate of Raw Materials
- 8.2 Proportion of Manufacturing Cost Structure
 - 8.2.1 Raw Materials
 - 8.2.2 Labor Cost
 - 8.2.3 Manufacturing Expenses
- 8.3 Manufacturing Process Analysis of Snowblower

9 INDUSTRIAL CHAIN, SOURCING STRATEGY AND DOWNSTREAM BUYERS

- 9.1 Snowblower Industrial Chain Analysis
- 9.2 Upstream Raw Materials Sourcing
- 9.3 Raw Materials Sources of Snowblower Major Manufacturers in 2017
- 9.4 Downstream Buyers

10 MARKETING STRATEGY ANALYSIS, DISTRIBUTORS/TRADERS

- 10.1 Marketing Channel
 - 10.1.1 Direct Marketing
 - 10.1.2 Indirect Marketing
 - 10.1.3 Marketing Channel Development Trend
- 10.2 Market Positioning
 - 10.2.1 Pricing Strategy
 - 10.2.2 Brand Strategy
 - 10.2.3 Target Client
- 10.3 Distributors/Traders List

11 MARKET EFFECT FACTORS ANALYSIS

11.1 Technology Progress/Risk



- 11.1.1 Substitutes Threat
- 11.1.2 Technology Progress in Related Industry
- 11.2 Consumer Needs/Customer Preference Change
- 11.3 Economic/Political Environmental Change

12 GLOBAL SNOWBLOWER MARKET FORECAST (2018-2025)

- 12.1 Global Snowblower Capacity, Production, Revenue Forecast (2018-2025)
- 12.1.1 Global Snowblower Capacity, Production and Growth Rate Forecast (2018-2025)
 - 12.1.2 Global Snowblower Revenue and Growth Rate Forecast (2018-2025)
 - 12.1.3 Global Snowblower Price and Trend Forecast (2018-2025)
- 12.2 Global Snowblower Production, Consumption, Import and Export Forecast by Region (2018-2025)
- 12.2.1 North America Snowblower Production, Revenue, Consumption, Export and Import Forecast (2018-2025)
- 12.2.2 Europe Snowblower Production, Revenue, Consumption, Export and Import Forecast (2018-2025)
- 12.2.3 China Snowblower Production, Revenue, Consumption, Export and Import Forecast (2018-2025)
- 12.2.4 Japan Snowblower Production, Revenue, Consumption, Export and Import Forecast (2018-2025)
- 12.2.5 Southeast Asia Snowblower Production, Revenue, Consumption, Export and Import Forecast (2018-2025)
- 12.2.6 India Snowblower Production, Revenue, Consumption, Export and Import Forecast (2018-2025)
- 12.3 Global Snowblower Production, Revenue and Price Forecast by Type (2018-2025)
- 12.4 Global Snowblower Consumption Forecast by Application (2018-2025)

13 RESEARCH FINDINGS AND CONCLUSION

14 APPENDIX

- 14.1 Methodology/Research Approach
 - 14.1.1 Research Programs/Design
 - 14.1.2 Market Size Estimation
 - 14.1.3 Market Breakdown and Data Triangulation
- 14.2 Data Source
- 14.2.1 Secondary Sources



14.2.2 Primary Sources14.3 Disclaimer

The report requires updating with new data and is sent in 2-3 business days after order is placed.



List Of Tables

LIST OF TABLES AND FIGURES

Figure Picture of Snowblower

Figure Global Snowblower Production () and CAGR (%) Comparison by Types (Product Category) (2013-2025)

Figure Global Snowblower Production Market Share by Types (Product Category) in 2017

Figure Product Picture of Single-stage

Table Major Manufacturers of Single-stage

Figure Product Picture of Two-stage

Table Major Manufacturers of Two-stage

Figure Product Picture of Three-stage

Table Major Manufacturers of Three-stage

Figure Global Snowblower Consumption (K Units) by Applications (2013-2025)

Figure Global Snowblower Consumption Market Share by Applications in 2017

Figure Municipal Transportation Examples

Table Key Downstream Customer in Municipal Transportation

Figure Home Use Examples

Table Key Downstream Customer in Home Use

Figure Commercial Use Examples

Table Key Downstream Customer in Commercial Use

Figure Global Snowblower Market Size (Million USD), Comparison (K Units) and CAGR (%) by Regions (2013-2025)

Figure North America Snowblower Revenue (Million USD) and Growth Rate (2013-2025)

Figure Europe Snowblower Revenue (Million USD) and Growth Rate (2013-2025)

Figure China Snowblower Revenue (Million USD) and Growth Rate (2013-2025)

Figure Japan Snowblower Revenue (Million USD) and Growth Rate (2013-2025)

Figure Southeast Asia Snowblower Revenue (Million USD) and Growth Rate (2013-2025)

Figure India Snowblower Revenue (Million USD) and Growth Rate (2013-2025)

Figure Global Snowblower Revenue (Million USD) Status and Outlook (2013-2025)

Figure Global Snowblower Capacity, Production (K Units) Status and Outlook (2013-2025)

Figure Global Snowblower Major Players Product Capacity (K Units) (2013-2018)

Table Global Snowblower Capacity (K Units) of Key Manufacturers (2013-2018)

Table Global Snowblower Capacity Market Share of Key Manufacturers (2013-2018)



Figure Global Snowblower Capacity (K Units) of Key Manufacturers in 2017

Figure Global Snowblower Capacity (K Units) of Key Manufacturers in 2018

Figure Global Snowblower Major Players Product Production (K Units) (2013-2018)

Table Global Snowblower Production (K Units) of Key Manufacturers (2013-2018)

Table Global Snowblower Production Share by Manufacturers (2013-2018)

Figure 2017 Snowblower Production Share by Manufacturers

Figure 2017 Snowblower Production Share by Manufacturers

Figure Global Snowblower Major Players Product Revenue (Million USD) (2013-2018)

Table Global Snowblower Revenue (Million USD) by Manufacturers (2013-2018)

Table Global Snowblower Revenue Share by Manufacturers (2013-2018)

Table 2017 Global Snowblower Revenue Share by Manufacturers

Table 2018 Global Snowblower Revenue Share by Manufacturers

Table Global Market Snowblower Average Price (USD/Unit) of Key Manufacturers (2013-2018)

Figure Global Market Snowblower Average Price (USD/Unit) of Key Manufacturers in 2017

Table Manufacturers Snowblower Manufacturing Base Distribution and Sales Area

Table Manufacturers Snowblower Product Category

Figure Snowblower Market Share of Top 3 Manufacturers

Figure Snowblower Market Share of Top 5 Manufacturers

Table Global Snowblower Capacity (K Units) by Region (2013-2018)

Figure Global Snowblower Capacity Market Share by Region (2013-2018)

Figure Global Snowblower Capacity Market Share by Region (2013-2018)

Figure 2017 Global Snowblower Capacity Market Share by Region

Table Global Snowblower Production by Region (2013-2018)

Figure Global Snowblower Production (K Units) by Region (2013-2018)

Figure Global Snowblower Production Market Share by Region (2013-2018)

Figure 2017 Global Snowblower Production Market Share by Region

Table Global Snowblower Revenue (Million USD) by Region (2013-2018)

Table Global Snowblower Revenue Market Share by Region (2013-2018)

Figure Global Snowblower Revenue Market Share by Region (2013-2018)

Table 2017 Global Snowblower Revenue Market Share by Region

Figure Global Snowblower Capacity, Production (K Units) and Growth Rate (2013-2018)

Table Global Snowblower Capacity, Production (K Units), Revenue (Million USD), Price (USD/Unit) and Gross Margin (2013-2018)

Table North America Snowblower Capacity, Production (K Units), Revenue (Million USD), Price (USD/Unit) and Gross Margin (2013-2018)

Table Europe Snowblower Capacity, Production (K Units), Revenue (Million USD), Price (USD/Unit) and Gross Margin (2013-2018)



Table China Snowblower Capacity, Production (K Units), Revenue (Million USD), Price (USD/Unit) and Gross Margin (2013-2018)

Table Japan Snowblower Capacity, Production (K Units), Revenue (Million USD), Price (USD/Unit) and Gross Margin (2013-2018)

Table Southeast Asia Snowblower Capacity, Production (K Units), Revenue (Million USD), Price (USD/Unit) and Gross Margin (2013-2018)

Table India Snowblower Capacity, Production (K Units), Revenue (Million USD), Price (USD/Unit) and Gross Margin (2013-2018)

Table Global Snowblower Consumption (K Units) Market by Region (2013-2018)

Table Global Snowblower Consumption Market Share by Region (2013-2018)

Figure Global Snowblower Consumption Market Share by Region (2013-2018)

Figure 2017 Global Snowblower Consumption (K Units) Market Share by Region

Table North America Snowblower Production, Consumption, Import & Export (K Units) (2013-2018)

Table Europe Snowblower Production, Consumption, Import & Export (K Units) (2013-2018)

Table China Snowblower Production, Consumption, Import & Export (K Units) (2013-2018)

Table Japan Snowblower Production, Consumption, Import & Export (K Units) (2013-2018)

Table Southeast Asia Snowblower Production, Consumption, Import & Export (K Units) (2013-2018)

Table India Snowblower Production, Consumption, Import & Export (K Units) (2013-2018)

Table Global Snowblower Production (K Units) by Type (2013-2018)

Table Global Snowblower Production Share by Type (2013-2018)

Figure Production Market Share of Snowblower by Type (2013-2018)

Figure 2017 Production Market Share of Snowblower by Type

Table Global Snowblower Revenue (Million USD) by Type (2013-2018)

Table Global Snowblower Revenue Share by Type (2013-2018)

Figure Production Revenue Share of Snowblower by Type (2013-2018)

Figure 2017 Revenue Market Share of Snowblower by Type

Table Global Snowblower Price (USD/Unit) by Type (2013-2018)

Figure Global Snowblower Production Growth by Type (2013-2018)

Table Global Snowblower Consumption (K Units) by Application (2013-2018)

Table Global Snowblower Consumption Market Share by Application (2013-2018)

Figure Global Snowblower Consumption Market Share by Applications (2013-2018)

Figure Global Snowblower Consumption Market Share by Application in 2017

Table Global Snowblower Consumption Growth Rate by Application (2013-2018)



Figure Global Snowblower Consumption Growth Rate by Application (2013-2018)

Table Toro Basic Information, Manufacturing Base, Sales Area and Its Competitors

Table Toro Snowblower Capacity, Production (K Units), Revenue (Million USD), Price (USD/Unit) and Gross Margin (2013-2018)

Figure Toro Snowblower Production Growth Rate (2013-2018)

Figure Toro Snowblower Production Market Share (2013-2018)

Figure Toro Snowblower Revenue Market Share (2013-2018)

Table Ariens Basic Information, Manufacturing Base, Sales Area and Its Competitors Table Ariens Snowblower Capacity, Production (K Units), Revenue (Million USD), Price (USD/Unit) and Gross Margin (2013-2018)

Figure Ariens Snowblower Production Growth Rate (2013-2018)

Figure Ariens Snowblower Production Market Share (2013-2018)

Figure Ariens Snowblower Revenue Market Share (2013-2018)

Table Honda Power Equipment Basic Information, Manufacturing Base, Sales Area and Its Competitors

Table Honda Power Equipment Snowblower Capacity, Production (K Units), Revenue (Million USD), Price (USD/Unit) and Gross Margin (2013-2018)

Figure Honda Power Equipment Snowblower Production Growth Rate (2013-2018)

Figure Honda Power Equipment Snowblower Production Market Share (2013-2018)

Figure Honda Power Equipment Snowblower Revenue Market Share (2013-2018)

Table MTD Basic Information, Manufacturing Base, Sales Area and Its Competitors

Table MTD Snowblower Capacity, Production (K Units), Revenue (Million USD), Price (USD/Unit) and Gross Margin (2013-2018)

Figure MTD Snowblower Production Growth Rate (2013-2018)

Figure MTD Snowblower Production Market Share (2013-2018)

Figure MTD Snowblower Revenue Market Share (2013-2018)

Table Snow Joe Basic Information, Manufacturing Base, Sales Area and Its Competitors

Table Snow Joe Snowblower Capacity, Production (K Units), Revenue (Million USD),

Price (USD/Unit) and Gross Margin (2013-2018)

Figure Snow Joe Snowblower Production Growth Rate (2013-2018)

Figure Snow Joe Snowblower Production Market Share (2013-2018)

Figure Snow Joe Snowblower Revenue Market Share (2013-2018)

Table Greenworks Basic Information, Manufacturing Base, Sales Area and Its Competitors

Table Greenworks Snowblower Capacity, Production (K Units), Revenue (Million USD),

Price (USD/Unit) and Gross Margin (2013-2018)

Figure Greenworks Snowblower Production Growth Rate (2013-2018)

Figure Greenworks Snowblower Production Market Share (2013-2018)



Figure Greenworks Snowblower Revenue Market Share (2013-2018)

Table Briggs & Stratton Basic Information, Manufacturing Base, Sales Area and Its Competitors

Table Briggs & Stratton Snowblower Capacity, Production (K Units), Revenue (Million USD), Price (USD/Unit) and Gross Margin (2013-2018)

Figure Briggs & Stratton Snowblower Production Growth Rate (2013-2018)

Figure Briggs & Stratton Snowblower Production Market Share (2013-2018)

Figure Briggs & Stratton Snowblower Revenue Market Share (2013-2018)

Table Husqvarna Basic Information, Manufacturing Base, Sales Area and Its Competitors

Table Husqvarna Snowblower Capacity, Production (K Units), Revenue (Million USD),

Price (USD/Unit) and Gross Margin (2013-2018)

Figure Husqvarna Snowblower Production Growth Rate (2013-2018)

Figure Husqvarna Snowblower Production Market Share (2013-2018)

Figure Husqvarna Snowblower Revenue Market Share (2013-2018)

Table MARCEL BOSCHUNG Basic Information, Manufacturing Base, Sales Area and Its Competitors

Table MARCEL BOSCHUNG Snowblower Capacity, Production (K Units), Revenue (Million USD), Price (USD/Unit) and Gross Margin (2013-2018)

Figure MARCEL BOSCHUNG Snowblower Production Growth Rate (2013-2018)

Figure MARCEL BOSCHUNG Snowblower Production Market Share (2013-2018)

Figure MARCEL BOSCHUNG Snowblower Revenue Market Share (2013-2018)

Table John Deere Basic Information, Manufacturing Base, Sales Area and Its Competitors

Table John Deere Snowblower Capacity, Production (K Units), Revenue (Million USD),

Price (USD/Unit) and Gross Margin (2013-2018)

Figure John Deere Snowblower Production Growth Rate (2013-2018)

Figure John Deere Snowblower Production Market Share (2013-2018)

Figure John Deere Snowblower Revenue Market Share (2013-2018)

Table Production Base and Market Concentration Rate of Raw Material

Figure Price Trend of Key Raw Materials

Table Key Suppliers of Raw Materials

Figure Manufacturing Cost Structure of Snowblower

Figure Manufacturing Process Analysis of Snowblower

Figure Snowblower Industrial Chain Analysis

Table Raw Materials Sources of Snowblower Major Manufacturers in 2017

Table Major Buyers of Snowblower

Table Distributors/Traders List

Figure Global Snowblower Capacity, Production (K Units) and Growth Rate Forecast



(2018-2025)

Figure Global Snowblower Revenue (Million USD) and Growth Rate Forecast (2018-2025)

Figure Global Snowblower Price (Million USD) and Trend Forecast (2018-2025)

Table Global Snowblower Production (K Units) Forecast by Region (2018-2025)

Figure Global Snowblower Production Market Share Forecast by Region (2018-2025)

Table Global Snowblower Consumption (K Units) Forecast by Region (2018-2025)

Figure Global Snowblower Consumption Market Share Forecast by Region (2018-2025)

Figure North America Snowblower Production (K Units) and Growth Rate Forecast (2018-2025)

Figure North America Snowblower Revenue (Million USD) and Growth Rate Forecast (2018-2025)

Table North America Snowblower Production, Consumption, Export and Import (K Units) Forecast (2018-2025)

Figure Europe Snowblower Production (K Units) and Growth Rate Forecast (2018-2025)

Figure Europe Snowblower Revenue (Million USD) and Growth Rate Forecast (2018-2025)

Table Europe Snowblower Production, Consumption, Export and Import (K Units) Forecast (2018-2025)

Figure China Snowblower Production (K Units) and Growth Rate Forecast (2018-2025) Figure China Snowblower Revenue (Million USD) and Growth Rate Forecast (2018-2025)

Table China Snowblower Production, Consumption, Export and Import (K Units) Forecast (2018-2025)

Figure Japan Snowblower Production (K Units) and Growth Rate Forecast (2018-2025) Figure Japan Snowblower Revenue (Million USD) and Growth Rate Forecast (2018-2025)

Table Japan Snowblower Production, Consumption, Export and Import (K Units) Forecast (2018-2025)

Figure Southeast Asia Snowblower Production (K Units) and Growth Rate Forecast (2018-2025)

Figure Southeast Asia Snowblower Revenue (Million USD) and Growth Rate Forecast (2018-2025)

Table Southeast Asia Snowblower Production, Consumption, Export and Import (K Units) Forecast (2018-2025)

Figure India Snowblower Production (K Units) and Growth Rate Forecast (2018-2025) Figure India Snowblower Revenue (Million USD) and Growth Rate Forecast (2018-2025)



Table India Snowblower Production, Consumption, Export and Import (K Units) Forecast (2018-2025)

Table Global Snowblower Production (K Units) Forecast by Type (2018-2025)

Figure Global Snowblower Production (K Units) Forecast by Type (2018-2025)

Table Global Snowblower Revenue (Million USD) Forecast by Type (2018-2025)

Figure Global Snowblower Revenue Market Share Forecast by Type (2018-2025)

Table Global Snowblower Price Forecast by Type (2018-2025)

Table Global Snowblower Consumption (K Units) Forecast by Application (2018-2025)

Figure Global Snowblower Consumption (K Units) Forecast by Application (2018-2025)

Table Research Programs/Design for This Report

Figure Bottom-up and Top-down Approaches for This Report

Figure Data Triangulation

Table Key Data Information from Secondary Sources

Table Key Data Information from Primary Source



I would like to order

Product name: Global Snowblower Market Research Report 2018

Product link: https://marketpublishers.com/r/G10C7321654EN.html

Price: US\$ 2,900.00 (Single User License / Electronic Delivery)

If you want to order Corporate License or Hard Copy, please, contact our Customer

Service:

info@marketpublishers.com

Payment

To pay by Credit Card (Visa, MasterCard, American Express, PayPal), please, click button on product page https://marketpublishers.com/r/G10C7321654EN.html

To pay by Wire Transfer, please, fill in your contact details in the form below:

First name:	
Last name:	
Email:	
Company:	
Address:	
City:	
Zip code:	
Country:	
Tel:	
Fax:	
Your message:	
	**All fields are required
	Custumer signature

Please, note that by ordering from marketpublishers.com you are agreeing to our Terms & Conditions at https://marketpublishers.com/docs/terms.html

To place an order via fax simply print this form, fill in the information below and fax the completed form to +44 20 7900 3970