

Global Smart Elevator Automation System Market Research Report 2018

https://marketpublishers.com/r/GC18C15652AEN.html

Date: June 2018

Pages: 92

Price: US\$ 2,900.00 (Single User License)

ID: GC18C15652AEN

Abstracts

This report studies the global Smart Elevator Automation System market status and forecast, categorizes the global Smart Elevator Automation System market size (value & volume) by manufacturers, type, application, and region.

This report focuses on the top manufacturers in North America, Europe, Japan, China, and other regions (India, Southeast Asia, Central & South America, and Middle East & Africa).

The global Smart Elevator Automation System market is valued at million US\$ in 2017 and will reach million US\$ by the end of 2025, growing at a CAGR of during 2018-2025. The major manufacturers covered in this report

Fujitec Co.Ltd.

Mitsubishi Electric Corporation

Hitachi Ltd.

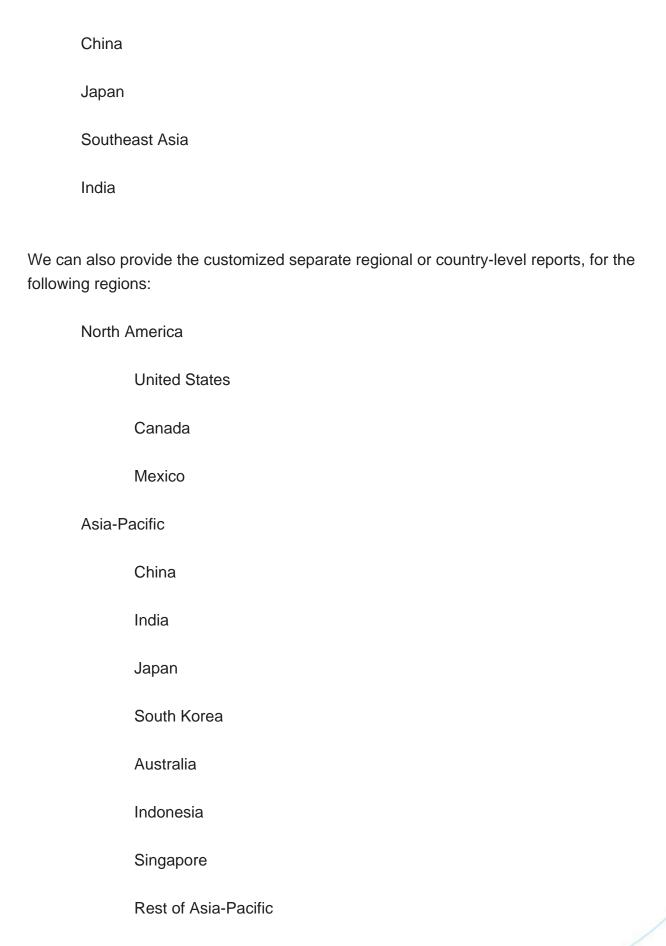
Kone Corporation

Geographically, this report studies the top producers and consumers, focuses on product capacity, production, value, consumption, market share and growth opportunity in these key regions, covering

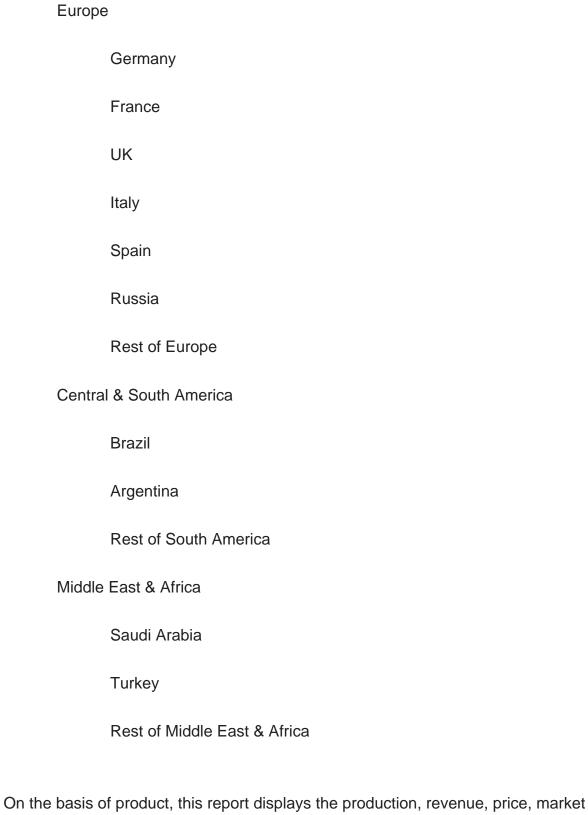
North America

Europe







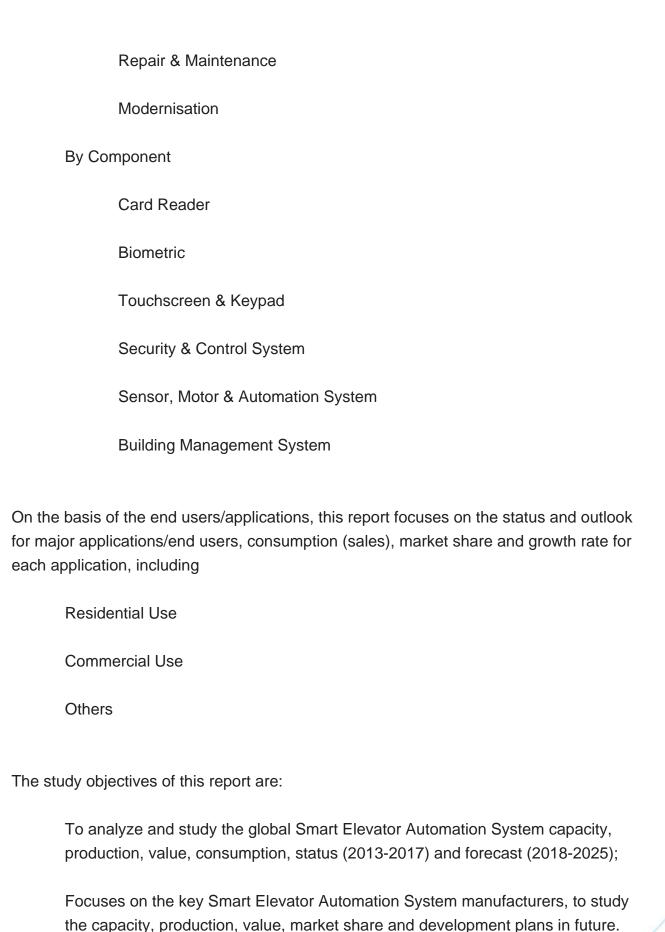


On the basis of product, this report displays the production, revenue, price, market share and growth rate of each type, primarily split into

By Service

Installation







Focuses on the global key manufacturers, to define, describe and analyze the market competition landscape, SWOT analysis.

To define, describe and forecast the market by type, application and region.

To analyze the global and key regions market potential and advantage, opportunity and challenge, restraints and risks.

To identify significant trends and factors driving or inhibiting the market growth.

To analyze the opportunities in the market for stakeholders by identifying the high growth segments.

To strategically analyze each submarket with respect to individual growth trend and their contribution to the market

To analyze competitive developments such as expansions, agreements, new product launches, and acquisitions in the market

To strategically profile the key players and comprehensively analyze their growth strategies.

In this study, the years considered to estimate the market size of Smart Elevator Automation System are as follows:

History Year: 2013-2017

Base Year: 2017

Estimated Year: 2018

Forecast Year 2018 to 2025

For the data information by region, company, type and application, 2017 is considered as the base year. Whenever data information was unavailable for the base year, the prior year has been considered.

Key Stakeholders



Smart Elevator Automation System Manufacturers
Smart Elevator Automation System Distributors/Traders/Wholesalers
Smart Elevator Automation System Subcomponent Manufacturers
Industry Association

Downstream Vendors

Available Customizations

With the given market data, QYResearch offers customizations according to the company's specific needs. The following customization options are available for the report:

Regional and country-level analysis of the Smart Elevator Automation System market, by end-use.

Detailed analysis and profiles of additional market players.



Contents

Global Smart Elevator Automation System Market Research Report 2018

1 SMART ELEVATOR AUTOMATION SYSTEM MARKET OVERVIEW

- 1.1 Product Overview and Scope of Smart Elevator Automation System
- 1.2 Smart Elevator Automation System Segment by Type (Product Category)
- 1.2.1 Global Smart Elevator Automation System Production and CAGR (%)

Comparison by Type (Product Category)(2013-2025)

- 1.2.2 Global Smart Elevator Automation System Production Market Share by Type (Product Category) in 2017
 - 1.2.3 Installation
 - 1.2.4 Repair & Maintenance
 - 1.2.5 Modernisation
- 1.3 Smart Elevator Automation System Segment By Component
 - 1.3.1 Card Reader
 - 1.3.2 Biometric
 - 1.3.3 Touchscreen & Keypad
 - 1.3.4 Security & Control System
 - 1.3.5 Sensor, Motor & Automation System
 - 1.3.6 Building Management System
 - 1.2.5.1
- 1.4 Global Smart Elevator Automation System Segment by Application
- 1.4.1 Smart Elevator Automation System Consumption (Sales) Comparison by Application (2013-2025)
 - 1.4.2 Residential Use
 - 1.4.3 Commercial Use
 - 1.4.4 Others
- 1.5 Global Smart Elevator Automation System Market by Region (2013-2025)
- 1.5.1 Global Smart Elevator Automation System Market Size (Value) and CAGR (%) Comparison by Region (2013-2025)
 - 1.5.2 North America Status and Prospect (2013-2025)
 - 1.5.3 Europe Status and Prospect (2013-2025)
 - 1.5.4 China Status and Prospect (2013-2025)
 - 1.5.5 Japan Status and Prospect (2013-2025)
 - 1.5.6 Southeast Asia Status and Prospect (2013-2025)
- 1.5.7 India Status and Prospect (2013-2025)
- 1.6 Global Market Size (Value) of Smart Elevator Automation System (2013-2025)



- 1.6.1 Global Smart Elevator Automation System Revenue Status and Outlook (2013-2025)
- 1.6.2 Global Smart Elevator Automation System Capacity, Production Status and Outlook (2013-2025)

2 GLOBAL SMART ELEVATOR AUTOMATION SYSTEM MARKET COMPETITION BY MANUFACTURERS

- 2.1 Global Smart Elevator Automation System Capacity, Production and Share by Manufacturers (2013-2018)
- 2.1.1 Global Smart Elevator Automation System Capacity and Share by Manufacturers (2013-2018)
- 2.1.2 Global Smart Elevator Automation System Production and Share by Manufacturers (2013-2018)
- 2.2 Global Smart Elevator Automation System Revenue and Share by Manufacturers (2013-2018)
- 2.3 Global Smart Elevator Automation System Average Price by Manufacturers (2013-2018)
- 2.4 Manufacturers Smart Elevator Automation System Manufacturing Base Distribution, Sales Area and Product Type
- 2.5 Smart Elevator Automation System Market Competitive Situation and Trends
 - 2.5.1 Smart Elevator Automation System Market Concentration Rate
- 2.5.2 Smart Elevator Automation System Market Share of Top 3 and Top 5 Manufacturers
 - 2.5.3 Mergers & Acquisitions, Expansion

3 GLOBAL SMART ELEVATOR AUTOMATION SYSTEM CAPACITY, PRODUCTION, REVENUE (VALUE) BY REGION (2013-2018)

- 3.1 Global Smart Elevator Automation System Capacity and Market Share by Region (2013-2018)
- 3.2 Global Smart Elevator Automation System Production and Market Share by Region (2013-2018)
- 3.3 Global Smart Elevator Automation System Revenue (Value) and Market Share by Region (2013-2018)
- 3.4 Global Smart Elevator Automation System Capacity, Production, Revenue, Price and Gross Margin (2013-2018)
- 3.5 North America Smart Elevator Automation System Capacity, Production, Revenue, Price and Gross Margin (2013-2018)



- 3.6 Europe Smart Elevator Automation System Capacity, Production, Revenue, Price and Gross Margin (2013-2018)
- 3.7 China Smart Elevator Automation System Capacity, Production, Revenue, Price and Gross Margin (2013-2018)
- 3.8 Japan Smart Elevator Automation System Capacity, Production, Revenue, Price and Gross Margin (2013-2018)
- 3.9 Southeast Asia Smart Elevator Automation System Capacity, Production, Revenue, Price and Gross Margin (2013-2018)
- 3.10 India Smart Elevator Automation System Capacity, Production, Revenue, Price and Gross Margin (2013-2018)

4 GLOBAL SMART ELEVATOR AUTOMATION SYSTEM SUPPLY (PRODUCTION), CONSUMPTION, EXPORT, IMPORT BY REGION (2013-2018)

- 4.1 Global Smart Elevator Automation System Consumption by Region (2013-2018)
- 4.2 North America Smart Elevator Automation System Production, Consumption, Export, Import (2013-2018)
- 4.3 Europe Smart Elevator Automation System Production, Consumption, Export, Import (2013-2018)
- 4.4 China Smart Elevator Automation System Production, Consumption, Export, Import (2013-2018)
- 4.5 Japan Smart Elevator Automation System Production, Consumption, Export, Import (2013-2018)
- 4.6 Southeast Asia Smart Elevator Automation System Production, Consumption, Export, Import (2013-2018)
- 4.7 India Smart Elevator Automation System Production, Consumption, Export, Import (2013-2018)

5 GLOBAL SMART ELEVATOR AUTOMATION SYSTEM PRODUCTION, REVENUE (VALUE), PRICE TREND BY TYPE

- 5.1 Global Smart Elevator Automation System Production and Market Share by Type (2013-2018)
- 5.2 Global Smart Elevator Automation System Revenue and Market Share by Type (2013-2018)
- 5.3 Global Smart Elevator Automation System Price by Type (2013-2018)
- 5.4 Global Smart Elevator Automation System Production Growth by Type (2013-2018)

6 GLOBAL SMART ELEVATOR AUTOMATION SYSTEM MARKET ANALYSIS BY



APPLICATION

- 6.1 Global Smart Elevator Automation System Consumption and Market Share by Application (2013-2018)
- 6.2 Global Smart Elevator Automation System Consumption Growth Rate by Application (2013-2018)
- 6.3 Market Drivers and Opportunities
 - 6.3.1 Potential Applications
 - 6.3.2 Emerging Markets/Countries

7 GLOBAL SMART ELEVATOR AUTOMATION SYSTEM MANUFACTURERS PROFILES/ANALYSIS

- 7.1 Fujitec Co.Ltd.
- 7.1.1 Company Basic Information, Manufacturing Base, Sales Area and Its Competitors
- 7.1.2 Smart Elevator Automation System Product Category, Application and Specification
 - 7.1.2.1 Product A
 - 7.1.2.2 Product B
- 7.1.3 Fujitec Co.Ltd. Smart Elevator Automation System Capacity, Production, Revenue, Price and Gross Margin (2013-2018)
 - 7.1.4 Main Business/Business Overview
- 7.2 Mitsubishi Electric Corporation
- 7.2.1 Company Basic Information, Manufacturing Base, Sales Area and Its Competitors
- 7.2.2 Smart Elevator Automation System Product Category, Application and Specification
 - 7.2.2.1 Product A
 - 7.2.2.2 Product B
- 7.2.3 Mitsubishi Electric Corporation Smart Elevator Automation System Capacity, Production, Revenue, Price and Gross Margin (2013-2018)
- 7.2.4 Main Business/Business Overview
- 7.3 Hitachi Ltd.
- 7.3.1 Company Basic Information, Manufacturing Base, Sales Area and Its Competitors
- 7.3.2 Smart Elevator Automation System Product Category, Application and Specification
 - 7.3.2.1 Product A



- 7.3.2.2 Product B
- 7.3.3 Hitachi Ltd. Smart Elevator Automation System Capacity, Production, Revenue, Price and Gross Margin (2013-2018)
 - 7.3.4 Main Business/Business Overview
- 7.4 Kone Corporation
- 7.4.1 Company Basic Information, Manufacturing Base, Sales Area and Its Competitors
- 7.4.2 Smart Elevator Automation System Product Category, Application and Specification
 - 7.4.2.1 Product A
 - 7.4.2.2 Product B
- 7.4.3 Kone Corporation Smart Elevator Automation System Capacity, Production, Revenue, Price and Gross Margin (2013-2018)
 - 7.4.4 Main Business/Business Overview

8 SMART ELEVATOR AUTOMATION SYSTEM MANUFACTURING COST ANALYSIS

- 8.1 Smart Elevator Automation System Key Raw Materials Analysis
 - 8.1.1 Key Raw Materials
 - 8.1.2 Price Trend of Key Raw Materials
 - 8.1.3 Key Suppliers of Raw Materials
 - 8.1.4 Market Concentration Rate of Raw Materials
- 8.2 Proportion of Manufacturing Cost Structure
 - 8.2.1 Raw Materials
 - 8.2.2 Labor Cost
 - 8.2.3 Manufacturing Expenses
- 8.3 Manufacturing Process Analysis of Smart Elevator Automation System

9 INDUSTRIAL CHAIN, SOURCING STRATEGY AND DOWNSTREAM BUYERS

- 9.1 Smart Elevator Automation System Industrial Chain Analysis
- 9.2 Upstream Raw Materials Sourcing
- 9.3 Raw Materials Sources of Smart Elevator Automation System Major Manufacturers in 2017
- 9.4 Downstream Buyers

10 MARKETING STRATEGY ANALYSIS, DISTRIBUTORS/TRADERS



- 10.1 Marketing Channel
 - 10.1.1 Direct Marketing
 - 10.1.2 Indirect Marketing
- 10.1.3 Marketing Channel Development Trend
- 10.2 Market Positioning
 - 10.2.1 Pricing Strategy
- 10.2.2 Brand Strategy
- 10.2.3 Target Client
- 10.3 Distributors/Traders List

11 MARKET EFFECT FACTORS ANALYSIS

- 11.1 Technology Progress/Risk
 - 11.1.1 Substitutes Threat
 - 11.1.2 Technology Progress in Related Industry
- 11.2 Consumer Needs/Customer Preference Change
- 11.3 Economic/Political Environmental Change

12 GLOBAL SMART ELEVATOR AUTOMATION SYSTEM MARKET FORECAST (2018-2025)

- 12.1 Global Smart Elevator Automation System Capacity, Production, Revenue Forecast (2018-2025)
- 12.1.1 Global Smart Elevator Automation System Capacity, Production and Growth Rate Forecast (2018-2025)
- 12.1.2 Global Smart Elevator Automation System Revenue and Growth Rate Forecast (2018-2025)
- 12.1.3 Global Smart Elevator Automation System Price and Trend Forecast (2018-2025)
- 12.2 Global Smart Elevator Automation System Production, Consumption, Import and Export Forecast by Region (2018-2025)
- 12.2.1 North America Smart Elevator Automation System Production, Revenue, Consumption, Export and Import Forecast (2018-2025)
- 12.2.2 Europe Smart Elevator Automation System Production, Revenue,
- Consumption, Export and Import Forecast (2018-2025)
- 12.2.3 China Smart Elevator Automation System Production, Revenue, Consumption, Export and Import Forecast (2018-2025)
- 12.2.4 Japan Smart Elevator Automation System Production, Revenue, Consumption, Export and Import Forecast (2018-2025)



- 12.2.5 Southeast Asia Smart Elevator Automation System Production, Revenue, Consumption, Export and Import Forecast (2018-2025)
- 12.2.6 India Smart Elevator Automation System Production, Revenue, Consumption, Export and Import Forecast (2018-2025)
- 12.3 Global Smart Elevator Automation System Production, Revenue and Price Forecast by Type (2018-2025)
- 12.4 Global Smart Elevator Automation System Consumption Forecast by Application (2018-2025)

13 RESEARCH FINDINGS AND CONCLUSION

14 APPENDIX

- 14.1 Methodology/Research Approach
 - 14.1.1 Research Programs/Design
 - 14.1.2 Market Size Estimation
 - 14.1.3 Market Breakdown and Data Triangulation
- 14.2 Data Source
 - 14.2.1 Secondary Sources
 - 14.2.2 Primary Sources
- 14.3 Disclaimer

The report requires updating with new data and is sent in 2-3 business days after order is placed.



List Of Tables

LIST OF TABLES AND FIGURES

Figure Picture of Smart Elevator Automation System

Figure Global Smart Elevator Automation System Production () and CAGR (%)

Comparison by Types (Product Category) (2013-2025)

Figure Global Smart Elevator Automation System Production Market Share by Types

(Product Category) in 2017

Figure Product Picture of Installation

Table Major Manufacturers of Installation

Figure Product Picture of Repair & Maintenance

Table Major Manufacturers of Repair & Maintenance

Figure Product Picture of Modernisation

Table Major Manufacturers of Modernisation

Figure Global Smart Elevator Automation System Consumption (K Units) by

Applications (2013-2025)

Figure Global Smart Elevator Automation System Consumption Market Share by

Applications in 2017

Figure Residential Use Examples

Table Key Downstream Customer in Residential Use

Figure Commercial Use Examples

Table Key Downstream Customer in Commercial Use

Figure Others Examples

Table Key Downstream Customer in Others

Figure Global Smart Elevator Automation System Market Size (Million USD),

Comparison (K Units) and CAGR (%) by Regions (2013-2025)

Figure North America Smart Elevator Automation System Revenue (Million USD) and Growth Rate (2013-2025)

Figure Europe Smart Elevator Automation System Revenue (Million USD) and Growth Rate (2013-2025)

Figure China Smart Elevator Automation System Revenue (Million USD) and Growth Rate (2013-2025)

Figure Japan Smart Elevator Automation System Revenue (Million USD) and Growth Rate (2013-2025)

Figure Southeast Asia Smart Elevator Automation System Revenue (Million USD) and Growth Rate (2013-2025)

Figure India Smart Elevator Automation System Revenue (Million USD) and Growth Rate (2013-2025)



Figure Global Smart Elevator Automation System Revenue (Million USD) Status and Outlook (2013-2025)

Figure Global Smart Elevator Automation System Capacity, Production (K Units) Status and Outlook (2013-2025)

Figure Global Smart Elevator Automation System Major Players Product Capacity (K Units) (2013-2018)

Table Global Smart Elevator Automation System Capacity (K Units) of Key Manufacturers (2013-2018)

Table Global Smart Elevator Automation System Capacity Market Share of Key Manufacturers (2013-2018)

Figure Global Smart Elevator Automation System Capacity (K Units) of Key Manufacturers in 2017

Figure Global Smart Elevator Automation System Capacity (K Units) of Key Manufacturers in 2018

Figure Global Smart Elevator Automation System Major Players Product Production (K Units) (2013-2018)

Table Global Smart Elevator Automation System Production (K Units) of Key Manufacturers (2013-2018)

Table Global Smart Elevator Automation System Production Share by Manufacturers (2013-2018)

Figure 2017 Smart Elevator Automation System Production Share by Manufacturers Figure 2017 Smart Elevator Automation System Production Share by Manufacturers Figure Global Smart Elevator Automation System Major Players Product Revenue (Million USD) (2013-2018)

Table Global Smart Elevator Automation System Revenue (Million USD) by Manufacturers (2013-2018)

Table Global Smart Elevator Automation System Revenue Share by Manufacturers (2013-2018)

Table 2017 Global Smart Elevator Automation System Revenue Share by Manufacturers

Table 2018 Global Smart Elevator Automation System Revenue Share by Manufacturers

Table Global Market Smart Elevator Automation System Average Price (USD/Unit) of Key Manufacturers (2013-2018)

Figure Global Market Smart Elevator Automation System Average Price (USD/Unit) of Key Manufacturers in 2017

Table Manufacturers Smart Elevator Automation System Manufacturing Base Distribution and Sales Area

Table Manufacturers Smart Elevator Automation System Product Category



Figure Smart Elevator Automation System Market Share of Top 3 Manufacturers Figure Smart Elevator Automation System Market Share of Top 5 Manufacturers Table Global Smart Elevator Automation System Capacity (K Units) by Region (2013-2018)

Figure Global Smart Elevator Automation System Capacity Market Share by Region (2013-2018)

Figure Global Smart Elevator Automation System Capacity Market Share by Region (2013-2018)

Figure 2017 Global Smart Elevator Automation System Capacity Market Share by Region

Table Global Smart Elevator Automation System Production by Region (2013-2018) Figure Global Smart Elevator Automation System Production (K Units) by Region (2013-2018)

Figure Global Smart Elevator Automation System Production Market Share by Region (2013-2018)

Figure 2017 Global Smart Elevator Automation System Production Market Share by Region

Table Global Smart Elevator Automation System Revenue (Million USD) by Region (2013-2018)

Table Global Smart Elevator Automation System Revenue Market Share by Region (2013-2018)

Figure Global Smart Elevator Automation System Revenue Market Share by Region (2013-2018)

Table 2017 Global Smart Elevator Automation System Revenue Market Share by Region

Figure Global Smart Elevator Automation System Capacity, Production (K Units) and Growth Rate (2013-2018)

Table Global Smart Elevator Automation System Capacity, Production (K Units),

Revenue (Million USD), Price (USD/Unit) and Gross Margin (2013-2018)

Table North America Smart Elevator Automation System Capacity, Production (K Units),

Revenue (Million USD), Price (USD/Unit) and Gross Margin (2013-2018)

Table Europe Smart Elevator Automation System Capacity, Production (K Units),

Revenue (Million USD), Price (USD/Unit) and Gross Margin (2013-2018)

Table China Smart Elevator Automation System Capacity, Production (K Units),

Revenue (Million USD), Price (USD/Unit) and Gross Margin (2013-2018)

Table Japan Smart Elevator Automation System Capacity, Production (K Units),

Revenue (Million USD), Price (USD/Unit) and Gross Margin (2013-2018)

Table Southeast Asia Smart Elevator Automation System Capacity, Production (K Units), Revenue (Million USD), Price (USD/Unit) and Gross Margin (2013-2018)



Table India Smart Elevator Automation System Capacity, Production (K Units), Revenue (Million USD), Price (USD/Unit) and Gross Margin (2013-2018)

Table Global Smart Elevator Automation System Consumption (K Units) Market by Region (2013-2018)

Table Global Smart Elevator Automation System Consumption Market Share by Region (2013-2018)

Figure Global Smart Elevator Automation System Consumption Market Share by Region (2013-2018)

Figure 2017 Global Smart Elevator Automation System Consumption (K Units) Market Share by Region

Table North America Smart Elevator Automation System Production, Consumption, Import & Export (K Units) (2013-2018)

Table Europe Smart Elevator Automation System Production, Consumption, Import & Export (K Units) (2013-2018)

Table China Smart Elevator Automation System Production, Consumption, Import & Export (K Units) (2013-2018)

Table Japan Smart Elevator Automation System Production, Consumption, Import & Export (K Units) (2013-2018)

Table Southeast Asia Smart Elevator Automation System Production, Consumption, Import & Export (K Units) (2013-2018)

Table India Smart Elevator Automation System Production, Consumption, Import & Export (K Units) (2013-2018)

Table Global Smart Elevator Automation System Production (K Units) by Type (2013-2018)

Table Global Smart Elevator Automation System Production Share by Type (2013-2018)

Figure Production Market Share of Smart Elevator Automation System by Type (2013-2018)

Figure 2017 Production Market Share of Smart Elevator Automation System by Type Table Global Smart Elevator Automation System Revenue (Million USD) by Type (2013-2018)

Table Global Smart Elevator Automation System Revenue Share by Type (2013-2018) Figure Production Revenue Share of Smart Elevator Automation System by Type (2013-2018)

Figure 2017 Revenue Market Share of Smart Elevator Automation System by Type Table Global Smart Elevator Automation System Price (USD/Unit) by Type (2013-2018) Figure Global Smart Elevator Automation System Production Growth by Type (2013-2018)

Table Global Smart Elevator Automation System Consumption (K Units) by Application



(2013-2018)

Table Global Smart Elevator Automation System Consumption Market Share by Application (2013-2018)

Figure Global Smart Elevator Automation System Consumption Market Share by Applications (2013-2018)

Figure Global Smart Elevator Automation System Consumption Market Share by Application in 2017

Table Global Smart Elevator Automation System Consumption Growth Rate by Application (2013-2018)

Figure Global Smart Elevator Automation System Consumption Growth Rate by Application (2013-2018)

Table Fujitec Co.Ltd. Basic Information, Manufacturing Base, Sales Area and Its Competitors

Table Fujitec Co.Ltd. Smart Elevator Automation System Capacity, Production (K Units), Revenue (Million USD), Price (USD/Unit) and Gross Margin (2013-2018) Figure Fujitec Co.Ltd. Smart Elevator Automation System Production Growth Rate (2013-2018)

Figure Fujitec Co.Ltd. Smart Elevator Automation System Production Market Share (2013-2018)

Figure Fujitec Co.Ltd. Smart Elevator Automation System Revenue Market Share (2013-2018)

Table Mitsubishi Electric Corporation Basic Information, Manufacturing Base, Sales Area and Its Competitors

Table Mitsubishi Electric Corporation Smart Elevator Automation System Capacity, Production (K Units), Revenue (Million USD), Price (USD/Unit) and Gross Margin (2013-2018)

Figure Mitsubishi Electric Corporation Smart Elevator Automation System Production Growth Rate (2013-2018)

Figure Mitsubishi Electric Corporation Smart Elevator Automation System Production Market Share (2013-2018)

Figure Mitsubishi Electric Corporation Smart Elevator Automation System Revenue Market Share (2013-2018)

Table Hitachi Ltd. Basic Information, Manufacturing Base, Sales Area and Its Competitors

Table Hitachi Ltd. Smart Elevator Automation System Capacity, Production (K Units), Revenue (Million USD), Price (USD/Unit) and Gross Margin (2013-2018)

Figure Hitachi Ltd. Smart Elevator Automation System Production Growth Rate (2013-2018)

Figure Hitachi Ltd. Smart Elevator Automation System Production Market Share



(2013-2018)

Figure Hitachi Ltd. Smart Elevator Automation System Revenue Market Share (2013-2018)

Table Kone Corporation Basic Information, Manufacturing Base, Sales Area and Its Competitors

Table Kone Corporation Smart Elevator Automation System Capacity, Production (K Units), Revenue (Million USD), Price (USD/Unit) and Gross Margin (2013-2018)

Figure Kone Corporation Smart Elevator Automation System Production Growth Rate (2013-2018)

Figure Kone Corporation Smart Elevator Automation System Production Market Share (2013-2018)

Figure Kone Corporation Smart Elevator Automation System Revenue Market Share (2013-2018)

Table Production Base and Market Concentration Rate of Raw Material

Figure Price Trend of Key Raw Materials

Table Key Suppliers of Raw Materials

Figure Manufacturing Cost Structure of Smart Elevator Automation System

Figure Manufacturing Process Analysis of Smart Elevator Automation System

Figure Smart Elevator Automation System Industrial Chain Analysis

Table Raw Materials Sources of Smart Elevator Automation System Major Manufacturers in 2017

Table Major Buyers of Smart Elevator Automation System

Table Distributors/Traders List

Figure Global Smart Elevator Automation System Capacity, Production (K Units) and Growth Rate Forecast (2018-2025)

Figure Global Smart Elevator Automation System Revenue (Million USD) and Growth Rate Forecast (2018-2025)

Figure Global Smart Elevator Automation System Price (Million USD) and Trend Forecast (2018-2025)

Table Global Smart Elevator Automation System Production (K Units) Forecast by Region (2018-2025)

Figure Global Smart Elevator Automation System Production Market Share Forecast by Region (2018-2025)

Table Global Smart Elevator Automation System Consumption (K Units) Forecast by Region (2018-2025)

Figure Global Smart Elevator Automation System Consumption Market Share Forecast by Region (2018-2025)

Figure North America Smart Elevator Automation System Production (K Units) and Growth Rate Forecast (2018-2025)



Figure North America Smart Elevator Automation System Revenue (Million USD) and Growth Rate Forecast (2018-2025)

Table North America Smart Elevator Automation System Production, Consumption, Export and Import (K Units) Forecast (2018-2025)

Figure Europe Smart Elevator Automation System Production (K Units) and Growth Rate Forecast (2018-2025)

Figure Europe Smart Elevator Automation System Revenue (Million USD) and Growth Rate Forecast (2018-2025)

Table Europe Smart Elevator Automation System Production, Consumption, Export and Import (K Units) Forecast (2018-2025)

Figure China Smart Elevator Automation System Production (K Units) and Growth Rate Forecast (2018-2025)

Figure China Smart Elevator Automation System Revenue (Million USD) and Growth Rate Forecast (2018-2025)

Table China Smart Elevator Automation System Production, Consumption, Export and Import (K Units) Forecast (2018-2025)

Figure Japan Smart Elevator Automation System Production (K Units) and Growth Rate Forecast (2018-2025)

Figure Japan Smart Elevator Automation System Revenue (Million USD) and Growth Rate Forecast (2018-2025)

Table Japan Smart Elevator Automation System Production, Consumption, Export and Import (K Units) Forecast (2018-2025)

Figure Southeast Asia Smart Elevator Automation System Production (K Units) and Growth Rate Forecast (2018-2025)

Figure Southeast Asia Smart Elevator Automation System Revenue (Million USD) and Growth Rate Forecast (2018-2025)

Table Southeast Asia Smart Elevator Automation System Production, Consumption, Export and Import (K Units) Forecast (2018-2025)

Figure India Smart Elevator Automation System Production (K Units) and Growth Rate Forecast (2018-2025)

Figure India Smart Elevator Automation System Revenue (Million USD) and Growth Rate Forecast (2018-2025)

Table India Smart Elevator Automation System Production, Consumption, Export and Import (K Units) Forecast (2018-2025)

Table Global Smart Elevator Automation System Production (K Units) Forecast by Type (2018-2025)

Figure Global Smart Elevator Automation System Production (K Units) Forecast by Type (2018-2025)

Table Global Smart Elevator Automation System Revenue (Million USD) Forecast by



Type (2018-2025)

Figure Global Smart Elevator Automation System Revenue Market Share Forecast by Type (2018-2025)

Table Global Smart Elevator Automation System Price Forecast by Type (2018-2025) Table Global Smart Elevator Automation System Consumption (K Units) Forecast by Application (2018-2025)

Figure Global Smart Elevator Automation System Consumption (K Units) Forecast by Application (2018-2025)

Table Research Programs/Design for This Report

Figure Bottom-up and Top-down Approaches for This Report

Figure Data Triangulation

Table Key Data Information from Secondary Sources

Table Key Data Information from Primary Source



I would like to order

Product name: Global Smart Elevator Automation System Market Research Report 2018

Product link: https://marketpublishers.com/r/GC18C15652AEN.html

Price: US\$ 2,900.00 (Single User License / Electronic Delivery)

If you want to order Corporate License or Hard Copy, please, contact our Customer

Service:

info@marketpublishers.com

Payment

First name:

To pay by Credit Card (Visa, MasterCard, American Express, PayPal), please, click button on product page https://marketpublishers.com/r/GC18C15652AEN.html

To pay by Wire Transfer, please, fill in your contact details in the form below:

Last name:	
Email:	
Company:	
Address:	
City:	
Zip code:	
Country:	
Tel:	
Fax:	
Your message:	
	**All fields are required
	Custumer signature

Please, note that by ordering from marketpublishers.com you are agreeing to our Terms & Conditions at https://marketpublishers.com/docs/terms.html

To place an order via fax simply print this form, fill in the information below and fax the completed form to +44 20 7900 3970