

Global Sawmill Market Research Report 2018

https://marketpublishers.com/r/G7EC015D887EN.html

Date: June 2018

Pages: 101

Price: US\$ 2,900.00 (Single User License)

ID: G7EC015D887EN

Abstracts

This report studies the global Sawmill market status and forecast, categorizes the global Sawmill market size (value & volume) by manufacturers, type, application, and region. This report focuses on the top manufacturers in North America, Europe, Japan, China, and other regions (India, Southeast Asia, Central & South America, and Middle East & Africa).

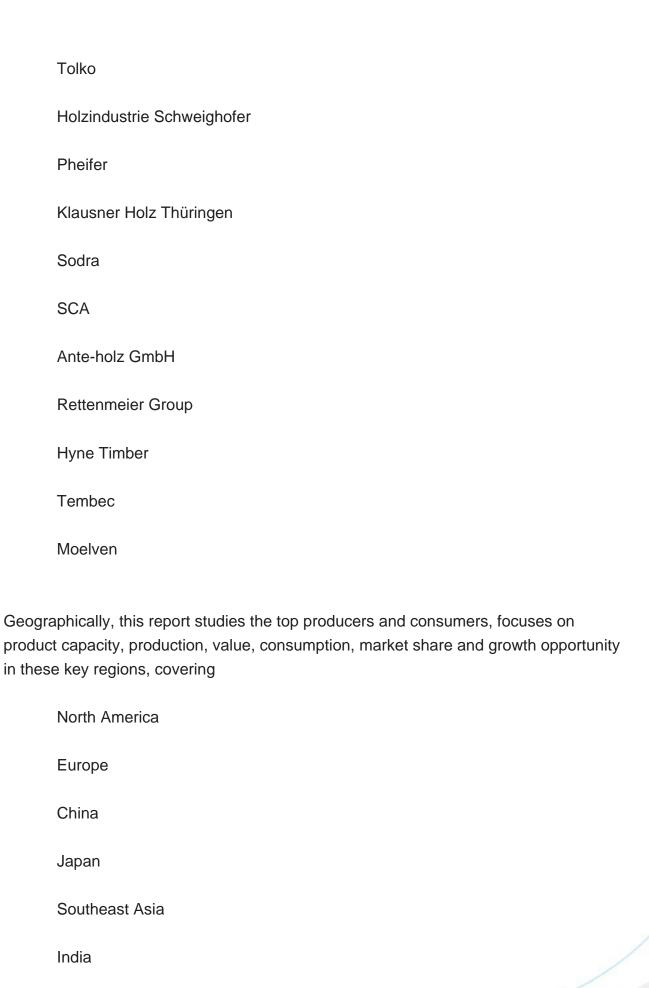
The global Sawmill market is valued at million US\$ in 2017 and will reach million US\$ by the end of 2025, growing at a CAGR of during 2018-2025.

The major manufacturers covered in this report

West Fraser
Canfor
Weyerhaeuser
Stora Enso
Georgia-Pacific
Interfor
Sierra Pacific Industries
Hampton Affiliates

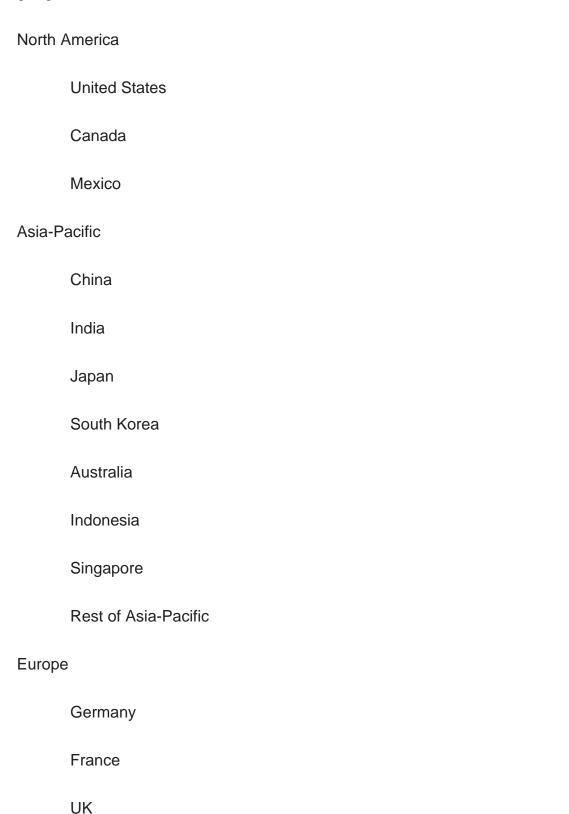
Arauco



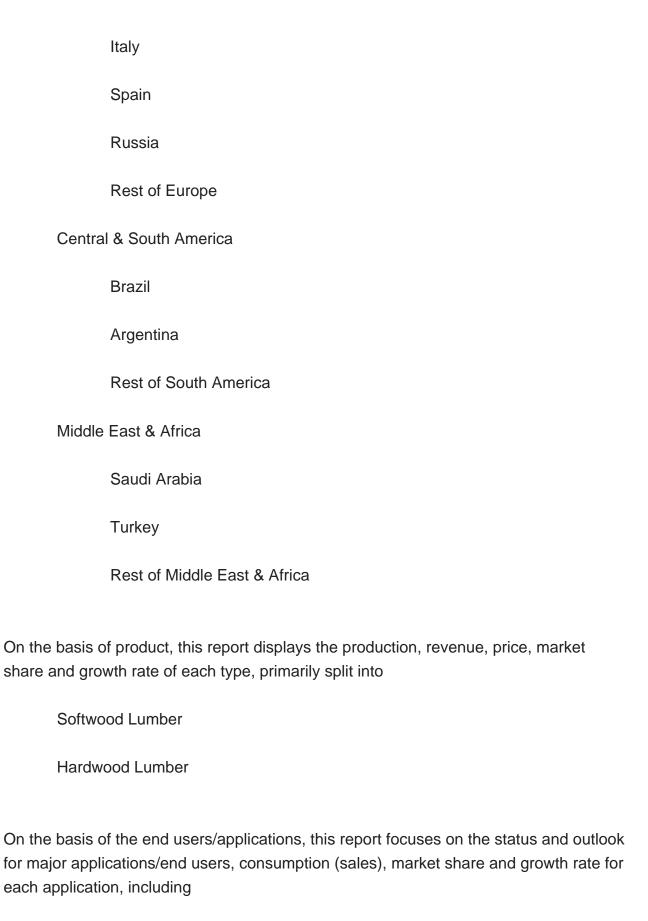




We can also provide the customized separate regional or country-level reports, for the following regions:







Global Sawmill Market Research Report 2018

Construction



Furniture

Packaging and Joinery Industries

Others

The study objectives of this report are:

To analyze and study the global Sawmill capacity, production, value, consumption, status (2013-2017) and forecast (2018-2025);

Focuses on the key Sawmill manufacturers, to study the capacity, production, value, market share and development plans in future.

Focuses on the global key manufacturers, to define, describe and analyze the market competition landscape, SWOT analysis.

To define, describe and forecast the market by type, application and region.

To analyze the global and key regions market potential and advantage, opportunity and challenge, restraints and risks.

To identify significant trends and factors driving or inhibiting the market growth.

To analyze the opportunities in the market for stakeholders by identifying the high growth segments.

To strategically analyze each submarket with respect to individual growth trend and their contribution to the market

To analyze competitive developments such as expansions, agreements, new product launches, and acquisitions in the market

To strategically profile the key players and comprehensively analyze their growth strategies.

In this study, the years considered to estimate the market size of Sawmill are as follows:



History Year: 2013-2017

Base Year: 2017

Estimated Year: 2018

Forecast Year 2018 to 2025

For the data information by region, company, type and application, 2017 is considered as the base year. Whenever data information was unavailable for the base year, the prior year has been considered.

Key Stakeholders
Sawmill Manufacturers
Sawmill Distributors/Traders/Wholesalers
Sawmill Subcomponent Manufacturers
Industry Association
Downstream Vendors
Available Customizations

With the given market data, QYResearch offers customizations according to the company's specific needs. The following customization options are available for the report:

Regional and country-level analysis of the Sawmill market, by end-use.

Detailed analysis and profiles of additional market players.



Contents

Global Sawmill Market Research Report 2018

1 SAWMILL MARKET OVERVIEW

- 1.1 Product Overview and Scope of Sawmill
- 1.2 Sawmill Segment by Type (Product Category)
- 1.2.1 Global Sawmill Production and CAGR (%) Comparison by Type (Product Category)(2013-2025)
 - 1.2.2 Global Sawmill Production Market Share by Type (Product Category) in 2017
 - 1.2.3 Softwood Lumber
 - 1.2.4 Hardwood Lumber
- 1.3 Global Sawmill Segment by Application
- 1.3.1 Sawmill Consumption (Sales) Comparison by Application (2013-2025)
- 1.3.2 Construction
- 1.3.3 Furniture
- 1.3.4 Packaging and Joinery Industries
- 1.3.5 Others
- 1.4 Global Sawmill Market by Region (2013-2025)
- 1.4.1 Global Sawmill Market Size (Value) and CAGR (%) Comparison by Region (2013-2025)
 - 1.4.2 North America Status and Prospect (2013-2025)
 - 1.4.3 Europe Status and Prospect (2013-2025)
 - 1.4.4 China Status and Prospect (2013-2025)
 - 1.4.5 Japan Status and Prospect (2013-2025)
 - 1.4.6 Southeast Asia Status and Prospect (2013-2025)
 - 1.4.7 India Status and Prospect (2013-2025)
- 1.5 Global Market Size (Value) of Sawmill (2013-2025)
 - 1.5.1 Global Sawmill Revenue Status and Outlook (2013-2025)
 - 1.5.2 Global Sawmill Capacity, Production Status and Outlook (2013-2025)

2 GLOBAL SAWMILL MARKET COMPETITION BY MANUFACTURERS

- 2.1 Global Sawmill Capacity, Production and Share by Manufacturers (2013-2018)
 - 2.1.1 Global Sawmill Capacity and Share by Manufacturers (2013-2018)
 - 2.1.2 Global Sawmill Production and Share by Manufacturers (2013-2018)
- 2.2 Global Sawmill Revenue and Share by Manufacturers (2013-2018)
- 2.3 Global Sawmill Average Price by Manufacturers (2013-2018)



- 2.4 Manufacturers Sawmill Manufacturing Base Distribution, Sales Area and Product Type
- 2.5 Sawmill Market Competitive Situation and Trends
 - 2.5.1 Sawmill Market Concentration Rate
 - 2.5.2 Sawmill Market Share of Top 3 and Top 5 Manufacturers
 - 2.5.3 Mergers & Acquisitions, Expansion

3 GLOBAL SAWMILL CAPACITY, PRODUCTION, REVENUE (VALUE) BY REGION (2013-2018)

- 3.1 Global Sawmill Capacity and Market Share by Region (2013-2018)
- 3.2 Global Sawmill Production and Market Share by Region (2013-2018)
- 3.3 Global Sawmill Revenue (Value) and Market Share by Region (2013-2018)
- 3.4 Global Sawmill Capacity, Production, Revenue, Price and Gross Margin (2013-2018)
- 3.5 North America Sawmill Capacity, Production, Revenue, Price and Gross Margin (2013-2018)
- 3.6 Europe Sawmill Capacity, Production, Revenue, Price and Gross Margin (2013-2018)
- 3.7 China Sawmill Capacity, Production, Revenue, Price and Gross Margin (2013-2018)
- 3.8 Japan Sawmill Capacity, Production, Revenue, Price and Gross Margin (2013-2018)
- 3.9 Southeast Asia Sawmill Capacity, Production, Revenue, Price and Gross Margin (2013-2018)
- 3.10 India Sawmill Capacity, Production, Revenue, Price and Gross Margin (2013-2018)

4 GLOBAL SAWMILL SUPPLY (PRODUCTION), CONSUMPTION, EXPORT, IMPORT BY REGION (2013-2018)

- 4.1 Global Sawmill Consumption by Region (2013-2018)
- 4.2 North America Sawmill Production, Consumption, Export, Import (2013-2018)
- 4.3 Europe Sawmill Production, Consumption, Export, Import (2013-2018)
- 4.4 China Sawmill Production, Consumption, Export, Import (2013-2018)
- 4.5 Japan Sawmill Production, Consumption, Export, Import (2013-2018)
- 4.6 Southeast Asia Sawmill Production, Consumption, Export, Import (2013-2018)
- 4.7 India Sawmill Production, Consumption, Export, Import (2013-2018)

5 GLOBAL SAWMILL PRODUCTION, REVENUE (VALUE), PRICE TREND BY TYPE

5.1 Global Sawmill Production and Market Share by Type (2013-2018)



- 5.2 Global Sawmill Revenue and Market Share by Type (2013-2018)
- 5.3 Global Sawmill Price by Type (2013-2018)
- 5.4 Global Sawmill Production Growth by Type (2013-2018)

6 GLOBAL SAWMILL MARKET ANALYSIS BY APPLICATION

- 6.1 Global Sawmill Consumption and Market Share by Application (2013-2018)
- 6.2 Global Sawmill Consumption Growth Rate by Application (2013-2018)
- 6.3 Market Drivers and Opportunities
 - 6.3.1 Potential Applications
 - 6.3.2 Emerging Markets/Countries

7 GLOBAL SAWMILL MANUFACTURERS PROFILES/ANALYSIS

- 7.1 West Fraser
- 7.1.1 Company Basic Information, Manufacturing Base, Sales Area and Its Competitors
 - 7.1.2 Sawmill Product Category, Application and Specification
 - 7.1.2.1 Product A
 - 7.1.2.2 Product B
- 7.1.3 West Fraser Sawmill Capacity, Production, Revenue, Price and Gross Margin (2013-2018)
 - 7.1.4 Main Business/Business Overview
- 7.2 Canfor
- 7.2.1 Company Basic Information, Manufacturing Base, Sales Area and Its Competitors
 - 7.2.2 Sawmill Product Category, Application and Specification
 - 7.2.2.1 Product A
 - 7.2.2.2 Product B
- 7.2.3 Canfor Sawmill Capacity, Production, Revenue, Price and Gross Margin (2013-2018)
 - 7.2.4 Main Business/Business Overview
- 7.3 Weyerhaeuser
- 7.3.1 Company Basic Information, Manufacturing Base, Sales Area and Its Competitors
 - 7.3.2 Sawmill Product Category, Application and Specification
 - 7.3.2.1 Product A
 - 7.3.2.2 Product B
 - 7.3.3 Weyerhaeuser Sawmill Capacity, Production, Revenue, Price and Gross Margin



(2013-2018)

7.3.4 Main Business/Business Overview

7.4 Stora Enso

7.4.1 Company Basic Information, Manufacturing Base, Sales Area and Its Competitors

7.4.2 Sawmill Product Category, Application and Specification

7.4.2.1 Product A

7.4.2.2 Product B

7.4.3 Stora Enso Sawmill Capacity, Production, Revenue, Price and Gross Margin (2013-2018)

7.4.4 Main Business/Business Overview

7.5 Georgia-Pacific

7.5.1 Company Basic Information, Manufacturing Base, Sales Area and Its Competitors

7.5.2 Sawmill Product Category, Application and Specification

7.5.2.1 Product A

7.5.2.2 Product B

7.5.3 Georgia-Pacific Sawmill Capacity, Production, Revenue, Price and Gross Margin (2015-2018)

7.5.4 Main Business/Business Overview

7.6 Interfor

7.6.1 Company Basic Information, Manufacturing Base, Sales Area and Its Competitors

7.6.2 Sawmill Product Category, Application and Specification

7.6.2.1 Product A

7.6.2.2 Product B

7.6.3 Interfor Sawmill Capacity, Production, Revenue, Price and Gross Margin (2013-2018)

7.6.4 Main Business/Business Overview

7.7 Sierra Pacific Industries

7.7.1 Company Basic Information, Manufacturing Base, Sales Area and Its Competitors

7.7.2 Sawmill Product Category, Application and Specification

7.7.2.1 Product A

7.7.2.2 Product B

7.7.3 Sierra Pacific Industries Sawmill Capacity, Production, Revenue, Price and Gross Margin (2013-2018)

7.7.4 Main Business/Business Overview

7.8 Hampton Affiliates



7.8.1 Company Basic Information, Manufacturing Base, Sales Area and Its Competitors

- 7.8.2 Sawmill Product Category, Application and Specification
 - 7.8.2.1 Product A
 - 7.8.2.2 Product B
- 7.8.3 Hampton Affiliates Sawmill Capacity, Production, Revenue, Price and Gross Margin (2013-2018)
 - 7.8.4 Main Business/Business Overview
- 7.9 Arauco
- 7.9.1 Company Basic Information, Manufacturing Base, Sales Area and Its Competitors
 - 7.9.2 Sawmill Product Category, Application and Specification
 - 7.9.2.1 Product A
 - 7.9.2.2 Product B
- 7.9.3 Arauco Sawmill Capacity, Production, Revenue, Price and Gross Margin (2013-2018)
 - 7.9.4 Main Business/Business Overview
- 7.8 Tolko
- 7.10.1 Company Basic Information, Manufacturing Base, Sales Area and Its Competitors
 - 7.10.2 Sawmill Product Category, Application and Specification
 - 7.10.2.1 Product A
 - 7.10.2.2 Product B
- 7.10.3 Tolko Sawmill Capacity, Production, Revenue, Price and Gross Margin (2013-2018)
 - 7.10.4 Main Business/Business Overview
- 7.11 Holzindustrie Schweighofer
- 7.12 Pheifer
- 7.13 Klausner Holz Thüringen
- 7.14 Sodra
- 7.15 SCA
- 7.16 Ante-holz GmbH
- 7.17 Rettenmeier Group
- 7.18 Hyne Timber
- 7.19 Tembec
- 7.20 Moelven

8 SAWMILL MANUFACTURING COST ANALYSIS



- 8.1 Sawmill Key Raw Materials Analysis
 - 8.1.1 Key Raw Materials
 - 8.1.2 Price Trend of Key Raw Materials
- 8.1.3 Key Suppliers of Raw Materials
- 8.1.4 Market Concentration Rate of Raw Materials
- 8.2 Proportion of Manufacturing Cost Structure
 - 8.2.1 Raw Materials
 - 8.2.2 Labor Cost
 - 8.2.3 Manufacturing Expenses
- 8.3 Manufacturing Process Analysis of Sawmill

9 INDUSTRIAL CHAIN, SOURCING STRATEGY AND DOWNSTREAM BUYERS

- 9.1 Sawmill Industrial Chain Analysis
- 9.2 Upstream Raw Materials Sourcing
- 9.3 Raw Materials Sources of Sawmill Major Manufacturers in 2017
- 9.4 Downstream Buyers

10 MARKETING STRATEGY ANALYSIS, DISTRIBUTORS/TRADERS

- 10.1 Marketing Channel
 - 10.1.1 Direct Marketing
 - 10.1.2 Indirect Marketing
 - 10.1.3 Marketing Channel Development Trend
- 10.2 Market Positioning
 - 10.2.1 Pricing Strategy
 - 10.2.2 Brand Strategy
 - 10.2.3 Target Client
- 10.3 Distributors/Traders List

11 MARKET EFFECT FACTORS ANALYSIS

- 11.1 Technology Progress/Risk
 - 11.1.1 Substitutes Threat
 - 11.1.2 Technology Progress in Related Industry
- 11.2 Consumer Needs/Customer Preference Change
- 11.3 Economic/Political Environmental Change

12 GLOBAL SAWMILL MARKET FORECAST (2018-2025)



- 12.1 Global Sawmill Capacity, Production, Revenue Forecast (2018-2025)
 - 12.1.1 Global Sawmill Capacity, Production and Growth Rate Forecast (2018-2025)
 - 12.1.2 Global Sawmill Revenue and Growth Rate Forecast (2018-2025)
- 12.1.3 Global Sawmill Price and Trend Forecast (2018-2025)
- 12.2 Global Sawmill Production, Consumption, Import and Export Forecast by Region (2018-2025)
- 12.2.1 North America Sawmill Production, Revenue, Consumption, Export and Import Forecast (2018-2025)
- 12.2.2 Europe Sawmill Production, Revenue, Consumption, Export and Import Forecast (2018-2025)
- 12.2.3 China Sawmill Production, Revenue, Consumption, Export and Import Forecast (2018-2025)
- 12.2.4 Japan Sawmill Production, Revenue, Consumption, Export and Import Forecast (2018-2025)
- 12.2.5 Southeast Asia Sawmill Production, Revenue, Consumption, Export and Import Forecast (2018-2025)
- 12.2.6 India Sawmill Production, Revenue, Consumption, Export and Import Forecast (2018-2025)
- 12.3 Global Sawmill Production, Revenue and Price Forecast by Type (2018-2025)
- 12.4 Global Sawmill Consumption Forecast by Application (2018-2025)

13 RESEARCH FINDINGS AND CONCLUSION

14 APPENDIX

- 14.1 Methodology/Research Approach
 - 14.1.1 Research Programs/Design
 - 14.1.2 Market Size Estimation
 - 14.1.3 Market Breakdown and Data Triangulation
- 14.2 Data Source
 - 14.2.1 Secondary Sources
 - 14.2.2 Primary Sources
- 14.3 Disclaimer

The report requires updating with new data and is sent in 2-3 business days after order is placed.



List Of Tables

LIST OF TABLES AND FIGURES

Figure Picture of Sawmill

Figure Global Sawmill Production () and CAGR (%) Comparison by Types (Product Category) (2013-2025)

Figure Global Sawmill Production Market Share by Types (Product Category) in 2017

Figure Product Picture of Softwood Lumber

Table Major Manufacturers of Softwood Lumber

Figure Product Picture of Hardwood Lumber

Table Major Manufacturers of Hardwood Lumber

Figure Global Sawmill Consumption (K Units) by Applications (2013-2025)

Figure Global Sawmill Consumption Market Share by Applications in 2017

Figure Construction Examples

Table Key Downstream Customer in Construction

Figure Furniture Examples

Table Key Downstream Customer in Furniture

Figure Packaging and Joinery Industries Examples

Table Key Downstream Customer in Packaging and Joinery Industries

Figure Others Examples

Table Key Downstream Customer in Others

Figure Global Sawmill Market Size (Million USD), Comparison (K Units) and CAGR (%)

by Regions (2013-2025)

Figure North America Sawmill Revenue (Million USD) and Growth Rate (2013-2025)

Figure Europe Sawmill Revenue (Million USD) and Growth Rate (2013-2025)

Figure China Sawmill Revenue (Million USD) and Growth Rate (2013-2025)

Figure Japan Sawmill Revenue (Million USD) and Growth Rate (2013-2025)

Figure Southeast Asia Sawmill Revenue (Million USD) and Growth Rate (2013-2025)

Figure India Sawmill Revenue (Million USD) and Growth Rate (2013-2025)

Figure Global Sawmill Revenue (Million USD) Status and Outlook (2013-2025)

Figure Global Sawmill Capacity, Production (K Units) Status and Outlook (2013-2025)

Figure Global Sawmill Major Players Product Capacity (K Units) (2013-2018)

Table Global Sawmill Capacity (K Units) of Key Manufacturers (2013-2018)

Table Global Sawmill Capacity Market Share of Key Manufacturers (2013-2018)

Figure Global Sawmill Capacity (K Units) of Key Manufacturers in 2017

Figure Global Sawmill Capacity (K Units) of Key Manufacturers in 2018

Figure Global Sawmill Major Players Product Production (K Units) (2013-2018)

Table Global Sawmill Production (K Units) of Key Manufacturers (2013-2018)



Table Global Sawmill Production Share by Manufacturers (2013-2018)

Figure 2017 Sawmill Production Share by Manufacturers

Figure 2017 Sawmill Production Share by Manufacturers

Figure Global Sawmill Major Players Product Revenue (Million USD) (2013-2018)

Table Global Sawmill Revenue (Million USD) by Manufacturers (2013-2018)

Table Global Sawmill Revenue Share by Manufacturers (2013-2018)

Table 2017 Global Sawmill Revenue Share by Manufacturers

Table 2018 Global Sawmill Revenue Share by Manufacturers

Table Global Market Sawmill Average Price (USD/Unit) of Key Manufacturers (2013-2018)

Figure Global Market Sawmill Average Price (USD/Unit) of Key Manufacturers in 2017

Table Manufacturers Sawmill Manufacturing Base Distribution and Sales Area

Table Manufacturers Sawmill Product Category

Figure Sawmill Market Share of Top 3 Manufacturers

Figure Sawmill Market Share of Top 5 Manufacturers

Table Global Sawmill Capacity (K Units) by Region (2013-2018)

Figure Global Sawmill Capacity Market Share by Region (2013-2018)

Figure Global Sawmill Capacity Market Share by Region (2013-2018)

Figure 2017 Global Sawmill Capacity Market Share by Region

Table Global Sawmill Production by Region (2013-2018)

Figure Global Sawmill Production (K Units) by Region (2013-2018)

Figure Global Sawmill Production Market Share by Region (2013-2018)

Figure 2017 Global Sawmill Production Market Share by Region

Table Global Sawmill Revenue (Million USD) by Region (2013-2018)

Table Global Sawmill Revenue Market Share by Region (2013-2018)

Figure Global Sawmill Revenue Market Share by Region (2013-2018)

Table 2017 Global Sawmill Revenue Market Share by Region

Figure Global Sawmill Capacity, Production (K Units) and Growth Rate (2013-2018)

Table Global Sawmill Capacity, Production (K Units), Revenue (Million USD), Price (USD/Unit) and Gross Margin (2013-2018)

Table North America Sawmill Capacity, Production (K Units), Revenue (Million USD),

Price (USD/Unit) and Gross Margin (2013-2018)

Table Europe Sawmill Capacity, Production (K Units), Revenue (Million USD), Price (USD/Unit) and Gross Margin (2013-2018)

Table China Sawmill Capacity, Production (K Units), Revenue (Million USD), Price (USD/Unit) and Gross Margin (2013-2018)

Table Japan Sawmill Capacity, Production (K Units), Revenue (Million USD), Price (USD/Unit) and Gross Margin (2013-2018)

Table Southeast Asia Sawmill Capacity, Production (K Units), Revenue (Million USD),



Price (USD/Unit) and Gross Margin (2013-2018)

Table India Sawmill Capacity, Production (K Units), Revenue (Million USD), Price (USD/Unit) and Gross Margin (2013-2018)

Table Global Sawmill Consumption (K Units) Market by Region (2013-2018)

Table Global Sawmill Consumption Market Share by Region (2013-2018)

Figure Global Sawmill Consumption Market Share by Region (2013-2018)

Figure 2017 Global Sawmill Consumption (K Units) Market Share by Region

Table North America Sawmill Production, Consumption, Import & Export (K Units) (2013-2018)

Table Europe Sawmill Production, Consumption, Import & Export (K Units) (2013-2018)

Table China Sawmill Production, Consumption, Import & Export (K Units) (2013-2018)

Table Japan Sawmill Production, Consumption, Import & Export (K Units) (2013-2018)

Table Southeast Asia Sawmill Production, Consumption, Import & Export (K Units) (2013-2018)

Table India Sawmill Production, Consumption, Import & Export (K Units) (2013-2018)

Table Global Sawmill Production (K Units) by Type (2013-2018)

Table Global Sawmill Production Share by Type (2013-2018)

Figure Production Market Share of Sawmill by Type (2013-2018)

Figure 2017 Production Market Share of Sawmill by Type

Table Global Sawmill Revenue (Million USD) by Type (2013-2018)

Table Global Sawmill Revenue Share by Type (2013-2018)

Figure Production Revenue Share of Sawmill by Type (2013-2018)

Figure 2017 Revenue Market Share of Sawmill by Type

Table Global Sawmill Price (USD/Unit) by Type (2013-2018)

Figure Global Sawmill Production Growth by Type (2013-2018)

Table Global Sawmill Consumption (K Units) by Application (2013-2018)

Table Global Sawmill Consumption Market Share by Application (2013-2018)

Figure Global Sawmill Consumption Market Share by Applications (2013-2018)

Figure Global Sawmill Consumption Market Share by Application in 2017

Table Global Sawmill Consumption Growth Rate by Application (2013-2018)

Figure Global Sawmill Consumption Growth Rate by Application (2013-2018)

Table West Fraser Basic Information, Manufacturing Base, Sales Area and Its Competitors

Table West Fraser Sawmill Capacity, Production (K Units), Revenue (Million USD),

Price (USD/Unit) and Gross Margin (2013-2018)

Figure West Fraser Sawmill Production Growth Rate (2013-2018)

Figure West Fraser Sawmill Production Market Share (2013-2018)

Figure West Fraser Sawmill Revenue Market Share (2013-2018)

Table Canfor Basic Information, Manufacturing Base, Sales Area and Its Competitors



Table Canfor Sawmill Capacity, Production (K Units), Revenue (Million USD), Price (USD/Unit) and Gross Margin (2013-2018)

Figure Canfor Sawmill Production Growth Rate (2013-2018)

Figure Canfor Sawmill Production Market Share (2013-2018)

Figure Canfor Sawmill Revenue Market Share (2013-2018)

Table Weyerhaeuser Basic Information, Manufacturing Base, Sales Area and Its Competitors

Table Weyerhaeuser Sawmill Capacity, Production (K Units), Revenue (Million USD),

Price (USD/Unit) and Gross Margin (2013-2018)

Figure Weyerhaeuser Sawmill Production Growth Rate (2013-2018)

Figure Weyerhaeuser Sawmill Production Market Share (2013-2018)

Figure Weyerhaeuser Sawmill Revenue Market Share (2013-2018)

Table Stora Enso Basic Information, Manufacturing Base, Sales Area and Its Competitors

Table Stora Enso Sawmill Capacity, Production (K Units), Revenue (Million USD), Price (USD/Unit) and Gross Margin (2013-2018)

Figure Stora Enso Sawmill Production Growth Rate (2013-2018)

Figure Stora Enso Sawmill Production Market Share (2013-2018)

Figure Stora Enso Sawmill Revenue Market Share (2013-2018)

Table Georgia-Pacific Basic Information, Manufacturing Base, Sales Area and Its Competitors

Table Georgia-Pacific Sawmill Capacity, Production (K Units), Revenue (Million USD), Price (USD/Unit) and Gross Margin (2013-2018)

Figure Georgia-Pacific Sawmill Production Growth Rate (2013-2018)

Figure Georgia-Pacific Sawmill Production Market Share (2013-2018)

Figure Georgia-Pacific Sawmill Revenue Market Share (2013-2018)

Table Interfor Basic Information, Manufacturing Base, Sales Area and Its Competitors

Table Interfor Sawmill Capacity, Production (K Units), Revenue (Million USD), Price (USD/Unit) and Gross Margin (2013-2018)

Figure Interfor Sawmill Production Growth Rate (2013-2018)

Figure Interfor Sawmill Production Market Share (2013-2018)

Figure Interfor Sawmill Revenue Market Share (2013-2018)

Table Sierra Pacific Industries Basic Information, Manufacturing Base, Sales Area and Its Competitors

Table Sierra Pacific Industries Sawmill Capacity, Production (K Units), Revenue (Million USD), Price (USD/Unit) and Gross Margin (2013-2018)

Figure Sierra Pacific Industries Sawmill Production Growth Rate (2013-2018)

Figure Sierra Pacific Industries Sawmill Production Market Share (2013-2018)

Figure Sierra Pacific Industries Sawmill Revenue Market Share (2013-2018)



Table Hampton Affiliates Basic Information, Manufacturing Base, Sales Area and Its Competitors

Table Hampton Affiliates Sawmill Capacity, Production (K Units), Revenue (Million USD), Price (USD/Unit) and Gross Margin (2013-2018)

Figure Hampton Affiliates Sawmill Production Growth Rate (2013-2018)

Figure Hampton Affiliates Sawmill Production Market Share (2013-2018)

Figure Hampton Affiliates Sawmill Revenue Market Share (2013-2018)

Table Arauco Basic Information, Manufacturing Base, Sales Area and Its Competitors Table Arauco Sawmill Capacity, Production (K Units), Revenue (Million USD), Price (USD/Unit) and Gross Margin (2013-2018)

Figure Arauco Sawmill Production Growth Rate (2013-2018)

Figure Arauco Sawmill Production Market Share (2013-2018)

Figure Arauco Sawmill Revenue Market Share (2013-2018)

Table Tolko Basic Information, Manufacturing Base, Sales Area and Its Competitors Table Tolko Sawmill Capacity, Production (K Units), Revenue (Million USD), Price (USD/Unit) and Gross Margin (2013-2018)

Figure Tolko Sawmill Production Growth Rate (2013-2018)

Figure Tolko Sawmill Production Market Share (2013-2018)

Figure Tolko Sawmill Revenue Market Share (2013-2018)

Table Production Base and Market Concentration Rate of Raw Material

Figure Price Trend of Key Raw Materials

Table Key Suppliers of Raw Materials

Figure Manufacturing Cost Structure of Sawmill

Figure Manufacturing Process Analysis of Sawmill

Figure Sawmill Industrial Chain Analysis

Table Raw Materials Sources of Sawmill Major Manufacturers in 2017

Table Major Buyers of Sawmill

Table Distributors/Traders List

Figure Global Sawmill Capacity, Production (K Units) and Growth Rate Forecast (2018-2025)

Figure Global Sawmill Revenue (Million USD) and Growth Rate Forecast (2018-2025)

Figure Global Sawmill Price (Million USD) and Trend Forecast (2018-2025)

Table Global Sawmill Production (K Units) Forecast by Region (2018-2025)

Figure Global Sawmill Production Market Share Forecast by Region (2018-2025)

Table Global Sawmill Consumption (K Units) Forecast by Region (2018-2025)

Figure Global Sawmill Consumption Market Share Forecast by Region (2018-2025)

Figure North America Sawmill Production (K Units) and Growth Rate Forecast (2018-2025)

Figure North America Sawmill Revenue (Million USD) and Growth Rate Forecast



(2018-2025)

Table North America Sawmill Production, Consumption, Export and Import (K Units) Forecast (2018-2025)

Figure Europe Sawmill Production (K Units) and Growth Rate Forecast (2018-2025) Figure Europe Sawmill Revenue (Million USD) and Growth Rate Forecast (2018-2025) Table Europe Sawmill Production, Consumption, Export and Import (K Units) Forecast (2018-2025)

Figure China Sawmill Production (K Units) and Growth Rate Forecast (2018-2025) Figure China Sawmill Revenue (Million USD) and Growth Rate Forecast (2018-2025) Table China Sawmill Production, Consumption, Export and Import (K Units) Forecast (2018-2025)

Figure Japan Sawmill Production (K Units) and Growth Rate Forecast (2018-2025) Figure Japan Sawmill Revenue (Million USD) and Growth Rate Forecast (2018-2025) Table Japan Sawmill Production, Consumption, Export and Import (K Units) Forecast (2018-2025)

Figure Southeast Asia Sawmill Production (K Units) and Growth Rate Forecast (2018-2025)

Figure Southeast Asia Sawmill Revenue (Million USD) and Growth Rate Forecast (2018-2025)

Table Southeast Asia Sawmill Production, Consumption, Export and Import (K Units) Forecast (2018-2025)

Figure India Sawmill Production (K Units) and Growth Rate Forecast (2018-2025) Figure India Sawmill Revenue (Million USD) and Growth Rate Forecast (2018-2025) Table India Sawmill Production, Consumption, Export and Import (K Units) Forecast (2018-2025)

Table Global Sawmill Production (K Units) Forecast by Type (2018-2025)

Figure Global Sawmill Production (K Units) Forecast by Type (2018-2025)

Table Global Sawmill Revenue (Million USD) Forecast by Type (2018-2025)

Figure Global Sawmill Revenue Market Share Forecast by Type (2018-2025)

Table Global Sawmill Price Forecast by Type (2018-2025)

Table Global Sawmill Consumption (K Units) Forecast by Application (2018-2025)

Figure Global Sawmill Consumption (K Units) Forecast by Application (2018-2025)

Table Research Programs/Design for This Report

Figure Bottom-up and Top-down Approaches for This Report

Figure Data Triangulation

Table Key Data Information from Secondary Sources

Table Key Data Information from Primary Source



I would like to order

Product name: Global Sawmill Market Research Report 2018

Product link: https://marketpublishers.com/r/G7EC015D887EN.html

Price: US\$ 2,900.00 (Single User License / Electronic Delivery)

If you want to order Corporate License or Hard Copy, please, contact our Customer

Service:

info@marketpublishers.com

Payment

To pay by Credit Card (Visa, MasterCard, American Express, PayPal), please, click button on product page https://marketpublishers.com/r/G7EC015D887EN.html

To pay by Wire Transfer, please, fill in your contact details in the form below:

First name:	
Last name:	
Email:	
Company:	
Address:	
City:	
Zip code:	
Country:	
Tel:	
Fax:	
Your message:	
	**All fields are required
	Custumer signature

Please, note that by ordering from marketpublishers.com you are agreeing to our Terms & Conditions at https://marketpublishers.com/docs/terms.html

To place an order via fax simply print this form, fill in the information below and fax the completed form to $+44\ 20\ 7900\ 3970$