

# Global Rotary Valves Market Professional Survey Report 2018

https://marketpublishers.com/r/GE0E08CC634EN.html

Date: June 2018

Pages: 125

Price: US\$ 3,500.00 (Single User License)

ID: GE0E08CC634EN

### **Abstracts**

This report studies the global Rotary Valves market status and forecast, categorizes the global Rotary Valves market size (value & volume) by manufacturers, type, application, and region.

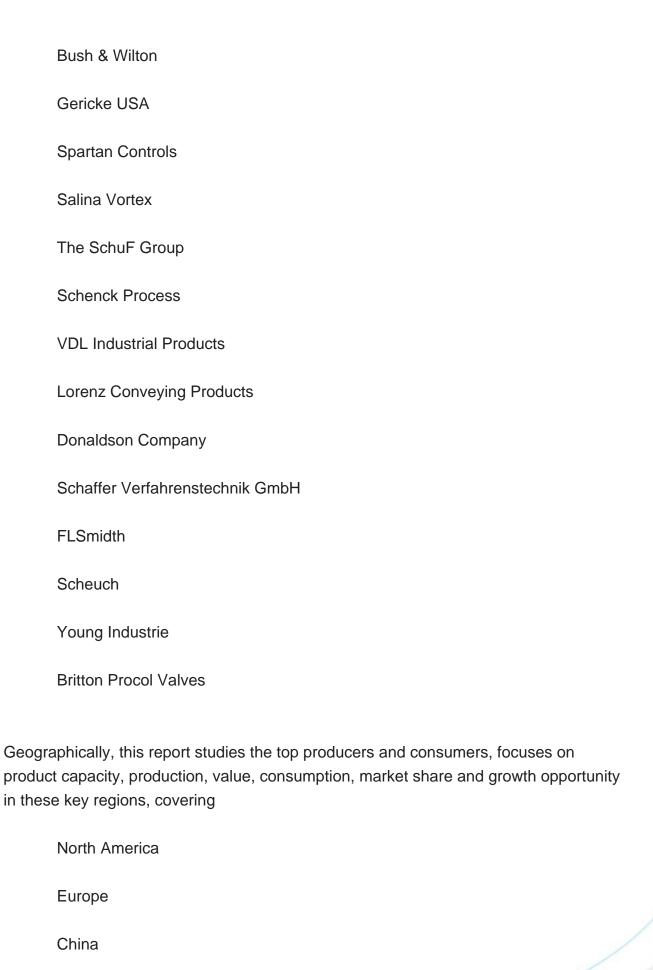
This report focuses on the top manufacturers in North America, Europe, Japan, China, India, Southeast Asia and other regions (Central & South America, and Middle East & Africa).

The global Rotary Valves market is valued at xx million US\$ in 2017 and is expected to reach xx million US\$ by the end of 2025, growing at a CAGR of xx.x % between 2018 and 2025.

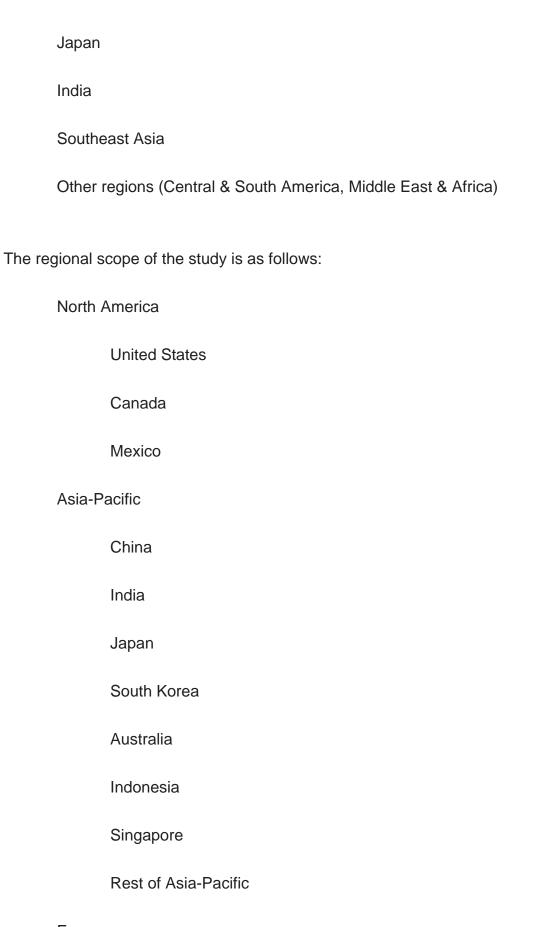
The major manufacturers covered in this report

Emerson
ANDRITZ Group
ACS Valves
Coperion
GEA
DMN-Westinghouse
Clyde Process Limited
Pelletron Corporation



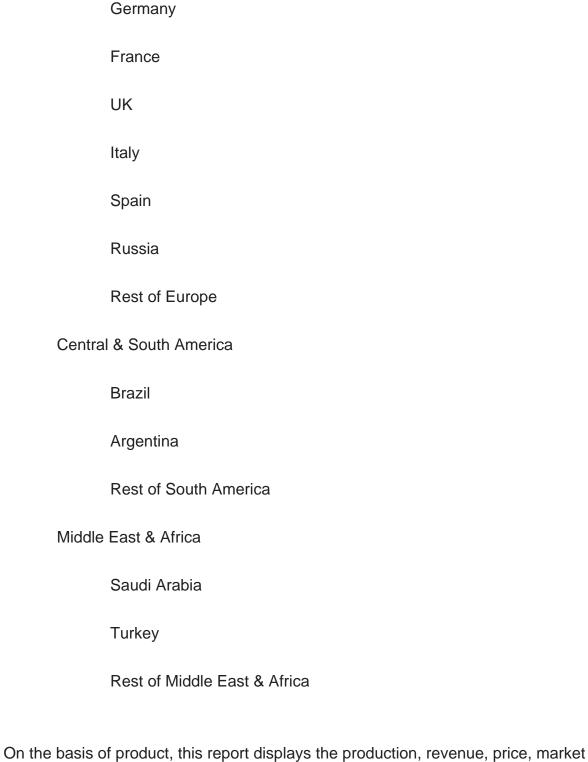






Europe





On the basis of product, this report displays the production, revenue, price, market share and growth rate of each type, primarily split into

Demountable Rotary Valves

Mini Rotary Valves



#### Others

B١	<ul><li>Application,</li></ul>	the	market	can	be	split	into
----	--------------------------------	-----	--------	-----	----	-------	------

Automotive

Machinery & Equipment

Construction

**Medical Devices** 

Power Industry

Chemical Industrial

Others

The study objectives of this report are:

To analyze and study the global Rotary Valves capacity, production, value, consumption, status (2013-2017) and forecast (2018-2025);

Focuses on the key Rotary Valves manufacturers, to study the capacity, production, value, market share and development plans in future.

Focuses on the global key manufacturers, to define, describe and analyze the market competition landscape, SWOT analysis.

To define, describe and forecast the market by type, application and region.

To analyze the global and key regions market potential and advantage, opportunity and challenge, restraints and risks.

To identify significant trends and factors driving or inhibiting the market growth.

To analyze the opportunities in the market for stakeholders by identifying the



high growth segments.

To strategically analyze each submarket with respect to individual growth trend and their contribution to the market.

To analyze competitive developments such as expansions, agreements, new product launches, and acquisitions in the market.

To strategically profile the key players and comprehensively analyze their growth strategies.

In this study, the years considered to estimate the market size of Rotary Valves are as follows:

History Year: 2013-2017

Base Year: 2017

Estimated Year: 2018

Forecast Year 2018 to 2025

For the data information by region, company, type and application, 2017 is considered as the base year. Whenever data information was unavailable for the base year, the prior year has been considered.

Key Stakeholders

Rotary Valves Manufacturers

Rotary Valves Distributors/Traders/Wholesalers

Rotary Valves Subcomponent Manufacturers

**Industry Association** 

**Downstream Vendors** 

**Available Customizations** 

With the given market data, QYResearch offers customizations according to the company's specific needs. The following customization options are available for the report:

Regional and country-level analysis of the Rotary Valves market, by end-use.

Detailed analysis and profiles of additional market players.



#### **Contents**

Global Rotary Valves Market Professional Survey Report 2018

#### 1 INDUSTRY OVERVIEW OF ROTARY VALVES

- 1.1 Definition and Specifications of Rotary Valves
  - 1.1.1 Definition of Rotary Valves
  - 1.1.2 Specifications of Rotary Valves
- 1.2 Classification of Rotary Valves
  - 1.2.1 Demountable Rotary Valves
  - 1.2.2 Mini Rotary Valves
  - 1.2.3 Others
- 1.3 Applications of Rotary Valves
  - 1.3.1 Automotive
  - 1.3.2 Machinery & Equipment
  - 1.3.3 Construction
  - 1.3.4 Medical Devices
  - 1.3.5 Power Industry
  - 1.3.6 Chemical Industrial
  - 1.3.7 Others
- 1.4 Market Segment by Regions
  - 1.4.1 North America
  - 1.4.2 Europe
  - 1.4.3 China
  - 1.4.4 Japan
  - 1.4.5 Southeast Asia
  - 1.4.6 India

#### 2 MANUFACTURING COST STRUCTURE ANALYSIS OF ROTARY VALVES

- 2.1 Raw Material and Suppliers
- 2.2 Manufacturing Cost Structure Analysis of Rotary Valves
- 2.3 Manufacturing Process Analysis of Rotary Valves
- 2.4 Industry Chain Structure of Rotary Valves

### 3 TECHNICAL DATA AND MANUFACTURING PLANTS ANALYSIS OF ROTARY VALVES



- 3.1 Capacity and Commercial Production Date of Global Rotary Valves Major Manufacturers in 2017
- 3.2 Manufacturing Plants Distribution of Global Rotary Valves Major Manufacturers in 2017
- 3.3 R&D Status and Technology Source of Global Rotary Valves Major Manufacturers in 2017
- 3.4 Raw Materials Sources Analysis of Global Rotary Valves Major Manufacturers in 2017

#### **4 GLOBAL ROTARY VALVES OVERALL MARKET OVERVIEW**

- 4.1 2013-2018E Overall Market Analysis
- 4.2 Capacity Analysis
  - 4.2.1 2013-2018E Global Rotary Valves Capacity and Growth Rate Analysis
  - 4.2.2 2017 Rotary Valves Capacity Analysis (Company Segment)
- 4.3 Sales Analysis
  - 4.3.1 2013-2018E Global Rotary Valves Sales and Growth Rate Analysis
  - 4.3.2 2017 Rotary Valves Sales Analysis (Company Segment)
- 4.4 Sales Price Analysis
- 4.4.1 2013-2018E Global Rotary Valves Sales Price
- 4.4.2 2017 Rotary Valves Sales Price Analysis (Company Segment)

#### **5 ROTARY VALVES REGIONAL MARKET ANALYSIS**

- 5.1 North America Rotary Valves Market Analysis
  - 5.1.1 North America Rotary Valves Market Overview
- 5.1.2 North America 2013-2018E Rotary Valves Local Supply, Import, Export, Local Consumption Analysis
  - 5.1.3 North America 2013-2018E Rotary Valves Sales Price Analysis
  - 5.1.4 North America 2017 Rotary Valves Market Share Analysis
- 5.2 Europe Rotary Valves Market Analysis
  - 5.2.1 Europe Rotary Valves Market Overview
- 5.2.2 Europe 2013-2018E Rotary Valves Local Supply, Import, Export, Local Consumption Analysis
- 5.2.3 Europe 2013-2018E Rotary Valves Sales Price Analysis
- 5.2.4 Europe 2017 Rotary Valves Market Share Analysis
- 5.3 China Rotary Valves Market Analysis
  - 5.3.1 China Rotary Valves Market Overview
  - 5.3.2 China 2013-2018E Rotary Valves Local Supply, Import, Export, Local



#### **Consumption Analysis**

- 5.3.3 China 2013-2018E Rotary Valves Sales Price Analysis
- 5.3.4 China 2017 Rotary Valves Market Share Analysis
- 5.4 Japan Rotary Valves Market Analysis
  - 5.4.1 Japan Rotary Valves Market Overview
  - 5.4.2 Japan 2013-2018E Rotary Valves Local Supply, Import, Export, Local

#### Consumption Analysis

- 5.4.3 Japan 2013-2018E Rotary Valves Sales Price Analysis
- 5.4.4 Japan 2017 Rotary Valves Market Share Analysis
- 5.5 Southeast Asia Rotary Valves Market Analysis
  - 5.5.1 Southeast Asia Rotary Valves Market Overview
- 5.5.2 Southeast Asia 2013-2018E Rotary Valves Local Supply, Import, Export, Local Consumption Analysis
- 5.5.3 Southeast Asia 2013-2018E Rotary Valves Sales Price Analysis
- 5.5.4 Southeast Asia 2017 Rotary Valves Market Share Analysis
- 5.6 India Rotary Valves Market Analysis
  - 5.6.1 India Rotary Valves Market Overview
- 5.6.2 India 2013-2018E Rotary Valves Local Supply, Import, Export, Local Consumption Analysis
  - 5.6.3 India 2013-2018E Rotary Valves Sales Price Analysis
  - 5.6.4 India 2017 Rotary Valves Market Share Analysis

# 6 GLOBAL 2013-2018E ROTARY VALVES SEGMENT MARKET ANALYSIS (BY TYPE)

- 6.1 Global 2013-2018E Rotary Valves Sales by Type
- 6.2 Different Types of Rotary Valves Product Interview Price Analysis
- 6.3 Different Types of Rotary Valves Product Driving Factors Analysis
  - 6.3.1 Demountable Rotary Valves of Rotary Valves Growth Driving Factor Analysis
  - 6.3.2 Mini Rotary Valves of Rotary Valves Growth Driving Factor Analysis
  - 6.3.3 Others of Rotary Valves Growth Driving Factor Analysis

# 7 GLOBAL 2013-2018E ROTARY VALVES SEGMENT MARKET ANALYSIS (BY APPLICATION)

- 7.1 Global 2013-2018E Rotary Valves Consumption by Application
- 7.2 Different Application of Rotary Valves Product Interview Price Analysis
- 7.3 Different Application of Rotary Valves Product Driving Factors Analysis
  - 7.3.1 Automotive of Rotary Valves Growth Driving Factor Analysis



- 7.3.2 Machinery & Equipment of Rotary Valves Growth Driving Factor Analysis
- 7.3.3 Construction of Rotary Valves Growth Driving Factor Analysis
- 7.3.4 Medical Devices of Rotary Valves Growth Driving Factor Analysis
- 7.3.5 Power Industry of Rotary Valves Growth Driving Factor Analysis
- 7.3.6 Chemical Industrial of Rotary Valves Growth Driving Factor Analysis
- 7.3.7 Others of Rotary Valves Growth Driving Factor Analysis

#### **8 MAJOR MANUFACTURERS ANALYSIS OF ROTARY VALVES**

- 8.1 Emerson
  - 8.1.1 Company Profile
  - 8.1.2 Product Picture and Specifications
    - 8.1.2.1 Product A
    - 8.1.2.2 Product B
- 8.1.3 Emerson 2017 Rotary Valves Sales, Ex-factory Price, Revenue, Gross Margin Analysis
- 8.1.4 Emerson 2017 Rotary Valves Business Region Distribution Analysis
- 8.2 ANDRITZ Group
  - 8.2.1 Company Profile
  - 8.2.2 Product Picture and Specifications
    - 8.2.2.1 Product A
    - 8.2.2.2 Product B
- 8.2.3 ANDRITZ Group 2017 Rotary Valves Sales, Ex-factory Price, Revenue, Gross Margin Analysis
  - 8.2.4 ANDRITZ Group 2017 Rotary Valves Business Region Distribution Analysis
- 8.3 ACS Valves
  - 8.3.1 Company Profile
  - 8.3.2 Product Picture and Specifications
    - 8.3.2.1 Product A
    - 8.3.2.2 Product B
- 8.3.3 ACS Valves 2017 Rotary Valves Sales, Ex-factory Price, Revenue, Gross Margin Analysis
- 8.3.4 ACS Valves 2017 Rotary Valves Business Region Distribution Analysis
- 8.4 Coperion
  - 8.4.1 Company Profile
  - 8.4.2 Product Picture and Specifications
    - 8.4.2.1 Product A
    - 8.4.2.2 Product B
- 8.4.3 Coperion 2017 Rotary Valves Sales, Ex-factory Price, Revenue, Gross Margin



#### **Analysis**

8.4.4 Coperion 2017 Rotary Valves Business Region Distribution Analysis

#### 8.5 GEA

- 8.5.1 Company Profile
- 8.5.2 Product Picture and Specifications
  - 8.5.2.1 Product A
  - 8.5.2.2 Product B
- 8.5.3 GEA 2017 Rotary Valves Sales, Ex-factory Price, Revenue, Gross Margin Analysis
- 8.5.4 GEA 2017 Rotary Valves Business Region Distribution Analysis
- 8.6 DMN-Westinghouse
  - 8.6.1 Company Profile
  - 8.6.2 Product Picture and Specifications
    - 8.6.2.1 Product A
    - 8.6.2.2 Product B
- 8.6.3 DMN-Westinghouse 2017 Rotary Valves Sales, Ex-factory Price, Revenue,

#### **Gross Margin Analysis**

- 8.6.4 DMN-Westinghouse 2017 Rotary Valves Business Region Distribution Analysis
- 8.7 Clyde Process Limited
  - 8.7.1 Company Profile
  - 8.7.2 Product Picture and Specifications
    - 8.7.2.1 Product A
    - 8.7.2.2 Product B
- 8.7.3 Clyde Process Limited 2017 Rotary Valves Sales, Ex-factory Price, Revenue,

#### **Gross Margin Analysis**

8.7.4 Clyde Process Limited 2017 Rotary Valves Business Region Distribution Analysis

- 8.8 Pelletron Corporation
  - 8.8.1 Company Profile
  - 8.8.2 Product Picture and Specifications
    - 8.8.2.1 Product A
    - 8.8.2.2 Product B
  - 8.8.3 Pelletron Corporation 2017 Rotary Valves Sales, Ex-factory Price, Revenue,

#### **Gross Margin Analysis**

- 8.8.4 Pelletron Corporation 2017 Rotary Valves Business Region Distribution Analysis
- 8.9 Bush & Wilton
  - 8.9.1 Company Profile
  - 8.9.2 Product Picture and Specifications
    - 8.9.2.1 Product A



- 8.9.2.2 Product B
- 8.9.3 Bush & Wilton 2017 Rotary Valves Sales, Ex-factory Price, Revenue, Gross Margin Analysis
- 8.9.4 Bush & Wilton 2017 Rotary Valves Business Region Distribution Analysis
- 8.10 Gericke USA
  - 8.10.1 Company Profile
  - 8.10.2 Product Picture and Specifications
    - 8.10.2.1 Product A
    - 8.10.2.2 Product B
- 8.10.3 Gericke USA 2017 Rotary Valves Sales, Ex-factory Price, Revenue, Gross Margin Analysis
- 8.10.4 Gericke USA 2017 Rotary Valves Business Region Distribution Analysis
- 8.11 Spartan Controls
- 8.12 Salina Vortex
- 8.13 The SchuF Group
- 8.14 Schenck Process
- 8.15 VDL Industrial Products
- 8.16 Lorenz Conveying Products
- 8.17 Donaldson Company
- 8.18 Schaffer Verfahrenstechnik GmbH
- 8.19 FLSmidth
- 8.20 Scheuch
- 8.21 Young Industrie
- 8.22 Britton Procol Valves

#### 9 DEVELOPMENT TREND OF ANALYSIS OF ROTARY VALVES MARKET

- 9.1 Global Rotary Valves Market Trend Analysis
  - 9.1.1 Global 2018-2025 Rotary Valves Market Size (Volume and Value) Forecast
  - 9.1.2 Global 2018-2025 Rotary Valves Sales Price Forecast
- 9.2 Rotary Valves Regional Market Trend
  - 9.2.1 North America 2018-2025 Rotary Valves Consumption Forecast
  - 9.2.2 Europe 2018-2025 Rotary Valves Consumption Forecast
  - 9.2.3 China 2018-2025 Rotary Valves Consumption Forecast
  - 9.2.4 Japan 2018-2025 Rotary Valves Consumption Forecast
- 9.2.5 Southeast Asia 2018-2025 Rotary Valves Consumption Forecast
- 9.2.6 India 2018-2025 Rotary Valves Consumption Forecast
- 9.3 Rotary Valves Market Trend (Product Type)
- 9.4 Rotary Valves Market Trend (Application)



#### 10 ROTARY VALVES MARKETING TYPE ANALYSIS

- 10.1 Rotary Valves Regional Marketing Type Analysis
- 10.2 Rotary Valves International Trade Type Analysis
- 10.3 Traders or Distributors with Contact Information of Rotary Valves by Region
- 10.4 Rotary Valves Supply Chain Analysis

#### 11 CONSUMERS ANALYSIS OF ROTARY VALVES

- 11.1 Consumer 1 Analysis
- 11.2 Consumer 2 Analysis
- 11.3 Consumer 3 Analysis
- 11.4 Consumer 4 Analysis

## 12 CONCLUSION OF THE GLOBAL ROTARY VALVES MARKET PROFESSIONAL SURVEY REPORT 2017

Methodology Analyst Introduction Data Source

The report requires updating with new data and is sent in 2-3 business days after order is placed.



### **List Of Tables**

#### LIST OF TABLES AND FIGURES

Figure Picture of Rotary Valves

Table Product Specifications of Rotary Valves

Table Classification of Rotary Valves

Figure Global Production Market Share of Rotary Valves by Type in 2017

Figure Demountable Rotary Valves Picture

Table Major Manufacturers of Demountable Rotary Valves

Figure Mini Rotary Valves Picture

Table Major Manufacturers of Mini Rotary Valves

Figure Others Picture

Table Major Manufacturers of Others

Table Applications of Rotary Valves

Figure Global Consumption Volume Market Share of Rotary Valves by Application in 2017

Figure Automotive Examples

Table Major Consumers in Automotive

Figure Machinery & Equipment Examples

Table Major Consumers in Machinery & Equipment

Figure Construction Examples

Table Major Consumers in Construction

Figure Medical Devices Examples

Table Major Consumers in Medical Devices

Figure Power Industry Examples

Table Major Consumers in Power Industry

Figure Chemical Industrial Examples

Table Major Consumers in Chemical Industrial

Figure Others Examples

Table Major Consumers in Others

Figure Market Share of Rotary Valves by Regions

Figure North America Rotary Valves Market Size (Million USD) (2013-2025)

Figure Europe Rotary Valves Market Size (Million USD) (2013-2025)

Figure China Rotary Valves Market Size (Million USD) (2013-2025)

Figure Japan Rotary Valves Market Size (Million USD) (2013-2025)

Figure Southeast Asia Rotary Valves Market Size (Million USD) (2013-2025)

Figure India Rotary Valves Market Size (Million USD) (2013-2025)

Table Rotary Valves Raw Material and Suppliers

Table Manufacturing Cost Structure Analysis of Rotary Valves in 2017



Figure Manufacturing Process Analysis of Rotary Valves

Figure Industry Chain Structure of Rotary Valves

Table Capacity and Commercial Production Date of Global Rotary Valves Major Manufacturers in 2017

Table Manufacturing Plants Distribution of Global Rotary Valves Major Manufacturers in 2017

Table R&D Status and Technology Source of Global Rotary Valves Major Manufacturers in 2017

Table Raw Materials Sources Analysis of Global Rotary Valves Major Manufacturers in 2017

Table Global Capacity, Sales, Price, Cost, Sales Revenue (M USD) and Gross Margin of Rotary Valves 2013-2018E

Figure Global 2013-2018E Rotary Valves Market Size (Volume) and Growth Rate

Figure Global 2013-2018E Rotary Valves Market Size (Value) and Growth Rate

Table 2013-2018E Global Rotary Valves Capacity and Growth Rate

Table 2017 Global Rotary Valves Capacity (K Units) List (Company Segment)

Table 2013-2018E Global Rotary Valves Sales (K Units) and Growth Rate

Table 2017 Global Rotary Valves Sales (K Units) List (Company Segment)

Table 2013-2018E Global Rotary Valves Sales Price (USD/Unit)

Table 2017 Global Rotary Valves Sales Price (USD/Unit) List (Company Segment)

Figure North America Capacity Overview

Table North America Supply, Import, Export and Consumption (K Units) of Rotary Valves 2013-2018E

Figure North America 2013-2018E Rotary Valves Sales Price (USD/Unit)

Figure North America 2017 Rotary Valves Sales Market Share

Figure Europe Capacity Overview

Table Europe Supply, Import, Export and Consumption (K Units) of Rotary Valves 2013-2018E

Figure Europe 2013-2018E Rotary Valves Sales Price (USD/Unit)

Figure Europe 2017 Rotary Valves Sales Market Share

Figure China Capacity Overview

Table China Supply, Import, Export and Consumption (K Units) of Rotary Valves 2013-2018E

Figure China 2013-2018E Rotary Valves Sales Price (USD/Unit)

Figure China 2017 Rotary Valves Sales Market Share

Figure Japan Capacity Overview

Table Japan Supply, Import, Export and Consumption (K Units) of Rotary Valves 2013-2018E

Figure Japan 2013-2018E Rotary Valves Sales Price (USD/Unit)



Figure Japan 2017 Rotary Valves Sales Market Share

Figure Southeast Asia Capacity Overview

Table Southeast Asia Supply, Import, Export and Consumption (K Units) of Rotary

Valves 2013-2018E

Figure Southeast Asia 2013-2018E Rotary Valves Sales Price (USD/Unit)

Figure Southeast Asia 2017 Rotary Valves Sales Market Share

Figure India Capacity Overview

Table India Supply, Import, Export and Consumption (K Units) of Rotary Valves

2013-2018E

Figure India 2013-2018E Rotary Valves Sales Price (USD/Unit)

Figure India 2017 Rotary Valves Sales Market Share

Table Global 2013-2018E Rotary Valves Sales (K Units) by Type

Table Different Types Rotary Valves Product Interview Price

Table Global 2013-2018E Rotary Valves Sales (K Units) by Application

Table Different Application Rotary Valves Product Interview Price

**Table Emerson Information List** 

Table Product A Overview

**Table Product B Overview** 

Table 2017 Emerson Rotary Valves Revenue (Million USD), Sales (K Units), Ex-factory

Price (USD/Unit)

Figure 2017 Emerson Rotary Valves Business Region Distribution

Table ANDRITZ Group Information List

**Table Product A Overview** 

Table Product B Overview

Table 2017 ANDRITZ Group Rotary Valves Revenue (Million USD), Sales (K Units), Ex-

factory Price (USD/Unit)

Figure 2017 ANDRITZ Group Rotary Valves Business Region Distribution

Table ACS Valves Information List

**Table Product A Overview** 

Table Product B Overview

Table 2015 ACS Valves Rotary Valves Revenue (Million USD), Sales (K Units), Ex-

factory Price (USD/Unit)

Figure 2017 ACS Valves Rotary Valves Business Region Distribution

**Table Coperion Information List** 

**Table Product A Overview** 

Table Product B Overview

Table 2017 Coperion Rotary Valves Revenue (Million USD), Sales (K Units), Ex-factory

Price (USD/Unit)

Figure 2017 Coperion Rotary Valves Business Region Distribution



**Table GEA Information List** 

**Table Product A Overview** 

Table Product B Overview

Table 2017 GEA Rotary Valves Revenue (Million USD), Sales (K Units), Ex-factory

Price (USD/Unit)

Figure 2017 GEA Rotary Valves Business Region Distribution

Table DMN-Westinghouse Information List

**Table Product A Overview** 

Table Product B Overview

Table 2017 DMN-Westinghouse Rotary Valves Revenue (Million USD), Sales (K Units),

Ex-factory Price (USD/Unit)

Figure 2017 DMN-Westinghouse Rotary Valves Business Region Distribution

Table Clyde Process Limited Information List

Table Product A Overview

**Table Product B Overview** 

Table 2017 Clyde Process Limited Rotary Valves Revenue (Million USD), Sales (K

Units), Ex-factory Price (USD/Unit)

Figure 2017 Clyde Process Limited Rotary Valves Business Region Distribution

Table Pelletron Corporation Information List

**Table Product A Overview** 

Table Product B Overview

Table 2017 Pelletron Corporation Rotary Valves Revenue (Million USD), Sales (K

Units), Ex-factory Price (USD/Unit)

Figure 2017 Pelletron Corporation Rotary Valves Business Region Distribution

Table Bush & Wilton Information List

**Table Product A Overview** 

Table Product B Overview

Table 2017 Bush & Wilton Rotary Valves Revenue (Million USD), Sales (K Units), Ex-

factory Price (USD/Unit)

Figure 2017 Bush & Wilton Rotary Valves Business Region Distribution

Table Gericke USA Information List

**Table Product A Overview** 

Table Product B Overview

Table 2017 Gericke USA Rotary Valves Revenue (Million USD), Sales (K Units), Ex-

factory Price (USD/Unit)

Figure 2017 Gericke USA Rotary Valves Business Region Distribution

**Table Spartan Controls Information List** 

Table Salina Vortex Information List

Table The SchuF Group Information List



Table Schenck Process Information List

Table VDL Industrial Products Information List

Table Lorenz Conveying Products Information List

Table Donaldson Company Information List

Table Schaffer Verfahrenstechnik GmbH Information List

Table FLSmidth Information List

**Table Scheuch Information List** 

Table Young Industrie Information List

Table Britton Procol Valves Information List

Figure Global 2018-2025 Rotary Valves Market Size (K Units) and Growth Rate Forecast

Figure Global 2018-2025 Rotary Valves Market Size (Million USD) and Growth Rate Forecast

Figure Global 2018-2025 Rotary Valves Sales Price (USD/Unit) Forecast

Figure North America 2018-2025 Rotary Valves Consumption Volume (K Units) and Growth Rate Forecast

Figure China 2018-2025 Rotary Valves Consumption Volume (K Units) and Growth Rate Forecast

Figure Europe 2018-2025 Rotary Valves Consumption Volume (K Units) and Growth Rate Forecast

Figure Southeast Asia 2018-2025 Rotary Valves Consumption Volume (K Units) and Growth Rate Forecast

Figure Japan 2018-2025 Rotary Valves Consumption Volume (K Units) and Growth Rate Forecast

Figure India 2018-2025 Rotary Valves Consumption Volume (K Units) and Growth Rate Forecast

Table Global Sales Volume (K Units) of Rotary Valves by Type 2018-2025

Table Global Consumption Volume (K Units) of Rotary Valves by Application 2018-2025 Table Traders or Distributors with Contact Information of Rotary Valves by Region



#### I would like to order

Product name: Global Rotary Valves Market Professional Survey Report 2018

Product link: https://marketpublishers.com/r/GE0E08CC634EN.html

Price: US\$ 3,500.00 (Single User License / Electronic Delivery)

If you want to order Corporate License or Hard Copy, please, contact our Customer

Service:

info@marketpublishers.com

### **Payment**

To pay by Credit Card (Visa, MasterCard, American Express, PayPal), please, click button on product page <a href="https://marketpublishers.com/r/GE0E08CC634EN.html">https://marketpublishers.com/r/GE0E08CC634EN.html</a>

To pay by Wire Transfer, please, fill in your contact details in the form below:

First name:		
Last name:		
Email:		
Company:		
Address:		
City:		
Zip code:		
Country:		
Tel:		
Fax:		
Your message:		
	**All fields are required	
	Custumer signature	

Please, note that by ordering from marketpublishers.com you are agreeing to our Terms & Conditions at <a href="https://marketpublishers.com/docs/terms.html">https://marketpublishers.com/docs/terms.html</a>

To place an order via fax simply print this form, fill in the information below and fax the completed form to +44 20 7900 3970