

# Global Rolling Ring Turnings Crusher Sales Market Report 2018

https://marketpublishers.com/r/G2B040B25A7EN.html

Date: June 2018

Pages: 105

Price: US\$ 4,000.00 (Single User License)

ID: G2B040B25A7EN

### **Abstracts**

This report studies the global Rolling Ring Turnings Crusher market status and forecast, categorizes the global Rolling Ring Turnings Crusher market size (value & volume) by key players, type, application, and region. This report focuses on the top players in North America, Europe, China, Japan, Southeast Asia India and Other regions (Middle East & Africa, Central & South America).

The global Rolling Ring Turnings Crusher market is valued at million US\$ in 2017 and will reach million US\$ by the end of 2025, growing at a CAGR of during 2018-2025. The major players covered in this report

Rock Systems

American Pulverizer

McLanahan

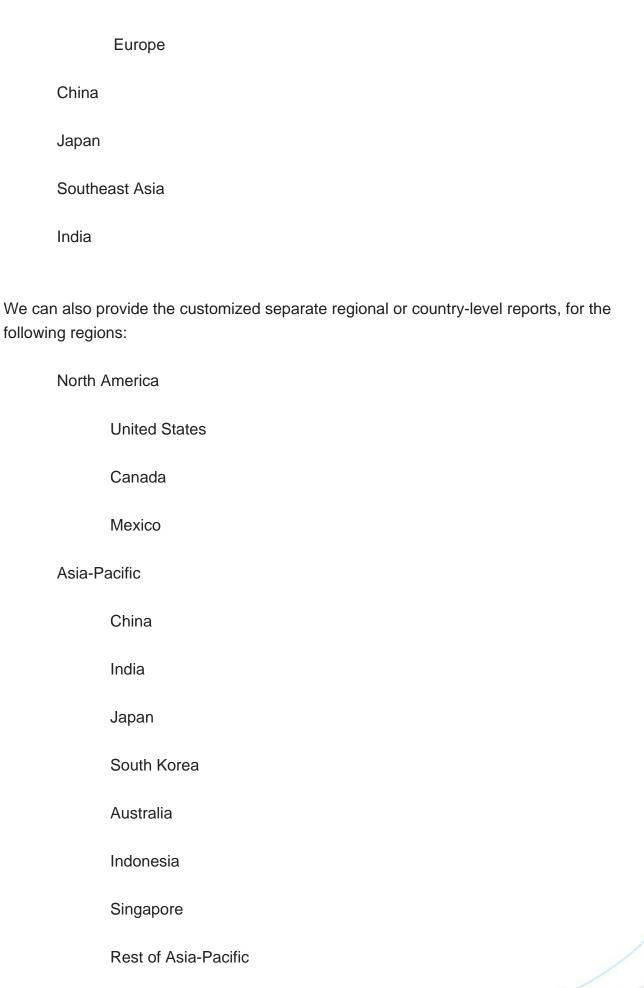
Techna-Flo

Rackers Equipment

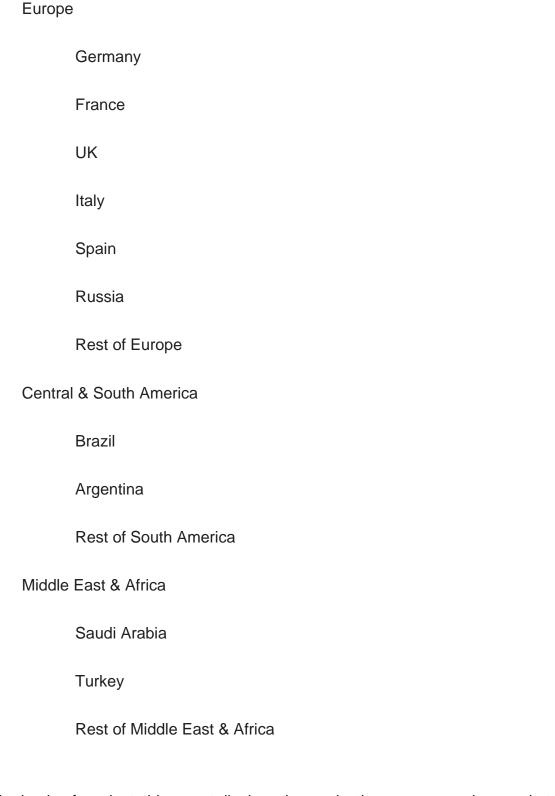
Geographically, this report studies the key regions, focuses on product sales, value, market share and growth opportunity in these regions, covering

**United States** 





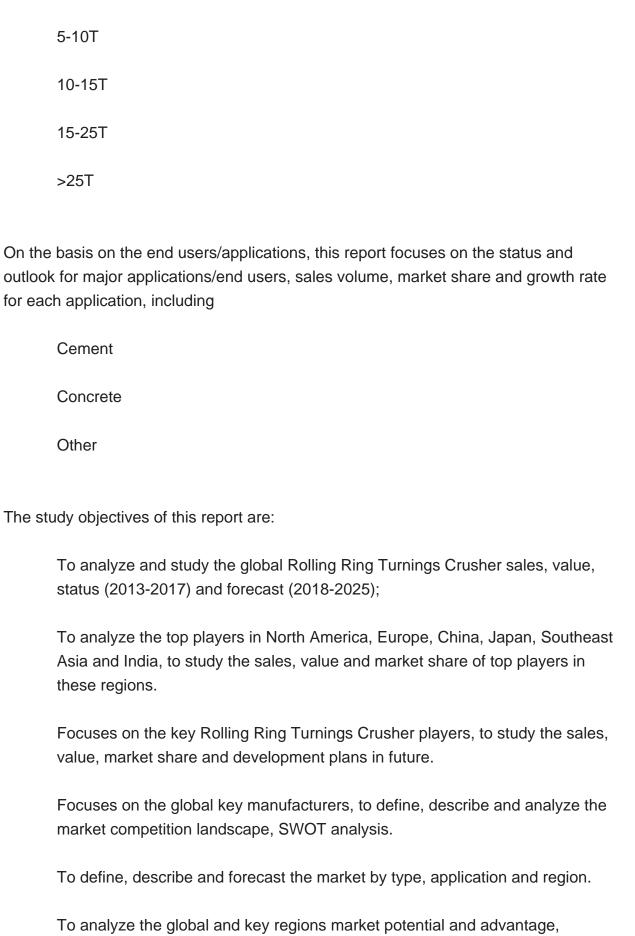




On the basis of product, this report displays the production, revenue, price, market share and growth rate of each type, primarily split into

2-5T





opportunity and challenge, restraints and risks.



To identify significant trends and factors driving or inhibiting the market growth.

To analyze the opportunities in the market for stakeholders by identifying the high growth segments.

To strategically analyze each submarket with respect to individual growth trend and their contribution to the market

To analyze competitive developments such as expansions, agreements, new product launches, and acquisitions in the market

To strategically profile the key players and comprehensively analyze their growth strategies.

In this study, the years considered to estimate the market size of Rolling Ring Turnings Crusher are as follows:

History Year: 2013-2017

Base Year: 2017

Estimated Year: 2018

Forecast Year 2018 to 2025

For the data information by region, company, type and application, 2017 is considered as the base year. Whenever data information was unavailable for the base year, the prior year has been considered.

**Key Stakeholders** 

Rolling Ring Turnings Crusher Manufacturers

Rolling Ring Turnings Crusher Distributors/Traders/Wholesalers

Rolling Ring Turnings Crusher Subcomponent Manufacturers

**Industry Association** 

**Downstream Vendors** 

**Available Customizations** 



With the given market data, QYResearch offers customizations according to the company's specific needs. The following customization options are available for the report:

Regional and country-level analysis of the Rolling Ring Turnings Crusher market, by end-use.

Detailed analysis and profiles of additional market players.



### **Contents**

Global Rolling Ring Turnings Crusher Sales Market Report 2018

#### 1 ROLLING RING TURNINGS CRUSHER MARKET OVERVIEW

- 1.1 Product Overview and Scope of Rolling Ring Turnings Crusher
- 1.2 Classification of Rolling Ring Turnings Crusher by Product Category
- 1.2.1 Global Rolling Ring Turnings Crusher Market Size (Sales) Comparison by Type (2013-2025)
- 1.2.2 Global Rolling Ring Turnings Crusher Market Size (Sales) Market Share by Type (Product Category) in 2017
  - 1.2.3 2-5T
  - 1.2.4 5-10T
  - 1.2.5 10-15T
  - 1.2.6 15-25T
  - 1.2.7 >25T
- 1.3 Global Rolling Ring Turnings Crusher Market by Application/End Users
- 1.3.1 Global Rolling Ring Turnings Crusher Sales (Volume) and Market Share Comparison by Application (2013-2025)
  - 1.3.1 Cement
  - 1.3.2 Concrete
  - 1.3.3 Other
- 1.4 Global Rolling Ring Turnings Crusher Market by Region
- 1.4.1 Global Rolling Ring Turnings Crusher Market Size (Value) Comparison by Region (2013-2025)
  - 1.4.2 United States Rolling Ring Turnings Crusher Status and Prospect (2013-2025)
  - 1.4.3 Europe Rolling Ring Turnings Crusher Status and Prospect (2013-2025)
  - 1.4.4 China Rolling Ring Turnings Crusher Status and Prospect (2013-2025)
  - 1.4.5 Japan Rolling Ring Turnings Crusher Status and Prospect (2013-2025)
  - 1.4.6 Southeast Asia Rolling Ring Turnings Crusher Status and Prospect (2013-2025)
  - 1.4.7 India Rolling Ring Turnings Crusher Status and Prospect (2013-2025)
- 1.5 Global Market Size (Value and Volume) of Rolling Ring Turnings Crusher (2013-2025)
- 1.5.1 Global Rolling Ring Turnings Crusher Sales and Growth Rate (2013-2025)
- 1.5.2 Global Rolling Ring Turnings Crusher Revenue and Growth Rate (2013-2025)

# 2 GLOBAL ROLLING RING TURNINGS CRUSHER COMPETITION BY PLAYERS/SUPPLIERS, TYPE AND APPLICATION



- 2.1 Global Rolling Ring Turnings Crusher Market Competition by Players/Suppliers
- 2.1.1 Global Rolling Ring Turnings Crusher Sales and Market Share of Key Players/Suppliers (2013-2018)
- 2.1.2 Global Rolling Ring Turnings Crusher Revenue and Share by Players/Suppliers (2013-2018)
- 2.2 Global Rolling Ring Turnings Crusher (Volume and Value) by Type
- 2.2.1 Global Rolling Ring Turnings Crusher Sales and Market Share by Type (2013-2018)
- 2.2.2 Global Rolling Ring Turnings Crusher Revenue and Market Share by Type (2013-2018)
- 2.3 Global Rolling Ring Turnings Crusher (Volume and Value) by Region
- 2.3.1 Global Rolling Ring Turnings Crusher Sales and Market Share by Region (2013-2018)
- 2.3.2 Global Rolling Ring Turnings Crusher Revenue and Market Share by Region (2013-2018)
- 2.4 Global Rolling Ring Turnings Crusher (Volume) by Application

# 3 UNITED STATES ROLLING RING TURNINGS CRUSHER (VOLUME, VALUE AND SALES PRICE)

- 3.1 United States Rolling Ring Turnings Crusher Sales and Value (2013-2018)
- 3.1.1 United States Rolling Ring Turnings Crusher Sales and Growth Rate (2013-2018)
- 3.1.2 United States Rolling Ring Turnings Crusher Revenue and Growth Rate (2013-2018)
  - 3.1.3 United States Rolling Ring Turnings Crusher Sales Price Trend (2013-2018)
- 3.2 United States Rolling Ring Turnings Crusher Sales Volume and Market Share by Players (2013-2018)
- 3.3 United States Rolling Ring Turnings Crusher Sales Volume and Market Share by Type (2013-2018)
- 3.4 United States Rolling Ring Turnings Crusher Sales Volume and Market Share by Application (2013-2018)

# 4 EUROPE ROLLING RING TURNINGS CRUSHER (VOLUME, VALUE AND SALES PRICE)

- 4.1 Europe Rolling Ring Turnings Crusher Sales and Value (2013-2018)
- 4.1.1 Europe Rolling Ring Turnings Crusher Sales and Growth Rate (2013-2018)



- 4.1.2 Europe Rolling Ring Turnings Crusher Revenue and Growth Rate (2013-2018)
- 4.1.3 Europe Rolling Ring Turnings Crusher Sales Price Trend (2013-2018)
- 4.2 Europe Rolling Ring Turnings Crusher Sales Volume and Market Share by Players (2013-2018)
- 4.3 Europe Rolling Ring Turnings Crusher Sales Volume and Market Share by Type (2013-2018)
- 4.4 Europe Rolling Ring Turnings Crusher Sales Volume and Market Share by Application (2013-2018)

### 5 CHINA ROLLING RING TURNINGS CRUSHER (VOLUME, VALUE AND SALES PRICE)

- 5.1 China Rolling Ring Turnings Crusher Sales and Value (2013-2018)
  - 5.1.1 China Rolling Ring Turnings Crusher Sales and Growth Rate (2013-2018)
  - 5.1.2 China Rolling Ring Turnings Crusher Revenue and Growth Rate (2013-2018)
  - 5.1.3 China Rolling Ring Turnings Crusher Sales Price Trend (2013-2018)
- 5.2 China Rolling Ring Turnings Crusher Sales Volume and Market Share by Players (2013-2018)
- 5.3 China Rolling Ring Turnings Crusher Sales Volume and Market Share by Type (2013-2018)
- 5.4 China Rolling Ring Turnings Crusher Sales Volume and Market Share by Application (2013-2018)

# 6 JAPAN ROLLING RING TURNINGS CRUSHER (VOLUME, VALUE AND SALES PRICE)

- 6.1 Japan Rolling Ring Turnings Crusher Sales and Value (2013-2018)
- 6.1.1 Japan Rolling Ring Turnings Crusher Sales and Growth Rate (2013-2018)
- 6.1.2 Japan Rolling Ring Turnings Crusher Revenue and Growth Rate (2013-2018)
- 6.1.3 Japan Rolling Ring Turnings Crusher Sales Price Trend (2013-2018)
- 6.2 Japan Rolling Ring Turnings Crusher Sales Volume and Market Share by Players (2013-2018)
- 6.3 Japan Rolling Ring Turnings Crusher Sales Volume and Market Share by Type (2013-2018)
- 6.4 Japan Rolling Ring Turnings Crusher Sales Volume and Market Share by Application (2013-2018)

# 7 SOUTHEAST ASIA ROLLING RING TURNINGS CRUSHER (VOLUME, VALUE AND SALES PRICE)



- 7.1 Southeast Asia Rolling Ring Turnings Crusher Sales and Value (2013-2018)
- 7.1.1 Southeast Asia Rolling Ring Turnings Crusher Sales and Growth Rate (2013-2018)
- 7.1.2 Southeast Asia Rolling Ring Turnings Crusher Revenue and Growth Rate (2013-2018)
- 7.1.3 Southeast Asia Rolling Ring Turnings Crusher Sales Price Trend (2013-2018)
- 7.2 Southeast Asia Rolling Ring Turnings Crusher Sales Volume and Market Share by Players (2013-2018)
- 7.3 Southeast Asia Rolling Ring Turnings Crusher Sales Volume and Market Share by Type (2013-2018)
- 7.4 Southeast Asia Rolling Ring Turnings Crusher Sales Volume and Market Share by Application (2013-2018)

# 8 INDIA ROLLING RING TURNINGS CRUSHER (VOLUME, VALUE AND SALES PRICE)

- 8.1 India Rolling Ring Turnings Crusher Sales and Value (2013-2018)
  - 8.1.1 India Rolling Ring Turnings Crusher Sales and Growth Rate (2013-2018)
  - 8.1.2 India Rolling Ring Turnings Crusher Revenue and Growth Rate (2013-2018)
  - 8.1.3 India Rolling Ring Turnings Crusher Sales Price Trend (2013-2018)
- 8.2 India Rolling Ring Turnings Crusher Sales Volume and Market Share by Players (2013-2018)
- 8.3 India Rolling Ring Turnings Crusher Sales Volume and Market Share by Type (2013-2018)
- 8.4 India Rolling Ring Turnings Crusher Sales Volume and Market Share by Application (2013-2018)

### 9 GLOBAL ROLLING RING TURNINGS CRUSHER PLAYERS/SUPPLIERS PROFILES AND SALES DATA

- 9.1 Rock Systems
  - 9.1.1 Company Basic Information, Manufacturing Base and Competitors
  - 9.1.2 Rolling Ring Turnings Crusher Product Category, Application and Specification
    - 9.1.2.1 Product A
    - 9.1.2.2 Product B
- 9.1.3 Rock Systems Rolling Ring Turnings Crusher Sales, Revenue, Price and Gross Margin (2013-2018)
- 9.1.4 Main Business/Business Overview



- 9.2 American Pulverizer
  - 9.2.1 Company Basic Information, Manufacturing Base and Competitors
  - 9.2.2 Rolling Ring Turnings Crusher Product Category, Application and Specification
    - 9.2.2.1 Product A
    - 9.2.2.2 Product B
- 9.2.3 American Pulverizer Rolling Ring Turnings Crusher Sales, Revenue, Price and Gross Margin (2013-2018)
  - 9.2.4 Main Business/Business Overview
- 9.3 McLanahan
  - 9.3.1 Company Basic Information, Manufacturing Base and Competitors
  - 9.3.2 Rolling Ring Turnings Crusher Product Category, Application and Specification
    - 9.3.2.1 Product A
    - 9.3.2.2 Product B
- 9.3.3 McLanahan Rolling Ring Turnings Crusher Sales, Revenue, Price and Gross Margin (2013-2018)
  - 9.3.4 Main Business/Business Overview
- 9.4 Techna-Flo
  - 9.4.1 Company Basic Information, Manufacturing Base and Competitors
  - 9.4.2 Rolling Ring Turnings Crusher Product Category, Application and Specification
    - 9.4.2.1 Product A
    - 9.4.2.2 Product B
- 9.4.3 Techna-Flo Rolling Ring Turnings Crusher Sales, Revenue, Price and Gross Margin (2013-2018)
  - 9.4.4 Main Business/Business Overview
- 9.5 Rackers Equipment
  - 9.5.1 Company Basic Information, Manufacturing Base and Competitors
  - 9.5.2 Rolling Ring Turnings Crusher Product Category, Application and Specification
    - 9.5.2.1 Product A
    - 9.5.2.2 Product B
- 9.5.3 Rackers Equipment Rolling Ring Turnings Crusher Sales, Revenue, Price and Gross Margin (2013-2018)
  - 9.5.4 Main Business/Business Overview

#### 10 ROLLING RING TURNINGS CRUSHER MAUFACTURING COST ANALYSIS

- 10.1 Rolling Ring Turnings Crusher Key Raw Materials Analysis
  - 10.1.1 Key Raw Materials
  - 10.1.2 Price Trend of Key Raw Materials
  - 10.1.3 Key Suppliers of Raw Materials



- 10.1.4 Market Concentration Rate of Raw Materials
- 10.2 Proportion of Manufacturing Cost Structure
  - 10.2.1 Raw Materials
  - 10.2.2 Labor Cost
- 10.2.3 Manufacturing Process Analysis of Rolling Ring Turnings Crusher
- 10.3 Manufacturing Process Analysis of Rolling Ring Turnings Crusher

### 11 INDUSTRIAL CHAIN, SOURCING STRATEGY AND DOWNSTREAM BUYERS

- 11.1 Rolling Ring Turnings Crusher Industrial Chain Analysis
- 11.2 Upstream Raw Materials Sourcing
- 11.3 Raw Materials Sources of Rolling Ring Turnings Crusher Major Manufacturers in 2017
- 11.4 Downstream Buyers

### 12 MARKETING STRATEGY ANALYSIS, DISTRIBUTORS/TRADERS

- 12.1 Marketing Channel
  - 12.1.1 Direct Marketing
  - 12.1.2 Indirect Marketing
- 12.1.3 Marketing Channel Development Trend
- 12.2 Market Positioning
  - 12.2.1 Pricing Strategy
  - 12.2.2 Brand Strategy
  - 12.2.3 Target Client
- 12.3 Distributors/Traders List

#### 13 MARKET EFFECT FACTORS ANALYSIS

- 13.1 Technology Progress/Risk
  - 13.1.1 Substitutes Threat
- 13.1.2 Technology Progress in Related Industry
- 13.2 Consumer Needs/Customer Preference Change
- 13.3 Economic/Political Environmental Change

### 14 GLOBAL ROLLING RING TURNINGS CRUSHER MARKET FORECAST (2018-2025)

14.1 Global Rolling Ring Turnings Crusher Sales Volume, Revenue and Price Forecast



(2018-2025)

- 14.1.1 Global Rolling Ring Turnings Crusher Sales Volume and Growth Rate Forecast (2018-2025)
- 14.1.2 Global Rolling Ring Turnings Crusher Revenue and Growth Rate Forecast (2018-2025)
- 14.1.3 Global Rolling Ring Turnings Crusher Price and Trend Forecast (2018-2025)
- 14.2 Global Rolling Ring Turnings Crusher Sales Volume, Revenue and Growth Rate Forecast by Region (2018-2025)
- 14.2.1 Global Rolling Ring Turnings Crusher Sales Volume and Growth Rate Forecast by Regions (2018-2025)
- 14.2.2 Global Rolling Ring Turnings Crusher Revenue and Growth Rate Forecast by Regions (2018-2025)
- 14.2.3 United States Rolling Ring Turnings Crusher Sales Volume, Revenue and Growth Rate Forecast (2018-2025)
- 14.2.4 Europe Rolling Ring Turnings Crusher Sales Volume, Revenue and Growth Rate Forecast (2018-2025)
- 14.2.5 China Rolling Ring Turnings Crusher Sales Volume, Revenue and Growth Rate Forecast (2018-2025)
- 14.2.6 Japan Rolling Ring Turnings Crusher Sales Volume, Revenue and Growth Rate Forecast (2018-2025)
- 14.2.7 Southeast Asia Rolling Ring Turnings Crusher Sales Volume, Revenue and Growth Rate Forecast (2018-2025)
- 14.2.8 India Rolling Ring Turnings Crusher Sales Volume, Revenue and Growth Rate Forecast (2018-2025)
- 14.3 Global Rolling Ring Turnings Crusher Sales Volume, Revenue and Price Forecast by Type (2018-2025)
  - 14.3.1 Global Rolling Ring Turnings Crusher Sales Forecast by Type (2018-2025)
  - 14.3.2 Global Rolling Ring Turnings Crusher Revenue Forecast by Type (2018-2025)
  - 14.3.3 Global Rolling Ring Turnings Crusher Price Forecast by Type (2018-2025)
- 14.4 Global Rolling Ring Turnings Crusher Sales Volume Forecast by Application (2018-2025)

#### 15 RESEARCH FINDINGS AND CONCLUSION

#### **16 APPENDIX**

- 16.1 Methodology/Research Approach
  - 16.1.1 Research Programs/Design
  - 16.1.2 Market Size Estimation



16.1.3 Market Breakdown and Data Triangulation

16.2 Data Source

16.2.1 Secondary Sources

16.2.2 Primary Sources

16.3 Disclaimer

The report requires updating with new data and is sent in 2-3 business days after order is placed.



### **List Of Tables**

#### LIST OF TABLES AND FIGURES

Figure Product Picture of Rolling Ring Turnings Crusher

Figure Global Rolling Ring Turnings Crusher Sales Volume Comparison (K Units) by Type (2013-2025)

Figure Global Rolling Ring Turnings Crusher Sales Volume Market Share by Type (Product Category) in 2017

Figure 2-5T Product Picture

Figure 5-10T Product Picture

Figure 10-15T Product Picture

Figure 15-25T Product Picture

Figure >25T Product Picture

Figure Global Rolling Ring Turnings Crusher Sales Comparison (K Units) by Application (2013-2025)

Figure Global Sales Market Share of Rolling Ring Turnings Crusher by Application in 2017

Figure Cement Examples

Table Key Downstream Customer in Cement

Figure Concrete Examples

Table Key Downstream Customer in Concrete

Figure Other Examples

Table Key Downstream Customer in Other

Figure Global Rolling Ring Turnings Crusher Market Size (Million USD) by Regions (2013-2025)

Figure United States Rolling Ring Turnings Crusher Revenue (Million USD) and Growth Rate (2013-2025)

Figure Europe Rolling Ring Turnings Crusher Revenue (Million USD) and Growth Rate (2013-2025)

Figure China Rolling Ring Turnings Crusher Revenue (Million USD) and Growth Rate (2013-2025)

Figure Japan Rolling Ring Turnings Crusher Revenue (Million USD) and Growth Rate (2013-2025)

Figure Southeast Asia Rolling Ring Turnings Crusher Revenue (Million USD) and Growth Rate (2013-2025)

Figure India Rolling Ring Turnings Crusher Revenue (Million USD) and Growth Rate (2013-2025)

Figure Global Rolling Ring Turnings Crusher Sales Volume (K Units) and Growth Rate (2013-2025)



Figure Global Rolling Ring Turnings Crusher Revenue (Million USD) and Growth Rate (2013-2025)

Figure Global Market Major Players Rolling Ring Turnings Crusher Sales Volume (K Units) (2013-2018)

Table Global Rolling Ring Turnings Crusher Sales (K Units) of Key Players/Suppliers (2013-2018)

Table Global Rolling Ring Turnings Crusher Sales Share by Players/Suppliers (2013-2018)

Figure 2017 Rolling Ring Turnings Crusher Sales Share by Players/Suppliers Figure 2017 Rolling Ring Turnings Crusher Sales Share by Players/Suppliers Figure Global Rolling Ring Turnings Crusher Revenue (Million USD) by Players/Suppliers (2013-2018)

Table Global Rolling Ring Turnings Crusher Revenue (Million USD) by Players/Suppliers (2013-2018)

Table Global Rolling Ring Turnings Crusher Revenue Share by Players/Suppliers (2013-2018)

Table 2017 Global Rolling Ring Turnings Crusher Revenue Share by Players
Table 2017 Global Rolling Ring Turnings Crusher Revenue Share by Players
Table Global Rolling Ring Turnings Crusher Sales (K Units) and Market Share by Type
(2013-2018)

Table Global Rolling Ring Turnings Crusher Sales Share (K Units) by Type (2013-2018) Figure Sales Market Share of Rolling Ring Turnings Crusher by Type (2013-2018) Figure Global Rolling Ring Turnings Crusher Sales Growth Rate by Type (2013-2018) Table Global Rolling Ring Turnings Crusher Revenue (Million USD) and Market Share by Type (2013-2018)

Table Global Rolling Ring Turnings Crusher Revenue Share by Type (2013-2018) Figure Revenue Market Share of Rolling Ring Turnings Crusher by Type (2013-2018) Figure Global Rolling Ring Turnings Crusher Revenue Growth Rate by Type (2013-2018)

Table Global Rolling Ring Turnings Crusher Sales Volume (K Units) and Market Share by Region (2013-2018)

Table Global Rolling Ring Turnings Crusher Sales Share by Region (2013-2018) Figure Sales Market Share of Rolling Ring Turnings Crusher by Region (2013-2018) Figure Global Rolling Ring Turnings Crusher Sales Growth Rate by Region in 2017 Table Global Rolling Ring Turnings Crusher Revenue (Million USD) and Market Share by Region (2013-2018)

Table Global Rolling Ring Turnings Crusher Revenue Share (%) by Region (2013-2018) Figure Revenue Market Share of Rolling Ring Turnings Crusher by Region (2013-2018) Figure Global Rolling Ring Turnings Crusher Revenue Growth Rate by Region in 2017



Table Global Rolling Ring Turnings Crusher Revenue (Million USD) and Market Share by Region (2013-2018)

Table Global Rolling Ring Turnings Crusher Revenue Share (%) by Region (2013-2018) Figure Revenue Market Share of Rolling Ring Turnings Crusher by Region (2013-2018) Figure Global Rolling Ring Turnings Crusher Revenue Market Share by Region in 2017 Table Global Rolling Ring Turnings Crusher Sales Volume (K Units) and Market Share by Application (2013-2018)

Table Global Rolling Ring Turnings Crusher Sales Share (%) by Application (2013-2018)

Figure Sales Market Share of Rolling Ring Turnings Crusher by Application (2013-2018) Figure Global Rolling Ring Turnings Crusher Sales Market Share by Application (2013-2018)

Figure United States Rolling Ring Turnings Crusher Sales (K Units) and Growth Rate (2013-2018)

Figure United States Rolling Ring Turnings Crusher Revenue (Million USD) and Growth Rate (2013-2018)

Figure United States Rolling Ring Turnings Crusher Sales Price (USD/Unit) Trend (2013-2018)

Table United States Rolling Ring Turnings Crusher Sales Volume (K Units) by Players (2013-2018)

Table United States Rolling Ring Turnings Crusher Sales Volume Market Share by Players (2013-2018)

Figure United States Rolling Ring Turnings Crusher Sales Volume Market Share by Players in 2017

Table United States Rolling Ring Turnings Crusher Sales Volume (K Units) by Type (2013-2018)

Table United States Rolling Ring Turnings Crusher Sales Volume Market Share by Type (2013-2018)

Figure United States Rolling Ring Turnings Crusher Sales Volume Market Share by Type in 2017

Table United States Rolling Ring Turnings Crusher Sales Volume (K Units) by Application (2013-2018)

Table United States Rolling Ring Turnings Crusher Sales Volume Market Share by Application (2013-2018)

Figure United States Rolling Ring Turnings Crusher Sales Volume Market Share by Application in 2017

Figure Europe Rolling Ring Turnings Crusher Sales (K Units) and Growth Rate (2013-2018)

Figure Europe Rolling Ring Turnings Crusher Revenue (Million USD) and Growth Rate



(2013-2018)

Figure Europe Rolling Ring Turnings Crusher Sales Price (USD/Unit) Trend (2013-2018)

Table Europe Rolling Ring Turnings Crusher Sales Volume (K Units) by Players (2013-2018)

Table Europe Rolling Ring Turnings Crusher Sales Volume Market Share by Players (2013-2018)

Figure Europe Rolling Ring Turnings Crusher Sales Volume Market Share by Players in 2017

Table Europe Rolling Ring Turnings Crusher Sales Volume (K Units) by Type (2013-2018)

Table Europe Rolling Ring Turnings Crusher Sales Volume Market Share by Type (2013-2018)

Figure Europe Rolling Ring Turnings Crusher Sales Volume Market Share by Type in 2017

Table Europe Rolling Ring Turnings Crusher Sales Volume (K Units) by Application (2013-2018)

Table Europe Rolling Ring Turnings Crusher Sales Volume Market Share by Application (2013-2018)

Figure Europe Rolling Ring Turnings Crusher Sales Volume Market Share by Application in 2017

Figure China Rolling Ring Turnings Crusher Sales (K Units) and Growth Rate (2013-2018)

Figure China Rolling Ring Turnings Crusher Revenue (Million USD) and Growth Rate (2013-2018)

Figure China Rolling Ring Turnings Crusher Sales Price (USD/Unit) Trend (2013-2018) Table China Rolling Ring Turnings Crusher Sales Volume (K Units) by Players (2013-2018)

Table China Rolling Ring Turnings Crusher Sales Volume Market Share by Players (2013-2018)

Figure China Rolling Ring Turnings Crusher Sales Volume Market Share by Players in 2017

Table China Rolling Ring Turnings Crusher Sales Volume (K Units) by Type (2013-2018)

Table China Rolling Ring Turnings Crusher Sales Volume Market Share by Type (2013-2018)

Figure China Rolling Ring Turnings Crusher Sales Volume Market Share by Type in 2017

Table China Rolling Ring Turnings Crusher Sales Volume (K Units) by Application



(2013-2018)

Table China Rolling Ring Turnings Crusher Sales Volume Market Share by Application (2013-2018)

Figure China Rolling Ring Turnings Crusher Sales Volume Market Share by Application in 2017

Figure Japan Rolling Ring Turnings Crusher Sales (K Units) and Growth Rate (2013-2018)

Figure Japan Rolling Ring Turnings Crusher Revenue (Million USD) and Growth Rate (2013-2018)

Figure Japan Rolling Ring Turnings Crusher Sales Price (USD/Unit) Trend (2013-2018) Table Japan Rolling Ring Turnings Crusher Sales Volume (K Units) by Players (2013-2018)

Table Japan Rolling Ring Turnings Crusher Sales Volume Market Share by Players (2013-2018)

Figure Japan Rolling Ring Turnings Crusher Sales Volume Market Share by Players in 2017

Table Japan Rolling Ring Turnings Crusher Sales Volume (K Units) by Type (2013-2018)

Table Japan Rolling Ring Turnings Crusher Sales Volume Market Share by Type (2013-2018)

Figure Japan Rolling Ring Turnings Crusher Sales Volume Market Share by Type in 2017

Table Japan Rolling Ring Turnings Crusher Sales Volume (K Units) by Application (2013-2018)

Table Japan Rolling Ring Turnings Crusher Sales Volume Market Share by Application (2013-2018)

Figure Japan Rolling Ring Turnings Crusher Sales Volume Market Share by Application in 2017

Figure Southeast Asia Rolling Ring Turnings Crusher Sales (K Units) and Growth Rate (2013-2018)

Figure Southeast Asia Rolling Ring Turnings Crusher Revenue (Million USD) and Growth Rate (2013-2018)

Figure Southeast Asia Rolling Ring Turnings Crusher Sales Price (USD/Unit) Trend (2013-2018)

Table Southeast Asia Rolling Ring Turnings Crusher Sales Volume (K Units) by Players (2013-2018)

Table Southeast Asia Rolling Ring Turnings Crusher Sales Volume Market Share by Players (2013-2018)

Figure Southeast Asia Rolling Ring Turnings Crusher Sales Volume Market Share by



Players in 2017

Table Southeast Asia Rolling Ring Turnings Crusher Sales Volume (K Units) by Type (2013-2018)

Table Southeast Asia Rolling Ring Turnings Crusher Sales Volume Market Share by Type (2013-2018)

Figure Southeast Asia Rolling Ring Turnings Crusher Sales Volume Market Share by Type in 2017

Table Southeast Asia Rolling Ring Turnings Crusher Sales Volume (K Units) by Application (2013-2018)

Table Southeast Asia Rolling Ring Turnings Crusher Sales Volume Market Share by Application (2013-2018)

Figure Southeast Asia Rolling Ring Turnings Crusher Sales Volume Market Share by Application in 2017

Figure India Rolling Ring Turnings Crusher Sales (K Units) and Growth Rate (2013-2018)

Figure India Rolling Ring Turnings Crusher Revenue (Million USD) and Growth Rate (2013-2018)

Figure India Rolling Ring Turnings Crusher Sales Price (USD/Unit) Trend (2013-2018) Table India Rolling Ring Turnings Crusher Sales Volume (K Units) by Players (2013-2018)

Table India Rolling Ring Turnings Crusher Sales Volume Market Share by Players (2013-2018)

Figure India Rolling Ring Turnings Crusher Sales Volume Market Share by Players in 2017

Table India Rolling Ring Turnings Crusher Sales Volume (K Units) by Type (2013-2018) Table India Rolling Ring Turnings Crusher Sales Volume Market Share by Type (2013-2018)

Figure India Rolling Ring Turnings Crusher Sales Volume Market Share by Type in 2017

Table India Rolling Ring Turnings Crusher Sales Volume (K Units) by Application (2013-2018)

Table India Rolling Ring Turnings Crusher Sales Volume Market Share by Application (2013-2018)

Figure India Rolling Ring Turnings Crusher Sales Volume Market Share by Application in 2017

Table Rock Systems Basic Information List

Table Rock Systems Rolling Ring Turnings Crusher Sales (K Units), Revenue (Million USD), Price (USD/Unit) and Gross Margin (2013-2018)

Figure Rock Systems Rolling Ring Turnings Crusher Sales Growth Rate (2013-2018)



Figure Rock Systems Rolling Ring Turnings Crusher Sales Global Market Share (2013-2018)

Figure Rock Systems Rolling Ring Turnings Crusher Revenue Global Market Share (2013-2018)

Table American Pulverizer Basic Information List

Table American Pulverizer Rolling Ring Turnings Crusher Sales (K Units), Revenue (Million USD), Price (USD/Unit) and Gross Margin (2013-2018)

Figure American Pulverizer Rolling Ring Turnings Crusher Sales Growth Rate (2013-2018)

Figure American Pulverizer Rolling Ring Turnings Crusher Sales Global Market Share (2013-2018)

Figure American Pulverizer Rolling Ring Turnings Crusher Revenue Global Market Share (2013-2018)

Table McLanahan Basic Information List

Table McLanahan Rolling Ring Turnings Crusher Sales (K Units), Revenue (Million USD), Price (USD/Unit) and Gross Margin (2013-2018)

Figure McLanahan Rolling Ring Turnings Crusher Sales Growth Rate (2013-2018) Figure McLanahan Rolling Ring Turnings Crusher Sales Global Market Share (2013-2018)

Figure McLanahan Rolling Ring Turnings Crusher Revenue Global Market Share (2013-2018)

Table Techna-Flo Basic Information List

Table Techna-Flo Rolling Ring Turnings Crusher Sales (K Units), Revenue (Million USD), Price (USD/Unit) and Gross Margin (2013-2018)

Figure Techna-Flo Rolling Ring Turnings Crusher Sales Growth Rate (2013-2018) Figure Techna-Flo Rolling Ring Turnings Crusher Sales Global Market Share (2013-2018)

Figure Techna-Flo Rolling Ring Turnings Crusher Revenue Global Market Share (2013-2018)

Table Rackers Equipment Basic Information List

Table Rackers Equipment Rolling Ring Turnings Crusher Sales (K Units), Revenue (Million USD), Price (USD/Unit) and Gross Margin (2013-2018)

Figure Rackers Equipment Rolling Ring Turnings Crusher Sales Growth Rate (2013-2018)

Figure Rackers Equipment Rolling Ring Turnings Crusher Sales Global Market Share (2013-2018)

Figure Rackers Equipment Rolling Ring Turnings Crusher Revenue Global Market Share (2013-2018)

Table Production Base and Market Concentration Rate of Raw Material



Figure Price Trend of Key Raw Materials

Table Key Suppliers of Raw Materials

Figure Manufacturing Cost Structure of Rolling Ring Turnings Crusher

Figure Manufacturing Process Analysis of Rolling Ring Turnings Crusher

Figure Rolling Ring Turnings Crusher Industrial Chain Analysis

Table Raw Materials Sources of Rolling Ring Turnings Crusher Major Players in 2017

Table Major Buyers of Rolling Ring Turnings Crusher

Table Distributors/Traders List

Figure Global Rolling Ring Turnings Crusher Sales Volume (K Units) and Growth Rate Forecast (2018-2025)

Figure Global Rolling Ring Turnings Crusher Revenue (Million USD) and Growth Rate Forecast (2018-2025)

Figure Global Rolling Ring Turnings Crusher Price (USD/Unit) and Trend Forecast (2018-2025)

Table Global Rolling Ring Turnings Crusher Sales Volume (K Units) Forecast by Regions (2018-2025)

Figure Global Rolling Ring Turnings Crusher Sales Volume Market Share Forecast by Regions (2018-2025)

Figure Global Rolling Ring Turnings Crusher Sales Volume Market Share Forecast by Regions in 2025

Table Global Rolling Ring Turnings Crusher Revenue (Million USD) Forecast by Regions (2018-2025)

Figure Global Rolling Ring Turnings Crusher Revenue Market Share Forecast by Regions (2018-2025)

Figure Global Rolling Ring Turnings Crusher Revenue Market Share Forecast by Regions in 2025

Figure United States Rolling Ring Turnings Crusher Sales Volume (K Units) and Growth Rate Forecast (2018-2025)

Figure United States Rolling Ring Turnings Crusher Revenue (Million USD) and Growth Rate Forecast (2018-2025)

Figure Europe Rolling Ring Turnings Crusher Sales Volume (K Units) and Growth Rate Forecast (2018-2025)

Figure Europe Rolling Ring Turnings Crusher Revenue and Growth Rate Forecast (2018-2025)

Figure China Rolling Ring Turnings Crusher Sales Volume (K Units) and Growth Rate Forecast (2018-2025)

Figure China Rolling Ring Turnings Crusher Revenue (Million USD) and Growth Rate Forecast (2018-2025)

Figure Japan Rolling Ring Turnings Crusher Sales Volume (K Units) and Growth Rate



Forecast (2018-2025)

Figure Japan Rolling Ring Turnings Crusher Revenue (Million USD) and Growth Rate Forecast (2018-2025)

Figure Southeast Asia Rolling Ring Turnings Crusher Sales Volume (K Units) and Growth Rate Forecast (2018-2025)

Figure Southeast Asia Rolling Ring Turnings Crusher Revenue (Million USD) and Growth Rate Forecast (2018-2025)

Figure India Rolling Ring Turnings Crusher Sales Volume (K Units) and Growth Rate Forecast (2018-2025)

Figure India Rolling Ring Turnings Crusher Revenue (Million USD) and Growth Rate Forecast (2018-2025)

Table Global Rolling Ring Turnings Crusher Sales (K Units) Forecast by Type (2018-2025)

Figure Global Rolling Ring Turnings Crusher Sales Volume Market Share Forecast by Type (2018-2025)

Table Global Rolling Ring Turnings Crusher Revenue (Million USD) Forecast by Type (2018-2025)

Figure Global Rolling Ring Turnings Crusher Revenue Market Share Forecast by Type (2018-2025)

Table Global Rolling Ring Turnings Crusher Price (USD/Unit) Forecast by Type (2018-2025)

Table Global Rolling Ring Turnings Crusher Sales (K Units) Forecast by Application (2018-2025)

Figure Global Rolling Ring Turnings Crusher Sales Market Share Forecast by Application (2018-2025)

Table Research Programs/Design for This Report

Figure Bottom-up and Top-down Approaches for This Report

Figure Data Triangulation

Table Key Data Information from Secondary Sources

Table Key Data Information from Primary Sources



#### I would like to order

Product name: Global Rolling Ring Turnings Crusher Sales Market Report 2018

Product link: <a href="https://marketpublishers.com/r/G2B040B25A7EN.html">https://marketpublishers.com/r/G2B040B25A7EN.html</a>

Price: US\$ 4,000.00 (Single User License / Electronic Delivery)

If you want to order Corporate License or Hard Copy, please, contact our Customer

Service:

info@marketpublishers.com

### **Payment**

To pay by Credit Card (Visa, MasterCard, American Express, PayPal), please, click button on product page <a href="https://marketpublishers.com/r/G2B040B25A7EN.html">https://marketpublishers.com/r/G2B040B25A7EN.html</a>

To pay by Wire Transfer, please, fill in your contact details in the form below:

First name:	
Last name:	
Email:	
Company:	
Address:	
City:	
Zip code:	
Country:	
Tel:	
Fax:	
Your message:	
	**All fields are required
	Custumer signature

Please, note that by ordering from marketpublishers.com you are agreeing to our Terms & Conditions at <a href="https://marketpublishers.com/docs/terms.html">https://marketpublishers.com/docs/terms.html</a>

To place an order via fax simply print this form, fill in the information below and fax the completed form to +44 20 7900 3970