

Global Retail Shelving Systems Market Professional Survey Report 2018

https://marketpublishers.com/r/G3DC3AD6883EN.html

Date: June 2018

Pages: 129

Price: US\$ 3,500.00 (Single User License)

ID: G3DC3AD6883EN

Abstracts

This report studies the global Retail Shelving Systems market status and forecast, categorizes the global Retail Shelving Systems market size (value & volume) by manufacturers, type, application, and region.

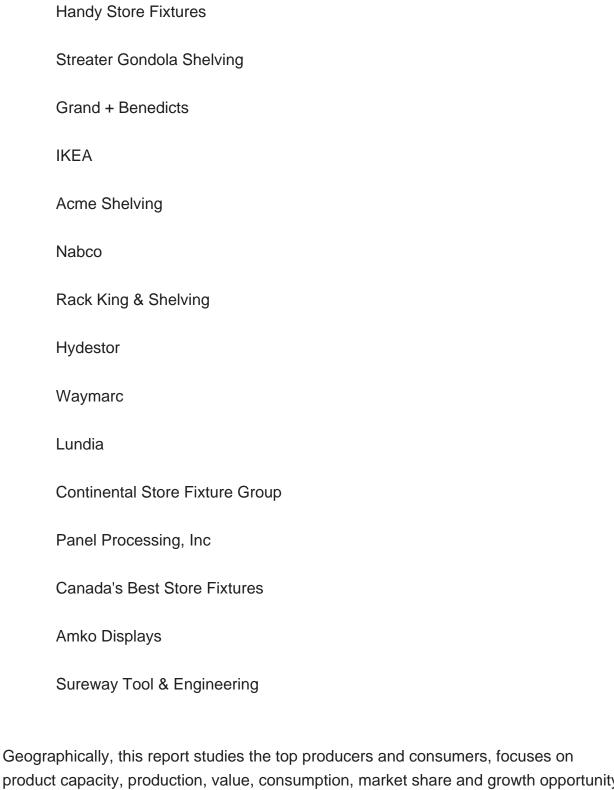
This report focuses on the top manufacturers in North America, Europe, Japan, China, India, Southeast Asia and other regions (Central & South America, and Middle East & Africa).

The global Retail Shelving Systems market is valued at xx million US\$ in 2017 and is expected to reach xx million US\$ by the end of 2025, growing at a CAGR of xx.x % between 2018 and 2025.

The major manufacturers covered in this report

Lozier
Mr Shelf
Artitalia Group
Trion Industries
Storflex
Accel Group
Madix



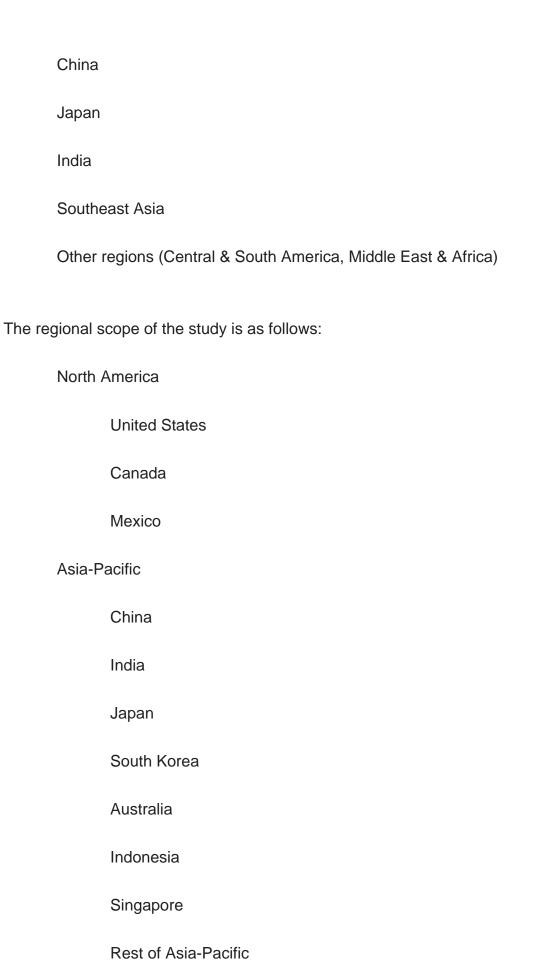


product capacity, production, value, consumption, market share and growth opportunity in these key regions, covering

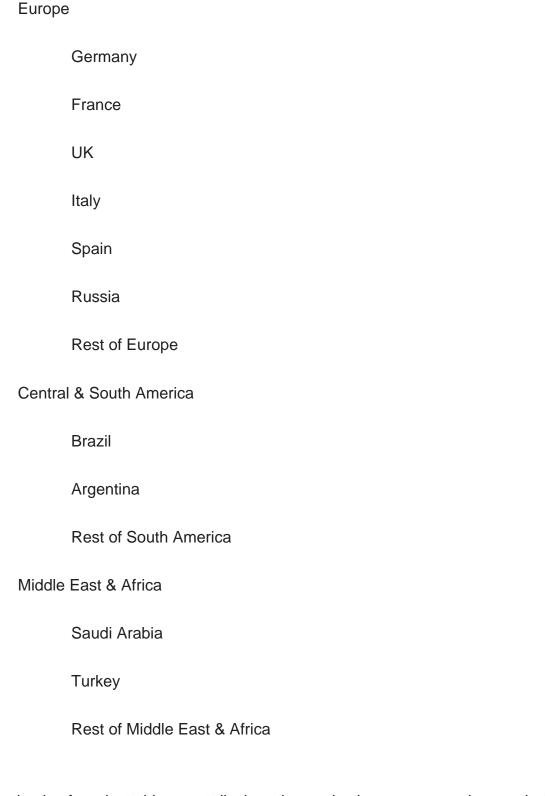
North America

Europe









On the basis of product, this report displays the production, revenue, price, market share and growth rate of each type, primarily split into

Gondola Shelving System



Till Impulse Shelving System

Hi-Tec Wire Shelving System

By Application, the market can be split into

Department Stores

Grocery

Hypermarket & Supermarket

Pharmacy

Others

The study objectives of this report are:

To analyze and study the global Retail Shelving Systems capacity, production, value, consumption, status (2013-2017) and forecast (2018-2025);

Focuses on the key Retail Shelving Systems manufacturers, to study the capacity, production, value, market share and development plans in future.

Focuses on the global key manufacturers, to define, describe and analyze the market competition landscape, SWOT analysis.

To define, describe and forecast the market by type, application and region.

To analyze the global and key regions market potential and advantage, opportunity and challenge, restraints and risks.

To identify significant trends and factors driving or inhibiting the market growth.

To analyze the opportunities in the market for stakeholders by identifying the high growth segments.



To strategically analyze each submarket with respect to individual growth trend and their contribution to the market.

To analyze competitive developments such as expansions, agreements, new product launches, and acquisitions in the market.

To strategically profile the key players and comprehensively analyze their growth strategies.

In this study, the years considered to estimate the market size of Retail Shelving Systems are as follows:

History Year: 2013-2017

Base Year: 2017

Estimated Year: 2018

Forecast Year 2018 to 2025

For the data information by region, company, type and application, 2017 is considered as the base year. Whenever data information was unavailable for the base year, the prior year has been considered.

Key Stakeholders

Retail Shelving Systems Manufacturers
Retail Shelving Systems Distributors/Traders/Wholesalers
Retail Shelving Systems Subcomponent Manufacturers
Industry Association
Downstream Vendors
Available Customizations

With the given market data, QYResearch offers customizations according to the company's specific needs. The following customization options are available for the report:



Regional and country-level analysis of the Retail Shelving Systems market, by end-use.

Detailed analysis and profiles of additional market players.



Contents

Global Retail Shelving Systems Market Professional Survey Report 2018

1 INDUSTRY OVERVIEW OF RETAIL SHELVING SYSTEMS

- 1.1 Definition and Specifications of Retail Shelving Systems
 - 1.1.1 Definition of Retail Shelving Systems
 - 1.1.2 Specifications of Retail Shelving Systems
- 1.2 Classification of Retail Shelving Systems
 - 1.2.1 Gondola Shelving System
 - 1.2.2 Till Impulse Shelving System
- 1.2.3 Hi-Tec Wire Shelving System
- 1.3 Applications of Retail Shelving Systems
 - 1.3.1 Department Stores
 - 1.3.2 Grocery
- 1.3.3 Hypermarket & Supermarket
- 1.3.4 Pharmacy
- 1.3.5 Others
- 1.4 Market Segment by Regions
 - 1.4.1 North America
 - 1.4.2 Europe
 - 1.4.3 China
 - 1.4.4 Japan
 - 1.4.5 Southeast Asia
 - 1.4.6 India

2 MANUFACTURING COST STRUCTURE ANALYSIS OF RETAIL SHELVING SYSTEMS

- 2.1 Raw Material and Suppliers
- 2.2 Manufacturing Cost Structure Analysis of Retail Shelving Systems
- 2.3 Manufacturing Process Analysis of Retail Shelving Systems
- 2.4 Industry Chain Structure of Retail Shelving Systems

3 TECHNICAL DATA AND MANUFACTURING PLANTS ANALYSIS OF RETAIL SHELVING SYSTEMS

3.1 Capacity and Commercial Production Date of Global Retail Shelving Systems Major



Manufacturers in 2017

- 3.2 Manufacturing Plants Distribution of Global Retail Shelving Systems Major Manufacturers in 2017
- 3.3 R&D Status and Technology Source of Global Retail Shelving Systems Major Manufacturers in 2017
- 3.4 Raw Materials Sources Analysis of Global Retail Shelving Systems Major Manufacturers in 2017

4 GLOBAL RETAIL SHELVING SYSTEMS OVERALL MARKET OVERVIEW

- 4.1 2013-2018E Overall Market Analysis
- 4.2 Capacity Analysis
 - 4.2.1 2013-2018E Global Retail Shelving Systems Capacity and Growth Rate Analysis
 - 4.2.2 2017 Retail Shelving Systems Capacity Analysis (Company Segment)
- 4.3 Sales Analysis
 - 4.3.1 2013-2018E Global Retail Shelving Systems Sales and Growth Rate Analysis
 - 4.3.2 2017 Retail Shelving Systems Sales Analysis (Company Segment)
- 4.4 Sales Price Analysis
 - 4.4.1 2013-2018E Global Retail Shelving Systems Sales Price
 - 4.4.2 2017 Retail Shelving Systems Sales Price Analysis (Company Segment)

5 RETAIL SHELVING SYSTEMS REGIONAL MARKET ANALYSIS

- 5.1 North America Retail Shelving Systems Market Analysis
 - 5.1.1 North America Retail Shelving Systems Market Overview
- 5.1.2 North America 2013-2018E Retail Shelving Systems Local Supply, Import, Export, Local Consumption Analysis
- 5.1.3 North America 2013-2018E Retail Shelving Systems Sales Price Analysis
- 5.1.4 North America 2017 Retail Shelving Systems Market Share Analysis
- 5.2 Europe Retail Shelving Systems Market Analysis
 - 5.2.1 Europe Retail Shelving Systems Market Overview
- 5.2.2 Europe 2013-2018E Retail Shelving Systems Local Supply, Import, Export, Local Consumption Analysis
 - 5.2.3 Europe 2013-2018E Retail Shelving Systems Sales Price Analysis
 - 5.2.4 Europe 2017 Retail Shelving Systems Market Share Analysis
- 5.3 China Retail Shelving Systems Market Analysis
 - 5.3.1 China Retail Shelving Systems Market Overview
- 5.3.2 China 2013-2018E Retail Shelving Systems Local Supply, Import, Export, Local Consumption Analysis



- 5.3.3 China 2013-2018E Retail Shelving Systems Sales Price Analysis
- 5.3.4 China 2017 Retail Shelving Systems Market Share Analysis
- 5.4 Japan Retail Shelving Systems Market Analysis
 - 5.4.1 Japan Retail Shelving Systems Market Overview
- 5.4.2 Japan 2013-2018E Retail Shelving Systems Local Supply, Import, Export, Local Consumption Analysis
- 5.4.3 Japan 2013-2018E Retail Shelving Systems Sales Price Analysis
- 5.4.4 Japan 2017 Retail Shelving Systems Market Share Analysis
- 5.5 Southeast Asia Retail Shelving Systems Market Analysis
 - 5.5.1 Southeast Asia Retail Shelving Systems Market Overview
- 5.5.2 Southeast Asia 2013-2018E Retail Shelving Systems Local Supply, Import, Export, Local Consumption Analysis
- 5.5.3 Southeast Asia 2013-2018E Retail Shelving Systems Sales Price Analysis
- 5.5.4 Southeast Asia 2017 Retail Shelving Systems Market Share Analysis
- 5.6 India Retail Shelving Systems Market Analysis
 - 5.6.1 India Retail Shelving Systems Market Overview
- 5.6.2 India 2013-2018E Retail Shelving Systems Local Supply, Import, Export, Local Consumption Analysis
 - 5.6.3 India 2013-2018E Retail Shelving Systems Sales Price Analysis
 - 5.6.4 India 2017 Retail Shelving Systems Market Share Analysis

6 GLOBAL 2013-2018E RETAIL SHELVING SYSTEMS SEGMENT MARKET ANALYSIS (BY TYPE)

- 6.1 Global 2013-2018E Retail Shelving Systems Sales by Type
- 6.2 Different Types of Retail Shelving Systems Product Interview Price Analysis
- 6.3 Different Types of Retail Shelving Systems Product Driving Factors Analysis
- 6.3.1 Gondola Shelving System of Retail Shelving Systems Growth Driving Factor Analysis
- 6.3.2 Till Impulse Shelving System of Retail Shelving Systems Growth Driving Factor Analysis
- 6.3.3 Hi-Tec Wire Shelving System of Retail Shelving Systems Growth Driving Factor Analysis

7 GLOBAL 2013-2018E RETAIL SHELVING SYSTEMS SEGMENT MARKET ANALYSIS (BY APPLICATION)

- 7.1 Global 2013-2018E Retail Shelving Systems Consumption by Application
- 7.2 Different Application of Retail Shelving Systems Product Interview Price Analysis



- 7.3 Different Application of Retail Shelving Systems Product Driving Factors Analysis
 - 7.3.1 Department Stores of Retail Shelving Systems Growth Driving Factor Analysis
 - 7.3.2 Grocery of Retail Shelving Systems Growth Driving Factor Analysis
- 7.3.3 Hypermarket & Supermarket of Retail Shelving Systems Growth Driving Factor Analysis
 - 7.3.4 Pharmacy of Retail Shelving Systems Growth Driving Factor Analysis
- 7.3.5 Others of Retail Shelving Systems Growth Driving Factor Analysis

8 MAJOR MANUFACTURERS ANALYSIS OF RETAIL SHELVING SYSTEMS

- 8.1 Lozier
 - 8.1.1 Company Profile
 - 8.1.2 Product Picture and Specifications
 - 8.1.2.1 Product A
 - 8.1.2.2 Product B
- 8.1.3 Lozier 2017 Retail Shelving Systems Sales, Ex-factory Price, Revenue, Gross Margin Analysis
- 8.1.4 Lozier 2017 Retail Shelving Systems Business Region Distribution Analysis
- 8.2 Mr Shelf
 - 8.2.1 Company Profile
 - 8.2.2 Product Picture and Specifications
 - 8.2.2.1 Product A
 - 8.2.2.2 Product B
- 8.2.3 Mr Shelf 2017 Retail Shelving Systems Sales, Ex-factory Price, Revenue, Gross Margin Analysis
- 8.2.4 Mr Shelf 2017 Retail Shelving Systems Business Region Distribution Analysis
- 8.3 Artitalia Group
 - 8.3.1 Company Profile
 - 8.3.2 Product Picture and Specifications
 - 8.3.2.1 Product A
 - 8.3.2.2 Product B
- 8.3.3 Artitalia Group 2017 Retail Shelving Systems Sales, Ex-factory Price, Revenue, Gross Margin Analysis
- 8.3.4 Artitalia Group 2017 Retail Shelving Systems Business Region Distribution Analysis
- 8.4 Trion Industries
 - 8.4.1 Company Profile
 - 8.4.2 Product Picture and Specifications
 - 8.4.2.1 Product A



- 8.4.2.2 Product B
- 8.4.3 Trion Industries 2017 Retail Shelving Systems Sales, Ex-factory Price, Revenue, Gross Margin Analysis
- 8.4.4 Trion Industries 2017 Retail Shelving Systems Business Region Distribution Analysis
- 8.5 Storflex
 - 8.5.1 Company Profile
 - 8.5.2 Product Picture and Specifications
 - 8.5.2.1 Product A
 - 8.5.2.2 Product B
- 8.5.3 Storflex 2017 Retail Shelving Systems Sales, Ex-factory Price, Revenue, Gross Margin Analysis
- 8.5.4 Storflex 2017 Retail Shelving Systems Business Region Distribution Analysis
- 8.6 Accel Group
 - 8.6.1 Company Profile
 - 8.6.2 Product Picture and Specifications
 - 8.6.2.1 Product A
 - 8.6.2.2 Product B
- 8.6.3 Accel Group 2017 Retail Shelving Systems Sales, Ex-factory Price, Revenue, Gross Margin Analysis
- 8.6.4 Accel Group 2017 Retail Shelving Systems Business Region Distribution Analysis
- 8.7 Madix
 - 8.7.1 Company Profile
 - 8.7.2 Product Picture and Specifications
 - 8.7.2.1 Product A
 - 8.7.2.2 Product B
- 8.7.3 Madix 2017 Retail Shelving Systems Sales, Ex-factory Price, Revenue, Gross Margin Analysis
- 8.7.4 Madix 2017 Retail Shelving Systems Business Region Distribution Analysis 8.8 Handy Store Fixtures
 - 8.8.1 Company Profile
 - 8.8.2 Product Picture and Specifications
 - 8.8.2.1 Product A
 - 8.8.2.2 Product B
- 8.8.3 Handy Store Fixtures 2017 Retail Shelving Systems Sales, Ex-factory Price, Revenue, Gross Margin Analysis
- 8.8.4 Handy Store Fixtures 2017 Retail Shelving Systems Business Region Distribution Analysis



- 8.9 Streater Gondola Shelving
 - 8.9.1 Company Profile
 - 8.9.2 Product Picture and Specifications
 - 8.9.2.1 Product A
 - 8.9.2.2 Product B
- 8.9.3 Streater Gondola Shelving 2017 Retail Shelving Systems Sales, Ex-factory Price, Revenue, Gross Margin Analysis
- 8.9.4 Streater Gondola Shelving 2017 Retail Shelving Systems Business Region Distribution Analysis
- 8.10 Grand + Benedicts
 - 8.10.1 Company Profile
 - 8.10.2 Product Picture and Specifications
 - 8.10.2.1 Product A
 - 8.10.2.2 Product B
- 8.10.3 Grand + Benedicts 2017 Retail Shelving Systems Sales, Ex-factory Price, Revenue, Gross Margin Analysis
- 8.10.4 Grand + Benedicts 2017 Retail Shelving Systems Business Region Distribution Analysis
- 8.11 IKEA
- 8.12 Acme Shelving
- 8.13 Nabco
- 8.14 Rack King & Shelving
- 8.15 Hydestor
- 8.16 Waymarc
- 8.17 Lundia
- 8.18 Continental Store Fixture Group
- 8.19 Panel Processing, Inc.
- 8.20 Canada's Best Store Fixtures
- 8.21 Amko Displays
- 8.22 Sureway Tool & Engineering

9 DEVELOPMENT TREND OF ANALYSIS OF RETAIL SHELVING SYSTEMS MARKET

- 9.1 Global Retail Shelving Systems Market Trend Analysis
- 9.1.1 Global 2018-2025 Retail Shelving Systems Market Size (Volume and Value) Forecast
- 9.1.2 Global 2018-2025 Retail Shelving Systems Sales Price Forecast
- 9.2 Retail Shelving Systems Regional Market Trend



- 9.2.1 North America 2018-2025 Retail Shelving Systems Consumption Forecast
- 9.2.2 Europe 2018-2025 Retail Shelving Systems Consumption Forecast
- 9.2.3 China 2018-2025 Retail Shelving Systems Consumption Forecast
- 9.2.4 Japan 2018-2025 Retail Shelving Systems Consumption Forecast
- 9.2.5 Southeast Asia 2018-2025 Retail Shelving Systems Consumption Forecast
- 9.2.6 India 2018-2025 Retail Shelving Systems Consumption Forecast
- 9.3 Retail Shelving Systems Market Trend (Product Type)
- 9.4 Retail Shelving Systems Market Trend (Application)

10 RETAIL SHELVING SYSTEMS MARKETING TYPE ANALYSIS

- 10.1 Retail Shelving Systems Regional Marketing Type Analysis
- 10.2 Retail Shelving Systems International Trade Type Analysis
- 10.3 Traders or Distributors with Contact Information of Retail Shelving Systems by Region
- 10.4 Retail Shelving Systems Supply Chain Analysis

11 CONSUMERS ANALYSIS OF RETAIL SHELVING SYSTEMS

- 11.1 Consumer 1 Analysis
- 11.2 Consumer 2 Analysis
- 11.3 Consumer 3 Analysis
- 11.4 Consumer 4 Analysis

12 CONCLUSION OF THE GLOBAL RETAIL SHELVING SYSTEMS MARKET PROFESSIONAL SURVEY REPORT 2017

Methodology
Analyst Introduction
Data Source

The report requires updating with new data and is sent in 2-3 business days after order is placed.



List Of Tables

LIST OF TABLES AND FIGURES

Figure Picture of Retail Shelving Systems

Table Product Specifications of Retail Shelving Systems

Table Classification of Retail Shelving Systems

Figure Global Production Market Share of Retail Shelving Systems by Type in 2017

Figure Gondola Shelving System Picture

Table Major Manufacturers of Gondola Shelving System

Figure Till Impulse Shelving System Picture

Table Major Manufacturers of Till Impulse Shelving System

Figure Hi-Tec Wire Shelving System Picture

Table Major Manufacturers of Hi-Tec Wire Shelving System

Table Applications of Retail Shelving Systems

Figure Global Consumption Volume Market Share of Retail Shelving Systems by

Application in 2017

Figure Department Stores Examples

Table Major Consumers in Department Stores

Figure Grocery Examples

Table Major Consumers in Grocery

Figure Hypermarket & Supermarket Examples

Table Major Consumers in Hypermarket & Supermarket

Figure Pharmacy Examples

Table Major Consumers in Pharmacy

Figure Others Examples

Table Major Consumers in Others

Figure Market Share of Retail Shelving Systems by Regions

Figure North America Retail Shelving Systems Market Size (Million USD) (2013-2025)

Figure Europe Retail Shelving Systems Market Size (Million USD) (2013-2025)

Figure China Retail Shelving Systems Market Size (Million USD) (2013-2025)

Figure Japan Retail Shelving Systems Market Size (Million USD) (2013-2025)

Figure Southeast Asia Retail Shelving Systems Market Size (Million USD) (2013-2025)

Figure India Retail Shelving Systems Market Size (Million USD) (2013-2025)

Table Retail Shelving Systems Raw Material and Suppliers

Table Manufacturing Cost Structure Analysis of Retail Shelving Systems in 2017

Figure Manufacturing Process Analysis of Retail Shelving Systems

Figure Industry Chain Structure of Retail Shelving Systems

Table Capacity and Commercial Production Date of Global Retail Shelving Systems



Major Manufacturers in 2017

Table Manufacturing Plants Distribution of Global Retail Shelving Systems Major Manufacturers in 2017

Table R&D Status and Technology Source of Global Retail Shelving Systems Major Manufacturers in 2017

Table Raw Materials Sources Analysis of Global Retail Shelving Systems Major Manufacturers in 2017

Table Global Capacity, Sales, Price, Cost, Sales Revenue (M USD) and Gross Margin of Retail Shelving Systems 2013-2018E

Figure Global 2013-2018E Retail Shelving Systems Market Size (Volume) and Growth Rate

Figure Global 2013-2018E Retail Shelving Systems Market Size (Value) and Growth Rate

Table 2013-2018E Global Retail Shelving Systems Capacity and Growth Rate

Table 2017 Global Retail Shelving Systems Capacity (Units) List (Company Segment)

Table 2013-2018E Global Retail Shelving Systems Sales (Units) and Growth Rate

Table 2017 Global Retail Shelving Systems Sales (Units) List (Company Segment)

Table 2013-2018E Global Retail Shelving Systems Sales Price (K USD/Unit)

Table 2017 Global Retail Shelving Systems Sales Price (K USD/Unit) List (Company Segment)

Figure North America Capacity Overview

Table North America Supply, Import, Export and Consumption (Units) of Retail Shelving Systems 2013-2018E

Figure North America 2013-2018E Retail Shelving Systems Sales Price (K USD/Unit)

Figure North America 2017 Retail Shelving Systems Sales Market Share

Figure Europe Capacity Overview

Table Europe Supply, Import, Export and Consumption (Units) of Retail Shelving Systems 2013-2018E

Figure Europe 2013-2018E Retail Shelving Systems Sales Price (K USD/Unit)

Figure Europe 2017 Retail Shelving Systems Sales Market Share

Figure China Capacity Overview

Table China Supply, Import, Export and Consumption (Units) of Retail Shelving Systems 2013-2018E

Figure China 2013-2018E Retail Shelving Systems Sales Price (K USD/Unit)

Figure China 2017 Retail Shelving Systems Sales Market Share

Figure Japan Capacity Overview

Table Japan Supply, Import, Export and Consumption (Units) of Retail Shelving Systems 2013-2018E

Figure Japan 2013-2018E Retail Shelving Systems Sales Price (K USD/Unit)



Figure Japan 2017 Retail Shelving Systems Sales Market Share

Figure Southeast Asia Capacity Overview

Table Southeast Asia Supply, Import, Export and Consumption (Units) of Retail

Shelving Systems 2013-2018E

Figure Southeast Asia 2013-2018E Retail Shelving Systems Sales Price (K USD/Unit)

Figure Southeast Asia 2017 Retail Shelving Systems Sales Market Share

Figure India Capacity Overview

Table India Supply, Import, Export and Consumption (Units) of Retail Shelving Systems 2013-2018E

Figure India 2013-2018E Retail Shelving Systems Sales Price (K USD/Unit)

Figure India 2017 Retail Shelving Systems Sales Market Share

Table Global 2013-2018E Retail Shelving Systems Sales (Units) by Type

Table Different Types Retail Shelving Systems Product Interview Price

Table Global 2013-2018E Retail Shelving Systems Sales (Units) by Application

Table Different Application Retail Shelving Systems Product Interview Price

Table Lozier Information List

Table Product A Overview

Table Product B Overview

Table 2017 Lozier Retail Shelving Systems Revenue (Million USD), Sales (Units), Exfactory Price (K USD/Unit)

Figure 2017 Lozier Retail Shelving Systems Business Region Distribution

Table Mr Shelf Information List

Table Product A Overview

Table Product B Overview

Table 2017 Mr Shelf Retail Shelving Systems Revenue (Million USD), Sales (Units), Exfactory Price (K USD/Unit)

Figure 2017 Mr Shelf Retail Shelving Systems Business Region Distribution

Table Artitalia Group Information List

Table Product A Overview

Table Product B Overview

Table 2015 Artitalia Group Retail Shelving Systems Revenue (Million USD), Sales (Units), Ex-factory Price (K USD/Unit)

Figure 2017 Artitalia Group Retail Shelving Systems Business Region Distribution

Table Trion Industries Information List

Table Product A Overview

Table Product B Overview

Table 2017 Trion Industries Retail Shelving Systems Revenue (Million USD), Sales (Units), Ex-factory Price (K USD/Unit)

Figure 2017 Trion Industries Retail Shelving Systems Business Region Distribution



Table Storflex Information List

Table Product A Overview

Table Product B Overview

Table 2017 Storflex Retail Shelving Systems Revenue (Million USD), Sales (Units), Exfactory Price (K USD/Unit)

Figure 2017 Storflex Retail Shelving Systems Business Region Distribution

Table Accel Group Information List

Table Product A Overview

Table Product B Overview

Table 2017 Accel Group Retail Shelving Systems Revenue (Million USD), Sales (Units),

Ex-factory Price (K USD/Unit)

Figure 2017 Accel Group Retail Shelving Systems Business Region Distribution

Table Madix Information List

Table Product A Overview

Table Product B Overview

Table 2017 Madix Retail Shelving Systems Revenue (Million USD), Sales (Units), Ex-

factory Price (K USD/Unit)

Figure 2017 Madix Retail Shelving Systems Business Region Distribution

Table Handy Store Fixtures Information List

Table Product A Overview

Table Product B Overview

Table 2017 Handy Store Fixtures Retail Shelving Systems Revenue (Million USD),

Sales (Units), Ex-factory Price (K USD/Unit)

Figure 2017 Handy Store Fixtures Retail Shelving Systems Business Region

Distribution

Table Streater Gondola Shelving Information List

Table Product A Overview

Table Product B Overview

Table 2017 Streater Gondola Shelving Retail Shelving Systems Revenue (Million USD),

Sales (Units), Ex-factory Price (K USD/Unit)

Figure 2017 Streater Gondola Shelving Retail Shelving Systems Business Region

Distribution

Table Grand + Benedicts Information List

Table Product A Overview

Table Product B Overview

Table 2017 Grand + Benedicts Retail Shelving Systems Revenue (Million USD), Sales

(Units), Ex-factory Price (K USD/Unit)

Figure 2017 Grand + Benedicts Retail Shelving Systems Business Region Distribution

Table IKEA Information List



Table Acme Shelving Information List

Table Nabco Information List

Table Rack King & Shelving Information List

Table Hydestor Information List

Table Waymarc Information List

Table Lundia Information List

Table Continental Store Fixture Group Information List

Table Panel Processing, Inc Information List

Table Canada's Best Store Fixtures Information List

Table Amko Displays Information List

Table Sureway Tool & Engineering Information List

Figure Global 2018-2025 Retail Shelving Systems Market Size (Units) and Growth Rate Forecast

Figure Global 2018-2025 Retail Shelving Systems Market Size (Million USD) and Growth Rate Forecast

Figure Global 2018-2025 Retail Shelving Systems Sales Price (K USD/Unit) Forecast Figure North America 2018-2025 Retail Shelving Systems Consumption Volume (Units) and Growth Rate Forecast

Figure China 2018-2025 Retail Shelving Systems Consumption Volume (Units) and Growth Rate Forecast

Figure Europe 2018-2025 Retail Shelving Systems Consumption Volume (Units) and Growth Rate Forecast

Figure Southeast Asia 2018-2025 Retail Shelving Systems Consumption Volume (Units) and Growth Rate Forecast

Figure Japan 2018-2025 Retail Shelving Systems Consumption Volume (Units) and Growth Rate Forecast

Figure India 2018-2025 Retail Shelving Systems Consumption Volume (Units) and Growth Rate Forecast

Table Global Sales Volume (Units) of Retail Shelving Systems by Type 2018-2025
Table Global Consumption Volume (Units) of Retail Shelving Systems by Application 2018-2025

Table Traders or Distributors with Contact Information of Retail Shelving Systems by Region



I would like to order

Product name: Global Retail Shelving Systems Market Professional Survey Report 2018

Product link: https://marketpublishers.com/r/G3DC3AD6883EN.html

Price: US\$ 3,500.00 (Single User License / Electronic Delivery)

If you want to order Corporate License or Hard Copy, please, contact our Customer

Service:

info@marketpublishers.com

Payment

First name:

To pay by Credit Card (Visa, MasterCard, American Express, PayPal), please, click button on product page https://marketpublishers.com/r/G3DC3AD6883EN.html

To pay by Wire Transfer, please, fill in your contact details in the form below:

Last name:	
Email:	
Company:	
Address:	
City:	
Zip code:	
Country:	
Tel:	
Fax:	
Your message:	
	**All fields are required
	Custumer signature

Please, note that by ordering from marketpublishers.com you are agreeing to our Terms & Conditions at https://marketpublishers.com/docs/terms.html

To place an order via fax simply print this form, fill in the information below and fax the completed form to +44 20 7900 3970