

Global Retail Shelving Market Professional Survey Report 2018

https://marketpublishers.com/r/G98F0892AFCEN.html

Date: June 2018

Pages: 127

Price: US\$ 3,500.00 (Single User License)

ID: G98F0892AFCEN

Abstracts

This report studies the global Retail Shelving market status and forecast, categorizes the global Retail Shelving market size (value & volume) by manufacturers, type, application, and region.

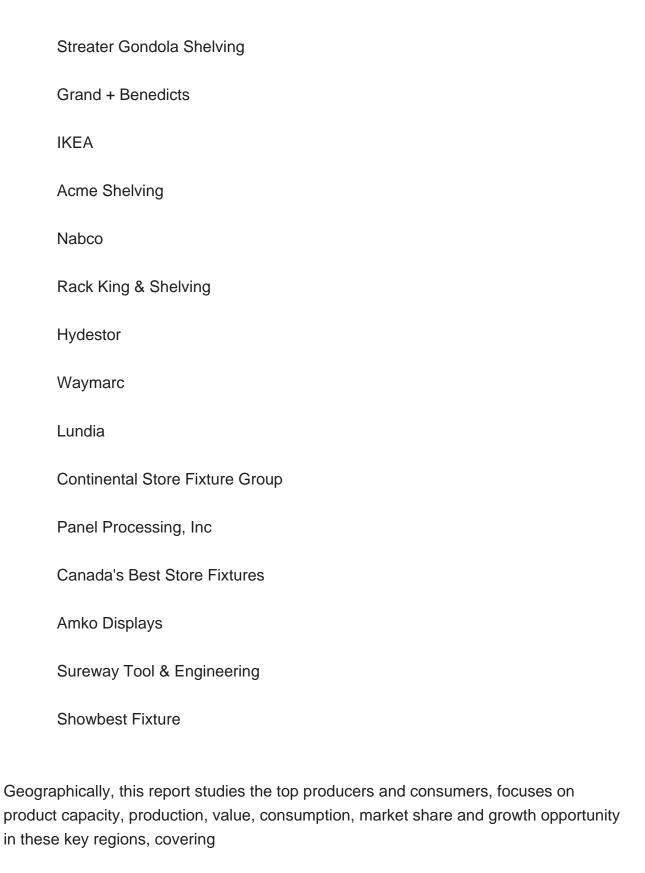
This report focuses on the top manufacturers in North America, Europe, Japan, China, India, Southeast Asia and other regions (Central & South America, and Middle East & Africa).

The global Retail Shelving market is valued at xx million US\$ in 2017 and is expected to reach xx million US\$ by the end of 2025, growing at a CAGR of xx.x % between 2018 and 2025.

The major manufacturers covered in this report

Lozier
Mr Shelf
Artitalia Group
Trion Industries
Storflex
Accel Group
Madix
Handy Store Fixtures



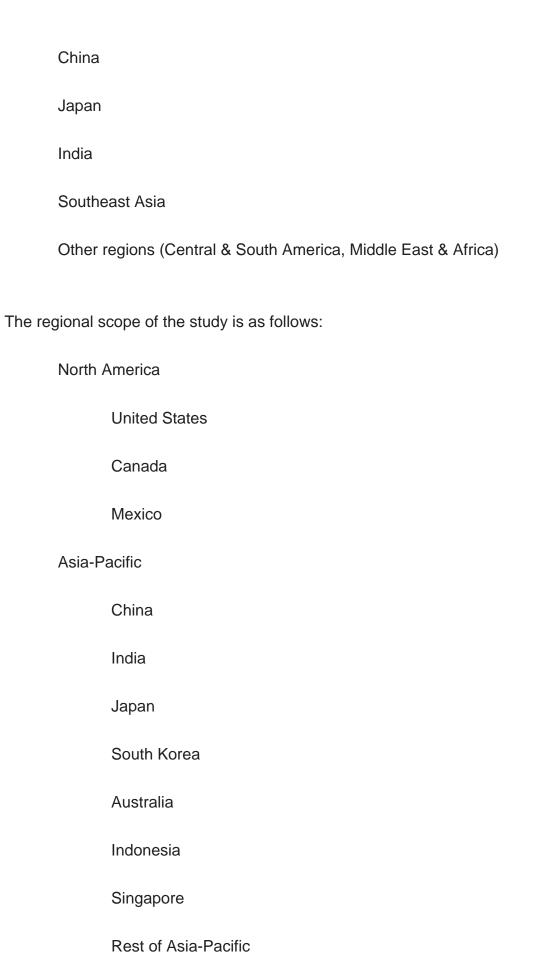


Global Retail Shelving Market Professional Survey Report 2018

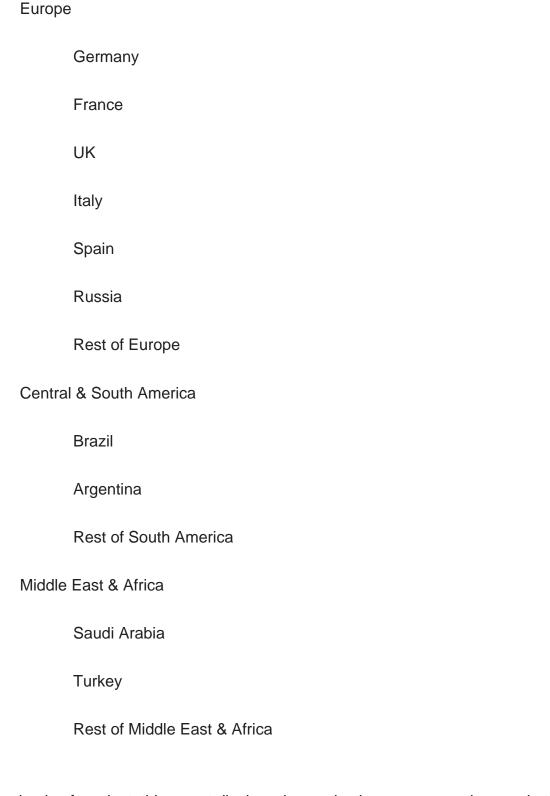
North America

Europe





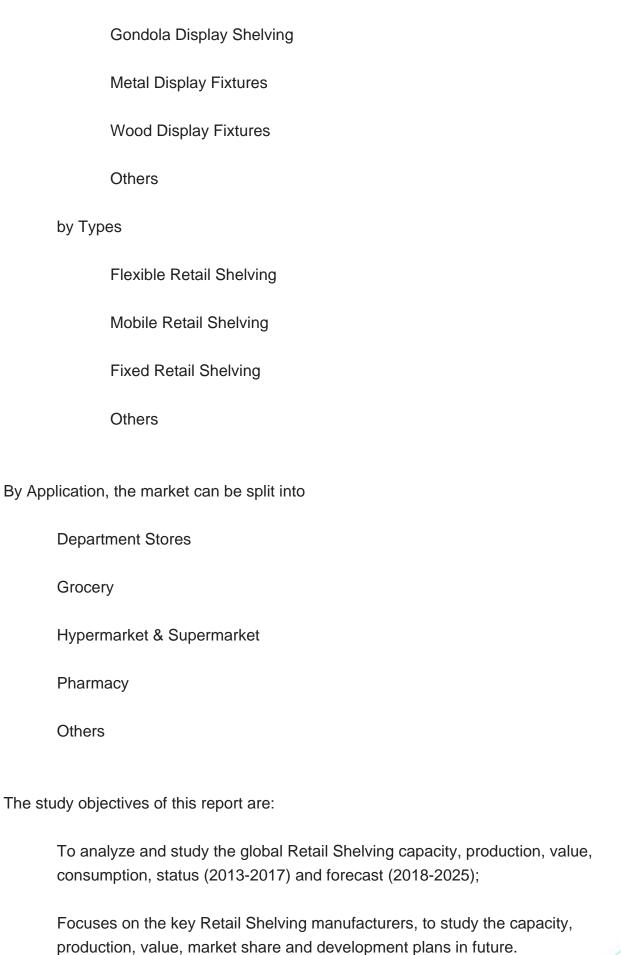




On the basis of product, this report displays the production, revenue, price, market share and growth rate of each type, primarily split into

by Products





+44 20 8123 2220 info@marketpublishers.com



Focuses on the global key manufacturers, to define, describe and analyze the market competition landscape, SWOT analysis.

To define, describe and forecast the market by type, application and region.

To analyze the global and key regions market potential and advantage, opportunity and challenge, restraints and risks.

To identify significant trends and factors driving or inhibiting the market growth.

To analyze the opportunities in the market for stakeholders by identifying the high growth segments.

To strategically analyze each submarket with respect to individual growth trend and their contribution to the market.

To analyze competitive developments such as expansions, agreements, new product launches, and acquisitions in the market.

To strategically profile the key players and comprehensively analyze their growth strategies.

In this study, the years considered to estimate the market size of Retail Shelving are as follows:

History Year: 2013-2017

Base Year: 2017

Estimated Year: 2018

Forecast Year 2018 to 2025

For the data information by region, company, type and application, 2017 is considered as the base year. Whenever data information was unavailable for the base year, the prior year has been considered.



Key Stakeholders
Retail Shelving Manufacturers
Retail Shelving Distributors/Traders/Wholesalers
Retail Shelving Subcomponent Manufacturers
Industry Association
Downstream Vendors
Available Customizations

With the given market data, QYResearch offers customizations according to the company's specific needs. The following customization options are available for the report:

Regional and country-level analysis of the Retail Shelving market, by end-use. Detailed analysis and profiles of additional market players.



Contents

Global Retail Shelving Market Professional Survey Report 2018

1 INDUSTRY OVERVIEW OF RETAIL SHELVING

- 1.1 Definition and Specifications of Retail Shelving
 - 1.1.1 Definition of Retail Shelving
 - 1.1.2 Specifications of Retail Shelving
- 1.2 Classification of Retail Shelving
 - 1.2.1 Gondola Display Shelving
 - 1.2.2 Metal Display Fixtures
 - 1.2.3 Wood Display Fixtures
 - 1.2.4 Others
- 1.3 Applications of Retail Shelving
 - 1.3.1 Department Stores
 - 1.3.2 Grocery
 - 1.3.3 Hypermarket & Supermarket
 - 1.3.4 Pharmacy
 - 1.3.5 Others
- 1.4 Market Segment by Regions
 - 1.4.1 North America
 - 1.4.2 Europe
 - 1.4.3 China
 - 1.4.4 Japan
 - 1.4.5 Southeast Asia
 - 1.4.6 India

2 MANUFACTURING COST STRUCTURE ANALYSIS OF RETAIL SHELVING

- 2.1 Raw Material and Suppliers
- 2.2 Manufacturing Cost Structure Analysis of Retail Shelving
- 2.3 Manufacturing Process Analysis of Retail Shelving
- 2.4 Industry Chain Structure of Retail Shelving

3 TECHNICAL DATA AND MANUFACTURING PLANTS ANALYSIS OF RETAIL SHELVING

3.1 Capacity and Commercial Production Date of Global Retail Shelving Major



Manufacturers in 2017

- 3.2 Manufacturing Plants Distribution of Global Retail Shelving Major Manufacturers in 2017
- 3.3 R&D Status and Technology Source of Global Retail Shelving Major Manufacturers in 2017
- 3.4 Raw Materials Sources Analysis of Global Retail Shelving Major Manufacturers in 2017

4 GLOBAL RETAIL SHELVING OVERALL MARKET OVERVIEW

- 4.1 2013-2018E Overall Market Analysis
- 4.2 Capacity Analysis
 - 4.2.1 2013-2018E Global Retail Shelving Capacity and Growth Rate Analysis
 - 4.2.2 2017 Retail Shelving Capacity Analysis (Company Segment)
- 4.3 Sales Analysis
 - 4.3.1 2013-2018E Global Retail Shelving Sales and Growth Rate Analysis
 - 4.3.2 2017 Retail Shelving Sales Analysis (Company Segment)
- 4.4 Sales Price Analysis
 - 4.4.1 2013-2018E Global Retail Shelving Sales Price
 - 4.4.2 2017 Retail Shelving Sales Price Analysis (Company Segment)

5 RETAIL SHELVING REGIONAL MARKET ANALYSIS

- 5.1 North America Retail Shelving Market Analysis
 - 5.1.1 North America Retail Shelving Market Overview
- 5.1.2 North America 2013-2018E Retail Shelving Local Supply, Import, Export, Local Consumption Analysis
 - 5.1.3 North America 2013-2018E Retail Shelving Sales Price Analysis
 - 5.1.4 North America 2017 Retail Shelving Market Share Analysis
- 5.2 Europe Retail Shelving Market Analysis
 - 5.2.1 Europe Retail Shelving Market Overview
- 5.2.2 Europe 2013-2018E Retail Shelving Local Supply, Import, Export, Local Consumption Analysis
- 5.2.3 Europe 2013-2018E Retail Shelving Sales Price Analysis
- 5.2.4 Europe 2017 Retail Shelving Market Share Analysis
- 5.3 China Retail Shelving Market Analysis
 - 5.3.1 China Retail Shelving Market Overview
- 5.3.2 China 2013-2018E Retail Shelving Local Supply, Import, Export, Local Consumption Analysis



- 5.3.3 China 2013-2018E Retail Shelving Sales Price Analysis
- 5.3.4 China 2017 Retail Shelving Market Share Analysis
- 5.4 Japan Retail Shelving Market Analysis
 - 5.4.1 Japan Retail Shelving Market Overview
- 5.4.2 Japan 2013-2018E Retail Shelving Local Supply, Import, Export, Local Consumption Analysis
- 5.4.3 Japan 2013-2018E Retail Shelving Sales Price Analysis
- 5.4.4 Japan 2017 Retail Shelving Market Share Analysis
- 5.5 Southeast Asia Retail Shelving Market Analysis
 - 5.5.1 Southeast Asia Retail Shelving Market Overview
- 5.5.2 Southeast Asia 2013-2018E Retail Shelving Local Supply, Import, Export, Local Consumption Analysis
- 5.5.3 Southeast Asia 2013-2018E Retail Shelving Sales Price Analysis
- 5.5.4 Southeast Asia 2017 Retail Shelving Market Share Analysis
- 5.6 India Retail Shelving Market Analysis
 - 5.6.1 India Retail Shelving Market Overview
- 5.6.2 India 2013-2018E Retail Shelving Local Supply, Import, Export, Local Consumption Analysis
 - 5.6.3 India 2013-2018E Retail Shelving Sales Price Analysis
 - 5.6.4 India 2017 Retail Shelving Market Share Analysis

6 GLOBAL 2013-2018E RETAIL SHELVING SEGMENT MARKET ANALYSIS (BY TYPE)

- 6.1 Global 2013-2018E Retail Shelving Sales by Type
- 6.2 Different Types of Retail Shelving Product Interview Price Analysis
- 6.3 Different Types of Retail Shelving Product Driving Factors Analysis
 - 6.3.1 by Products of Retail Shelving Growth Driving Factor Analysis
 - 6.3.2 by Types of Retail Shelving Growth Driving Factor Analysis

7 GLOBAL 2013-2018E RETAIL SHELVING SEGMENT MARKET ANALYSIS (BY APPLICATION)

- 7.1 Global 2013-2018E Retail Shelving Consumption by Application
- 7.2 Different Application of Retail Shelving Product Interview Price Analysis
- 7.3 Different Application of Retail Shelving Product Driving Factors Analysis
- 7.3.1 Department Stores of Retail Shelving Growth Driving Factor Analysis
- 7.3.2 Grocery of Retail Shelving Growth Driving Factor Analysis
- 7.3.3 Hypermarket & Supermarket of Retail Shelving Growth Driving Factor Analysis



- 7.3.4 Pharmacy of Retail Shelving Growth Driving Factor Analysis
- 7.3.5 Others of Retail Shelving Growth Driving Factor Analysis

8 MAJOR MANUFACTURERS ANALYSIS OF RETAIL SHELVING

- 8.1 Lozier
 - 8.1.1 Company Profile
 - 8.1.2 Product Picture and Specifications
 - 8.1.2.1 Product A
 - 8.1.2.2 Product B
- 8.1.3 Lozier 2017 Retail Shelving Sales, Ex-factory Price, Revenue, Gross Margin Analysis
 - 8.1.4 Lozier 2017 Retail Shelving Business Region Distribution Analysis
- 8.2 Mr Shelf
 - 8.2.1 Company Profile
 - 8.2.2 Product Picture and Specifications
 - 8.2.2.1 Product A
 - 8.2.2.2 Product B
- 8.2.3 Mr Shelf 2017 Retail Shelving Sales, Ex-factory Price, Revenue, Gross Margin Analysis
 - 8.2.4 Mr Shelf 2017 Retail Shelving Business Region Distribution Analysis
- 8.3 Artitalia Group
 - 8.3.1 Company Profile
 - 8.3.2 Product Picture and Specifications
 - 8.3.2.1 Product A
 - 8.3.2.2 Product B
- 8.3.3 Artitalia Group 2017 Retail Shelving Sales, Ex-factory Price, Revenue, Gross Margin Analysis
 - 8.3.4 Artitalia Group 2017 Retail Shelving Business Region Distribution Analysis
- 8.4 Trion Industries
 - 8.4.1 Company Profile
 - 8.4.2 Product Picture and Specifications
 - 8.4.2.1 Product A
 - 8.4.2.2 Product B
- 8.4.3 Trion Industries 2017 Retail Shelving Sales, Ex-factory Price, Revenue, Gross Margin Analysis
- 8.4.4 Trion Industries 2017 Retail Shelving Business Region Distribution Analysis
- 8.5 Storflex
 - 8.5.1 Company Profile



- 8.5.2 Product Picture and Specifications
 - 8.5.2.1 Product A
 - 8.5.2.2 Product B
- 8.5.3 Storflex 2017 Retail Shelving Sales, Ex-factory Price, Revenue, Gross Margin Analysis
 - 8.5.4 Storflex 2017 Retail Shelving Business Region Distribution Analysis
- 8.6 Accel Group
 - 8.6.1 Company Profile
 - 8.6.2 Product Picture and Specifications
 - 8.6.2.1 Product A
 - 8.6.2.2 Product B
- 8.6.3 Accel Group 2017 Retail Shelving Sales, Ex-factory Price, Revenue, Gross Margin Analysis
- 8.6.4 Accel Group 2017 Retail Shelving Business Region Distribution Analysis
- 8.7 Madix
 - 8.7.1 Company Profile
 - 8.7.2 Product Picture and Specifications
 - 8.7.2.1 Product A
 - 8.7.2.2 Product B
- 8.7.3 Madix 2017 Retail Shelving Sales, Ex-factory Price, Revenue, Gross Margin Analysis
 - 8.7.4 Madix 2017 Retail Shelving Business Region Distribution Analysis
- 8.8 Handy Store Fixtures
 - 8.8.1 Company Profile
 - 8.8.2 Product Picture and Specifications
 - 8.8.2.1 Product A
 - 8.8.2.2 Product B
- 8.8.3 Handy Store Fixtures 2017 Retail Shelving Sales, Ex-factory Price, Revenue,
- **Gross Margin Analysis**
- 8.8.4 Handy Store Fixtures 2017 Retail Shelving Business Region Distribution Analysis
- 8.9 Streater Gondola Shelving
 - 8.9.1 Company Profile
 - 8.9.2 Product Picture and Specifications
 - 8.9.2.1 Product A
 - 8.9.2.2 Product B
 - 8.9.3 Streater Gondola Shelving 2017 Retail Shelving Sales, Ex-factory Price,
- Revenue, Gross Margin Analysis
- 8.9.4 Streater Gondola Shelving 2017 Retail Shelving Business Region Distribution Analysis



- 8.10 Grand + Benedicts
 - 8.10.1 Company Profile
 - 8.10.2 Product Picture and Specifications
 - 8.10.2.1 Product A
 - 8.10.2.2 Product B
 - 8.10.3 Grand + Benedicts 2017 Retail Shelving Sales, Ex-factory Price, Revenue,

Gross Margin Analysis

- 8.10.4 Grand + Benedicts 2017 Retail Shelving Business Region Distribution Analysis
- 8.11 IKEA
- 8.12 Acme Shelving
- 8.13 Nabco
- 8.14 Rack King & Shelving
- 8.15 Hydestor
- 8.16 Waymarc
- 8.17 Lundia
- 8.18 Continental Store Fixture Group
- 8.19 Panel Processing, Inc
- 8.20 Canada's Best Store Fixtures
- 8.21 Amko Displays
- 8.22 Sureway Tool & Engineering
- 8.23 Showbest Fixture

9 DEVELOPMENT TREND OF ANALYSIS OF RETAIL SHELVING MARKET

- 9.1 Global Retail Shelving Market Trend Analysis
 - 9.1.1 Global 2018-2025 Retail Shelving Market Size (Volume and Value) Forecast
 - 9.1.2 Global 2018-2025 Retail Shelving Sales Price Forecast
- 9.2 Retail Shelving Regional Market Trend
 - 9.2.1 North America 2018-2025 Retail Shelving Consumption Forecast
 - 9.2.2 Europe 2018-2025 Retail Shelving Consumption Forecast
 - 9.2.3 China 2018-2025 Retail Shelving Consumption Forecast
 - 9.2.4 Japan 2018-2025 Retail Shelving Consumption Forecast
 - 9.2.5 Southeast Asia 2018-2025 Retail Shelving Consumption Forecast
 - 9.2.6 India 2018-2025 Retail Shelving Consumption Forecast
- 9.3 Retail Shelving Market Trend (Product Type)
- 9.4 Retail Shelving Market Trend (Application)

10 RETAIL SHELVING MARKETING TYPE ANALYSIS



- 10.1 Retail Shelving Regional Marketing Type Analysis
- 10.2 Retail Shelving International Trade Type Analysis
- 10.3 Traders or Distributors with Contact Information of Retail Shelving by Region
- 10.4 Retail Shelving Supply Chain Analysis

11 CONSUMERS ANALYSIS OF RETAIL SHELVING

- 11.1 Consumer 1 Analysis
- 11.2 Consumer 2 Analysis
- 11.3 Consumer 3 Analysis
- 11.4 Consumer 4 Analysis

12 CONCLUSION OF THE GLOBAL RETAIL SHELVING MARKET PROFESSIONAL SURVEY REPORT 2017

Methodology
Analyst Introduction
Data Source

The report requires updating with new data and is sent in 2-3 business days after order is placed.



List Of Tables

LIST OF TABLES AND FIGURES

Figure Picture of Retail Shelving

Table Product Specifications of Retail Shelving

Table Classification of Retail Shelving

Figure Global Production Market Share of Retail Shelving by Type in 2017

Figure Gondola Display Shelving Picture

Table Major Manufacturers of Gondola Display Shelving

Figure Metal Display Fixtures Picture

Table Major Manufacturers of Metal Display Fixtures

Figure Wood Display Fixtures Picture

Table Major Manufacturers of Wood Display Fixtures

Figure Others Picture

Table Major Manufacturers of Others

Table Applications of Retail Shelving

Figure Global Consumption Volume Market Share of Retail Shelving by Application in 2017

Figure Department Stores Examples

Table Major Consumers in Department Stores

Figure Grocery Examples

Table Major Consumers in Grocery

Figure Hypermarket & Supermarket Examples

Table Major Consumers in Hypermarket & Supermarket

Figure Pharmacy Examples

Table Major Consumers in Pharmacy

Figure Others Examples

Table Major Consumers in Others

Figure Market Share of Retail Shelving by Regions

Figure North America Retail Shelving Market Size (Million USD) (2013-2025)

Figure Europe Retail Shelving Market Size (Million USD) (2013-2025)

Figure China Retail Shelving Market Size (Million USD) (2013-2025)

Figure Japan Retail Shelving Market Size (Million USD) (2013-2025)

Figure Southeast Asia Retail Shelving Market Size (Million USD) (2013-2025)

Figure India Retail Shelving Market Size (Million USD) (2013-2025)

Table Retail Shelving Raw Material and Suppliers

Table Manufacturing Cost Structure Analysis of Retail Shelving in 2017

Figure Manufacturing Process Analysis of Retail Shelving

Figure Industry Chain Structure of Retail Shelving



Table Capacity and Commercial Production Date of Global Retail Shelving Major Manufacturers in 2017

Table Manufacturing Plants Distribution of Global Retail Shelving Major Manufacturers in 2017

Table R&D Status and Technology Source of Global Retail Shelving Major Manufacturers in 2017

Table Raw Materials Sources Analysis of Global Retail Shelving Major Manufacturers in 2017

Table Global Capacity, Sales, Price, Cost, Sales Revenue (M USD) and Gross Margin of Retail Shelving 2013-2018E

Figure Global 2013-2018E Retail Shelving Market Size (Volume) and Growth Rate

Figure Global 2013-2018E Retail Shelving Market Size (Value) and Growth Rate

Table 2013-2018E Global Retail Shelving Capacity and Growth Rate

Table 2017 Global Retail Shelving Capacity (K Units) List (Company Segment)

Table 2013-2018E Global Retail Shelving Sales (K Units) and Growth Rate

Table 2017 Global Retail Shelving Sales (K Units) List (Company Segment)

Table 2013-2018E Global Retail Shelving Sales Price (USD/Unit)

Table 2017 Global Retail Shelving Sales Price (USD/Unit) List (Company Segment)

Figure North America Capacity Overview

Table North America Supply, Import, Export and Consumption (K Units) of Retail Shelving 2013-2018E

Figure North America 2013-2018E Retail Shelving Sales Price (USD/Unit)

Figure North America 2017 Retail Shelving Sales Market Share

Figure Europe Capacity Overview

Table Europe Supply, Import, Export and Consumption (K Units) of Retail Shelving 2013-2018E

Figure Europe 2013-2018E Retail Shelving Sales Price (USD/Unit)

Figure Europe 2017 Retail Shelving Sales Market Share

Figure China Capacity Overview

Table China Supply, Import, Export and Consumption (K Units) of Retail Shelving 2013-2018E

Figure China 2013-2018E Retail Shelving Sales Price (USD/Unit)

Figure China 2017 Retail Shelving Sales Market Share

Figure Japan Capacity Overview

Table Japan Supply, Import, Export and Consumption (K Units) of Retail Shelving 2013-2018E

Figure Japan 2013-2018E Retail Shelving Sales Price (USD/Unit)

Figure Japan 2017 Retail Shelving Sales Market Share

Figure Southeast Asia Capacity Overview



Table Southeast Asia Supply, Import, Export and Consumption (K Units) of Retail Shelving 2013-2018E

Figure Southeast Asia 2013-2018E Retail Shelving Sales Price (USD/Unit)

Figure Southeast Asia 2017 Retail Shelving Sales Market Share

Figure India Capacity Overview

Table India Supply, Import, Export and Consumption (K Units) of Retail Shelving 2013-2018E

Figure India 2013-2018E Retail Shelving Sales Price (USD/Unit)

Figure India 2017 Retail Shelving Sales Market Share

Table Global 2013-2018E Retail Shelving Sales (K Units) by Type

Table Different Types Retail Shelving Product Interview Price

Table Global 2013-2018E Retail Shelving Sales (K Units) by Application

Table Different Application Retail Shelving Product Interview Price

Table Lozier Information List

Table Product A Overview

Table Product B Overview

Table 2017 Lozier Retail Shelving Revenue (Million USD), Sales (K Units), Ex-factory Price (USD/Unit)

Figure 2017 Lozier Retail Shelving Business Region Distribution

Table Mr Shelf Information List

Table Product A Overview

Table Product B Overview

Table 2017 Mr Shelf Retail Shelving Revenue (Million USD), Sales (K Units), Ex-factory Price (USD/Unit)

Figure 2017 Mr Shelf Retail Shelving Business Region Distribution

Table Artitalia Group Information List

Table Product A Overview

Table Product B Overview

Table 2015 Artitalia Group Retail Shelving Revenue (Million USD), Sales (K Units), Exfactory Price (USD/Unit)

Figure 2017 Artitalia Group Retail Shelving Business Region Distribution

Table Trion Industries Information List

Table Product A Overview

Table Product B Overview

Table 2017 Trion Industries Retail Shelving Revenue (Million USD), Sales (K Units), Exfactory Price (USD/Unit)

Figure 2017 Trion Industries Retail Shelving Business Region Distribution

Table Storflex Information List

Table Product A Overview



Table Product B Overview

Table 2017 Storflex Retail Shelving Revenue (Million USD), Sales (K Units), Ex-factory Price (USD/Unit)

Figure 2017 Storflex Retail Shelving Business Region Distribution

Table Accel Group Information List

Table Product A Overview

Table Product B Overview

Table 2017 Accel Group Retail Shelving Revenue (Million USD), Sales (K Units), Exfactory Price (USD/Unit)

Figure 2017 Accel Group Retail Shelving Business Region Distribution

Table Madix Information List

Table Product A Overview

Table Product B Overview

Table 2017 Madix Retail Shelving Revenue (Million USD), Sales (K Units), Ex-factory Price (USD/Unit)

Figure 2017 Madix Retail Shelving Business Region Distribution

Table Handy Store Fixtures Information List

Table Product A Overview

Table Product B Overview

Table 2017 Handy Store Fixtures Retail Shelving Revenue (Million USD), Sales (K Units), Ex-factory Price (USD/Unit)

Figure 2017 Handy Store Fixtures Retail Shelving Business Region Distribution

Table Streater Gondola Shelving Information List

Table Product A Overview

Table Product B Overview

Table 2017 Streater Gondola Shelving Retail Shelving Revenue (Million USD), Sales (K Units), Ex-factory Price (USD/Unit)

Figure 2017 Streater Gondola Shelving Retail Shelving Business Region Distribution

Table Grand + Benedicts Information List

Table Product A Overview

Table Product B Overview

Table 2017 Grand + Benedicts Retail Shelving Revenue (Million USD), Sales (K Units),

Ex-factory Price (USD/Unit)

Figure 2017 Grand + Benedicts Retail Shelving Business Region Distribution

Table IKEA Information List

Table Acme Shelving Information List

Table Nabco Information List

Table Rack King & Shelving Information List

Table Hydestor Information List



Table Waymarc Information List

Table Lundia Information List

Table Continental Store Fixture Group Information List

Table Panel Processing, Inc Information List

Table Canada's Best Store Fixtures Information List

Table Amko Displays Information List

Table Sureway Tool & Engineering Information List

Table Showbest Fixture Information List

Figure Global 2018-2025 Retail Shelving Market Size (K Units) and Growth Rate Forecast

Figure Global 2018-2025 Retail Shelving Market Size (Million USD) and Growth Rate Forecast

Figure Global 2018-2025 Retail Shelving Sales Price (USD/Unit) Forecast

Figure North America 2018-2025 Retail Shelving Consumption Volume (K Units) and Growth Rate Forecast

Figure China 2018-2025 Retail Shelving Consumption Volume (K Units) and Growth Rate Forecast

Figure Europe 2018-2025 Retail Shelving Consumption Volume (K Units) and Growth Rate Forecast

Figure Southeast Asia 2018-2025 Retail Shelving Consumption Volume (K Units) and Growth Rate Forecast

Figure Japan 2018-2025 Retail Shelving Consumption Volume (K Units) and Growth Rate Forecast

Figure India 2018-2025 Retail Shelving Consumption Volume (K Units) and Growth Rate Forecast

Table Global Sales Volume (K Units) of Retail Shelving by Type 2018-2025 Table Global Consumption Volume (K Units) of Retail Shelving by Application 2018-2025

Table Traders or Distributors with Contact Information of Retail Shelving by Region



I would like to order

Product name: Global Retail Shelving Market Professional Survey Report 2018

Product link: https://marketpublishers.com/r/G98F0892AFCEN.html

Price: US\$ 3,500.00 (Single User License / Electronic Delivery)

If you want to order Corporate License or Hard Copy, please, contact our Customer

Service:

info@marketpublishers.com

Payment

First name:

To pay by Credit Card (Visa, MasterCard, American Express, PayPal), please, click button on product page https://marketpublishers.com/r/G98F0892AFCEN.html

To pay by Wire Transfer, please, fill in your contact details in the form below:

Last name:	
Email:	
Company:	
Address:	
City:	
Zip code:	
Country:	
Tel:	
Fax:	
Your message:	
	**All fields are required
	Custumer signature

Please, note that by ordering from marketpublishers.com you are agreeing to our Terms & Conditions at https://marketpublishers.com/docs/terms.html

To place an order via fax simply print this form, fill in the information below and fax the completed form to +44 20 7900 3970