

# Global Radiator Hose Market Professional Survey Report 2018

https://marketpublishers.com/r/GD5BF399F6EEN.html

Date: June 2018

Pages: 128

Price: US\$ 3,500.00 (Single User License)

ID: GD5BF399F6EEN

## **Abstracts**

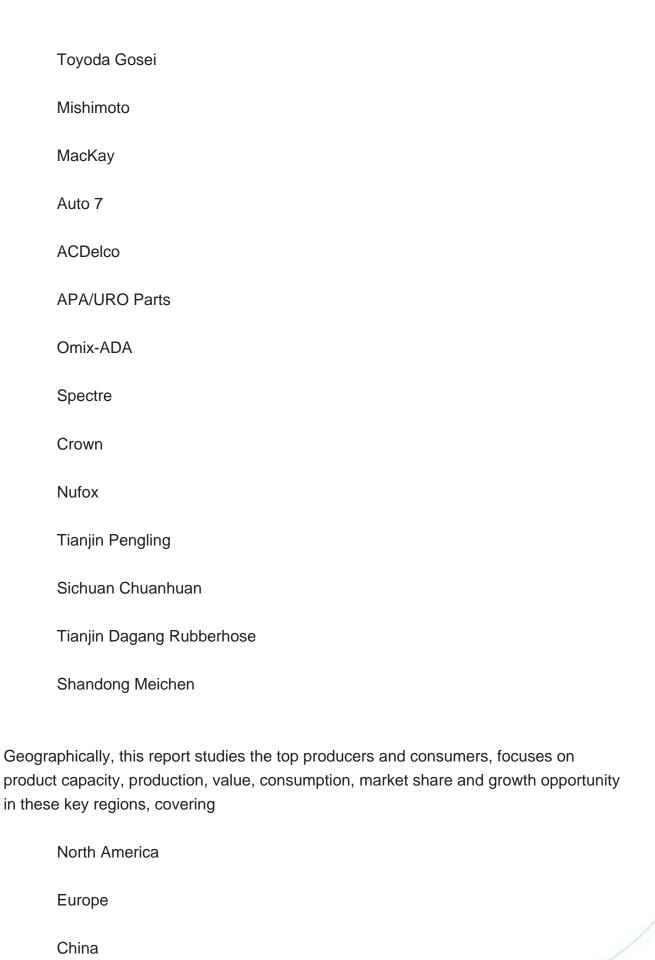
This report studies the global Radiator Hose market status and forecast, categorizes the global Radiator Hose market size (value & volume) by manufacturers, type, application, and region. This report focuses on the top manufacturers in North America, Europe, Japan, China, India, Southeast Asia and other regions (Central & South America, and Middle East & Africa).

The global Radiator Hose market is valued at xx million US\$ in 2017 and will reach xx million US\$ by the end of 2025, growing at a CAGR of xx% during 2018-2025.

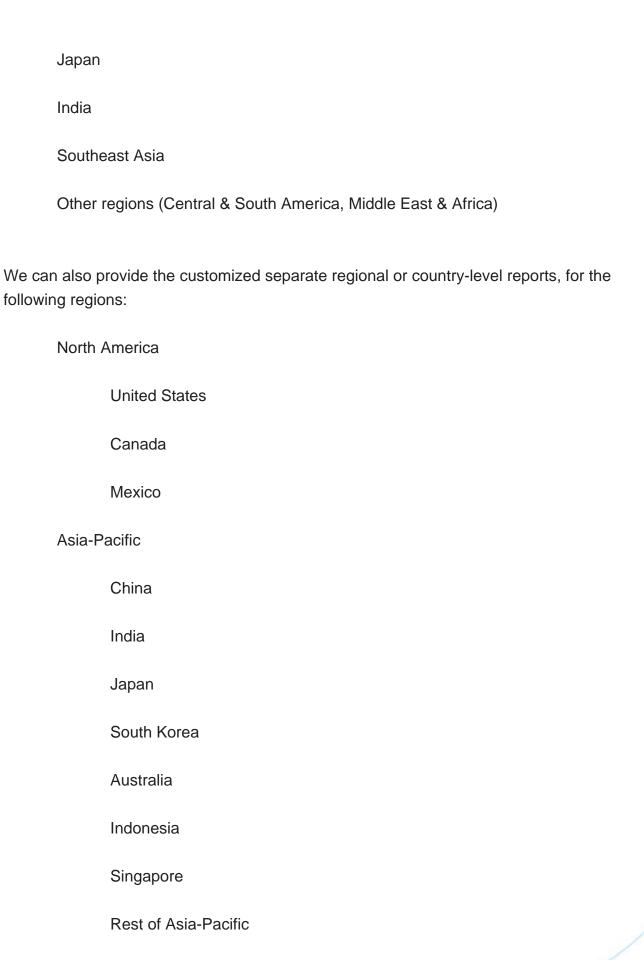
The major manufacturers covered in this report

Gates	
Dayco	
Goodyear	
Continental	
Tokyo Rub	
Hutchinson	
Motorcraft	
Meyle	

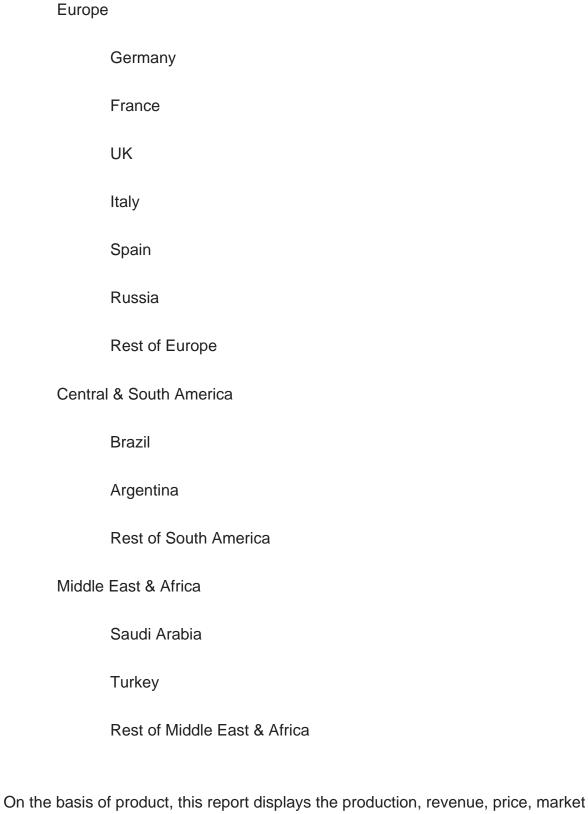












On the basis of product, this report displays the production, revenue, price, market share and growth rate of each type, primarily split into

Molded Type

Flexible Type



By Application, the market can be split into

Commercial Vehicles

Passenger Vehicles

The study objectives of this report are:

To analyze and study the global Radiator Hose capacity, production, value, consumption, status (2013-2017) and forecast (2018-2025);

Focuses on the key Radiator Hose manufacturers, to study the capacity, production, value, market share and development plans in future.

Focuses on the global key manufacturers, to define, describe and analyze the market competition landscape, SWOT analysis.

To define, describe and forecast the market by type, application and region.

To analyze the global and key regions market potential and advantage, opportunity and challenge, restraints and risks.

To identify significant trends and factors driving or inhibiting the market growth.

To analyze the opportunities in the market for stakeholders by identifying the high growth segments.

To strategically analyze each submarket with respect to individual growth trend and their contribution to the market.

To analyze competitive developments such as expansions, agreements, new product launches, and acquisitions in the market.

To strategically profile the key players and comprehensively analyze their growth strategies.



In this study, the years considered to estimate the market size of Radiator Hose are as follows:

History Year: 2013-2017

Base Year: 2017

Estimated Year: 2018

Forecast Year 2018 to 2025

For the data information by region, company, type and application, 2017 is considered as the base year. Whenever data information was unavailable for the base year, the prior year has been considered.

Key Stakeholders
Radiator Hose Manufacturers
Radiator Hose Distributors/Traders/Wholesalers
Radiator Hose Subcomponent Manufacturers
Industry Association
Downstream Vendors
Available Customizations

With the given market data, QYResearch offers customizations according to the company's specific needs. The following customization options are available for the report:

Regional and country-level analysis of the Radiator Hose market, by end-use. Detailed analysis and profiles of additional market players.



### **Contents**

Global Radiator Hose Market Professional Survey Report 2018

#### 1 INDUSTRY OVERVIEW OF RADIATOR HOSE

- 1.1 Definition and Specifications of Radiator Hose
  - 1.1.1 Definition of Radiator Hose
  - 1.1.2 Specifications of Radiator Hose
- 1.2 Classification of Radiator Hose
  - 1.2.1 Molded Type
  - 1.2.2 Flexible Type
- 1.3 Applications of Radiator Hose
  - 1.3.1 Commercial Vehicles
  - 1.3.2 Passenger Vehicles
- 1.4 Market Segment by Regions
  - 1.4.1 North America
  - 1.4.2 Europe
  - 1.4.3 China
  - 1.4.4 Japan
  - 1.4.5 Southeast Asia
  - 1.4.6 India

#### 2 MANUFACTURING COST STRUCTURE ANALYSIS OF RADIATOR HOSE

- 2.1 Raw Material and Suppliers
- 2.2 Manufacturing Cost Structure Analysis of Radiator Hose
- 2.3 Manufacturing Process Analysis of Radiator Hose
- 2.4 Industry Chain Structure of Radiator Hose

# 3 TECHNICAL DATA AND MANUFACTURING PLANTS ANALYSIS OF RADIATOR HOSE

- 3.1 Capacity and Commercial Production Date of Global Radiator Hose Major Manufacturers in 2017
- 3.2 Manufacturing Plants Distribution of Global Radiator Hose Major Manufacturers in 2017
- 3.3 R&D Status and Technology Source of Global Radiator Hose Major Manufacturers in 2017



3.4 Raw Materials Sources Analysis of Global Radiator Hose Major Manufacturers in 2017

#### 4 GLOBAL RADIATOR HOSE OVERALL MARKET OVERVIEW

- 4.1 2013-2018E Overall Market Analysis
- 4.2 Capacity Analysis
  - 4.2.1 2013-2018E Global Radiator Hose Capacity and Growth Rate Analysis
  - 4.2.2 2017 Radiator Hose Capacity Analysis (Company Segment)
- 4.3 Sales Analysis
  - 4.3.1 2013-2018E Global Radiator Hose Sales and Growth Rate Analysis
  - 4.3.2 2017 Radiator Hose Sales Analysis (Company Segment)
- 4.4 Sales Price Analysis
  - 4.4.1 2013-2018E Global Radiator Hose Sales Price
  - 4.4.2 2017 Radiator Hose Sales Price Analysis (Company Segment)

#### **5 RADIATOR HOSE REGIONAL MARKET ANALYSIS**

- 5.1 North America Radiator Hose Market Analysis
  - 5.1.1 North America Radiator Hose Market Overview
- 5.1.2 North America 2013-2018E Radiator Hose Local Supply, Import, Export, Local Consumption Analysis
  - 5.1.3 North America 2013-2018E Radiator Hose Sales Price Analysis
  - 5.1.4 North America 2017 Radiator Hose Market Share Analysis
- 5.2 Europe Radiator Hose Market Analysis
  - 5.2.1 Europe Radiator Hose Market Overview
- 5.2.2 Europe 2013-2018E Radiator Hose Local Supply, Import, Export, Local Consumption Analysis
  - 5.2.3 Europe 2013-2018E Radiator Hose Sales Price Analysis
  - 5.2.4 Europe 2017 Radiator Hose Market Share Analysis
- 5.3 China Radiator Hose Market Analysis
  - 5.3.1 China Radiator Hose Market Overview
- 5.3.2 China 2013-2018E Radiator Hose Local Supply, Import, Export, Local Consumption Analysis
  - 5.3.3 China 2013-2018E Radiator Hose Sales Price Analysis
  - 5.3.4 China 2017 Radiator Hose Market Share Analysis
- 5.4 Japan Radiator Hose Market Analysis
  - 5.4.1 Japan Radiator Hose Market Overview
  - 5.4.2 Japan 2013-2018E Radiator Hose Local Supply, Import, Export, Local



#### **Consumption Analysis**

- 5.4.3 Japan 2013-2018E Radiator Hose Sales Price Analysis
- 5.4.4 Japan 2017 Radiator Hose Market Share Analysis
- 5.5 Southeast Asia Radiator Hose Market Analysis
  - 5.5.1 Southeast Asia Radiator Hose Market Overview
- 5.5.2 Southeast Asia 2013-2018E Radiator Hose Local Supply, Import, Export, Local Consumption Analysis
- 5.5.3 Southeast Asia 2013-2018E Radiator Hose Sales Price Analysis
- 5.5.4 Southeast Asia 2017 Radiator Hose Market Share Analysis
- 5.6 India Radiator Hose Market Analysis
  - 5.6.1 India Radiator Hose Market Overview
- 5.6.2 India 2013-2018E Radiator Hose Local Supply, Import, Export, Local

#### Consumption Analysis

- 5.6.3 India 2013-2018E Radiator Hose Sales Price Analysis
- 5.6.4 India 2017 Radiator Hose Market Share Analysis

# 6 GLOBAL 2013-2018E RADIATOR HOSE SEGMENT MARKET ANALYSIS (BY TYPE)

- 6.1 Global 2013-2018E Radiator Hose Sales by Type
- 6.2 Different Types of Radiator Hose Product Interview Price Analysis
- 6.3 Different Types of Radiator Hose Product Driving Factors Analysis
  - 6.3.1 Molded Type Growth Driving Factor Analysis
  - 6.3.2 Flexible Type Growth Driving Factor Analysis

# 7 GLOBAL 2013-2018E RADIATOR HOSE SEGMENT MARKET ANALYSIS (BY APPLICATION)

- 7.1 Global 2013-2018E Radiator Hose Consumption by Application
- 7.2 Different Application of Radiator Hose Product Interview Price Analysis
- 7.3 Different Application of Radiator Hose Product Driving Factors Analysis
  - 7.3.1 Commercial Vehicles of Radiator Hose Growth Driving Factor Analysis
  - 7.3.2 Passenger Vehicles of Radiator Hose Growth Driving Factor Analysis

### **8 MAJOR MANUFACTURERS ANALYSIS OF RADIATOR HOSE**

- 8.1 Gates
  - 8.1.1 Company Profile
  - 8.1.2 Product Picture and Specifications



- 8.1.2.1 Product A
- 8.1.2.2 Product B
- 8.1.3 Gates 2017 Radiator Hose Sales, Ex-factory Price, Revenue, Gross Margin Analysis
- 8.1.4 Gates 2017 Radiator Hose Business Region Distribution Analysis
- 8.2 Dayco
  - 8.2.1 Company Profile
  - 8.2.2 Product Picture and Specifications
    - 8.2.2.1 Product A
    - 8.2.2.2 Product B
- 8.2.3 Dayco 2017 Radiator Hose Sales, Ex-factory Price, Revenue, Gross Margin Analysis
  - 8.2.4 Dayco 2017 Radiator Hose Business Region Distribution Analysis
- 8.3 Goodyear
  - 8.3.1 Company Profile
  - 8.3.2 Product Picture and Specifications
    - 8.3.2.1 Product A
    - 8.3.2.2 Product B
- 8.3.3 Goodyear 2017 Radiator Hose Sales, Ex-factory Price, Revenue, Gross Margin Analysis
  - 8.3.4 Goodyear 2017 Radiator Hose Business Region Distribution Analysis
- 8.4 Continental
  - 8.4.1 Company Profile
  - 8.4.2 Product Picture and Specifications
    - 8.4.2.1 Product A
    - 8.4.2.2 Product B
- 8.4.3 Continental 2017 Radiator Hose Sales, Ex-factory Price, Revenue, Gross Margin Analysis
  - 8.4.4 Continental 2017 Radiator Hose Business Region Distribution Analysis
- 8.5 Tokyo Rub
  - 8.5.1 Company Profile
  - 8.5.2 Product Picture and Specifications
    - 8.5.2.1 Product A
    - 8.5.2.2 Product B
- 8.5.3 Tokyo Rub 2017 Radiator Hose Sales, Ex-factory Price, Revenue, Gross Margin Analysis
  - 8.5.4 Tokyo Rub 2017 Radiator Hose Business Region Distribution Analysis
- 8.6 Hutchinson
  - 8.6.1 Company Profile



- 8.6.2 Product Picture and Specifications
  - 8.6.2.1 Product A
  - 8.6.2.2 Product B
- 8.6.3 Hutchinson 2017 Radiator Hose Sales, Ex-factory Price, Revenue, Gross Margin Analysis
- 8.6.4 Hutchinson 2017 Radiator Hose Business Region Distribution Analysis
- 8.7 Motorcraft
  - 8.7.1 Company Profile
  - 8.7.2 Product Picture and Specifications
    - 8.7.2.1 Product A
    - 8.7.2.2 Product B
- 8.7.3 Motorcraft 2017 Radiator Hose Sales, Ex-factory Price, Revenue, Gross Margin Analysis
  - 8.7.4 Motorcraft 2017 Radiator Hose Business Region Distribution Analysis
- 8.8 Meyle
  - 8.8.1 Company Profile
  - 8.8.2 Product Picture and Specifications
    - 8.8.2.1 Product A
    - 8.8.2.2 Product B
- 8.8.3 Meyle 2017 Radiator Hose Sales, Ex-factory Price, Revenue, Gross Margin Analysis
  - 8.8.4 Meyle 2017 Radiator Hose Business Region Distribution Analysis
- 8.9 Toyoda Gosei
  - 8.9.1 Company Profile
  - 8.9.2 Product Picture and Specifications
    - 8.9.2.1 Product A
    - 8.9.2.2 Product B
- 8.9.3 Toyoda Gosei 2017 Radiator Hose Sales, Ex-factory Price, Revenue, Gross Margin Analysis
  - 8.9.4 Toyoda Gosei 2017 Radiator Hose Business Region Distribution Analysis
- 8.10 Mishimoto
  - 8.10.1 Company Profile
  - 8.10.2 Product Picture and Specifications
    - 8.10.2.1 Product A
    - 8.10.2.2 Product B
- 8.10.3 Mishimoto 2017 Radiator Hose Sales, Ex-factory Price, Revenue, Gross Margin Analysis
  - 8.10.4 Mishimoto 2017 Radiator Hose Business Region Distribution Analysis
- 8.11 MacKay



- 8.12 Auto
- 8.13 ACDelco
- 8.14 APA/URO Parts
- 8.15 Omix-ADA
- 8.16 Spectre
- 8.17 Crown
- 8.18 Nufox
- 8.19 Tianjin Pengling
- 8.20 Sichuan Chuanhuan
- 8.21 Tianjin Dagang Rubberhose
- 8.22 Shandong Meichen

#### 9 DEVELOPMENT TREND OF ANALYSIS OF RADIATOR HOSE MARKET

- 9.1 Global Radiator Hose Market Trend Analysis
- 9.1.1 Global 2018-2025 Radiator Hose Market Size (Volume and Value) Forecast
- 9.1.2 Global 2018-2025 Radiator Hose Sales Price Forecast
- 9.2 Radiator Hose Regional Market Trend
  - 9.2.1 North America 2018-2025 Radiator Hose Consumption Forecast
  - 9.2.2 Europe 2018-2025 Radiator Hose Consumption Forecast
  - 9.2.3 China 2018-2025 Radiator Hose Consumption Forecast
  - 9.2.4 Japan 2018-2025 Radiator Hose Consumption Forecast
  - 9.2.5 Southeast Asia 2018-2025 Radiator Hose Consumption Forecast
  - 9.2.6 India 2018-2025 Radiator Hose Consumption Forecast
- 9.3 Radiator Hose Market Trend (Product Type)
- 9.4 Radiator Hose Market Trend (Application)

#### 10 RADIATOR HOSE MARKETING TYPE ANALYSIS

- 10.1 Radiator Hose Regional Marketing Type Analysis
- 10.2 Radiator Hose International Trade Type Analysis
- 10.3 Traders or Distributors with Contact Information of Radiator Hose by Region
- 10.4 Radiator Hose Supply Chain Analysis

### 11 CONSUMERS ANALYSIS OF RADIATOR HOSE

- 11.1 Consumer 1 Analysis
- 11.2 Consumer 2 Analysis
- 11.3 Consumer 3 Analysis



# 11.4 Consumer 4 Analysis

# 12 CONCLUSION OF THE GLOBAL RADIATOR HOSE MARKET PROFESSIONAL SURVEY REPORT 2017

Methodology Analyst Introduction Data Source

The report requires updating with new data and is sent in 2-3 business days after order is placed.



### **List Of Tables**

#### LIST OF TABLES AND FIGURES

Figure Picture of Radiator Hose

Table Product Specifications of Radiator Hose

Table Classification of Radiator Hose

Figure Global Production Market Share of Radiator Hose by Type in 2017

Figure Molded Type Picture

Table Major Manufacturers of Molded Type

Figure Flexible Type Picture

Table Major Manufacturers of Flexible Type

Table Applications of Radiator Hose

Figure Global Consumption Volume Market Share of Radiator Hose by Application in 2017

Figure Commercial Vehicles Examples

Table Major Consumers in Commercial Vehicles

Figure Passenger Vehicles Examples

Table Major Consumers in Passenger Vehicles

Figure Market Share of Radiator Hose by Regions

Figure North America Radiator Hose Market Size (Million USD) (2013-2025)

Figure Europe Radiator Hose Market Size (Million USD) (2013-2025)

Figure China Radiator Hose Market Size (Million USD) (2013-2025)

Figure Japan Radiator Hose Market Size (Million USD) (2013-2025)

Figure Southeast Asia Radiator Hose Market Size (Million USD) (2013-2025)

Figure India Radiator Hose Market Size (Million USD) (2013-2025)

Table Radiator Hose Raw Material and Suppliers

Table Manufacturing Cost Structure Analysis of Radiator Hose in 2017

Figure Manufacturing Process Analysis of Radiator Hose

Figure Industry Chain Structure of Radiator Hose

Table Capacity and Commercial Production Date of Global Radiator Hose Major

Manufacturers in 2017

Table Manufacturing Plants Distribution of Global Radiator Hose Major Manufacturers in 2017

Table R&D Status and Technology Source of Global Radiator Hose Major

Manufacturers in 2017

Table Raw Materials Sources Analysis of Global Radiator Hose Major Manufacturers in 2017

Table Global Capacity, Sales, Price, Cost, Sales Revenue (M USD) and Gross Margin.



of Radiator Hose 2013-2018E

Figure Global 2013-2018E Radiator Hose Market Size (Volume) and Growth Rate

Figure Global 2013-2018E Radiator Hose Market Size (Value) and Growth Rate

Table 2013-2018E Global Radiator Hose Capacity and Growth Rate

Table 2017 Global Radiator Hose Capacity (K Units) List (Company Segment)

Table 2013-2018E Global Radiator Hose Sales (K Units) and Growth Rate

Table 2017 Global Radiator Hose Sales (K Units) List (Company Segment)

Table 2013-2018E Global Radiator Hose Sales Price (USD/Unit)

Table 2017 Global Radiator Hose Sales Price (USD/Unit) List (Company Segment)

Figure North America Capacity Overview

Table North America Supply, Import, Export and Consumption (K Units) of Radiator Hose 2013-2018E

Figure North America 2013-2018E Radiator Hose Sales Price (USD/Unit)

Figure North America 2017 Radiator Hose Sales Market Share

Figure Europe Capacity Overview

Table Europe Supply, Import, Export and Consumption (K Units) of Radiator Hose 2013-2018E

Figure Europe 2013-2018E Radiator Hose Sales Price (USD/Unit)

Figure Europe 2017 Radiator Hose Sales Market Share

Figure China Capacity Overview

Table China Supply, Import, Export and Consumption (K Units) of Radiator Hose 2013-2018E

Figure China 2013-2018E Radiator Hose Sales Price (USD/Unit)

Figure China 2017 Radiator Hose Sales Market Share

Figure Japan Capacity Overview

Table Japan Supply, Import, Export and Consumption (K Units) of Radiator Hose 2013-2018E

Figure Japan 2013-2018E Radiator Hose Sales Price (USD/Unit)

Figure Japan 2017 Radiator Hose Sales Market Share

Figure Southeast Asia Capacity Overview

Table Southeast Asia Supply, Import, Export and Consumption (K Units) of Radiator Hose 2013-2018E

Figure Southeast Asia 2013-2018E Radiator Hose Sales Price (USD/Unit)

Figure Southeast Asia 2017 Radiator Hose Sales Market Share

Figure India Capacity Overview

Table India Supply, Import, Export and Consumption (K Units) of Radiator Hose 2013-2018E

Figure India 2013-2018E Radiator Hose Sales Price (USD/Unit)

Figure India 2017 Radiator Hose Sales Market Share



Table Global 2013-2018E Radiator Hose Sales (K Units) by Type

Table Different Types Radiator Hose Product Interview Price

Table Global 2013-2018E Radiator Hose Sales (K Units) by Application

Table Different Application Radiator Hose Product Interview Price

**Table Gates Information List** 

**Table Product Overview** 

Table 2017 Gates Radiator Hose Revenue (Million USD), Sales (K Units), Ex-factory

Price (USD/Unit)

Figure 2017 Gates Radiator Hose Business Region Distribution

Table Dayco Information List

**Table Product Overview** 

Table 2017 Dayco Radiator Hose Revenue (Million USD), Sales (K Units), Ex-factory

Price (USD/Unit)

Figure 2017 Dayco Radiator Hose Business Region Distribution

Table Goodyear Information List

**Table Product Overview** 

Table 2017 Goodyear Radiator Hose Revenue (Million USD), Sales (K Units), Ex-

factory Price (USD/Unit)

Figure 2017 Goodyear Radiator Hose Business Region Distribution

**Table Continental Information List** 

**Table Product Overview** 

Table 2017 Continental Radiator Hose Revenue (Million USD), Sales (K Units), Ex-

factory Price (USD/Unit)

Figure 2017 Continental Radiator Hose Business Region Distribution

Table Tokyo Rub Information List

**Table Product Overview** 

Table 2017 Tokyo Rub Radiator Hose Revenue (Million USD), Sales (K Units), Ex-

factory Price (USD/Unit)

Figure 2017 Tokyo Rub Radiator Hose Business Region Distribution

Table Hutchinson Information List

**Table Product Overview** 

Table 2017 Hutchinson Radiator Hose Revenue (Million USD), Sales (K Units), Ex-

factory Price (USD/Unit)

Figure 2017 Hutchinson Radiator Hose Business Region Distribution

**Table Motorcraft Information List** 

**Table Product Overview** 

Table 2017 Motorcraft Radiator Hose Revenue (Million USD), Sales (K Units), Ex-

factory Price (USD/Unit)

Figure 2017 Motorcraft Radiator Hose Business Region Distribution



**Table Meyle Information List** 

**Table Product Overview** 

Table 2017 Meyle Radiator Hose Revenue (Million USD), Sales (K Units), Ex-factory

Price (USD/Unit)

Figure 2017 Meyle Radiator Hose Business Region Distribution

Table Toyoda Gosei Information List

**Table Product Overview** 

Table 2017 Toyoda Gosei Radiator Hose Revenue (Million USD), Sales (K Units), Exfactory Price (USD/Unit)

Figure 2017 Toyoda Gosei Radiator Hose Business Region Distribution

**Table Mishimoto Information List** 

**Table Product Overview** 

Table 2017 Mishimoto Radiator Hose Revenue (Million USD), Sales (K Units), Exfactory Price (USD/Unit)

Figure 2017 Mishimoto Radiator Hose Business Region Distribution

Table MacKay Information List

Table Auto 7 Information List

Table ACDelco Information List

Table APA/URO Parts Information List

Table Omix-ADA Information List

**Table Spectre Information List** 

Table Crown Information List

**Table Nufox Information List** 

Table Tianjin Pengling Information List

Table Sichuan Chuanhuan Information List

Table Tianjin Dagang Rubberhose Information List

**Table Shandong Meichen Information List** 

Figure Global 2018-2025 Radiator Hose Market Size (K Units) and Growth Rate Forecast

Figure Global 2018-2025 Radiator Hose Market Size (Million USD) and Growth Rate Forecast

Figure Global 2018-2025 Radiator Hose Sales Price (USD/Unit) Forecast

Figure North America 2018-2025 Radiator Hose Consumption Volume (K Units) and Growth Rate Forecast

Figure China 2018-2025 Radiator Hose Consumption Volume (K Units) and Growth Rate Forecast

Figure Europe 2018-2025 Radiator Hose Consumption Volume (K Units) and Growth Rate Forecast

Figure Southeast Asia 2018-2025 Radiator Hose Consumption Volume (K Units) and



**Growth Rate Forecast** 

Figure Japan 2018-2025 Radiator Hose Consumption Volume (K Units) and Growth Rate Forecast

Figure India 2018-2025 Radiator Hose Consumption Volume (K Units) and Growth Rate Forecast

Table Global Sales Volume (K Units) of Radiator Hose by Type 2018-2025 Table Global Consumption Volume (K Units) of Radiator Hose by Application 2018-2025

Table Traders or Distributors with Contact Information of Radiator Hose by Region



#### I would like to order

Product name: Global Radiator Hose Market Professional Survey Report 2018

Product link: https://marketpublishers.com/r/GD5BF399F6EEN.html

Price: US\$ 3,500.00 (Single User License / Electronic Delivery)

If you want to order Corporate License or Hard Copy, please, contact our Customer

Service:

info@marketpublishers.com

# **Payment**

To pay by Credit Card (Visa, MasterCard, American Express, PayPal), please, click button on product page <a href="https://marketpublishers.com/r/GD5BF399F6EEN.html">https://marketpublishers.com/r/GD5BF399F6EEN.html</a>

To pay by Wire Transfer, please, fill in your contact details in the form below:

First name:	
Last name:	
Email:	
Company:	
Address:	
City:	
Zip code:	
Country:	
Tel:	
Fax:	
Your message:	
	**All fields are required
	Custumer signature

Please, note that by ordering from marketpublishers.com you are agreeing to our Terms & Conditions at <a href="https://marketpublishers.com/docs/terms.html">https://marketpublishers.com/docs/terms.html</a>

To place an order via fax simply print this form, fill in the information below and fax the completed form to +44 20 7900 3970