

# **Global Press Machine Market Research Report 2021**

https://marketpublishers.com/r/G9042F4EA08EN.html

Date: July 2016

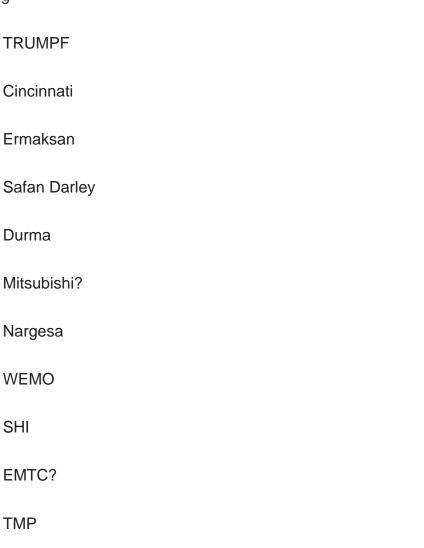
Pages: 127

Price: US\$ 2,900.00 (Single User License)

ID: G9042F4EA08EN

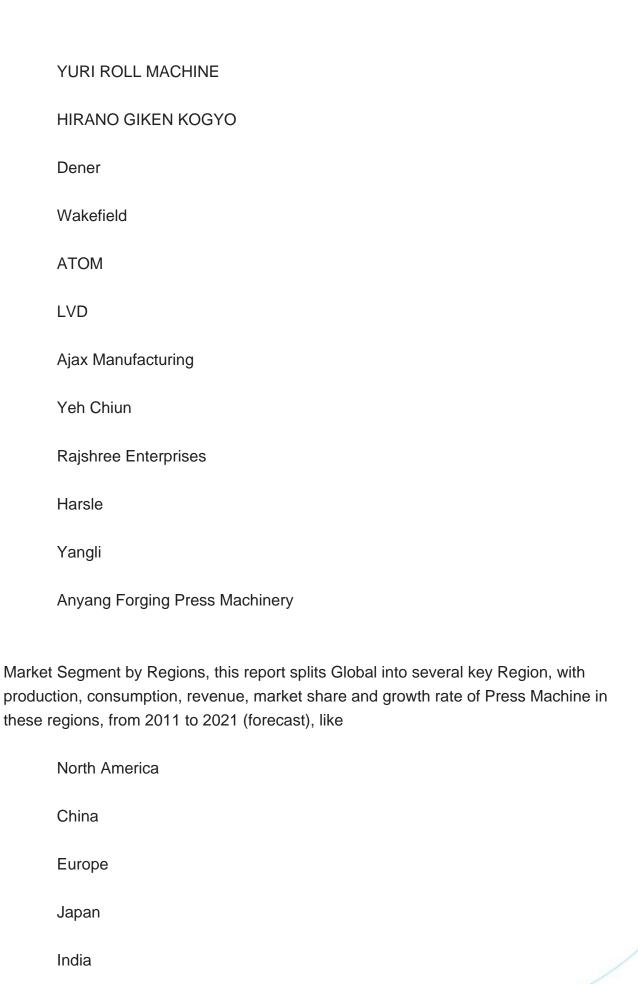
## **Abstracts**

This report studies Press Machine in Global market, especially in North America, Europe, China, Japan, Southeast Asia and India, focuses on top manufacturers in global market, with sales, price, revenue and market share for each manufacturer, covering



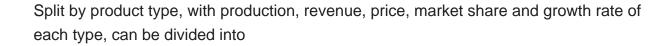
Amada







## Southeast Asia



Type I

Type II

Type III

Split by application, this report focuses on consumption, market share and growth rate of Press Machine in each application, can be divided into

Application 1

Application 2

Application 3



## **Contents**

Global Press Machine Market Research Report 2021

#### 1 PRESS MACHINE OVERVIEW

- 1.1 Product Overview and Scope of Press Machine
- 1.2 Press Machine Segment by Types
  - 1.2.1 Global Production Market Share of Press Machine by Type in 2015
  - 1.2.2 Type I Overview and Price
    - 1.2.2.1 Type I Overview
    - 1.2.2.2 Type I Price List in 2015 and 2016
  - 1.2.3 Type II
    - 1.2.3.1 Type I Overview
    - 1.2.3.2 Type I Price List in 2015 and 2016
  - 1.2.4 Type III
    - 1.2.4.1 Type I Overview
    - 1.2.4.2 Type I Price List in 2015 and 2016
- 1.3 Press Machine Segment by Application
- 1.3.1 Press Machine Consumption Market Share by Application in 2015
- 1.3.2 Application 1 and Major Clients (Buyers) List
- 1.3.3 Application 2 and Major Clients (Buyers) List
- 1.3.4 Application 3 and Major Clients (Buyers) List
- 1.4 Press Machine Market by Region
  - 1.4.1 North America Status and Prospect (2011-2021)
  - 1.4.2 China Status and Prospect (2011-2021)
  - 1.4.3 Europe Status and Prospect (2011-2021)
  - 1.4.4 Japan Status and Prospect (2011-2021)
  - 1.4.5 India Status and Prospect (2011-2021)
  - 1.4.6 Southeast Asia Status and Prospect (2011-2021)
- 1.5 Global Market Size (Value and Volume) of Press Machine (2011-2021)
  - 1.5.1 Global Press Machine Sales and Revenue (2011-2021)
  - 1.5.2 Global Press Machine Sales and Growth Rate (2011-2021)
  - 1.5.3 Global Press Machine Revenue and Growth Rate (2011-2021)

#### 2 GLOBAL PRESS MACHINE MARKET COMPETITION BY MANUFACTURERS

- 2.1 Global Press Machine Production and Share by Manufacturers (2015 and 2016)
- 2.2 Global Press Machine Revenue and Share by Manufacturers (2015 and 2016)



- 2.3 Global Press Machine Average Price by Manufacturers (2015 and 2016)
- 2.4 Manufacturers Press Machine Manufacturing Base Distribution and Product Type
- 2.5 Competitive Situation and Trends
  - 2.5.1 Expansions
  - 2.5.2 New Product Launches
  - 2.5.3 Acquisitions
  - 2.5.4 Other Developments

#### **3 GLOBAL PRESS MACHINE ANALYSIS BY REGION**

- 3.1 Global Press Machine Production, Revenue and Market Share by Region (2011-2021)
  - 3.1.1 Global Press Machine Production Market Share by Region (2011-2021)
  - 3.1.2 Global Press Machine Revenue Market Share by Region (2011-2021)
- 3.2 Global Press Machine Consumption by Region (2011-2021)
- 3.3 North America
  - 3.3.1 North America Press Machine Production, Revenue and Price (2011-2021)
- 3.3.2 North America Press Machine Production, Revenue and Growth Rate (2011-2021)
- 3.4 Europe
  - 3.4.1 Europe Press Machine Production, Revenue and Price (2011-2021)
  - 3.4.2 Europe Press Machine Production, Revenue and Growth Rate (2011-2021)
- 3.5 China
  - 3.5.1 China Press Machine Production, Revenue and Price (2011-2021)
  - 3.5.2 China Press Machine Production, Revenue and Growth Rate (2011-2021)
- 3.6 Japan
  - 3.6.1 Japan Press Machine Production, Revenue and Price (2011-2021)
  - 3.6.2 Japan Press Machine Production, Revenue and Growth Rate (2011-2021)
- 3.7 India
  - 3.7.1 India Press Machine Production, Revenue and Price (2011-2021)
  - 3.7.2 India Press Machine Production, Revenue and Growth Rate (2011-2021)
- 3.8 Southeast Asia
  - 3.8.1 Southeast Asia Press Machine Production, Revenue and Price (2011-2021)
- 3.8.2 Southeast Asia Press Machine Production, Revenue and Growth Rate (2011-2021)

#### **4 GLOBAL PRESS MACHINE ANALYSIS BY TYPE**

4.1 Global Press Machine Production, Revenue, Market Share and Growth Rate by



### Type (2011-2021)

- 4.1.1 Global Press Machine Production and Market Share by Type (2011-2021)
- 4.1.2 Global Press Machine Revenue, Market Share and Growth Rate by Type (2011-2021)
- 4.2 Type I Production, Revenue, Price and Growth (2011-2021)
- 4.3 Type II Production, Revenue, Price and Growth (2011-2021)
- 4.4 Type III Production, Revenue, Price and Growth (2011-2021)

#### 5 GLOBAL PRESS MACHINE MARKET ANALYSIS BY APPLICATION

- 5.1 Global Press Machine Consumption and Market Share by Application (2011-2021)
- 5.2 Major Regions Press Machine Consumption by Application in 2015 and 2016
  - 5.2.1 North America Press Machine Consumption by Application
  - 5.2.2 Europe Press Machine Consumption by Application
  - 5.2.3 China Press Machine Consumption by Application
  - 5.2.4 Japan Press Machine Consumption by Application
  - 5.2.5 India Press Machine Consumption by Application
  - 5.2.6 Southeast Asia Press Machine Consumption by Application
- 5.3 Global Press Machine Consumption Growth Rate by Application (2011-2021)
- 5.4 Market Drivers and Opportunities
  - 5.4.1 Potential Applications
  - 5.4.2 Emerging Markets/Countries

#### **6 GLOBAL PRESS MACHINE MANUFACTURERS ANALYSIS**

#### 6.1 TRUMPF

- 6.1.1 Company Basic Information, Manufacturing Base and Competitors
- 6.1.2 Press Machine Product Type and Technology
  - 6.1.2.1 Type I
  - 6.1.2.2 Type II
  - 6.1.2.3 Type III
- 6.1.3 Machinery & Equipment Production, Revenue, Price of Press Machine (2015 and 2016)
- 6.2 Cincinnati
  - 6.2.1 Company Basic Information, Manufacturing Base and Competitors
  - 6.2.2 Press Machine Product Type and Technology
    - 6.2.2.1 Type I
    - 6.2.2.2 Type II
    - 6.2.2.3 Type III



- 6.2.3 Cincinnati Production, Revenue, Price of Press Machine (2015 and 2016)
- 6.3 Ermaksan
  - 6.3.1 Company Basic Information, Manufacturing Base and Competitors
  - 6.3.2 Press Machine Product Type and Technology
    - 6.3.2.1 Type I
    - 6.3.2.2 Type II
    - 6.3.2.3 Type III
  - 6.3.3 Ermaksan Production, Revenue, Price of Press Machine (2015 and 2016)
- 6.4 Safan Darley
  - 6.4.1 Company Basic Information, Manufacturing Base and Competitors
  - 6.4.2 Press Machine Product Type and Technology
    - 6.4.2.1 Type I
    - 6.4.2.2 Type II
  - 6.4.3 Safan Darley Production, Revenue, Price of Press Machine (2015 and 2016)
- 6.5 Durma
  - 6.5.1 Company Basic Information, Manufacturing Base and Competitors
  - 6.5.2 Press Machine Product Type and Technology
    - 6.5.2.1 Type I
    - 6.5.2.2 Type II
  - 6.5.3 Durma Production, Revenue, Price of Press Machine (2015 and 2016)
- 6.6 Mitsubishi?
  - 6.6.1 Company Basic Information, Manufacturing Base and Competitors
  - 6.6.2 Press Machine Product Type and Technology
    - 6.6.2.1 Type I
    - 6.6.2.2 Type II
  - 6.6.3 Mitsubishi? Production, Revenue, Price of Press Machine (2015 and 2016)
- 6.7 Nargesa
  - 6.7.1 Company Basic Information, Manufacturing Base and Competitors
  - 6.7.2 Press Machine Product Type and Technology
    - 6.7.2.1 Type I
    - 6.7.2.2 Type II
- 6.7.3 Nargesa Production, Revenue, Price of Press Machine (2015 and 2016)
- **6.8 WEMO** 
  - 6.8.1 Company Basic Information, Manufacturing Base and Competitors
  - 6.8.2 Press Machine Product Type and Technology
    - 6.8.2.1 Type I
    - 6.8.2.2 Type II
  - 6.8.3 WEMO Production, Revenue, Price of Press Machine (2015 and 2016)
- 6.9 SHI



- 6.9.1 Company Basic Information, Manufacturing Base and Competitors
- 6.9.2 Press Machine Product Type and Technology
  - 6.9.2.1 Type I
  - 6.9.2.2 Type II
- 6.9.3 SHI Production, Revenue, Price of Press Machine (2015 and 2016)
- 6.10 EMTC?
  - 6.10.1 Company Basic Information, Manufacturing Base and Competitors
  - 6.10.2 Press Machine Product Type and Technology
    - 6.10.2.1 Type I
    - 6.10.2.2 Type II
  - 6.10.3 EMTC? Production, Revenue, Price of Press Machine (2015 and 2016)
- 6.11 TMP
- 6.12 Amada
- 6.13 YURI ROLL MACHINE
- 6.14 HIRANO GIKEN KOGYO
- 6.15 Dener
- 6.16 Wakefield
- 6.17 ATOM
- 6.18 LVD
- 6.19 Ajax Manufacturing
- 6.20 Yeh Chiun
- 6.21 Rajshree Enterprises
- 6.22 Harsle
- 6.23 Yangli
- 6.24 Anyang Forging Press Machinery

## 7 PRESS MACHINE TECHNOLOGY AND DEVELOPMENT TREND

- 7.1 Press Machine Technology Analysis
- 7.2 Press Machine Technology Development Trend

## **8 RESEARCH FINDINGS AND CONCLUSION**



## **List Of Tables**

#### LIST OF TABLES AND FIGURES

Figure Picture of Press Machine

Figure Global Production Market Share of Press Machine by Type in 2015

Table Press Machine Product Types of by Manufacturers

Figure Product Picture of Type I

Table Type I Price List in 2015 and 2016

Figure Product Picture of Type II

Table Type II Price List in 2015 and 2016

Figure Product Picture of Type III

Table Type III Price List in 2015 and 2016

Table Press Machine Consumption Market Share by Applications in 2015 and 2016

Table Press Machine Major Clients (Buyers) List in Application

Table Press Machine Major Clients (Buyers) List in Application

Table Press Machine Major Clients (Buyers) List in Application

Figure North America Press Machine Production and Growth Rate (2011-2021)

Figure North America Press Machine Consumption and Growth Rate (2011-2021)

Figure China Press Machine Production and Growth Rate (2011-2021)

Figure China Press Machine Consumption and Growth Rate (2011-2021)

Figure Europe Press Machine Production and Growth Rate (2011-2021)

Figure Europe Press Machine Consumption and Growth Rate (2011-2021)

Figure Japan Press Machine Production and Growth Rate (2011-2021)

Figure Japan Press Machine Consumption and Growth Rate (2011-2021)

Figure India Press Machine Production and Growth Rate (2011-2021)

Figure India Press Machine Consumption and Growth Rate (2011-2021)

Figure Southeast Asia Press Machine Production and Growth Rate (2011-2021)

Figure Southeast Asia Press Machine Consumption and Growth Rate (2011-2021)

Table Global Press Machine Production and Revenue (2011-2021)

Figure Global Press Machine Production and Growth Rate (2011-2021)

Figure Global Press Machine Revenue and Growth Rate (2011-2021)

Table Global Press Machine Production of Key Manufacturers (2015 and 2016)

Table Global Press Machine Production Share by Manufacturers (2015 and 2016)

Figure 2015 Press Machine Production Share by Manufacturers

Figure 2016 Press Machine Production Share by Manufacturers

Table Global Press Machine Revenue by Manufacturers (2015 and 2016)

Table Global Press Machine Revenue Share by Manufacturers (2015 and 2016)

Table 2015 Global Press Machine Revenue Share by Manufacturers



Table 2016 Global Press Machine Revenue Share by Manufacturers

Table Global Market Press Machine Average Price of Key Manufacturers (2015 and 2016)

Table Manufacturers Press Machine Manufacturing Base Distribution and Product Type

Table Global Press Machine Production Market by Region (2011-2021)

Figure Global Press Machine Production Market by Region (2011-2021)

Figure Global Press Machine Production Market Share by Region (2011-2021)

Table Global Press Machine Revenue Market by Region (2011-2021)

Table Global Press Machine Revenue Market Share by Region (2011-2021)

Table Global Press Machine Consumption Market by Region (2011-2021)

Table Global Press Machine Consumption Market Share by Region (2011-2021)

Figure Global Press Machine Consumption Market Share by Region (2011-2021)

Table North America Press Machine Production, Revenue and Price (2011-2021)

Figure North America Press Machine Production, Revenue and Growth Rate (2011-2021)

Table Europe Press Machine Production, Revenue and Price (2011-2021)

Figure Europe Press Machine Production, Revenue and Growth Rate (2011-2021)

Table China Press Machine Production, Revenue and Price (2011-2021)

Figure China Press Machine Production, Revenue and Growth Rate (2011-2021)

Table Japan Press Machine Production, Revenue and Price (2011-2021)

Figure Japan Press Machine Production, Revenue and Growth Rate (2011-2021)

Table India Press Machine Production, Revenue and Price (2011-2021)

Figure India Press Machine Production, Revenue and Growth Rate (2011-2021)

Table Southeast Asia Press Machine Production, Revenue and Price (2011-2021)

Figure Southeast Asia Press Machine Production, Revenue and Growth Rate (2011-2021)

Table Global Press Machine Production by Type (2011-2021)

Table Global Press Machine Production Share by Type (2011-2021)

Figure Production Market Share of Press Machine by Type (2011-2021)

Figure Global Press Machine Production Growth Rate by Type (2011-2021)

Table Global Press Machine Revenue by Type (2011-2021)

Table Global Press Machine Revenue Share by Type (2011-2021)

Figure Global Press Machine Revenue Growth Rate by Type (2011-2021)

Figure Type I Production, Revenue and Growth (2011-2021)

Figure Type I Price Trend (2011-2021)

Figure Type II Production, Revenue and Growth (2011-2021)

Figure Type II Price Trend (2011-2021)

Figure Type III Production, Revenue and Growth (2011-2021)

Figure Type III Price Trend (2011-2021)



Table Global Press Machine Consumption by Application (2011-2021)

Table Global Press Machine Consumption Market Share by Application (2011-2021)

Figure Global Press Machine Consumption Market Share by Application in 2015

Figure Global Press Machine Consumption Market Share by Application in 2021

Table North America Press Machine Consumption by Application (2015 and 2016)

Table Europe Press Machine Consumption by Application (2015 and 2016)

Table China Press Machine Consumption by Application (2015 and 2016)

Table Japan Press Machine Consumption by Application (2015 and 2016)

Table India Press Machine Consumption by Application (2015 and 2016)

Table Southeast Asia Press Machine Consumption by Application (2015 and 2016)

Table Global Press Machine Consumption Growth Rate by Application (2011-2021)

Figure Global Press Machine Consumption Growth Rate by Application (2011-2021)

Table TRUMPF Basic Information List

Table Press Machine Production, Revenue, Price of TRUMPF (2015 and 2016)

Table Cincinnati Basic Information List

Table Press Machine Production, Revenue, Price of Cincinnati (2015 and 2016)

Table Ermaksan Basic Information List

Table Press Machine Production, Revenue, Price of Ermaksan (2015 and 2016)

Table Safan Darley Basic Information List

Table Press Machine Production, Revenue, Price of Safan Darley (2015 and 2016)

**Table Durma Basic Information List** 

Table Press Machine Production, Revenue, Price of Durma (2015 and 2016)

Table Mitsubishi? Basic Information List

Table Press Machine Production, Revenue, Price of Mitsubishi? (2015 and 2016)

Table Nargesa Basic Information List

Table Press Machine Production, Revenue, Price of Nargesa (2015 and 2016)

Table WEMO Basic Information List

Table Press Machine Production, Revenue, Price of WEMO (2015 and 2016)

Table SHI Basic Information List

Table Press Machine Production, Revenue, Price of SHI (2015 and 2016)

Table EMTC? Basic Information List

Table Press Machine Production, Revenue, Price of EMTC? (2015 and 2016)

Table TMP Basic Information List

Table Press Machine Production, Revenue, Price of TMP (2015 and 2016)

Table Amada Basic Information List

Table Press Machine Production, Revenue, Price of Amada (2015 and 2016)

Table YURI ROLL MACHINE Basic Information List

Table Press Machine Production, Revenue, Price of YURI ROLL MACHINE (2015 and 2016)



Table HIRANO GIKEN KOGYO Basic Information List

Table Press Machine Production, Revenue, Price of HIRANO GIKEN KOGYO (2015 and 2016)

Table Dener Basic Information List

Table Press Machine Production, Revenue, Price of Dener (2015 and 2016)

Table Wakefield Basic Information List

Table Press Machine Production, Revenue, Price of Wakefield (2015 and 2016)

**Table ATOM Basic Information List** 

Table Press Machine Production, Revenue, Price of ATOM (2015 and 2016)

Table LVD Basic Information List

Table Press Machine Production, Revenue, Price of LVD (2015 and 2016)

Table Ajax Manufacturing Basic Information List

Table Press Machine Production, Revenue, Price of Ajax Manufacturing (2015 and 2016)

Table Yeh Chiun Basic Information List

Table Press Machine Production, Revenue, Price of Yeh Chiun (2015 and 2016)

Table Rajshree Enterprises Basic Information List

Table Press Machine Production, Revenue, Price of Rajshree Enterprises (2015 and 2016)

Table Harsle Basic Information List

Table Press Machine Production, Revenue, Price of Harsle (2015 and 2016)

Table Yangli Basic Information List

Table Press Machine Production, Revenue, Price of Yangli (2015 and 2016)

Table Anyang Forging Press Machinery Basic Information List

Table Press Machine Production, Revenue, Price of Anyang Forging Press Machinery (2015 and 2016)



#### I would like to order

Product name: Global Press Machine Market Research Report 2021

Product link: <a href="https://marketpublishers.com/r/G9042F4EA08EN.html">https://marketpublishers.com/r/G9042F4EA08EN.html</a>

Price: US\$ 2,900.00 (Single User License / Electronic Delivery)

If you want to order Corporate License or Hard Copy, please, contact our Customer

Service:

info@marketpublishers.com

## **Payment**

To pay by Credit Card (Visa, MasterCard, American Express, PayPal), please, click button on product page <a href="https://marketpublishers.com/r/G9042F4EA08EN.html">https://marketpublishers.com/r/G9042F4EA08EN.html</a>

To pay by Wire Transfer, please, fill in your contact details in the form below:

First name:	
Last name:	
Email:	
Company:	
Address:	
City:	
Zip code:	
Country:	
Tel:	
Fax:	
Your message:	
	**All fields are required
	Custumer signature

Please, note that by ordering from marketpublishers.com you are agreeing to our Terms & Conditions at <a href="https://marketpublishers.com/docs/terms.html">https://marketpublishers.com/docs/terms.html</a>

To place an order via fax simply print this form, fill in the information below and fax the completed form to +44 20 7900 3970