

Global Prefilled Syringe Market Professional Survey Report 2018

https://marketpublishers.com/r/GB66FFB50D7EN.html

Date: June 2018

Pages: 115

Price: US\$ 3,500.00 (Single User License)

ID: GB66FFB50D7EN

Abstracts

This report studies the global Prefilled Syringe market status and forecast, categorizes the global Prefilled Syringe market size (value & volume) by manufacturers, type, application, and region. This report focuses on the top manufacturers in North America, Europe, Japan, China, India, Southeast Asia and other regions (Central & South America, and Middle East & Africa).

Prefilled Syringe is a single-dose packet of vaccine to which a needle has been fixed by the manufacturer.

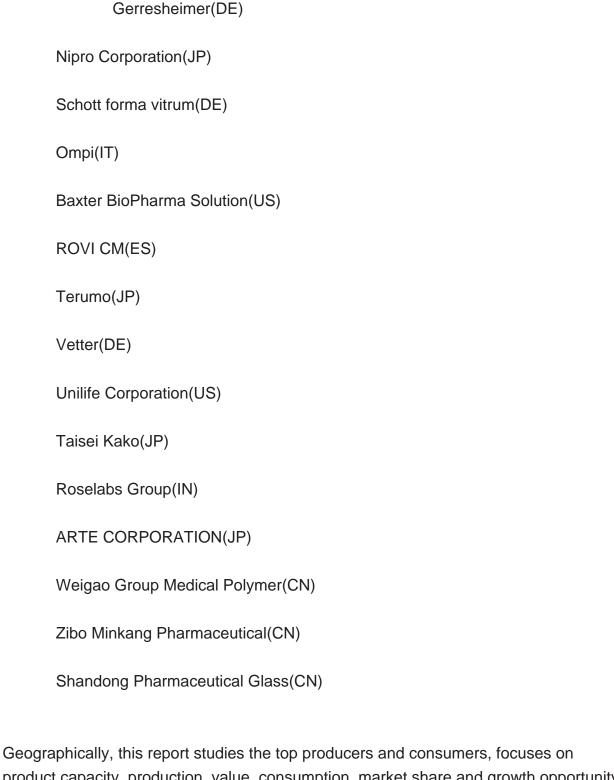
The Prefilled Syringe industry is mature and the industry concentration is high, Although there are over 30 manufacturers around the world, while leading by international giant such as BD, Gerresheimer, Nipro Corporation, Schott forma vitrum and Ompi, the production is almost dominated by several producers, especially BD, which occupies for more than 60 percent of global production share; On the other hand, almost all the highend products produced by the global leaders, and the producers mainly produce lowend products in China and India. USA and Europe have a long history and unshakable status in this industry, such as BD, leading the Prefilled Syringe industry. As to Japan, the Nipro Corporation has become a global leader through acquisition MGlas AG. In Germany, it is Gerresheimer and Schott forma vitrum that lead the industry. And in China, it is Shandong Weigao Group Medical Polymer Company leads the industry.

The global Prefilled Syringe market is valued at 5830 million US\$ in 2017 and will reach 10700 million US\$ by the end of 2025, growing at a CAGR of 9.1% during 2018-2025.

The major manufacturers covered in this report

BD(US)



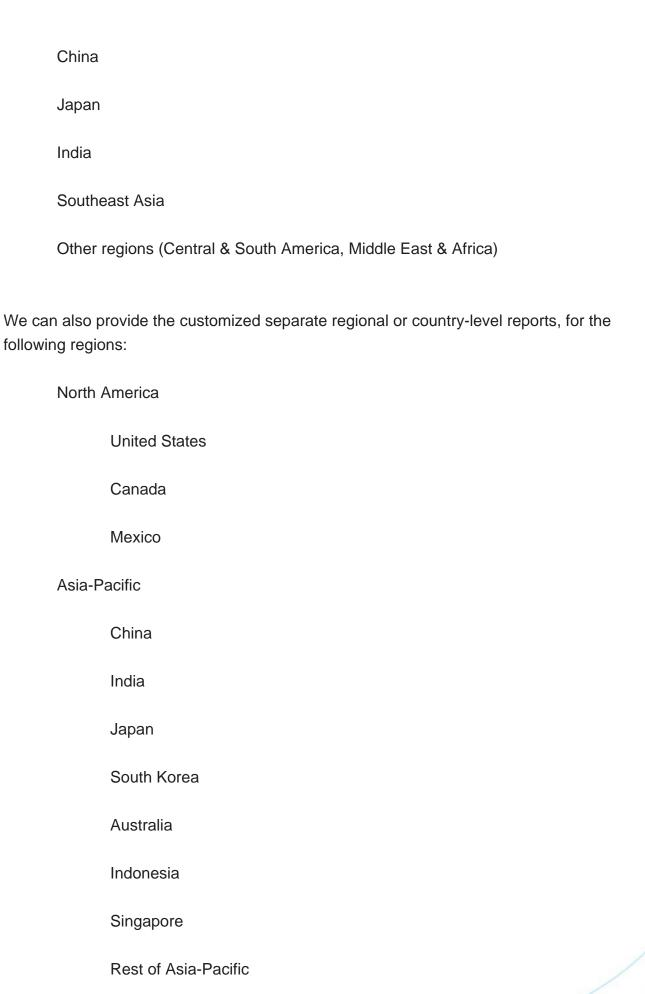


product capacity, production, value, consumption, market share and growth opportunity in these key regions, covering


North America

Europe









On the basis of product, this report displays the production, revenue, price, market share and growth rate of each type, primarily split into

Glass Prefilled Syringes



Polymer Prefilled Syringes

By	Application,	the	market	can	be	split	into
----	--------------	-----	--------	-----	----	-------	------

Autithrombotics

Vaccines

Autoimmune Diseases

Others

The study objectives of this report are:

To analyze and study the global Prefilled Syringe capacity, production, value, consumption, status (2013-2017) and forecast (2018-2025);

Focuses on the key Prefilled Syringe manufacturers, to study the capacity, production, value, market share and development plans in future.

Focuses on the global key manufacturers, to define, describe and analyze the market competition landscape, SWOT analysis.

To define, describe and forecast the market by type, application and region.

To analyze the global and key regions market potential and advantage, opportunity and challenge, restraints and risks.

To identify significant trends and factors driving or inhibiting the market growth.

To analyze the opportunities in the market for stakeholders by identifying the high growth segments.

To strategically analyze each submarket with respect to individual growth trend and their contribution to the market.

To analyze competitive developments such as expansions, agreements, new



product launches, and acquisitions in the market.

To strategically profile the key players and comprehensively analyze their growth strategies.

In this study, the years considered to estimate the market size of Prefilled Syringe are as follows:

History Year: 2013-2017

Base Year: 2017

Estimated Year: 2018

Forecast Year 2018 to 2025

For the data information by region, company, type and application, 2017 is considered as the base year. Whenever data information was unavailable for the base year, the prior year has been considered.

Key Stakeholders
Prefilled Syringe Manufacturers
Prefilled Syringe Distributors/Traders/Wholesalers
Prefilled Syringe Subcomponent Manufacturers
Industry Association
Downstream Vendors

Available Customizations

With the given market data, QYResearch offers customizations according to the company's specific needs. The following customization options are available for the report:

Regional and country-level analysis of the Prefilled Syringe market, by end-use.

Detailed analysis and profiles of additional market players.



Contents

Global Prefilled Syringe Market Professional Survey Report 2018

1 INDUSTRY OVERVIEW OF PREFILLED SYRINGE

- 1.1 Definition and Specifications of Prefilled Syringe
 - 1.1.1 Definition of Prefilled Syringe
 - 1.1.2 Specifications of Prefilled Syringe
- 1.2 Classification of Prefilled Syringe
 - 1.2.1 Glass Prefilled Syringes
 - 1.2.2 Polymer Prefilled Syringes
- 1.3 Applications of Prefilled Syringe
 - 1.3.1 Autithrombotics
 - 1.3.2 Vaccines
 - 1.3.3 Autoimmune Diseases
 - 1.3.4 Others
- 1.4 Market Segment by Regions
 - 1.4.1 North America
 - 1.4.2 Europe
 - 1.4.3 China
 - 1.4.4 Japan
 - 1.4.5 Southeast Asia
 - 1.4.6 India

2 MANUFACTURING COST STRUCTURE ANALYSIS OF PREFILLED SYRINGE

- 2.1 Raw Material and Suppliers
- 2.2 Manufacturing Cost Structure Analysis of Prefilled Syringe
- 2.3 Manufacturing Process Analysis of Prefilled Syringe
- 2.4 Industry Chain Structure of Prefilled Syringe

3 TECHNICAL DATA AND MANUFACTURING PLANTS ANALYSIS OF PREFILLED SYRINGE

- 3.1 Capacity and Commercial Production Date of Global Prefilled Syringe Major Manufacturers in 2017
- 3.2 Manufacturing Plants Distribution of Global Prefilled Syringe Major Manufacturers in 2017



- 3.3 R&D Status and Technology Source of Global Prefilled Syringe Major Manufacturers in 2017
- 3.4 Raw Materials Sources Analysis of Global Prefilled Syringe Major Manufacturers in 2017

4 GLOBAL PREFILLED SYRINGE OVERALL MARKET OVERVIEW

- 4.1 2013-2018E Overall Market Analysis
- 4.2 Capacity Analysis
- 4.2.1 2013-2018E Global Prefilled Syringe Capacity and Growth Rate Analysis
- 4.2.2 2017 Prefilled Syringe Capacity Analysis (Company Segment)
- 4.3 Sales Analysis
 - 4.3.1 2013-2018E Global Prefilled Syringe Sales and Growth Rate Analysis
- 4.3.2 2017 Prefilled Syringe Sales Analysis (Company Segment)
- 4.4 Sales Price Analysis
 - 4.4.1 2013-2018E Global Prefilled Syringe Sales Price
 - 4.4.2 2017 Prefilled Syringe Sales Price Analysis (Company Segment)

5 PREFILLED SYRINGE REGIONAL MARKET ANALYSIS

- 5.1 North America Prefilled Syringe Market Analysis
 - 5.1.1 North America Prefilled Syringe Market Overview
- 5.1.2 North America 2013-2018E Prefilled Syringe Local Supply, Import, Export, Local Consumption Analysis
 - 5.1.3 North America 2013-2018E Prefilled Syringe Sales Price Analysis
 - 5.1.4 North America 2017 Prefilled Syringe Market Share Analysis
- 5.2 Europe Prefilled Syringe Market Analysis
 - 5.2.1 Europe Prefilled Syringe Market Overview
- 5.2.2 Europe 2013-2018E Prefilled Syringe Local Supply, Import, Export, Local Consumption Analysis
 - 5.2.3 Europe 2013-2018E Prefilled Syringe Sales Price Analysis
 - 5.2.4 Europe 2017 Prefilled Syringe Market Share Analysis
- 5.3 China Prefilled Syringe Market Analysis
 - 5.3.1 China Prefilled Syringe Market Overview
- 5.3.2 China 2013-2018E Prefilled Syringe Local Supply, Import, Export, Local Consumption Analysis
 - 5.3.3 China 2013-2018E Prefilled Syringe Sales Price Analysis
 - 5.3.4 China 2017 Prefilled Syringe Market Share Analysis
- 5.4 Japan Prefilled Syringe Market Analysis



- 5.4.1 Japan Prefilled Syringe Market Overview
- 5.4.2 Japan 2013-2018E Prefilled Syringe Local Supply, Import, Export, Local Consumption Analysis
- 5.4.3 Japan 2013-2018E Prefilled Syringe Sales Price Analysis
- 5.4.4 Japan 2017 Prefilled Syringe Market Share Analysis
- 5.5 Southeast Asia Prefilled Syringe Market Analysis
 - 5.5.1 Southeast Asia Prefilled Syringe Market Overview
- 5.5.2 Southeast Asia 2013-2018E Prefilled Syringe Local Supply, Import, Export, Local Consumption Analysis
- 5.5.3 Southeast Asia 2013-2018E Prefilled Syringe Sales Price Analysis
- 5.5.4 Southeast Asia 2017 Prefilled Syringe Market Share Analysis
- 5.6 India Prefilled Syringe Market Analysis
 - 5.6.1 India Prefilled Syringe Market Overview
- 5.6.2 India 2013-2018E Prefilled Syringe Local Supply, Import, Export, Local Consumption Analysis
 - 5.6.3 India 2013-2018E Prefilled Syringe Sales Price Analysis
 - 5.6.4 India 2017 Prefilled Syringe Market Share Analysis

6 GLOBAL 2013-2018E PREFILLED SYRINGE SEGMENT MARKET ANALYSIS (BY TYPE)

- 6.1 Global 2013-2018E Prefilled Syringe Sales by Type
- 6.2 Different Types of Prefilled Syringe Product Interview Price Analysis
- 6.3 Different Types of Prefilled Syringe Product Driving Factors Analysis
 - 6.3.1 Glass Prefilled Syringes Growth Driving Factor Analysis
 - 6.3.2 Polymer Prefilled Syringes Growth Driving Factor Analysis

7 GLOBAL 2013-2018E PREFILLED SYRINGE SEGMENT MARKET ANALYSIS (BY APPLICATION)

- 7.1 Global 2013-2018E Prefilled Syringe Consumption by Application
- 7.2 Different Application of Prefilled Syringe Product Interview Price Analysis
- 7.3 Different Application of Prefilled Syringe Product Driving Factors Analysis
 - 7.3.1 Autithrombotics of Prefilled Syringe Growth Driving Factor Analysis
 - 7.3.2 Vaccines of Prefilled Syringe Growth Driving Factor Analysis
 - 7.3.3 Autoimmune Diseases of Prefilled Syringe Growth Driving Factor Analysis
- 7.3.4 Others of Prefilled Syringe Growth Driving Factor Analysis

8 MAJOR MANUFACTURERS ANALYSIS OF PREFILLED SYRINGE



- 8.1 BD(US)
 - 8.1.1 Company Profile
 - 8.1.2 Product Picture and Specifications
 - 8.1.2.1 Product A
 - 8.1.2.2 Product B
- 8.1.3 BD(US) 2017 Prefilled Syringe Sales, Ex-factory Price, Revenue, Gross Margin Analysis
 - 8.1.4 BD(US) 2017 Prefilled Syringe Business Region Distribution Analysis
- 8.2 Gerresheimer(DE)
 - 8.2.1 Company Profile
 - 8.2.2 Product Picture and Specifications
 - 8.2.2.1 Product A
 - 8.2.2.2 Product B
- 8.2.3 Gerresheimer(DE) 2017 Prefilled Syringe Sales, Ex-factory Price, Revenue,

Gross Margin Analysis

- 8.2.4 Gerresheimer(DE) 2017 Prefilled Syringe Business Region Distribution Analysis
- 8.3 Nipro Corporation(JP)
 - 8.3.1 Company Profile
 - 8.3.2 Product Picture and Specifications
 - 8.3.2.1 Product A
 - 8.3.2.2 Product B
- 8.3.3 Nipro Corporation(JP) 2017 Prefilled Syringe Sales, Ex-factory Price, Revenue, Gross Margin Analysis
- 8.3.4 Nipro Corporation(JP) 2017 Prefilled Syringe Business Region Distribution Analysis
- 8.4 Schott forma vitrum(DE)
 - 8.4.1 Company Profile
 - 8.4.2 Product Picture and Specifications
 - 8.4.2.1 Product A
 - 8.4.2.2 Product B
 - 8.4.3 Schott forma vitrum(DE) 2017 Prefilled Syringe Sales, Ex-factory Price,

Revenue, Gross Margin Analysis

- 8.4.4 Schott forma vitrum(DE) 2017 Prefilled Syringe Business Region Distribution Analysis
- 8.5 Ompi(IT)
 - 8.5.1 Company Profile
 - 8.5.2 Product Picture and Specifications
 - 8.5.2.1 Product A



- 8.5.2.2 Product B
- 8.5.3 Ompi(IT) 2017 Prefilled Syringe Sales, Ex-factory Price, Revenue, Gross Margin Analysis
- 8.5.4 Ompi(IT) 2017 Prefilled Syringe Business Region Distribution Analysis
- 8.6 Baxter BioPharma Solution(US)
 - 8.6.1 Company Profile
 - 8.6.2 Product Picture and Specifications
 - 8.6.2.1 Product A
 - 8.6.2.2 Product B
- 8.6.3 Baxter BioPharma Solution(US) 2017 Prefilled Syringe Sales, Ex-factory Price, Revenue, Gross Margin Analysis
- 8.6.4 Baxter BioPharma Solution(US) 2017 Prefilled Syringe Business Region Distribution Analysis
- 8.7 ROVI CM(ES)
 - 8.7.1 Company Profile
 - 8.7.2 Product Picture and Specifications
 - 8.7.2.1 Product A
 - 8.7.2.2 Product B
- 8.7.3 ROVI CM(ES) 2017 Prefilled Syringe Sales, Ex-factory Price, Revenue, Gross Margin Analysis
- 8.7.4 ROVI CM(ES) 2017 Prefilled Syringe Business Region Distribution Analysis
- 8.8 Terumo(JP)
 - 8.8.1 Company Profile
 - 8.8.2 Product Picture and Specifications
 - 8.8.2.1 Product A
 - 8.8.2.2 Product B
- 8.8.3 Terumo(JP) 2017 Prefilled Syringe Sales, Ex-factory Price, Revenue, Gross Margin Analysis
- 8.8.4 Terumo(JP) 2017 Prefilled Syringe Business Region Distribution Analysis
- 8.9 Vetter(DE)
 - 8.9.1 Company Profile
 - 8.9.2 Product Picture and Specifications
 - 8.9.2.1 Product A
 - 8.9.2.2 Product B
- 8.9.3 Vetter(DE) 2017 Prefilled Syringe Sales, Ex-factory Price, Revenue, Gross Margin Analysis
- 8.9.4 Vetter(DE) 2017 Prefilled Syringe Business Region Distribution Analysis
- 8.10 Unilife Corporation(US)
 - 8.10.1 Company Profile



- 8.10.2 Product Picture and Specifications
 - 8.10.2.1 Product A
 - 8.10.2.2 Product B
- 8.10.3 Unilife Corporation(US) 2017 Prefilled Syringe Sales, Ex-factory Price,

Revenue, Gross Margin Analysis

- 8.10.4 Unilife Corporation(US) 2017 Prefilled Syringe Business Region Distribution Analysis
- 8.11 Taisei Kako(JP)
- 8.12 Roselabs Group(IN)
- 8.13 ARTE CORPORATION(JP)
- 8.14 Weigao Group Medical Polymer(CN)
- 8.15 Zibo Minkang Pharmaceutical(CN)
- 8.16 Shandong Pharmaceutical Glass(CN)

9 DEVELOPMENT TREND OF ANALYSIS OF PREFILLED SYRINGE MARKET

- 9.1 Global Prefilled Syringe Market Trend Analysis
 - 9.1.1 Global 2018-2025 Prefilled Syringe Market Size (Volume and Value) Forecast
 - 9.1.2 Global 2018-2025 Prefilled Syringe Sales Price Forecast
- 9.2 Prefilled Syringe Regional Market Trend
 - 9.2.1 North America 2018-2025 Prefilled Syringe Consumption Forecast
 - 9.2.2 Europe 2018-2025 Prefilled Syringe Consumption Forecast
 - 9.2.3 China 2018-2025 Prefilled Syringe Consumption Forecast
 - 9.2.4 Japan 2018-2025 Prefilled Syringe Consumption Forecast
 - 9.2.5 Southeast Asia 2018-2025 Prefilled Syringe Consumption Forecast
 - 9.2.6 India 2018-2025 Prefilled Syringe Consumption Forecast
- 9.3 Prefilled Syringe Market Trend (Product Type)
- 9.4 Prefilled Syringe Market Trend (Application)

10 PREFILLED SYRINGE MARKETING TYPE ANALYSIS

- 10.1 Prefilled Syringe Regional Marketing Type Analysis
- 10.2 Prefilled Syringe International Trade Type Analysis
- 10.3 Traders or Distributors with Contact Information of Prefilled Syringe by Region
- 10.4 Prefilled Syringe Supply Chain Analysis

11 CONSUMERS ANALYSIS OF PREFILLED SYRINGE

11.1 Consumer 1 Analysis



- 11.2 Consumer 2 Analysis
- 11.3 Consumer 3 Analysis
- 11.4 Consumer 4 Analysis

12 CONCLUSION OF THE GLOBAL PREFILLED SYRINGE MARKET PROFESSIONAL SURVEY REPORT 2017

Methodology Analyst Introduction Data Source

The report requires updating with new data and is sent in 2-3 business days after order is placed.



List Of Tables

LIST OF TABLES AND FIGURES

Figure Picture of Prefilled Syringe

Table Product Specifications of Prefilled Syringe

Table Classification of Prefilled Syringe

Figure Global Production Market Share of Prefilled Syringe by Type in 2017

Figure Glass Prefilled Syringes Picture

Table Major Manufacturers of Glass Prefilled Syringes

Figure Polymer Prefilled Syringes Picture

Table Major Manufacturers of Polymer Prefilled Syringes

Table Applications of Prefilled Syringe

Figure Global Consumption Volume Market Share of Prefilled Syringe by Application in 2017

Figure Autithrombotics Examples

Table Major Consumers in Autithrombotics

Figure Vaccines Examples

Table Major Consumers in Vaccines

Figure Autoimmune Diseases Examples

Table Major Consumers in Autoimmune Diseases

Figure Others Examples

Table Major Consumers in Others

Figure Market Share of Prefilled Syringe by Regions

Figure North America Prefilled Syringe Market Size (Million USD) (2013-2025)

Figure Europe Prefilled Syringe Market Size (Million USD) (2013-2025)

Figure China Prefilled Syringe Market Size (Million USD) (2013-2025)

Figure Japan Prefilled Syringe Market Size (Million USD) (2013-2025)

Figure Southeast Asia Prefilled Syringe Market Size (Million USD) (2013-2025)

Figure India Prefilled Syringe Market Size (Million USD) (2013-2025)

Table Prefilled Syringe Raw Material and Suppliers

Table Manufacturing Cost Structure Analysis of Prefilled Syringe in 2017

Figure Manufacturing Process Analysis of Prefilled Syringe

Figure Industry Chain Structure of Prefilled Syringe

Table Capacity and Commercial Production Date of Global Prefilled Syringe Major

Manufacturers in 2017

Table Manufacturing Plants Distribution of Global Prefilled Syringe Major Manufacturers in 2017

Table R&D Status and Technology Source of Global Prefilled Syringe Major



Manufacturers in 2017

Table Raw Materials Sources Analysis of Global Prefilled Syringe Major Manufacturers in 2017

Table Global Capacity, Sales, Price, Cost, Sales Revenue (M USD) and Gross Margin of Prefilled Syringe 2013-2018E

Figure Global 2013-2018E Prefilled Syringe Market Size (Volume) and Growth Rate

Figure Global 2013-2018E Prefilled Syringe Market Size (Value) and Growth Rate

Table 2013-2018E Global Prefilled Syringe Capacity and Growth Rate

Table 2017 Global Prefilled Syringe Capacity (K Units) List (Company Segment)

Table 2013-2018E Global Prefilled Syringe Sales (K Units) and Growth Rate

Table 2017 Global Prefilled Syringe Sales (K Units) List (Company Segment)

Table 2013-2018E Global Prefilled Syringe Sales Price (USD/Unit)

Table 2017 Global Prefilled Syringe Sales Price (USD/Unit) List (Company Segment)

Figure North America Capacity Overview

Table North America Supply, Import, Export and Consumption (K Units) of Prefilled Syringe 2013-2018E

Figure North America 2013-2018E Prefilled Syringe Sales Price (USD/Unit)

Figure North America 2017 Prefilled Syringe Sales Market Share

Figure Europe Capacity Overview

Table Europe Supply, Import, Export and Consumption (K Units) of Prefilled Syringe 2013-2018E

Figure Europe 2013-2018E Prefilled Syringe Sales Price (USD/Unit)

Figure Europe 2017 Prefilled Syringe Sales Market Share

Figure China Capacity Overview

Table China Supply, Import, Export and Consumption (K Units) of Prefilled Syringe 2013-2018E

Figure China 2013-2018E Prefilled Syringe Sales Price (USD/Unit)

Figure China 2017 Prefilled Syringe Sales Market Share

Figure Japan Capacity Overview

Table Japan Supply, Import, Export and Consumption (K Units) of Prefilled Syringe 2013-2018E

Figure Japan 2013-2018E Prefilled Syringe Sales Price (USD/Unit)

Figure Japan 2017 Prefilled Syringe Sales Market Share

Figure Southeast Asia Capacity Overview

Table Southeast Asia Supply, Import, Export and Consumption (K Units) of Prefilled Syringe 2013-2018E

Figure Southeast Asia 2013-2018E Prefilled Syringe Sales Price (USD/Unit)

Figure Southeast Asia 2017 Prefilled Syringe Sales Market Share

Figure India Capacity Overview



Table India Supply, Import, Export and Consumption (K Units) of Prefilled Syringe 2013-2018E

Figure India 2013-2018E Prefilled Syringe Sales Price (USD/Unit)

Figure India 2017 Prefilled Syringe Sales Market Share

Table Global 2013-2018E Prefilled Syringe Sales (K Units) by Type

Table Different Types Prefilled Syringe Product Interview Price

Table Global 2013-2018E Prefilled Syringe Sales (K Units) by Application

Table Different Application Prefilled Syringe Product Interview Price

Table BD(US) Information List

Table Product Overview

Table 2017 BD(US) Prefilled Syringe Revenue (Million USD), Sales (K Units), Exfactory Price (USD/Unit)

Figure 2017 BD(US) Prefilled Syringe Business Region Distribution

Table Gerresheimer(DE) Information List

Table Product Overview

Table 2017 Gerresheimer(DE) Prefilled Syringe Revenue (Million USD), Sales (K Units),

Ex-factory Price (USD/Unit)

Figure 2017 Gerresheimer(DE) Prefilled Syringe Business Region Distribution

Table Nipro Corporation(JP) Information List

Table Product Overview

Table 2017 Nipro Corporation(JP) Prefilled Syringe Revenue (Million USD), Sales (K Units), Ex-factory Price (USD/Unit)

Figure 2017 Nipro Corporation(JP) Prefilled Syringe Business Region Distribution

Table Schott forma vitrum(DE) Information List

Table Product Overview

Table 2017 Schott forma vitrum(DE) Prefilled Syringe Revenue (Million USD), Sales (K Units), Ex-factory Price (USD/Unit)

Figure 2017 Schott forma vitrum(DE) Prefilled Syringe Business Region Distribution

Table Ompi(IT) Information List

Table Product Overview

Table 2017 Ompi(IT) Prefilled Syringe Revenue (Million USD), Sales (K Units), Exfactory Price (USD/Unit)

Figure 2017 Ompi(IT) Prefilled Syringe Business Region Distribution

Table Baxter BioPharma Solution(US) Information List

Table Product Overview

Table 2017 Baxter BioPharma Solution(US) Prefilled Syringe Revenue (Million USD),

Sales (K Units), Ex-factory Price (USD/Unit)

Figure 2017 Baxter BioPharma Solution(US) Prefilled Syringe Business Region Distribution



Table ROVI CM(ES) Information List

Table Product Overview

Table 2017 ROVI CM(ES) Prefilled Syringe Revenue (Million USD), Sales (K Units), Exfactory Price (USD/Unit)

Figure 2017 ROVI CM(ES) Prefilled Syringe Business Region Distribution

Table Terumo(JP) Information List

Table Product Overview

Table 2017 Terumo(JP) Prefilled Syringe Revenue (Million USD), Sales (K Units), Exfactory Price (USD/Unit)

Figure 2017 Terumo(JP) Prefilled Syringe Business Region Distribution

Table Vetter(DE) Information List

Table Product Overview

Table 2017 Vetter(DE) Prefilled Syringe Revenue (Million USD), Sales (K Units), Exfactory Price (USD/Unit)

Figure 2017 Vetter(DE) Prefilled Syringe Business Region Distribution

Table Unilife Corporation(US) Information List

Table Product Overview

Table 2017 Unilife Corporation(US) Prefilled Syringe Revenue (Million USD), Sales (K Units), Ex-factory Price (USD/Unit)

Figure 2017 Unilife Corporation(US) Prefilled Syringe Business Region Distribution

Table Taisei Kako(JP) Information List

Table Roselabs Group(IN) Information List

Table ARTE CORPORATION(JP) Information List

Table Weigao Group Medical Polymer(CN) Information List

Table Zibo Minkang Pharmaceutical(CN) Information List

Table Shandong Pharmaceutical Glass(CN) Information List

Figure Global 2018-2025 Prefilled Syringe Market Size (K Units) and Growth Rate Forecast

Figure Global 2018-2025 Prefilled Syringe Market Size (Million USD) and Growth Rate Forecast

Figure Global 2018-2025 Prefilled Syringe Sales Price (USD/Unit) Forecast

Figure North America 2018-2025 Prefilled Syringe Consumption Volume (K Units) and Growth Rate Forecast

Figure China 2018-2025 Prefilled Syringe Consumption Volume (K Units) and Growth Rate Forecast

Figure Europe 2018-2025 Prefilled Syringe Consumption Volume (K Units) and Growth Rate Forecast

Figure Southeast Asia 2018-2025 Prefilled Syringe Consumption Volume (K Units) and Growth Rate Forecast



Figure Japan 2018-2025 Prefilled Syringe Consumption Volume (K Units) and Growth Rate Forecast

Figure India 2018-2025 Prefilled Syringe Consumption Volume (K Units) and Growth Rate Forecast

Table Global Sales Volume (K Units) of Prefilled Syringe by Type 2018-2025
Table Global Consumption Volume (K Units) of Prefilled Syringe by Application 2018-2025

Table Traders or Distributors with Contact Information of Prefilled Syringe by Region



I would like to order

Product name: Global Prefilled Syringe Market Professional Survey Report 2018

Product link: https://marketpublishers.com/r/GB66FFB50D7EN.html

Price: US\$ 3,500.00 (Single User License / Electronic Delivery)

If you want to order Corporate License or Hard Copy, please, contact our Customer

Service:

info@marketpublishers.com

Payment

First name: Last name:

To pay by Credit Card (Visa, MasterCard, American Express, PayPal), please, click button on product page https://marketpublishers.com/r/GB66FFB50D7EN.html

To pay by Wire Transfer, please, fill in your contact details in the form below:

Email:	
Company:	
Address:	
City:	
Zip code:	
Country:	
Tel:	
Fax:	
Your message:	
	**All fields are required
	Custumer signature

To place an order via fax simply print this form, fill in the information below and fax the completed form to +44 20 7900 3970

& Conditions at https://marketpublishers.com/docs/terms.html

Please, note that by ordering from marketpublishers.com you are agreeing to our Terms