

# Global Portable Ultrasonic Flowmeter Market Professional Survey Report 2018

https://marketpublishers.com/r/GC1861A5B4AEN.html

Date: June 2018

Pages: 127

Price: US\$ 3,500.00 (Single User License)

ID: GC1861A5B4AEN

### **Abstracts**

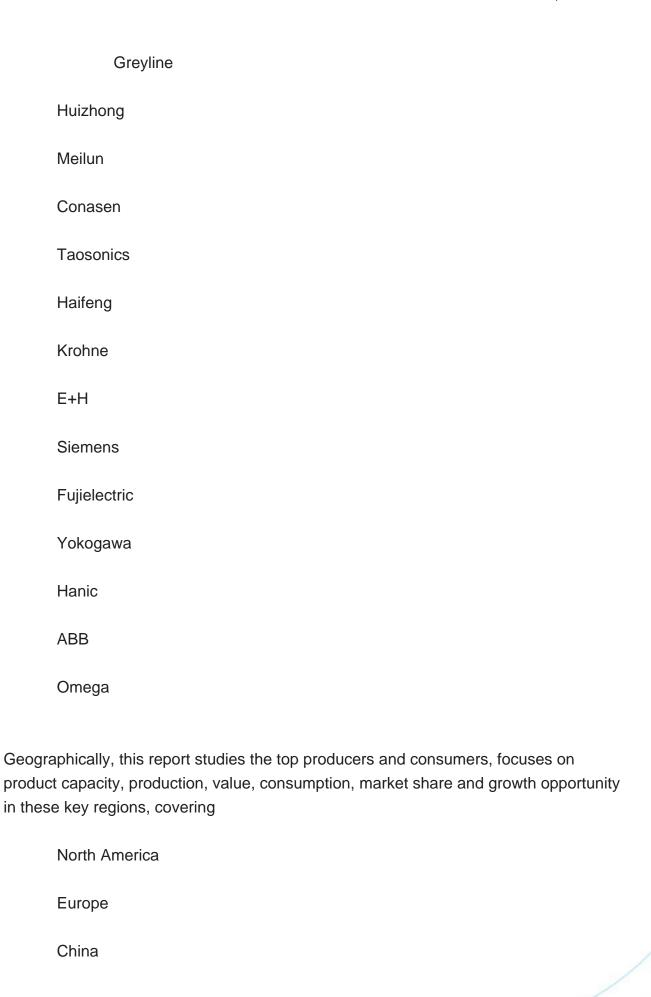
This report studies the global Portable Ultrasonic Flowmeter market status and forecast, categorizes the global Portable Ultrasonic Flowmeter market size (value & volume) by manufacturers, type, application, and region. This report focuses on the top manufacturers in North America, Europe, Japan, China, India, Southeast Asia and other regions (Central & South America, and Middle East & Africa).

The global Portable Ultrasonic Flowmeter market is valued at xx million US\$ in 2017 and is expected to reach xx million US\$ by the end of 2025, growing at a CAGR of xx.x % between 2018 and 2025.

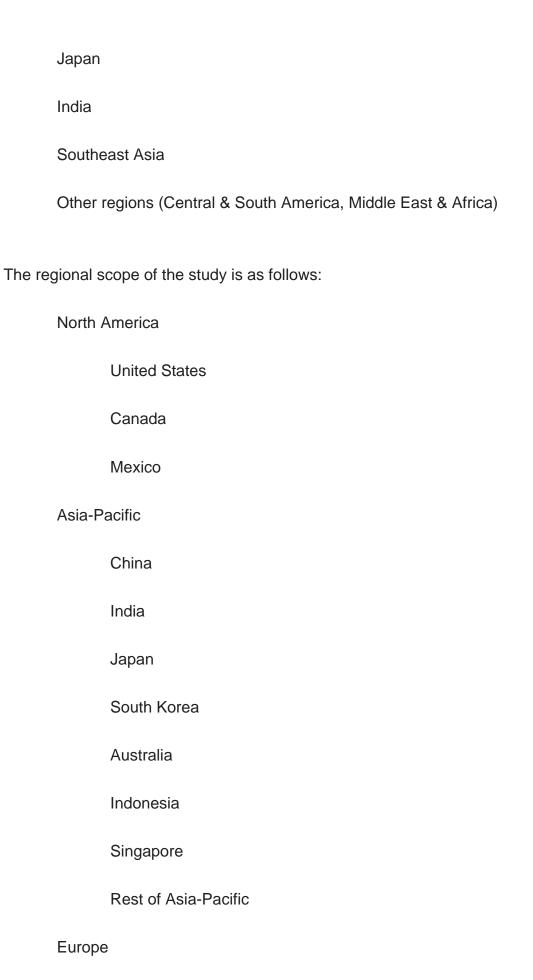
The major manufacturers covered in this report

| GE                  |
|---------------------|
| Texas Instrument    |
| Analog Device       |
| ST Microelectronics |
| Emerson             |
| Honevwell           |
| Flexim              |

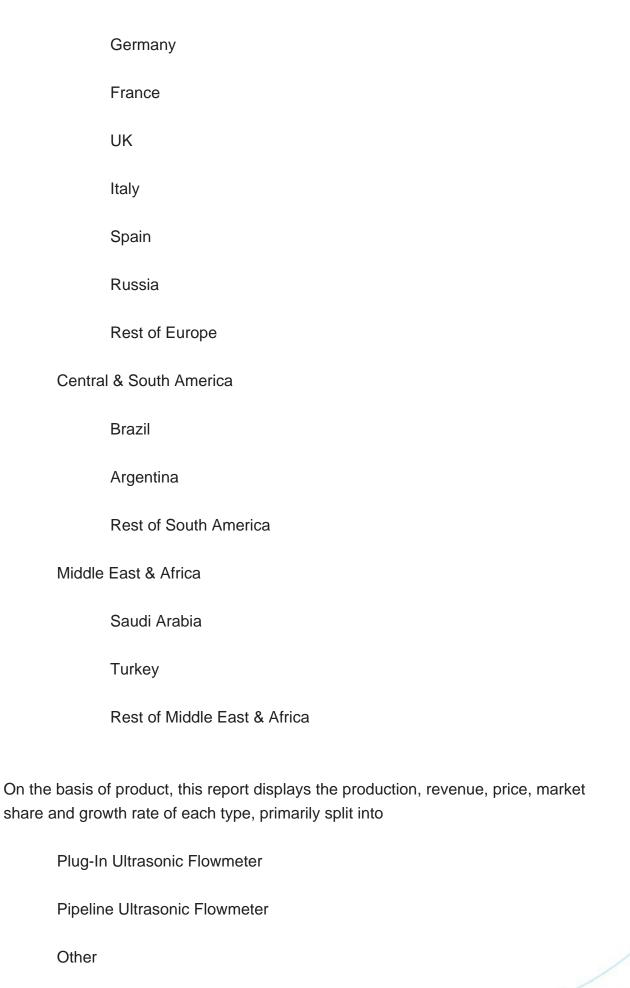














| By Application, the market can be split into |  |
|--|--|
| Oil and Gas                                  |  |
| Chemical industry                            |  |
| Metallurgy                                   |  |
| Electricity                                  |  |

The study objectives of this report are:

Others

To analyze and study the global Portable Ultrasonic Flowmeter capacity, production, value, consumption, status (2013-2017) and forecast (2018-2025);

Focuses on the key Portable Ultrasonic Flowmeter manufacturers, to study the capacity, production, value, market share and development plans in future.

Focuses on the global key manufacturers, to define, describe and analyze the market competition landscape, SWOT analysis.

To define, describe and forecast the market by type, application and region.

To analyze the global and key regions market potential and advantage, opportunity and challenge, restraints and risks.

To identify significant trends and factors driving or inhibiting the market growth.

To analyze the opportunities in the market for stakeholders by identifying the high growth segments.

To strategically analyze each submarket with respect to individual growth trend and their contribution to the market.



To analyze competitive developments such as expansions, agreements, new product launches, and acquisitions in the market.

To strategically profile the key players and comprehensively analyze their growth strategies.

In this study, the years considered to estimate the market size of Portable Ultrasonic Flowmeter are as follows:

History Year: 2013-2017

Base Year: 2017

Estimated Year: 2018

Forecast Year 2018 to 2025

For the data information by region, company, type and application, 2017 is considered as the base year. Whenever data information was unavailable for the base year, the prior year has been considered.

Key Stakeholders

Portable Ultrasonic Flowmeter Manufacturers

Portable Ultrasonic Flowmeter Distributors/Traders/Wholesalers

Portable Ultrasonic Flowmeter Subcomponent Manufacturers

**Industry Association** 

**Downstream Vendors** 

**Available Customizations** 

With the given market data, QYResearch offers customizations according to the company's specific needs. The following customization options are available for the report:

Regional and country-level analysis of the Portable Ultrasonic Flowmeter market, by end-use.

Detailed analysis and profiles of additional market players.



### **Contents**

Global Portable Ultrasonic Flowmeter Market Professional Survey Report 2018

#### 1 INDUSTRY OVERVIEW OF PORTABLE ULTRASONIC FLOWMETER

- 1.1 Definition and Specifications of Portable Ultrasonic Flowmeter
  - 1.1.1 Definition of Portable Ultrasonic Flowmeter
  - 1.1.2 Specifications of Portable Ultrasonic Flowmeter
- 1.2 Classification of Portable Ultrasonic Flowmeter
  - 1.2.1 Plug-In Ultrasonic Flowmeter
  - 1.2.2 Pipeline Ultrasonic Flowmeter
  - 1.2.3 Other
- 1.3 Applications of Portable Ultrasonic Flowmeter
  - 1.3.1 Oil and Gas
- 1.3.2 Chemical industry
- 1.3.3 Metallurgy
- 1.3.4 Electricity
- 1.3.5 Others
- 1.4 Market Segment by Regions
  - 1.4.1 North America
  - 1.4.2 Europe
  - 1.4.3 China
  - 1.4.4 Japan
  - 1.4.5 Southeast Asia
  - 1.4.6 India

### 2 MANUFACTURING COST STRUCTURE ANALYSIS OF PORTABLE ULTRASONIC FLOWMETER

- 2.1 Raw Material and Suppliers
- 2.2 Manufacturing Cost Structure Analysis of Portable Ultrasonic Flowmeter
- 2.3 Manufacturing Process Analysis of Portable Ultrasonic Flowmeter
- 2.4 Industry Chain Structure of Portable Ultrasonic Flowmeter

### 3 TECHNICAL DATA AND MANUFACTURING PLANTS ANALYSIS OF PORTABLE ULTRASONIC FLOWMETER

3.1 Capacity and Commercial Production Date of Global Portable Ultrasonic Flowmeter



### Major Manufacturers in 2017

- 3.2 Manufacturing Plants Distribution of Global Portable Ultrasonic Flowmeter Major Manufacturers in 2017
- 3.3 R&D Status and Technology Source of Global Portable Ultrasonic Flowmeter Major Manufacturers in 2017
- 3.4 Raw Materials Sources Analysis of Global Portable Ultrasonic Flowmeter Major Manufacturers in 2017

### 4 GLOBAL PORTABLE ULTRASONIC FLOWMETER OVERALL MARKET OVERVIEW

- 4.1 2013-2018E Overall Market Analysis
- 4.2 Capacity Analysis
- 4.2.1 2013-2018E Global Portable Ultrasonic Flowmeter Capacity and Growth Rate Analysis
- 4.2.2 2017 Portable Ultrasonic Flowmeter Capacity Analysis (Company Segment)
- 4.3 Sales Analysis
- 4.3.1 2013-2018E Global Portable Ultrasonic Flowmeter Sales and Growth Rate Analysis
  - 4.3.2 2017 Portable Ultrasonic Flowmeter Sales Analysis (Company Segment)
- 4.4 Sales Price Analysis
  - 4.4.1 2013-2018E Global Portable Ultrasonic Flowmeter Sales Price
  - 4.4.2 2017 Portable Ultrasonic Flowmeter Sales Price Analysis (Company Segment)

#### 5 PORTABLE ULTRASONIC FLOWMETER REGIONAL MARKET ANALYSIS

- 5.1 North America Portable Ultrasonic Flowmeter Market Analysis
  - 5.1.1 North America Portable Ultrasonic Flowmeter Market Overview
- 5.1.2 North America 2013-2018E Portable Ultrasonic Flowmeter Local Supply, Import, Export, Local Consumption Analysis
- 5.1.3 North America 2013-2018E Portable Ultrasonic Flowmeter Sales Price Analysis
- 5.1.4 North America 2017 Portable Ultrasonic Flowmeter Market Share Analysis
- 5.2 Europe Portable Ultrasonic Flowmeter Market Analysis
  - 5.2.1 Europe Portable Ultrasonic Flowmeter Market Overview
- 5.2.2 Europe 2013-2018E Portable Ultrasonic Flowmeter Local Supply, Import, Export, Local Consumption Analysis
  - 5.2.3 Europe 2013-2018E Portable Ultrasonic Flowmeter Sales Price Analysis
- 5.2.4 Europe 2017 Portable Ultrasonic Flowmeter Market Share Analysis
- 5.3 China Portable Ultrasonic Flowmeter Market Analysis



- 5.3.1 China Portable Ultrasonic Flowmeter Market Overview
- 5.3.2 China 2013-2018E Portable Ultrasonic Flowmeter Local Supply, Import, Export, Local Consumption Analysis
  - 5.3.3 China 2013-2018E Portable Ultrasonic Flowmeter Sales Price Analysis
- 5.3.4 China 2017 Portable Ultrasonic Flowmeter Market Share Analysis
- 5.4 Japan Portable Ultrasonic Flowmeter Market Analysis
  - 5.4.1 Japan Portable Ultrasonic Flowmeter Market Overview
- 5.4.2 Japan 2013-2018E Portable Ultrasonic Flowmeter Local Supply, Import, Export, Local Consumption Analysis
  - 5.4.3 Japan 2013-2018E Portable Ultrasonic Flowmeter Sales Price Analysis
  - 5.4.4 Japan 2017 Portable Ultrasonic Flowmeter Market Share Analysis
- 5.5 Southeast Asia Portable Ultrasonic Flowmeter Market Analysis
  - 5.5.1 Southeast Asia Portable Ultrasonic Flowmeter Market Overview
- 5.5.2 Southeast Asia 2013-2018E Portable Ultrasonic Flowmeter Local Supply, Import, Export, Local Consumption Analysis
  - 5.5.3 Southeast Asia 2013-2018E Portable Ultrasonic Flowmeter Sales Price Analysis
- 5.5.4 Southeast Asia 2017 Portable Ultrasonic Flowmeter Market Share Analysis
- 5.6 India Portable Ultrasonic Flowmeter Market Analysis
  - 5.6.1 India Portable Ultrasonic Flowmeter Market Overview
- 5.6.2 India 2013-2018E Portable Ultrasonic Flowmeter Local Supply, Import, Export, Local Consumption Analysis
  - 5.6.3 India 2013-2018E Portable Ultrasonic Flowmeter Sales Price Analysis
  - 5.6.4 India 2017 Portable Ultrasonic Flowmeter Market Share Analysis

### 6 GLOBAL 2013-2018E PORTABLE ULTRASONIC FLOWMETER SEGMENT MARKET ANALYSIS (BY TYPE)

- 6.1 Global 2013-2018E Portable Ultrasonic Flowmeter Sales by Type
- 6.2 Different Types of Portable Ultrasonic Flowmeter Product Interview Price Analysis
- 6.3 Different Types of Portable Ultrasonic Flowmeter Product Driving Factors Analysis
- 6.3.1 Plug-In Ultrasonic Flowmeter of Portable Ultrasonic Flowmeter Growth Driving Factor Analysis
- 6.3.2 Pipeline Ultrasonic Flowmeter of Portable Ultrasonic Flowmeter Growth Driving Factor Analysis
  - 6.3.3 Other of Portable Ultrasonic Flowmeter Growth Driving Factor Analysis

## 7 GLOBAL 2013-2018E PORTABLE ULTRASONIC FLOWMETER SEGMENT MARKET ANALYSIS (BY APPLICATION)



- 7.1 Global 2013-2018E Portable Ultrasonic Flowmeter Consumption by Application
- 7.2 Different Application of Portable Ultrasonic Flowmeter Product Interview Price Analysis
- 7.3 Different Application of Portable Ultrasonic Flowmeter Product Driving Factors Analysis
  - 7.3.1 Oil and Gas of Portable Ultrasonic Flowmeter Growth Driving Factor Analysis
- 7.3.2 Chemical industry of Portable Ultrasonic Flowmeter Growth Driving Factor Analysis
  - 7.3.3 Metallurgy of Portable Ultrasonic Flowmeter Growth Driving Factor Analysis
  - 7.3.4 Electricity of Portable Ultrasonic Flowmeter Growth Driving Factor Analysis
  - 7.3.5 Others of Portable Ultrasonic Flowmeter Growth Driving Factor Analysis

### 8 MAJOR MANUFACTURERS ANALYSIS OF PORTABLE ULTRASONIC FLOWMETER

- 8.1 GE
  - 8.1.1 Company Profile
  - 8.1.2 Product Picture and Specifications
    - 8.1.2.1 Product A
    - 8.1.2.2 Product B
- 8.1.3 GE 2017 Portable Ultrasonic Flowmeter Sales, Ex-factory Price, Revenue, Gross Margin Analysis
  - 8.1.4 GE 2017 Portable Ultrasonic Flowmeter Business Region Distribution Analysis
- 8.2 Texas Instrument
  - 8.2.1 Company Profile
  - 8.2.2 Product Picture and Specifications
    - 8.2.2.1 Product A
    - 8.2.2.2 Product B
- 8.2.3 Texas Instrument 2017 Portable Ultrasonic Flowmeter Sales, Ex-factory Price, Revenue, Gross Margin Analysis
- 8.2.4 Texas Instrument 2017 Portable Ultrasonic Flowmeter Business Region Distribution Analysis
- 8.3 Analog Device
  - 8.3.1 Company Profile
  - 8.3.2 Product Picture and Specifications
    - 8.3.2.1 Product A
    - 8.3.2.2 Product B
- 8.3.3 Analog Device 2017 Portable Ultrasonic Flowmeter Sales, Ex-factory Price, Revenue, Gross Margin Analysis



- 8.3.4 Analog Device 2017 Portable Ultrasonic Flowmeter Business Region Distribution Analysis
- 8.4 ST Microelectronics
  - 8.4.1 Company Profile
  - 8.4.2 Product Picture and Specifications
    - 8.4.2.1 Product A
    - 8.4.2.2 Product B
- 8.4.3 ST Microelectronics 2017 Portable Ultrasonic Flowmeter Sales, Ex-factory Price, Revenue, Gross Margin Analysis
- 8.4.4 ST Microelectronics 2017 Portable Ultrasonic Flowmeter Business Region Distribution Analysis
- 8.5 Emerson
  - 8.5.1 Company Profile
  - 8.5.2 Product Picture and Specifications
    - 8.5.2.1 Product A
    - 8.5.2.2 Product B
- 8.5.3 Emerson 2017 Portable Ultrasonic Flowmeter Sales, Ex-factory Price, Revenue, Gross Margin Analysis
- 8.5.4 Emerson 2017 Portable Ultrasonic Flowmeter Business Region Distribution Analysis
- 8.6 Honevwell
  - 8.6.1 Company Profile
  - 8.6.2 Product Picture and Specifications
    - 8.6.2.1 Product A
    - 8.6.2.2 Product B
- 8.6.3 Honevwell 2017 Portable Ultrasonic Flowmeter Sales, Ex-factory Price, Revenue, Gross Margin Analysis
- 8.6.4 Honevwell 2017 Portable Ultrasonic Flowmeter Business Region Distribution Analysis
- 8.7 Flexim
  - 8.7.1 Company Profile
  - 8.7.2 Product Picture and Specifications
    - 8.7.2.1 Product A
    - 8.7.2.2 Product B
- 8.7.3 Flexim 2017 Portable Ultrasonic Flowmeter Sales, Ex-factory Price, Revenue, Gross Margin Analysis
- 8.7.4 Flexim 2017 Portable Ultrasonic Flowmeter Business Region Distribution Analysis
- 8.8 Greyline



- 8.8.1 Company Profile
- 8.8.2 Product Picture and Specifications
  - 8.8.2.1 Product A
  - 8.8.2.2 Product B
- 8.8.3 Greyline 2017 Portable Ultrasonic Flowmeter Sales, Ex-factory Price, Revenue, Gross Margin Analysis
- 8.8.4 Greyline 2017 Portable Ultrasonic Flowmeter Business Region Distribution Analysis
- 8.9 Huizhong
  - 8.9.1 Company Profile
  - 8.9.2 Product Picture and Specifications
    - 8.9.2.1 Product A
    - 8.9.2.2 Product B
- 8.9.3 Huizhong 2017 Portable Ultrasonic Flowmeter Sales, Ex-factory Price, Revenue, Gross Margin Analysis
- 8.9.4 Huizhong 2017 Portable Ultrasonic Flowmeter Business Region Distribution Analysis
- 8.10 Meilun
  - 8.10.1 Company Profile
  - 8.10.2 Product Picture and Specifications
    - 8.10.2.1 Product A
    - 8.10.2.2 Product B
- 8.10.3 Meilun 2017 Portable Ultrasonic Flowmeter Sales, Ex-factory Price, Revenue, Gross Margin Analysis
- 8.10.4 Meilun 2017 Portable Ultrasonic Flowmeter Business Region Distribution Analysis
- 8.11 Conasen
- 8.12 Taosonics
- 8.13 Haifeng
- 8.14 Krohne
- 8.15 E+H
- 8.16 Siemens
- 8.17 Fujielectric
- 8.18 Yokogawa
- 8.19 Hanic
- 8.20 ABB
- 8.21 Omega

#### 9 DEVELOPMENT TREND OF ANALYSIS OF PORTABLE ULTRASONIC



#### FLOWMETER MARKET

- 9.1 Global Portable Ultrasonic Flowmeter Market Trend Analysis
- 9.1.1 Global 2018-2025 Portable Ultrasonic Flowmeter Market Size (Volume and Value) Forecast
- 9.1.2 Global 2018-2025 Portable Ultrasonic Flowmeter Sales Price Forecast
- 9.2 Portable Ultrasonic Flowmeter Regional Market Trend
  - 9.2.1 North America 2018-2025 Portable Ultrasonic Flowmeter Consumption Forecast
  - 9.2.2 Europe 2018-2025 Portable Ultrasonic Flowmeter Consumption Forecast
  - 9.2.3 China 2018-2025 Portable Ultrasonic Flowmeter Consumption Forecast
  - 9.2.4 Japan 2018-2025 Portable Ultrasonic Flowmeter Consumption Forecast
  - 9.2.5 Southeast Asia 2018-2025 Portable Ultrasonic Flowmeter Consumption Forecast
- 9.2.6 India 2018-2025 Portable Ultrasonic Flowmeter Consumption Forecast
- 9.3 Portable Ultrasonic Flowmeter Market Trend (Product Type)
- 9.4 Portable Ultrasonic Flowmeter Market Trend (Application)

#### 10 PORTABLE ULTRASONIC FLOWMETER MARKETING TYPE ANALYSIS

- 10.1 Portable Ultrasonic Flowmeter Regional Marketing Type Analysis
- 10.2 Portable Ultrasonic Flowmeter International Trade Type Analysis
- 10.3 Traders or Distributors with Contact Information of Portable Ultrasonic Flowmeter by Region
- 10.4 Portable Ultrasonic Flowmeter Supply Chain Analysis

#### 11 CONSUMERS ANALYSIS OF PORTABLE ULTRASONIC FLOWMETER

- 11.1 Consumer 1 Analysis
- 11.2 Consumer 2 Analysis
- 11.3 Consumer 3 Analysis
- 11.4 Consumer 4 Analysis

### 12 CONCLUSION OF THE GLOBAL PORTABLE ULTRASONIC FLOWMETER MARKET PROFESSIONAL SURVEY REPORT 2017

Methodology Analyst Introduction Data Source

The report requires updating with new data and is sent in 2-3 business days after order is placed.



### **List Of Tables**

#### LIST OF TABLES AND FIGURES

Figure Picture of Portable Ultrasonic Flowmeter

Table Product Specifications of Portable Ultrasonic Flowmeter

Table Classification of Portable Ultrasonic Flowmeter

Figure Global Production Market Share of Portable Ultrasonic Flowmeter by Type in 2017

Figure Plug-In Ultrasonic Flowmeter Picture

Table Major Manufacturers of Plug-In Ultrasonic Flowmeter

Figure Pipeline Ultrasonic Flowmeter Picture

Table Major Manufacturers of Pipeline Ultrasonic Flowmeter

Figure Other Picture

Table Major Manufacturers of Other

Table Applications of Portable Ultrasonic Flowmeter

Figure Global Consumption Volume Market Share of Portable Ultrasonic Flowmeter by

Application in 2017

Figure Oil and Gas Examples

Table Major Consumers in Oil and Gas

Figure Chemical industry Examples

Table Major Consumers in Chemical industry

Figure Metallurgy Examples

Table Major Consumers in Metallurgy

Figure Electricity Examples

Table Major Consumers in Electricity

Figure Others Examples

**Table Major Consumers in Others** 

Figure Market Share of Portable Ultrasonic Flowmeter by Regions

Figure North America Portable Ultrasonic Flowmeter Market Size (Million USD) (2013-2025)

Figure Europe Portable Ultrasonic Flowmeter Market Size (Million USD) (2013-2025)

Figure China Portable Ultrasonic Flowmeter Market Size (Million USD) (2013-2025)

Figure Japan Portable Ultrasonic Flowmeter Market Size (Million USD) (2013-2025)

Figure Southeast Asia Portable Ultrasonic Flowmeter Market Size (Million USD) (2013-2025)

Figure India Portable Ultrasonic Flowmeter Market Size (Million USD) (2013-2025)

Table Portable Ultrasonic Flowmeter Raw Material and Suppliers

Table Manufacturing Cost Structure Analysis of Portable Ultrasonic Flowmeter in 2017



Figure Manufacturing Process Analysis of Portable Ultrasonic Flowmeter

Figure Industry Chain Structure of Portable Ultrasonic Flowmeter

Table Capacity and Commercial Production Date of Global Portable Ultrasonic

Flowmeter Major Manufacturers in 2017

Table Manufacturing Plants Distribution of Global Portable Ultrasonic Flowmeter Major Manufacturers in 2017

Table R&D Status and Technology Source of Global Portable Ultrasonic Flowmeter Major Manufacturers in 2017

Table Raw Materials Sources Analysis of Global Portable Ultrasonic Flowmeter Major Manufacturers in 2017

Table Global Capacity, Sales, Price, Cost, Sales Revenue (M USD) and Gross Margin of Portable Ultrasonic Flowmeter 2013-2018E

Figure Global 2013-2018E Portable Ultrasonic Flowmeter Market Size (Volume) and Growth Rate

Figure Global 2013-2018E Portable Ultrasonic Flowmeter Market Size (Value) and Growth Rate

Table 2013-2018E Global Portable Ultrasonic Flowmeter Capacity and Growth Rate Table 2017 Global Portable Ultrasonic Flowmeter Capacity (K Units) List (Company Segment)

Table 2013-2018E Global Portable Ultrasonic Flowmeter Sales (K Units) and Growth Rate

Table 2017 Global Portable Ultrasonic Flowmeter Sales (K Units) List (Company Segment)

Table 2013-2018E Global Portable Ultrasonic Flowmeter Sales Price (USD/Unit)

Table 2017 Global Portable Ultrasonic Flowmeter Sales Price (USD/Unit) List (Company Segment)

Figure North America Capacity Overview

Table North America Supply, Import, Export and Consumption (K Units) of Portable Ultrasonic Flowmeter 2013-2018E

Figure North America 2013-2018E Portable Ultrasonic Flowmeter Sales Price (USD/Unit)

Figure North America 2017 Portable Ultrasonic Flowmeter Sales Market Share Figure Europe Capacity Overview

Table Europe Supply, Import, Export and Consumption (K Units) of Portable Ultrasonic Flowmeter 2013-2018E

Figure Europe 2013-2018E Portable Ultrasonic Flowmeter Sales Price (USD/Unit)

Figure Europe 2017 Portable Ultrasonic Flowmeter Sales Market Share

Figure China Capacity Overview

Table China Supply, Import, Export and Consumption (K Units) of Portable Ultrasonic



Flowmeter 2013-2018E

Figure China 2013-2018E Portable Ultrasonic Flowmeter Sales Price (USD/Unit)

Figure China 2017 Portable Ultrasonic Flowmeter Sales Market Share

Figure Japan Capacity Overview

Table Japan Supply, Import, Export and Consumption (K Units) of Portable Ultrasonic Flowmeter 2013-2018E

Figure Japan 2013-2018E Portable Ultrasonic Flowmeter Sales Price (USD/Unit)

Figure Japan 2017 Portable Ultrasonic Flowmeter Sales Market Share

Figure Southeast Asia Capacity Overview

Table Southeast Asia Supply, Import, Export and Consumption (K Units) of Portable Ultrasonic Flowmeter 2013-2018E

Figure Southeast Asia 2013-2018E Portable Ultrasonic Flowmeter Sales Price (USD/Unit)

Figure Southeast Asia 2017 Portable Ultrasonic Flowmeter Sales Market Share Figure India Capacity Overview

Table India Supply, Import, Export and Consumption (K Units) of Portable Ultrasonic Flowmeter 2013-2018E

Figure India 2013-2018E Portable Ultrasonic Flowmeter Sales Price (USD/Unit)

Figure India 2017 Portable Ultrasonic Flowmeter Sales Market Share

Table Global 2013-2018E Portable Ultrasonic Flowmeter Sales (K Units) by Type

Table Different Types Portable Ultrasonic Flowmeter Product Interview Price

Table Global 2013-2018E Portable Ultrasonic Flowmeter Sales (K Units) by Application

Table Different Application Portable Ultrasonic Flowmeter Product Interview Price

Table GE Information List

Table Product A Overview

**Table Product B Overview** 

Table 2017 GE Portable Ultrasonic Flowmeter Revenue (Million USD), Sales (K Units),

Ex-factory Price (USD/Unit)

Figure 2017 GE Portable Ultrasonic Flowmeter Business Region Distribution

Table Texas Instrument Information List

**Table Product A Overview** 

Table Product B Overview

Table 2017 Texas Instrument Portable Ultrasonic Flowmeter Revenue (Million USD),

Sales (K Units), Ex-factory Price (USD/Unit)

Figure 2017 Texas Instrument Portable Ultrasonic Flowmeter Business Region

Distribution

**Table Analog Device Information List** 

**Table Product A Overview** 

Table Product B Overview



Table 2015 Analog Device Portable Ultrasonic Flowmeter Revenue (Million USD), Sales (K Units), Ex-factory Price (USD/Unit)

Figure 2017 Analog Device Portable Ultrasonic Flowmeter Business Region Distribution

Table ST Microelectronics Information List

**Table Product A Overview** 

Table Product B Overview

Table 2017 ST Microelectronics Portable Ultrasonic Flowmeter Revenue (Million USD),

Sales (K Units), Ex-factory Price (USD/Unit)

Figure 2017 ST Microelectronics Portable Ultrasonic Flowmeter Business Region

Distribution

Table Emerson Information List

**Table Product A Overview** 

Table Product B Overview

Table 2017 Emerson Portable Ultrasonic Flowmeter Revenue (Million USD), Sales (K

Units), Ex-factory Price (USD/Unit)

Figure 2017 Emerson Portable Ultrasonic Flowmeter Business Region Distribution

**Table Honeywell Information List** 

**Table Product A Overview** 

**Table Product B Overview** 

Table 2017 Honevwell Portable Ultrasonic Flowmeter Revenue (Million USD), Sales (K

Units), Ex-factory Price (USD/Unit)

Figure 2017 Honevwell Portable Ultrasonic Flowmeter Business Region Distribution

Table Flexim Information List

**Table Product A Overview** 

**Table Product B Overview** 

Table 2017 Flexim Portable Ultrasonic Flowmeter Revenue (Million USD), Sales (K

Units), Ex-factory Price (USD/Unit)

Figure 2017 Flexim Portable Ultrasonic Flowmeter Business Region Distribution

**Table Greyline Information List** 

**Table Product A Overview** 

**Table Product B Overview** 

Table 2017 Greyline Portable Ultrasonic Flowmeter Revenue (Million USD), Sales (K

Units), Ex-factory Price (USD/Unit)

Figure 2017 Greyline Portable Ultrasonic Flowmeter Business Region Distribution

Table Huizhong Information List

**Table Product A Overview** 

Table Product B Overview

Table 2017 Huizhong Portable Ultrasonic Flowmeter Revenue (Million USD), Sales (K

Units), Ex-factory Price (USD/Unit)



Figure 2017 Huizhong Portable Ultrasonic Flowmeter Business Region Distribution

Table Meilun Information List

Table Product A Overview

Table Product B Overview

Table 2017 Meilun Portable Ultrasonic Flowmeter Revenue (Million USD), Sales (K

Units), Ex-factory Price (USD/Unit)

Figure 2017 Meilun Portable Ultrasonic Flowmeter Business Region Distribution

Table Conasen Information List

**Table Taosonics Information List** 

**Table Haifeng Information List** 

Table Krohne Information List

Table E+H Information List

**Table Siemens Information List** 

Table Fujielectric Information List

Table Yokogawa Information List

Table Hanic Information List

Table ABB Information List

Table Omega Information List

Figure Global 2018-2025 Portable Ultrasonic Flowmeter Market Size (K Units) and

**Growth Rate Forecast** 

Figure Global 2018-2025 Portable Ultrasonic Flowmeter Market Size (Million USD) and Growth Rate Forecast

Figure Global 2018-2025 Portable Ultrasonic Flowmeter Sales Price (USD/Unit)

**Forecast** 

Figure North America 2018-2025 Portable Ultrasonic Flowmeter Consumption Volume (K Units) and Growth Rate Forecast

Figure China 2018-2025 Portable Ultrasonic Flowmeter Consumption Volume (K Units) and Growth Rate Forecast

Figure Europe 2018-2025 Portable Ultrasonic Flowmeter Consumption Volume (K Units) and Growth Rate Forecast

Figure Southeast Asia 2018-2025 Portable Ultrasonic Flowmeter Consumption Volume (K Units) and Growth Rate Forecast

Figure Japan 2018-2025 Portable Ultrasonic Flowmeter Consumption Volume (K Units) and Growth Rate Forecast

Figure India 2018-2025 Portable Ultrasonic Flowmeter Consumption Volume (K Units) and Growth Rate Forecast

Table Global Sales Volume (K Units) of Portable Ultrasonic Flowmeter by Type 2018-2025

Table Global Consumption Volume (K Units) of Portable Ultrasonic Flowmeter by



Application 2018-2025

Table Traders or Distributors with Contact Information of Portable Ultrasonic Flowmeter by Region



### I would like to order

Product name: Global Portable Ultrasonic Flowmeter Market Professional Survey Report 2018

Product link: <a href="https://marketpublishers.com/r/GC1861A5B4AEN.html">https://marketpublishers.com/r/GC1861A5B4AEN.html</a>

Price: US\$ 3,500.00 (Single User License / Electronic Delivery)

If you want to order Corporate License or Hard Copy, please, contact our Customer

Service:

info@marketpublishers.com

### **Payment**

To pay by Credit Card (Visa, MasterCard, American Express, PayPal), please, click button on product page <a href="https://marketpublishers.com/r/GC1861A5B4AEN.html">https://marketpublishers.com/r/GC1861A5B4AEN.html</a>

To pay by Wire Transfer, please, fill in your contact details in the form below:

| First name:   |                           |
|---------------|---------------------------|
| Last name:    |                           |
| Email:        |                           |
| Company:      |                           |
| Address:      |                           |
| City:         |                           |
| Zip code:     |                           |
| Country:      |                           |
| Tel:          |                           |
| Fax:          |                           |
| Your message: |                           |
|               |                           |
|               |                           |
|               |                           |
|               | **All fields are required |
|               | Custumer signature        |
|               |                           |
|               |                           |

Please, note that by ordering from marketpublishers.com you are agreeing to our Terms & Conditions at <a href="https://marketpublishers.com/docs/terms.html">https://marketpublishers.com/docs/terms.html</a>

To place an order via fax simply print this form, fill in the information below and fax the completed form to +44 20 7900 3970