

Global Polymer Electrolyte Membranes Market Research Report 2018

https://marketpublishers.com/r/G28593C919FEN.html

Date: June 2018

Pages: 101

Price: US\$ 2,900.00 (Single User License)

ID: G28593C919FEN

Abstracts

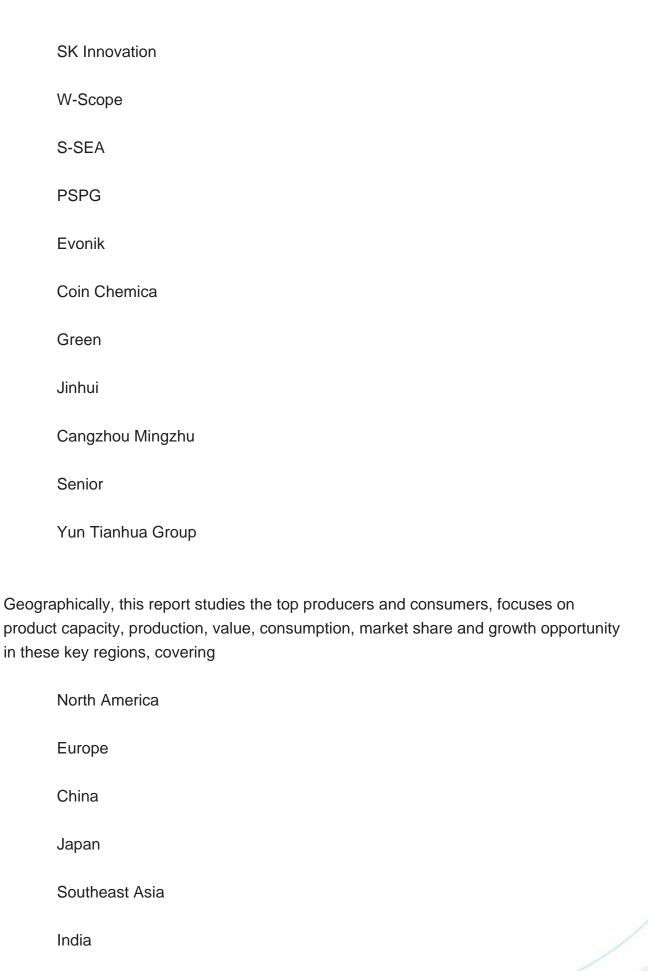
This report studies the global Polymer Electrolyte Membranes market status and forecast, categorizes the global Polymer Electrolyte Membranes market size (value & volume) by manufacturers, type, application, and region. This report focuses on the top manufacturers in North America, Europe, Japan, China and other regions (India, Southeast Asia, Central & South America, and Middle East & Africa).

The global Polymer Electrolyte Membranes market is valued at million US\$ in 2017 and will reach million US\$ by the end of 2025, growing at a CAGR of during 2018-2025.

The major manufacturers covered in this report

Asahi
Tonen
Ube
Sumitomo Chemical
MCC
Nitto Denko
Entek
Celgard

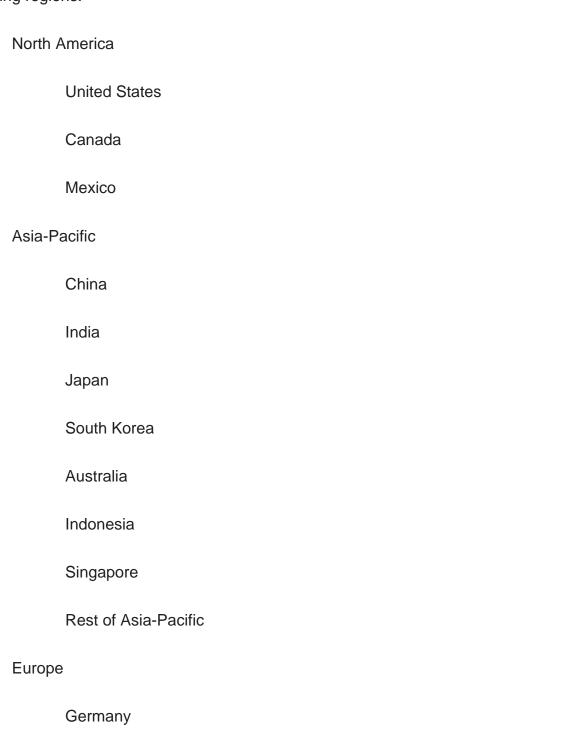






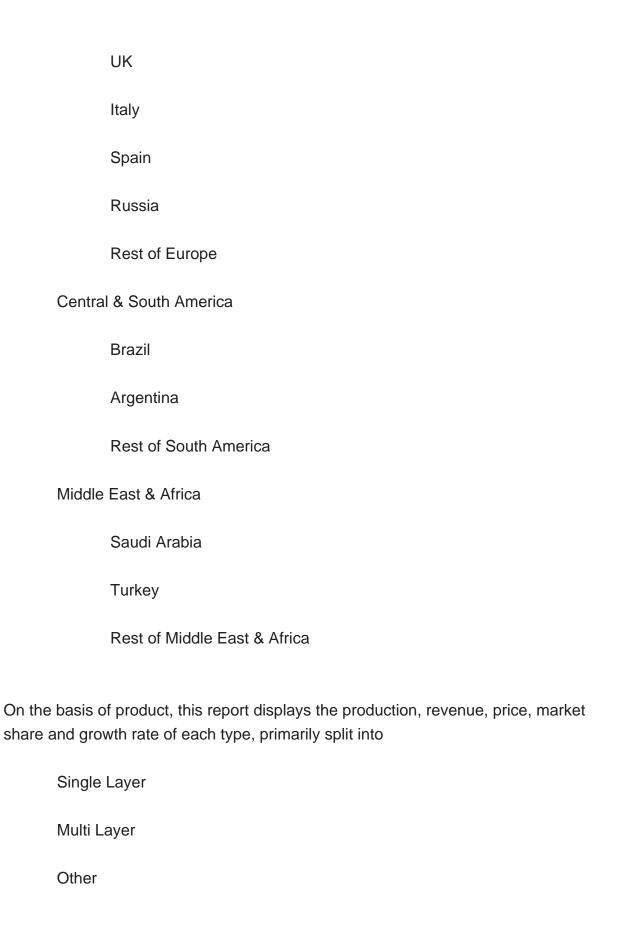
Other Regions (India, Southeast Asia, Central & South America and Middle East & Africa)

We can also provide the customized separate regional or country-level reports, for the following regions:



France





On the basis of the end users/applications, this report focuses on the status and outlook



for major applications/end users, consumption (sales), market share and growth rate for each application, including

Electronic

Automotive

Industrial

Other

The study objectives of this report are:

To analyze and study the global Polymer Electrolyte Membranes capacity, production, value, consumption, status (2013-2017) and forecast (2018-2025);

Focuses on the key Polymer Electrolyte Membranes manufacturers, to study the capacity, production, value, market share and development plans in future.

Focuses on the global key manufacturers, to define, describe and analyze the market competition landscape, SWOT analysis.

To define, describe and forecast the market by type, application and region.

To analyze the global and key regions market potential and advantage, opportunity and challenge, restraints and risks.

To identify significant trends and factors driving or inhibiting the market growth.

To analyze the opportunities in the market for stakeholders by identifying the high growth segments.

To strategically analyze each submarket with respect to individual growth trend and their contribution to the market

To analyze competitive developments such as expansions, agreements, new product launches, and acquisitions in the market



To strategically profile the key players and comprehensively analyze their growth strategies.

In this study, the years considered to estimate the market size of Polymer Electrolyte Membranes are as follows:

History Year: 2013-2017

Base Year: 2017

Estimated Year: 2018

Forecast Year 2018 to 2025

For the data information by region, company, type and application, 2017 is considered as the base year. Whenever data information was unavailable for the base year, the prior year has been considered.

Key Stakeholders

Polymer Electrolyte Membranes Manufacturers

Polymer Electrolyte Membranes Distributors/Traders/Wholesalers

Polymer Electrolyte Membranes Subcomponent Manufacturers

Industry Association

Downstream Vendors

Available Customizations

With the given market data, QYResearch offers customizations according to the company's specific needs. The following customization options are available for the report:

Regional and country-level analysis of the Polymer Electrolyte Membranes market, by end-use.

Detailed analysis and profiles of additional market players.



Contents

Global Polymer Electrolyte Membranes Market Research Report 2018

1 POLYMER ELECTROLYTE MEMBRANES MARKET OVERVIEW

- 1.1 Product Overview and Scope of Polymer Electrolyte Membranes
- 1.2 Polymer Electrolyte Membranes Segment by Type (Product Category)
- 1.2.1 Global Polymer Electrolyte Membranes Production and CAGR (%) Comparison by Type (Product Category)(2013-2025)
- 1.2.2 Global Polymer Electrolyte Membranes Production Market Share by Type (Product Category) in 2017
 - 1.2.3 Single Layer
 - 1.2.4 Multi Layer
 - 1.2.5 Other
- 1.3 Global Polymer Electrolyte Membranes Segment by Application
- 1.3.1 Polymer Electrolyte Membranes Consumption (Sales) Comparison by Application (2013-2025)
 - 1.3.2 Electronic
 - 1.3.3 Automotive
 - 1.3.4 Industrial
 - 1.3.5 Other
- 1.4 Global Polymer Electrolyte Membranes Market by Region (2013-2025)
- 1.4.1 Global Polymer Electrolyte Membranes Market Size (Value) and CAGR (%) Comparison by Region (2013-2025)
 - 1.4.2 Status and Prospect (2013-2025)
 - 1.4.3 26 Status and Prospect (2013-2025)
 - 1.4.4 North America Status and Prospect (2013-2025)
 - 1.4.5 Europe Status and Prospect (2013-2025)
 - 1.4.6 China Status and Prospect (2013-2025)
 - 1.4.7 Japan Status and Prospect (2013-2025)
- 1.5 Global Market Size (Value) of Polymer Electrolyte Membranes (2013-2025)
- 1.5.1 Global Polymer Electrolyte Membranes Revenue Status and Outlook (2013-2025)
- 1.5.2 Global Polymer Electrolyte Membranes Capacity, Production Status and Outlook (2013-2025)

2 GLOBAL POLYMER ELECTROLYTE MEMBRANES MARKET COMPETITION BY MANUFACTURERS



- 2.1 Global Polymer Electrolyte Membranes Capacity, Production and Share by Manufacturers (2013-2018)
- 2.1.1 Global Polymer Electrolyte Membranes Capacity and Share by Manufacturers (2013-2018)
- 2.1.2 Global Polymer Electrolyte Membranes Production and Share by Manufacturers (2013-2018)
- 2.2 Global Polymer Electrolyte Membranes Revenue and Share by Manufacturers (2013-2018)
- 2.3 Global Polymer Electrolyte Membranes Average Price by Manufacturers (2013-2018)
- 2.4 Manufacturers Polymer Electrolyte Membranes Manufacturing Base Distribution, Sales Area and Product Type
- 2.5 Polymer Electrolyte Membranes Market Competitive Situation and Trends
- 2.5.1 Polymer Electrolyte Membranes Market Concentration Rate
- 2.5.2 Polymer Electrolyte Membranes Market Share of Top 3 and Top 5 Manufacturers
- 2.5.3 Mergers & Acquisitions, Expansion

3 GLOBAL POLYMER ELECTROLYTE MEMBRANES CAPACITY, PRODUCTION, REVENUE (VALUE) BY REGION (2013-2018)

- 3.1 Global Polymer Electrolyte Membranes Capacity and Market Share by Region (2013-2018)
- 3.2 Global Polymer Electrolyte Membranes Production and Market Share by Region (2013-2018)
- 3.3 Global Polymer Electrolyte Membranes Revenue (Value) and Market Share by Region (2013-2018)
- 3.4 Global Polymer Electrolyte Membranes Capacity, Production, Revenue, Price and Gross Margin (2013-2018)
- 3.5 North America Polymer Electrolyte Membranes Capacity, Production, Revenue, Price and Gross Margin (2013-2018)
- 3.6 Europe Polymer Electrolyte Membranes Capacity, Production, Revenue, Price and Gross Margin (2013-2018)
- 3.7 China Polymer Electrolyte Membranes Capacity, Production, Revenue, Price and Gross Margin (2013-2018)
- 3.8 Japan Polymer Electrolyte Membranes Capacity, Production, Revenue, Price and Gross Margin (2013-2018)
- 3.9 Southeast Asia Polymer Electrolyte Membranes Capacity, Production, Revenue, Price and Gross Margin (2013-2018)



3.10 India Polymer Electrolyte Membranes Capacity, Production, Revenue, Price and Gross Margin (2013-2018)

4 GLOBAL POLYMER ELECTROLYTE MEMBRANES SUPPLY (PRODUCTION), CONSUMPTION, EXPORT, IMPORT BY REGION (2013-2018)

- 4.1 Global Polymer Electrolyte Membranes Consumption by Region (2013-2018)
- 4.2 North America Polymer Electrolyte Membranes Production, Consumption, Export, Import (2013-2018)
- 4.3 Europe Polymer Electrolyte Membranes Production, Consumption, Export, Import (2013-2018)
- 4.4 China Polymer Electrolyte Membranes Production, Consumption, Export, Import (2013-2018)
- 4.5 Japan Polymer Electrolyte Membranes Production, Consumption, Export, Import (2013-2018)
- 4.6 Southeast Asia Polymer Electrolyte Membranes Production, Consumption, Export, Import (2013-2018)
- 4.7 India Polymer Electrolyte Membranes Production, Consumption, Export, Import (2013-2018)
- 4.6 Southeast Asia Polymer Electrolyte Membranes Production, Consumption, Export, Import (2013-2018)
- 4.7 India Polymer Electrolyte Membranes Production, Consumption, Export, Import (2013-2018)
- 4.8 South America Polymer Electrolyte Membranes Production, Consumption, Export, Import (2013-2018)
- 4.9 Middle East and Africa Polymer Electrolyte Membranes Production, Consumption, Export, Import (2013-2018)

5 GLOBAL POLYMER ELECTROLYTE MEMBRANES PRODUCTION, REVENUE (VALUE), PRICE TREND BY TYPE

- 5.1 Global Polymer Electrolyte Membranes Production and Market Share by Type (2013-2018)
- 5.2 Global Polymer Electrolyte Membranes Revenue and Market Share by Type (2013-2018)
- 5.3 Global Polymer Electrolyte Membranes Price by Type (2013-2018)
- 5.4 Global Polymer Electrolyte Membranes Production Growth by Type (2013-2018)

6 GLOBAL POLYMER ELECTROLYTE MEMBRANES MARKET ANALYSIS BY



APPLICATION

- 6.1 Global Polymer Electrolyte Membranes Consumption and Market Share by Application (2013-2018)
- 6.2 Global Polymer Electrolyte Membranes Consumption Growth Rate by Application (2013-2018)
- 6.3 Market Drivers and Opportunities
 - 6.3.1 Potential Applications
 - 6.3.2 Emerging Markets/Countries

7 GLOBAL POLYMER ELECTROLYTE MEMBRANES MANUFACTURERS PROFILES/ANALYSIS

- 7.1 Asahi
- 7.1.1 Company Basic Information, Manufacturing Base, Sales Area and Its Competitors
 - 7.1.2 Polymer Electrolyte Membranes Product Category, Application and Specification
 - 7.1.2.1 Product A
 - 7.1.2.2 Product B
- 7.1.3 Asahi Polymer Electrolyte Membranes Capacity, Production, Revenue, Price and Gross Margin (2013-2018)
 - 7.1.4 Main Business/Business Overview
- 7.2 Tonen
- 7.2.1 Company Basic Information, Manufacturing Base, Sales Area and Its Competitors
 - 7.2.2 Polymer Electrolyte Membranes Product Category, Application and Specification
 - 7.2.2.1 Product A
 - 7.2.2.2 Product B
- 7.2.3 Tonen Polymer Electrolyte Membranes Capacity, Production, Revenue, Price and Gross Margin (2013-2018)
 - 7.2.4 Main Business/Business Overview
- 7.3 Ube
- 7.3.1 Company Basic Information, Manufacturing Base, Sales Area and Its Competitors
 - 7.3.2 Polymer Electrolyte Membranes Product Category, Application and Specification
 - 7.3.2.1 Product A
 - 7.3.2.2 Product B
- 7.3.3 Ube Polymer Electrolyte Membranes Capacity, Production, Revenue, Price and Gross Margin (2013-2018)



- 7.3.4 Main Business/Business Overview
- 7.4 Sumitomo Chemical
- 7.4.1 Company Basic Information, Manufacturing Base, Sales Area and Its Competitors
 - 7.4.2 Polymer Electrolyte Membranes Product Category, Application and Specification
 - 7.4.2.1 Product A
 - 7.4.2.2 Product B
- 7.4.3 Sumitomo Chemical Polymer Electrolyte Membranes Capacity, Production, Revenue, Price and Gross Margin (2013-2018)
- 7.4.4 Main Business/Business Overview
- **7.5 MCC**
- 7.5.1 Company Basic Information, Manufacturing Base, Sales Area and Its Competitors
 - 7.5.2 Polymer Electrolyte Membranes Product Category, Application and Specification
 - 7.5.2.1 Product A
 - 7.5.2.2 Product B
- 7.5.3 MCC Polymer Electrolyte Membranes Capacity, Production, Revenue, Price and Gross Margin (2015-2018)
 - 7.5.4 Main Business/Business Overview
- 7.6 Nitto Denko
- 7.6.1 Company Basic Information, Manufacturing Base, Sales Area and Its Competitors
 - 7.6.2 Polymer Electrolyte Membranes Product Category, Application and Specification
 - 7.6.2.1 Product A
 - 7.6.2.2 Product B
- 7.6.3 Nitto Denko Polymer Electrolyte Membranes Capacity, Production, Revenue, Price and Gross Margin (2013-2018)
 - 7.6.4 Main Business/Business Overview
- 7.7 Entek
- 7.7.1 Company Basic Information, Manufacturing Base, Sales Area and Its Competitors
 - 7.7.2 Polymer Electrolyte Membranes Product Category, Application and Specification
 - 7.7.2.1 Product A
 - 7.7.2.2 Product B
- 7.7.3 Entek Polymer Electrolyte Membranes Capacity, Production, Revenue, Price and Gross Margin (2013-2018)
 - 7.7.4 Main Business/Business Overview
- 7.8 Celgard
 - 7.8.1 Company Basic Information, Manufacturing Base, Sales Area and Its



Competitors

- 7.8.2 Polymer Electrolyte Membranes Product Category, Application and Specification
 - 7.8.2.1 Product A
 - 7.8.2.2 Product B
- 7.8.3 Celgard Polymer Electrolyte Membranes Capacity, Production, Revenue, Price and Gross Margin (2013-2018)
 - 7.8.4 Main Business/Business Overview
- 7.9 SK Innovation
- 7.9.1 Company Basic Information, Manufacturing Base, Sales Area and Its Competitors
 - 7.9.2 Polymer Electrolyte Membranes Product Category, Application and Specification
 - 7.9.2.1 Product A
 - 7.9.2.2 Product B
- 7.9.3 SK Innovation Polymer Electrolyte Membranes Capacity, Production, Revenue, Price and Gross Margin (2013-2020)
 - 7.9.4 Main Business/Business Overview
- 7.10 W-Scope
- 7.10.1 Company Basic Information, Manufacturing Base, Sales Area and Its Competitors
- 7.10.2 Polymer Electrolyte Membranes Product Category, Application and Specification
 - 7.10.2.1 Product A
 - 7.10.2.2 Product B
- 7.10.3 W-Scope Polymer Electrolyte Membranes Capacity, Production, Revenue,

Price and Gross Margin (2013-2020)

- 7.10.4 Main Business/Business Overview
- 7.11 S-SEA
- 7.12 PSPG
- 7.13 Evonik
- 7.14 Coin Chemica
- 7.15 Green
- 7.16 Jinhui
- 7.17 Cangzhou Mingzhu
- 7.18 Senior
- 7.19 Yun Tianhua Group

8 POLYMER ELECTROLYTE MEMBRANES MANUFACTURING COST ANALYSIS

8.1 Polymer Electrolyte Membranes Key Raw Materials Analysis



- 8.1.1 Key Raw Materials
- 8.1.2 Price Trend of Key Raw Materials
- 8.1.3 Key Suppliers of Raw Materials
- 8.1.4 Market Concentration Rate of Raw Materials
- 8.2 Proportion of Manufacturing Cost Structure
 - 8.2.1 Raw Materials
 - 8.2.2 Labor Cost
 - 8.2.3 Manufacturing Expenses
- 8.3 Manufacturing Process Analysis of Polymer Electrolyte Membranes

9 INDUSTRIAL CHAIN, SOURCING STRATEGY AND DOWNSTREAM BUYERS

- 9.1 Polymer Electrolyte Membranes Industrial Chain Analysis
- 9.2 Upstream Raw Materials Sourcing
- 9.3 Raw Materials Sources of Polymer Electrolyte Membranes Major Manufacturers in 2017
- 9.4 Downstream Buyers

10 MARKETING STRATEGY ANALYSIS, DISTRIBUTORS/TRADERS

- 10.1 Marketing Channel
 - 10.1.1 Direct Marketing
 - 10.1.2 Indirect Marketing
 - 10.1.3 Marketing Channel Development Trend
- 10.2 Market Positioning
 - 10.2.1 Pricing Strategy
 - 10.2.2 Brand Strategy
 - 10.2.3 Target Client
- 10.3 Distributors/Traders List

11 MARKET EFFECT FACTORS ANALYSIS

- 11.1 Technology Progress/Risk
 - 11.1.1 Substitutes Threat
 - 11.1.2 Technology Progress in Related Industry
- 11.2 Consumer Needs/Customer Preference Change
- 11.3 Economic/Political Environmental Change

12 GLOBAL POLYMER ELECTROLYTE MEMBRANES MARKET FORECAST



(2018-2025)

- 12.1 Global Polymer Electrolyte Membranes Capacity, Production, Revenue Forecast (2018-2025)
- 12.1.1 Global Polymer Electrolyte Membranes Capacity, Production and Growth Rate Forecast (2018-2025)
- 12.1.2 Global Polymer Electrolyte Membranes Revenue and Growth Rate Forecast (2018-2025)
- 12.1.3 Global Polymer Electrolyte Membranes Price and Trend Forecast (2018-2025)
- 12.2 Global Polymer Electrolyte Membranes Production, Consumption, Import and Export Forecast by Region (2018-2025)
- 12.2.1 North America Polymer Electrolyte Membranes Production, Revenue, Consumption, Export and Import Forecast (2018-2025)
- 12.2.2 Europe Polymer Electrolyte Membranes Production, Revenue, Consumption, Export and Import Forecast (2018-2025)
- 12.2.3 China Polymer Electrolyte Membranes Production, Revenue, Consumption, Export and Import Forecast (2018-2025)
- 12.2.4 Japan Polymer Electrolyte Membranes Production, Revenue, Consumption, Export and Import Forecast (2018-2025)
- 12.2.5 Southeast Asia Polymer Electrolyte Membranes Production, Revenue, Consumption, Export and Import Forecast (2018-2025)
- 12.2.6 India Polymer Electrolyte Membranes Production, Revenue, Consumption, Export and Import Forecast (2018-2025)
- 12.3 Global Polymer Electrolyte Membranes Production, Revenue and Price Forecast by Type (2018-2025)
- 12.3.1 North America Polymer Electrolyte Membranes Consumption Forecast (2018-2025)
 - 12.3.2 Europe Polymer Electrolyte Membranes Consumption Forecast (2018-2025)
 - 12.3.3 China Polymer Electrolyte Membranes Consumption Forecast (2018-2025)
 - 12.3.4 Japan Polymer Electrolyte Membranes Consumption Forecast (2018-2025)
- 12.3.5 Southeast Asia Polymer Electrolyte Membranes Consumption Forecast (2018-2025)
 - 12.3.6 India Polymer Electrolyte Membranes Consumption Forecast (2018-2025)
- 12.3.7 South America Polymer Electrolyte Membranes Consumption Forecast (2018-2025)
- 12.3.8 Middle East Polymer Electrolyte Membranes Consumption Forecast (2018-2025)
- 12.4 Global Polymer Electrolyte Membranes Production, Revenue and Price Forecast by Type (2018-2025)



12.5 Global Polymer Electrolyte Membranes Consumption Forecast by Application (2018-2025)

13 RESEARCH FINDINGS AND CONCLUSION

14 APPENDIX

- 14.1 Methodology/Research Approach
 - 14.1.1 Research Programs/Design
 - 14.1.2 Market Size Estimation
 - 14.1.3 Market Breakdown and Data Triangulation
- 14.2 Data Source
 - 14.2.1 Secondary Sources
 - 14.2.2 Primary Sources
- 14.3 Disclaimer

The report requires updating with new data and is sent in 2-3 business days after order is placed.



List Of Tables

LIST OF TABLES AND FIGURES

Figure Picture of Polymer Electrolyte Membranes

Figure Global Polymer Electrolyte Membranes Production (K sqm) and CAGR (%)

Comparison by Types (Product Category) (2013-2025)

Figure Global Polymer Electrolyte Membranes Production Market Share by Types

(Product Category) in 2017

Figure Product Picture of Single Layer

Table Major Manufacturers of Single Layer

Figure Product Picture of Multi Layer

Table Major Manufacturers of Multi Layer

Figure Product Picture of Other

Table Major Manufacturers of Other

Figure Global Polymer Electrolyte Membranes Consumption (K sqm) by Applications (2013-2025)

Figure Global Polymer Electrolyte Membranes Consumption Market Share by

Applications in 2017

Figure Electronic Examples

Table Key Downstream Customer in Electronic

Figure Automotive Examples

Table Key Downstream Customer in Automotive

Figure Industrial Examples

Table Key Downstream Customer in Industrial

Figure Other Examples

Table Key Downstream Customer in Other

Figure Global Polymer Electrolyte Membranes Market Size (Million USD), Comparison (K sqm) and CAGR (%) by Regions (2013-2025)

Figure North America Polymer Electrolyte Membranes Revenue (Million USD) and Growth Rate (2013-2025)

Figure Europe Polymer Electrolyte Membranes Revenue (Million USD) and Growth Rate (2013-2025)

Figure China Polymer Electrolyte Membranes Revenue (Million USD) and Growth Rate (2013-2025)

Figure Japan Polymer Electrolyte Membranes Revenue (Million USD) and Growth Rate (2013-2025)

Figure Southeast Asia Polymer Electrolyte Membranes Revenue (Million USD) and Growth Rate (2013-2025)



Figure India Polymer Electrolyte Membranes Revenue (Million USD) and Growth Rate (2013-2025)

Figure Global Polymer Electrolyte Membranes Revenue (Million USD) Status and Outlook (2013-2025)

Figure Global Polymer Electrolyte Membranes Capacity, Production (K sqm) Status and Outlook (2013-2025)

Figure Global Polymer Electrolyte Membranes Major Players Product Capacity (K sqm) (2013-2018)

Table Global Polymer Electrolyte Membranes Capacity (K sqm) of Key Manufacturers (2013-2018)

Table Global Polymer Electrolyte Membranes Capacity Market Share of Key Manufacturers (2013-2018)

Figure Global Polymer Electrolyte Membranes Capacity (K sqm) of Key Manufacturers in 2017

Figure Global Polymer Electrolyte Membranes Capacity (K sqm) of Key Manufacturers in 2018

Figure Global Polymer Electrolyte Membranes Major Players Product Production (K sqm) (2013-2018)

Table Global Polymer Electrolyte Membranes Production (K sqm) of Key Manufacturers (2013-2018)

Table Global Polymer Electrolyte Membranes Production Share by Manufacturers (2013-2018)

Figure 2017 Polymer Electrolyte Membranes Production Share by Manufacturers Figure 2017 Polymer Electrolyte Membranes Production Share by Manufacturers Figure Global Polymer Electrolyte Membranes Major Players Product Revenue (Million USD) (2013-2018)

Table Global Polymer Electrolyte Membranes Revenue (Million USD) by Manufacturers (2013-2018)

Table Global Polymer Electrolyte Membranes Revenue Share by Manufacturers (2013-2018)

Table 2017 Global Polymer Electrolyte Membranes Revenue Share by Manufacturers Table 2018 Global Polymer Electrolyte Membranes Revenue Share by Manufacturers Table Global Market Polymer Electrolyte Membranes Average Price (USD/sqm) of Key Manufacturers (2013-2018)

Figure Global Market Polymer Electrolyte Membranes Average Price (USD/sqm) of Key Manufacturers in 2017

Table Manufacturers Polymer Electrolyte Membranes Manufacturing Base Distribution and Sales Area

Table Manufacturers Polymer Electrolyte Membranes Product Category



Figure Polymer Electrolyte Membranes Market Share of Top 3 Manufacturers
Figure Polymer Electrolyte Membranes Market Share of Top 5 Manufacturers
Table Global Polymer Electrolyte Membranes Capacity (K sqm) by Region (2013-2018)
Figure Global Polymer Electrolyte Membranes Capacity Market Share by Region (2013-2018)

Figure Global Polymer Electrolyte Membranes Capacity Market Share by Region (2013-2018)

Figure 2017 Global Polymer Electrolyte Membranes Capacity Market Share by Region Table Global Polymer Electrolyte Membranes Production by Region (2013-2018) Figure Global Polymer Electrolyte Membranes Production (K sqm) by Region (2013-2018)

Figure Global Polymer Electrolyte Membranes Production Market Share by Region (2013-2018)

Figure 2017 Global Polymer Electrolyte Membranes Production Market Share by Region

Table Global Polymer Electrolyte Membranes Revenue (Million USD) by Region (2013-2018)

Table Global Polymer Electrolyte Membranes Revenue Market Share by Region (2013-2018)

Figure Global Polymer Electrolyte Membranes Revenue Market Share by Region (2013-2018)

Table 2017 Global Polymer Electrolyte Membranes Revenue Market Share by Region Figure Global Polymer Electrolyte Membranes Capacity, Production (K sqm) and Growth Rate (2013-2018)

Table Global Polymer Electrolyte Membranes Capacity, Production (K sqm), Revenue (Million USD), Price (USD/sqm) and Gross Margin (2013-2018)

Table North America Polymer Electrolyte Membranes Capacity, Production (K sqm), Revenue (Million USD), Price (USD/sqm) and Gross Margin (2013-2018)

Table Europe Polymer Electrolyte Membranes Capacity, Production (K sqm), Revenue (Million USD), Price (USD/sqm) and Gross Margin (2013-2018)

Table China Polymer Electrolyte Membranes Capacity, Production (K sqm), Revenue (Million USD), Price (USD/sqm) and Gross Margin (2013-2018)

Table Japan Polymer Electrolyte Membranes Capacity, Production (K sqm), Revenue (Million USD), Price (USD/sqm) and Gross Margin (2013-2018)

Table Southeast Asia Polymer Electrolyte Membranes Capacity, Production (K sqm), Revenue (Million USD), Price (USD/sqm) and Gross Margin (2013-2018)

Table India Polymer Electrolyte Membranes Capacity, Production (K sqm), Revenue (Million USD), Price (USD/sqm) and Gross Margin (2013-2018)

Table Global Polymer Electrolyte Membranes Consumption (K sqm) Market by Region



(2013-2018)

Table Global Polymer Electrolyte Membranes Consumption Market Share by Region (2013-2018)

Figure Global Polymer Electrolyte Membranes Consumption Market Share by Region (2013-2018)

Figure 2017 Global Polymer Electrolyte Membranes Consumption (K sqm) Market Share by Region

Table North America Polymer Electrolyte Membranes Production, Consumption, Import & Export (K sqm) (2013-2018)

Table Europe Polymer Electrolyte Membranes Production, Consumption, Import & Export (K sqm) (2013-2018)

Table China Polymer Electrolyte Membranes Production, Consumption, Import & Export (K sqm) (2013-2018)

Table Japan Polymer Electrolyte Membranes Production, Consumption, Import & Export (K sqm) (2013-2018)

Table Southeast Asia Polymer Electrolyte Membranes Production, Consumption, Import & Export (K sqm) (2013-2018)

Table India Polymer Electrolyte Membranes Production, Consumption, Import & Export (K sqm) (2013-2018)

Table Global Polymer Electrolyte Membranes Production (K sqm) by Type (2013-2018) Table Global Polymer Electrolyte Membranes Production Share by Type (2013-2018) Figure Production Market Share of Polymer Electrolyte Membranes by Type (2013-2018)

Figure 2017 Production Market Share of Polymer Electrolyte Membranes by Type Table Global Polymer Electrolyte Membranes Revenue (Million USD) by Type (2013-2018)

Table Global Polymer Electrolyte Membranes Revenue Share by Type (2013-2018) Figure Production Revenue Share of Polymer Electrolyte Membranes by Type (2013-2018)

Figure 2017 Revenue Market Share of Polymer Electrolyte Membranes by Type Table Global Polymer Electrolyte Membranes Price (USD/sqm) by Type (2013-2018) Figure Global Polymer Electrolyte Membranes Production Growth by Type (2013-2018) Table Global Polymer Electrolyte Membranes Consumption (K sqm) by Application (2013-2018)

Table Global Polymer Electrolyte Membranes Consumption Market Share by Application (2013-2018)

Figure Global Polymer Electrolyte Membranes Consumption Market Share by Applications (2013-2018)

Figure Global Polymer Electrolyte Membranes Consumption Market Share by



Application in 2017

Table Global Polymer Electrolyte Membranes Consumption Growth Rate by Application (2013-2018)

Figure Global Polymer Electrolyte Membranes Consumption Growth Rate by Application (2013-2018)

Table Asahi Basic Information, Manufacturing Base, Sales Area and Its Competitors Table Asahi Polymer Electrolyte Membranes Capacity, Production (K sqm), Revenue (Million USD), Price (Asahi) and Gross Margin (2013-2018)

Figure Asahi Polymer Electrolyte Membranes Production Growth Rate (2013-2018)

Figure Asahi Polymer Electrolyte Membranes Production Market Share (2013-2018)

Figure Asahi Polymer Electrolyte Membranes Revenue Market Share (2013-2018)

Table Tonen Basic Information, Manufacturing Base, Sales Area and Its Competitors Table Tonen Polymer Electrolyte Membranes Capacity, Production (K sqm), Revenue (Million USD), Price (USD/sqm) and Gross Margin (2013-2018)

Figure Tonen Polymer Electrolyte Membranes Production Growth Rate (2013-2018)

Figure Tonen Polymer Electrolyte Membranes Production Market Share (2013-2018)

Figure Tonen Polymer Electrolyte Membranes Revenue Market Share (2013-2018)

Table Ube Basic Information, Manufacturing Base, Sales Area and Its Competitors

Table Ube Polymer Electrolyte Membranes Capacity, Production (K sqm), Revenue (Million USD), Price (USD/sqm) and Gross Margin (2013-2018)

Figure Ube Polymer Electrolyte Membranes Production Growth Rate (2013-2018)

Figure Ube Polymer Electrolyte Membranes Production Market Share (2013-2018)

Figure Ube Polymer Electrolyte Membranes Revenue Market Share (2013-2018)

Table Sumitomo Chemical Basic Information, Manufacturing Base, Sales Area and Its Competitors

Table Sumitomo Chemical Polymer Electrolyte Membranes Capacity, Production (K sqm), Revenue (Million USD), Price (USD/sqm) and Gross Margin (2013-2018) Figure Sumitomo Chemical Polymer Electrolyte Membranes Production Growth Rate (2013-2018)

Figure Sumitomo Chemical Polymer Electrolyte Membranes Production Market Share (2013-2018)

Figure Sumitomo Chemical Polymer Electrolyte Membranes Revenue Market Share (2013-2018)

Table MCC Basic Information, Manufacturing Base, Sales Area and Its Competitors Table MCC Polymer Electrolyte Membranes Capacity, Production (K sqm), Revenue (Million USD), Price (USD/sqm) and Gross Margin (2013-2018)

Figure MCC Polymer Electrolyte Membranes Production Growth Rate (2013-2018)

Figure MCC Polymer Electrolyte Membranes Production Market Share (2013-2018)

Figure MCC Polymer Electrolyte Membranes Revenue Market Share (2013-2018)



Table Nitto Denko Basic Information, Manufacturing Base, Sales Area and Its Competitors

Table Nitto Denko Polymer Electrolyte Membranes Capacity, Production (K sqm), Revenue (Million USD), Price (USD/sqm) and Gross Margin (2013-2018) Figure Nitto Denko Polymer Electrolyte Membranes Production Growth Rate (2013-2018)

Figure Nitto Denko Polymer Electrolyte Membranes Production Market Share (2013-2018)

Figure Nitto Denko Polymer Electrolyte Membranes Revenue Market Share (2013-2018)

Table Entek Basic Information, Manufacturing Base, Sales Area and Its Competitors Table Entek Polymer Electrolyte Membranes Capacity, Production (K sqm), Revenue (Million USD), Price (USD/sqm) and Gross Margin (2013-2018)

Figure Entek Polymer Electrolyte Membranes Production Growth Rate (2013-2018)

Figure Entek Polymer Electrolyte Membranes Production Market Share (2013-2018)

Figure Entek Polymer Electrolyte Membranes Revenue Market Share (2013-2018)

Table Celgard Basic Information, Manufacturing Base, Sales Area and Its Competitors Table Celgard Polymer Electrolyte Membranes Capacity, Production (K sqm), Revenue (Million USD), Price (USD/sqm) and Gross Margin (2013-2018)

Figure Celgard Polymer Electrolyte Membranes Production Growth Rate (2013-2018) Figure Celgard Polymer Electrolyte Membranes Production Market Share (2013-2018)

Figure Celgard Polymer Electrolyte Membranes Revenue Market Share (2013-2018)

Table SK Innovation Basic Information, Manufacturing Base, Sales Area and Its Competitors

Table SK Innovation Polymer Electrolyte Membranes Capacity, Production (K sqm), Revenue (Million USD), Price (USD/sqm) and Gross Margin (2013-2018) Figure SK Innovation Polymer Electrolyte Membranes Production Growth Rate

(2013-2018)

Figure SK Innovation Polymer Electrolyte Membranes Production Market Share (2013-2018)

Figure SK Innovation Polymer Electrolyte Membranes Revenue Market Share (2013-2018)

Table W-Scope Basic Information, Manufacturing Base, Sales Area and Its Competitors Table W-Scope Polymer Electrolyte Membranes Capacity, Production (K sqm),

Revenue (Million USD), Price (USD/sqm) and Gross Margin (2013-2018)

Figure W-Scope Polymer Electrolyte Membranes Production Growth Rate (2013-2018)

Figure W-Scope Polymer Electrolyte Membranes Production Market Share (2013-2018)

Figure W-Scope Polymer Electrolyte Membranes Revenue Market Share (2013-2018)

Table Production Base and Market Concentration Rate of Raw Material



Figure Price Trend of Key Raw Materials

Table Key Suppliers of Raw Materials

Figure Manufacturing Cost Structure of Polymer Electrolyte Membranes

Figure Manufacturing Process Analysis of Polymer Electrolyte Membranes

Figure Polymer Electrolyte Membranes Industrial Chain Analysis

Table Raw Materials Sources of Polymer Electrolyte Membranes Major Manufacturers in 2017

Table Major Buyers of Polymer Electrolyte Membranes

Table Distributors/Traders List

Figure Global Polymer Electrolyte Membranes Capacity, Production (K sqm) and Growth Rate Forecast (2018-2025)

Figure Global Polymer Electrolyte Membranes Revenue (Million USD) and Growth Rate Forecast (2018-2025)

Figure Global Polymer Electrolyte Membranes Price (Million USD) and Trend Forecast (2018-2025)

Table Global Polymer Electrolyte Membranes Production (K sqm) Forecast by Region (2018-2025)

Figure Global Polymer Electrolyte Membranes Production Market Share Forecast by Region (2018-2025)

Table Global Polymer Electrolyte Membranes Consumption (K sqm) Forecast by Region (2018-2025)

Figure Global Polymer Electrolyte Membranes Consumption Market Share Forecast by Region (2018-2025)

Figure North America Polymer Electrolyte Membranes Production (K sqm) and Growth Rate Forecast (2018-2025)

Figure North America Polymer Electrolyte Membranes Revenue (Million USD) and Growth Rate Forecast (2018-2025)

Table North America Polymer Electrolyte Membranes Production, Consumption, Export and Import (K sqm) Forecast (2018-2025)

Figure Europe Polymer Electrolyte Membranes Production (K sqm) and Growth Rate Forecast (2018-2025)

Figure Europe Polymer Electrolyte Membranes Revenue (Million USD) and Growth Rate Forecast (2018-2025)

Table Europe Polymer Electrolyte Membranes Production, Consumption, Export and Import (K sqm) Forecast (2018-2025)

Figure China Polymer Electrolyte Membranes Production (K sqm) and Growth Rate Forecast (2018-2025)

Figure China Polymer Electrolyte Membranes Revenue (Million USD) and Growth Rate Forecast (2018-2025)



Table China Polymer Electrolyte Membranes Production, Consumption, Export and Import (K sqm) Forecast (2018-2025)

Figure Japan Polymer Electrolyte Membranes Production (K sqm) and Growth Rate Forecast (2018-2025)

Figure Japan Polymer Electrolyte Membranes Revenue (Million USD) and Growth Rate Forecast (2018-2025)

Table Japan Polymer Electrolyte Membranes Production, Consumption, Export and Import (K sqm) Forecast (2018-2025)

Table Global Polymer Electrolyte Membranes Production (K sqm) Forecast by Type (2018-2025)

Figure Global Polymer Electrolyte Membranes Production (K sqm) Forecast by Type (2018-2025)

Table Global Polymer Electrolyte Membranes Revenue (Million USD) Forecast by Type (2018-2025)

Figure Global Polymer Electrolyte Membranes Revenue Market Share Forecast by Type (2018-2025)

Table Global Polymer Electrolyte Membranes Price Forecast by Type (2018-2025) Table Global Polymer Electrolyte Membranes Consumption (K sqm) Forecast by Application (2018-2025)

Figure Global Polymer Electrolyte Membranes Consumption (K sqm) Forecast by Application (2018-2025)

Table Research Programs/Design for This Report

Figure Bottom-up and Top-down Approaches for This Report

Figure Data Triangulation

Table Key Data Information from Secondary Sources

Table Key Data Information from Primary Source



I would like to order

Product name: Global Polymer Electrolyte Membranes Market Research Report 2018

Product link: https://marketpublishers.com/r/G28593C919FEN.html

Price: US\$ 2,900.00 (Single User License / Electronic Delivery)

If you want to order Corporate License or Hard Copy, please, contact our Customer

Service:

info@marketpublishers.com

Payment

First name: Last name:

To pay by Credit Card (Visa, MasterCard, American Express, PayPal), please, click button on product page https://marketpublishers.com/r/G28593C919FEN.html

To pay by Wire Transfer, please, fill in your contact details in the form below:

Email:	
Company:	
Address:	
City:	
Zip code:	
Country:	
Tel:	
Fax:	
Your message:	
	**All fields are required
	Custumer signature

Please, note that by ordering from marketpublishers.com you are agreeing to our Terms & Conditions at https://marketpublishers.com/docs/terms.html

To place an order via fax simply print this form, fill in the information below and fax the completed form to +44 20 7900 3970