

Global Panel Mount Timers Sales Market Report 2018

https://marketpublishers.com/r/GB500250C97QEN.html

Date: March 2018

Pages: 116


Price: US\$ 4,000.00 (Single User License)

ID: GB500250C97QEN

Abstracts

In this report, the global Panel Mount Timers market is valued at USD XX million in 2017 and is expected to reach USD XX million by the end of 2025, growing at a CAGR of XX% between 2017 and 2025.

Geographically, this report split global into several key Regions, with sales (K Units), revenue (Million USD), market share and growth rate of Panel Mount Timers for these regions, from 2013 to 2025 (forecast), covering

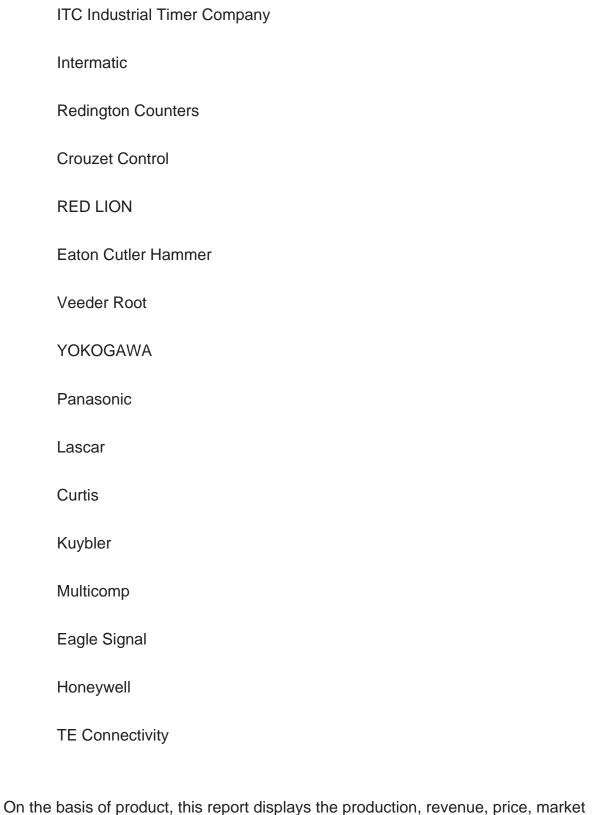


Global Panel Mount Timers market competition by top manufacturers/players, with Panel Mount Timers sales volume, Price (USD/Unit), revenue (Million USD) and market share for each manufacturer/player; the top players including

Omron

Mouser





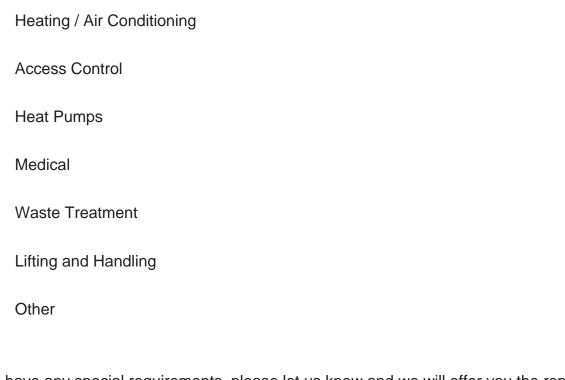
share and growth rate of each type, primarily split into

Mono-function



Multifunction

On the basis on the end users/applications, this report focuses on the status and outlook for major applications/end users, sales volume, market share and growth rate for each application, including



If you have any special requirements, please let us know and we will offer you the report as you want.



Contents

Global Panel Mount Timers Sales Market Report 2018

1 PANEL MOUNT TIMERS MARKET OVERVIEW

- 1.1 Product Overview and Scope of Panel Mount Timers
- 1.2 Classification of Panel Mount Timers by Product Category
- 1.2.1 Global Panel Mount Timers Market Size (Sales) Comparison by Type (2013-2025)
- 1.2.2 Global Panel Mount Timers Market Size (Sales) Market Share by Type (Product Category) in 2017
 - 1.2.3 Mono-function
 - 1.2.4 Multifunction
- 1.3 Global Panel Mount Timers Market by Application/End Users
- 1.3.1 Global Panel Mount Timers Sales (Volume) and Market Share Comparison by Application (2013-2025)
 - 1.3.2 Heating / Air Conditioning
 - 1.3.3 Access Control
 - 1.3.4 Heat Pumps
 - 1.3.5 Medical
 - 1.3.6 Waste Treatment
 - 1.3.7 Lifting and Handling
 - 1.3.8 Other
- 1.4 Global Panel Mount Timers Market by Region
- 1.4.1 Global Panel Mount Timers Market Size (Value) Comparison by Region (2013-2025)
 - 1.4.2 United States Panel Mount Timers Status and Prospect (2013-2025)
 - 1.4.3 China Panel Mount Timers Status and Prospect (2013-2025)
 - 1.4.4 Europe Panel Mount Timers Status and Prospect (2013-2025)
 - 1.4.5 Japan Panel Mount Timers Status and Prospect (2013-2025)
- 1.4.6 Southeast Asia Panel Mount Timers Status and Prospect (2013-2025)
- 1.4.7 India Panel Mount Timers Status and Prospect (2013-2025)
- 1.5 Global Market Size (Value and Volume) of Panel Mount Timers (2013-2025)
- 1.5.1 Global Panel Mount Timers Sales and Growth Rate (2013-2025)
- 1.5.2 Global Panel Mount Timers Revenue and Growth Rate (2013-2025)

2 GLOBAL PANEL MOUNT TIMERS COMPETITION BY PLAYERS/SUPPLIERS, TYPE AND APPLICATION



- 2.1 Global Panel Mount Timers Market Competition by Players/Suppliers
- 2.1.1 Global Panel Mount Timers Sales and Market Share of Key Players/Suppliers (2013-2018)
- 2.1.2 Global Panel Mount Timers Revenue and Share by Players/Suppliers (2013-2018)
- 2.2 Global Panel Mount Timers (Volume and Value) by Type
 - 2.2.1 Global Panel Mount Timers Sales and Market Share by Type (2013-2018)
 - 2.2.2 Global Panel Mount Timers Revenue and Market Share by Type (2013-2018)
- 2.3 Global Panel Mount Timers (Volume and Value) by Region
 - 2.3.1 Global Panel Mount Timers Sales and Market Share by Region (2013-2018)
 - 2.3.2 Global Panel Mount Timers Revenue and Market Share by Region (2013-2018)
- 2.4 Global Panel Mount Timers (Volume) by Application

3 UNITED STATES PANEL MOUNT TIMERS (VOLUME, VALUE AND SALES PRICE)

- 3.1 United States Panel Mount Timers Sales and Value (2013-2018)
 - 3.1.1 United States Panel Mount Timers Sales and Growth Rate (2013-2018)
 - 3.1.2 United States Panel Mount Timers Revenue and Growth Rate (2013-2018)
- 3.1.3 United States Panel Mount Timers Sales Price Trend (2013-2018)
- 3.2 United States Panel Mount Timers Sales Volume and Market Share by Players (2013-2018)
- 3.3 United States Panel Mount Timers Sales Volume and Market Share by Type (2013-2018)
- 3.4 United States Panel Mount Timers Sales Volume and Market Share by Application (2013-2018)

4 CHINA PANEL MOUNT TIMERS (VOLUME, VALUE AND SALES PRICE)

- 4.1 China Panel Mount Timers Sales and Value (2013-2018)
- 4.1.1 China Panel Mount Timers Sales and Growth Rate (2013-2018)
- 4.1.2 China Panel Mount Timers Revenue and Growth Rate (2013-2018)
- 4.1.3 China Panel Mount Timers Sales Price Trend (2013-2018)
- 4.2 China Panel Mount Timers Sales Volume and Market Share by Players (2013-2018)
- 4.3 China Panel Mount Timers Sales Volume and Market Share by Type (2013-2018)
- 4.4 China Panel Mount Timers Sales Volume and Market Share by Application (2013-2018)



5 EUROPE PANEL MOUNT TIMERS (VOLUME, VALUE AND SALES PRICE)

- 5.1 Europe Panel Mount Timers Sales and Value (2013-2018)
 - 5.1.1 Europe Panel Mount Timers Sales and Growth Rate (2013-2018)
 - 5.1.2 Europe Panel Mount Timers Revenue and Growth Rate (2013-2018)
 - 5.1.3 Europe Panel Mount Timers Sales Price Trend (2013-2018)
- 5.2 Europe Panel Mount Timers Sales Volume and Market Share by Players (2013-2018)
- 5.3 Europe Panel Mount Timers Sales Volume and Market Share by Type (2013-2018)
- 5.4 Europe Panel Mount Timers Sales Volume and Market Share by Application (2013-2018)

6 JAPAN PANEL MOUNT TIMERS (VOLUME, VALUE AND SALES PRICE)

- 6.1 Japan Panel Mount Timers Sales and Value (2013-2018)
 - 6.1.1 Japan Panel Mount Timers Sales and Growth Rate (2013-2018)
 - 6.1.2 Japan Panel Mount Timers Revenue and Growth Rate (2013-2018)
 - 6.1.3 Japan Panel Mount Timers Sales Price Trend (2013-2018)
- 6.2 Japan Panel Mount Timers Sales Volume and Market Share by Players (2013-2018)
- 6.3 Japan Panel Mount Timers Sales Volume and Market Share by Type (2013-2018)
- 6.4 Japan Panel Mount Timers Sales Volume and Market Share by Application (2013-2018)

7 SOUTHEAST ASIA PANEL MOUNT TIMERS (VOLUME, VALUE AND SALES PRICE)

- 7.1 Southeast Asia Panel Mount Timers Sales and Value (2013-2018)
 - 7.1.1 Southeast Asia Panel Mount Timers Sales and Growth Rate (2013-2018)
 - 7.1.2 Southeast Asia Panel Mount Timers Revenue and Growth Rate (2013-2018)
- 7.1.3 Southeast Asia Panel Mount Timers Sales Price Trend (2013-2018)
- 7.2 Southeast Asia Panel Mount Timers Sales Volume and Market Share by Players (2013-2018)
- 7.3 Southeast Asia Panel Mount Timers Sales Volume and Market Share by Type (2013-2018)
- 7.4 Southeast Asia Panel Mount Timers Sales Volume and Market Share by Application (2013-2018)

8 INDIA PANEL MOUNT TIMERS (VOLUME, VALUE AND SALES PRICE)



- 8.1 India Panel Mount Timers Sales and Value (2013-2018)
 - 8.1.1 India Panel Mount Timers Sales and Growth Rate (2013-2018)
 - 8.1.2 India Panel Mount Timers Revenue and Growth Rate (2013-2018)
 - 8.1.3 India Panel Mount Timers Sales Price Trend (2013-2018)
- 8.2 India Panel Mount Timers Sales Volume and Market Share by Players (2013-2018)
- 8.3 India Panel Mount Timers Sales Volume and Market Share by Type (2013-2018)
- 8.4 India Panel Mount Timers Sales Volume and Market Share by Application (2013-2018)

9 GLOBAL PANEL MOUNT TIMERS PLAYERS/SUPPLIERS PROFILES AND SALES DATA

- 9.1 Omron
 - 9.1.1 Company Basic Information, Manufacturing Base and Competitors
 - 9.1.2 Panel Mount Timers Product Category, Application and Specification
 - 9.1.2.1 Product A
 - 9.1.2.2 Product B
- 9.1.3 Omron Panel Mount Timers Sales, Revenue, Price and Gross Margin (2013-2018)
- 9.1.4 Main Business/Business Overview
- 9.2 Mouser
 - 9.2.1 Company Basic Information, Manufacturing Base and Competitors
 - 9.2.2 Panel Mount Timers Product Category, Application and Specification
 - 9.2.2.1 Product A
 - 9.2.2.2 Product B
- 9.2.3 Mouser Panel Mount Timers Sales, Revenue, Price and Gross Margin (2013-2018)
 - 9.2.4 Main Business/Business Overview
- 9.3 ITC Industrial Timer Company
 - 9.3.1 Company Basic Information, Manufacturing Base and Competitors
 - 9.3.2 Panel Mount Timers Product Category, Application and Specification
 - 9.3.2.1 Product A
 - 9.3.2.2 Product B
- 9.3.3 ITC Industrial Timer Company Panel Mount Timers Sales, Revenue, Price and Gross Margin (2013-2018)
 - 9.3.4 Main Business/Business Overview
- 9.4 Intermatic
 - 9.4.1 Company Basic Information, Manufacturing Base and Competitors
 - 9.4.2 Panel Mount Timers Product Category, Application and Specification



- 9.4.2.1 Product A
- 9.4.2.2 Product B
- 9.4.3 Intermatic Panel Mount Timers Sales, Revenue, Price and Gross Margin (2013-2018)
 - 9.4.4 Main Business/Business Overview
- 9.5 Redington Counters
 - 9.5.1 Company Basic Information, Manufacturing Base and Competitors
 - 9.5.2 Panel Mount Timers Product Category, Application and Specification
 - 9.5.2.1 Product A
 - 9.5.2.2 Product B
- 9.5.3 Redington Counters Panel Mount Timers Sales, Revenue, Price and Gross Margin (2013-2018)
 - 9.5.4 Main Business/Business Overview
- 9.6 Crouzet Control
 - 9.6.1 Company Basic Information, Manufacturing Base and Competitors
 - 9.6.2 Panel Mount Timers Product Category, Application and Specification
 - 9.6.2.1 Product A
 - 9.6.2.2 Product B
- 9.6.3 Crouzet Control Panel Mount Timers Sales, Revenue, Price and Gross Margin (2013-2018)
 - 9.6.4 Main Business/Business Overview
- 9.7 RED LION
 - 9.7.1 Company Basic Information, Manufacturing Base and Competitors
 - 9.7.2 Panel Mount Timers Product Category, Application and Specification
 - 9.7.2.1 Product A
 - 9.7.2.2 Product B
- 9.7.3 RED LION Panel Mount Timers Sales, Revenue, Price and Gross Margin (2013-2018)
 - 9.7.4 Main Business/Business Overview
- 9.8 Eaton Cutler Hammer
 - 9.8.1 Company Basic Information, Manufacturing Base and Competitors
 - 9.8.2 Panel Mount Timers Product Category, Application and Specification
 - 9.8.2.1 Product A
 - 9.8.2.2 Product B
- 9.8.3 Eaton Cutler Hammer Panel Mount Timers Sales, Revenue, Price and Gross Margin (2013-2018)
 - 9.8.4 Main Business/Business Overview
- 9.9 Veeder Root
 - 9.9.1 Company Basic Information, Manufacturing Base and Competitors



- 9.9.2 Panel Mount Timers Product Category, Application and Specification
 - 9.9.2.1 Product A
 - 9.9.2.2 Product B
- 9.9.3 Veeder Root Panel Mount Timers Sales, Revenue, Price and Gross Margin (2013-2018)
- 9.9.4 Main Business/Business Overview
- 9.10 YOKOGAWA
 - 9.10.1 Company Basic Information, Manufacturing Base and Competitors
 - 9.10.2 Panel Mount Timers Product Category, Application and Specification
 - 9.10.2.1 Product A
 - 9.10.2.2 Product B
- 9.10.3 YOKOGAWA Panel Mount Timers Sales, Revenue, Price and Gross Margin (2013-2018)
 - 9.10.4 Main Business/Business Overview
- 9.11 Panasonic
- 9.12 Lascar
- 9.13 Curtis
- 9.14 Kuybler
- 9.15 Multicomp
- 9.16 Eagle Signal
- 9.17 Honeywell
- 9.18 TE Connectivity

10 PANEL MOUNT TIMERS MAUFACTURING COST ANALYSIS

- 10.1 Panel Mount Timers Key Raw Materials Analysis
 - 10.1.1 Key Raw Materials
 - 10.1.2 Price Trend of Key Raw Materials
 - 10.1.3 Key Suppliers of Raw Materials
 - 10.1.4 Market Concentration Rate of Raw Materials
- 10.2 Proportion of Manufacturing Cost Structure
 - 10.2.1 Raw Materials
 - 10.2.2 Labor Cost
 - 10.2.3 Manufacturing Process Analysis of Panel Mount Timers
- 10.3 Manufacturing Process Analysis of Panel Mount Timers

11 INDUSTRIAL CHAIN, SOURCING STRATEGY AND DOWNSTREAM BUYERS

11.1 Panel Mount Timers Industrial Chain Analysis



- 11.2 Upstream Raw Materials Sourcing
- 11.3 Raw Materials Sources of Panel Mount Timers Major Manufacturers in 2017
- 11.4 Downstream Buyers

12 MARKETING STRATEGY ANALYSIS, DISTRIBUTORS/TRADERS

- 12.1 Marketing Channel
 - 12.1.1 Direct Marketing
 - 12.1.2 Indirect Marketing
 - 12.1.3 Marketing Channel Development Trend
- 12.2 Market Positioning
 - 12.2.1 Pricing Strategy
- 12.2.2 Brand Strategy
- 12.2.3 Target Client
- 12.3 Distributors/Traders List

13 MARKET EFFECT FACTORS ANALYSIS

- 13.1 Technology Progress/Risk
 - 13.1.1 Substitutes Threat
 - 13.1.2 Technology Progress in Related Industry
- 13.2 Consumer Needs/Customer Preference Change
- 13.3 Economic/Political Environmental Change

14 GLOBAL PANEL MOUNT TIMERS MARKET FORECAST (2018-2025)

- 14.1 Global Panel Mount Timers Sales Volume, Revenue and Price Forecast (2018-2025)
- 14.1.1 Global Panel Mount Timers Sales Volume and Growth Rate Forecast (2018-2025)
 - 14.1.2 Global Panel Mount Timers Revenue and Growth Rate Forecast (2018-2025)
- 14.1.3 Global Panel Mount Timers Price and Trend Forecast (2018-2025)
- 14.2 Global Panel Mount Timers Sales Volume, Revenue and Growth Rate Forecast by Region (2018-2025)
- 14.2.1 Global Panel Mount Timers Sales Volume and Growth Rate Forecast by Regions (2018-2025)
- 14.2.2 Global Panel Mount Timers Revenue and Growth Rate Forecast by Regions (2018-2025)
 - 14.2.3 United States Panel Mount Timers Sales Volume, Revenue and Growth Rate



Forecast (2018-2025)

- 14.2.4 China Panel Mount Timers Sales Volume, Revenue and Growth Rate Forecast (2018-2025)
- 14.2.5 Europe Panel Mount Timers Sales Volume, Revenue and Growth Rate Forecast (2018-2025)
- 14.2.6 Japan Panel Mount Timers Sales Volume, Revenue and Growth Rate Forecast (2018-2025)
- 14.2.7 Southeast Asia Panel Mount Timers Sales Volume, Revenue and Growth Rate Forecast (2018-2025)
- 14.2.8 India Panel Mount Timers Sales Volume, Revenue and Growth Rate Forecast (2018-2025)
- 14.3 Global Panel Mount Timers Sales Volume, Revenue and Price Forecast by Type (2018-2025)
 - 14.3.1 Global Panel Mount Timers Sales Forecast by Type (2018-2025)
 - 14.3.2 Global Panel Mount Timers Revenue Forecast by Type (2018-2025)
- 14.3.3 Global Panel Mount Timers Price Forecast by Type (2018-2025)
- 14.4 Global Panel Mount Timers Sales Volume Forecast by Application (2018-2025)

15 RESEARCH FINDINGS AND CONCLUSION

16 APPENDIX

- 16.1 Methodology/Research Approach
- 16.1.1 Research Programs/Design
- 16.1.2 Market Size Estimation
- 16.1.3 Market Breakdown and Data Triangulation
- 16.2 Data Source
 - 16.2.1 Secondary Sources
 - 16.2.2 Primary Sources
- 16.3 Disclaimer

The report requires updating with new data and is sent in 2-3 business days after order is placed.



List Of Tables

LIST OF TABLES AND FIGURES

Figure Product Picture of Panel Mount Timers

Figure Global Panel Mount Timers Sales Volume Comparison (K Units) by Type (2013-2025)

Figure Global Panel Mount Timers Sales Volume Market Share by Type (Product Category) in 2017

Figure Mono-function Product Picture

Figure Multifunction Product Picture

Figure Global Panel Mount Timers Sales Comparison (K Units) by Application (2013-2025)

Figure Global Sales Market Share of Panel Mount Timers by Application in 2017

Figure Heating / Air Conditioning Examples

Table Key Downstream Customer in Heating / Air Conditioning

Figure Access Control Examples

Table Key Downstream Customer in Access Control

Figure Heat Pumps Examples

Table Key Downstream Customer in Heat Pumps

Figure Medical Examples

Table Key Downstream Customer in Medical

Figure Waste Treatment Examples

Table Key Downstream Customer in Waste Treatment

Figure Lifting and Handling Examples

Table Key Downstream Customer in Lifting and Handling

Figure Other Examples

Table Key Downstream Customer in Other

Figure Global Panel Mount Timers Market Size (Million USD) by Regions (2013-2025)

Figure United States Panel Mount Timers Revenue (Million USD) and Growth Rate (2013-2025)

Figure China Panel Mount Timers Revenue (Million USD) and Growth Rate (2013-2025)

Figure Europe Panel Mount Timers Revenue (Million USD) and Growth Rate (2013-2025)

Figure Japan Panel Mount Timers Revenue (Million USD) and Growth Rate (2013-2025)

Figure Southeast Asia Panel Mount Timers Revenue (Million USD) and Growth Rate (2013-2025)

Figure India Panel Mount Timers Revenue (Million USD) and Growth Rate (2013-2025)



Figure Global Panel Mount Timers Sales Volume (K Units) and Growth Rate (2013-2025)

Figure Global Panel Mount Timers Revenue (Million USD) and Growth Rate (2013-2025)

Figure Global Market Major Players Panel Mount Timers Sales Volume (K Units) (2013-2018)

Table Global Panel Mount Timers Sales (K Units) of Key Players/Suppliers (2013-2018)

Table Global Panel Mount Timers Sales Share by Players/Suppliers (2013-2018)

Figure 2017 Panel Mount Timers Sales Share by Players/Suppliers

Figure 2017 Panel Mount Timers Sales Share by Players/Suppliers

Figure Global Panel Mount Timers Revenue (Million USD) by Players/Suppliers (2013-2018)

Table Global Panel Mount Timers Revenue (Million USD) by Players/Suppliers (2013-2018)

Table Global Panel Mount Timers Revenue Share by Players/Suppliers (2013-2018)

Table 2017 Global Panel Mount Timers Revenue Share by Players

Table 2017 Global Panel Mount Timers Revenue Share by Players

Table Global Panel Mount Timers Sales (K Units) and Market Share by Type (2013-2018)

Table Global Panel Mount Timers Sales Share (K Units) by Type (2013-2018)

Figure Sales Market Share of Panel Mount Timers by Type (2013-2018)

Figure Global Panel Mount Timers Sales Growth Rate by Type (2013-2018)

Table Global Panel Mount Timers Revenue (Million USD) and Market Share by Type (2013-2018)

Table Global Panel Mount Timers Revenue Share by Type (2013-2018)

Figure Revenue Market Share of Panel Mount Timers by Type (2013-2018)

Figure Global Panel Mount Timers Revenue Growth Rate by Type (2013-2018)

Table Global Panel Mount Timers Sales Volume (K Units) and Market Share by Region (2013-2018)

Table Global Panel Mount Timers Sales Share by Region (2013-2018)

Figure Sales Market Share of Panel Mount Timers by Region (2013-2018)

Figure Global Panel Mount Timers Sales Growth Rate by Region in 2017

Table Global Panel Mount Timers Revenue (Million USD) and Market Share by Region (2013-2018)

Table Global Panel Mount Timers Revenue Share (%) by Region (2013-2018)

Figure Revenue Market Share of Panel Mount Timers by Region (2013-2018)

Figure Global Panel Mount Timers Revenue Growth Rate by Region in 2017

Table Global Panel Mount Timers Revenue (Million USD) and Market Share by Region (2013-2018)



Table Global Panel Mount Timers Revenue Share (%) by Region (2013-2018)

Figure Revenue Market Share of Panel Mount Timers by Region (2013-2018)

Figure Global Panel Mount Timers Revenue Market Share by Region in 2017

Table Global Panel Mount Timers Sales Volume (K Units) and Market Share by Application (2013-2018)

Table Global Panel Mount Timers Sales Share (%) by Application (2013-2018)

Figure Sales Market Share of Panel Mount Timers by Application (2013-2018)

Figure Global Panel Mount Timers Sales Market Share by Application (2013-2018)

Figure United States Panel Mount Timers Sales (K Units) and Growth Rate (2013-2018)

Figure United States Panel Mount Timers Revenue (Million USD) and Growth Rate (2013-2018)

Figure United States Panel Mount Timers Sales Price (USD/Unit) Trend (2013-2018)

Table United States Panel Mount Timers Sales Volume (K Units) by Players (2013-2018)

Table United States Panel Mount Timers Sales Volume Market Share by Players (2013-2018)

Figure United States Panel Mount Timers Sales Volume Market Share by Players in 2017

Table United States Panel Mount Timers Sales Volume (K Units) by Type (2013-2018) Table United States Panel Mount Timers Sales Volume Market Share by Type (2013-2018)

Figure United States Panel Mount Timers Sales Volume Market Share by Type in 2017 Table United States Panel Mount Timers Sales Volume (K Units) by Application (2013-2018)

Table United States Panel Mount Timers Sales Volume Market Share by Application (2013-2018)

Figure United States Panel Mount Timers Sales Volume Market Share by Application in 2017

Figure China Panel Mount Timers Sales (K Units) and Growth Rate (2013-2018)

Figure China Panel Mount Timers Revenue (Million USD) and Growth Rate (2013-2018)

Figure China Panel Mount Timers Sales Price (USD/Unit) Trend (2013-2018)

Table China Panel Mount Timers Sales Volume (K Units) by Players (2013-2018)

Table China Panel Mount Timers Sales Volume Market Share by Players (2013-2018)

Figure China Panel Mount Timers Sales Volume Market Share by Players in 2017

Table China Panel Mount Timers Sales Volume (K Units) by Type (2013-2018)

Table China Panel Mount Timers Sales Volume Market Share by Type (2013-2018)

Figure China Panel Mount Timers Sales Volume Market Share by Type in 2017

Table China Panel Mount Timers Sales Volume (K Units) by Application (2013-2018)

Table China Panel Mount Timers Sales Volume Market Share by Application



(2013-2018)

Figure China Panel Mount Timers Sales Volume Market Share by Application in 2017 Figure Europe Panel Mount Timers Sales (K Units) and Growth Rate (2013-2018) Figure Europe Panel Mount Timers Revenue (Million USD) and Growth Rate (2013-2018)

Figure Europe Panel Mount Timers Sales Price (USD/Unit) Trend (2013-2018)
Table Europe Panel Mount Timers Sales Volume (K Units) by Players (2013-2018)
Table Europe Panel Mount Timers Sales Volume Market Share by Players (2013-2018)
Figure Europe Panel Mount Timers Sales Volume Market Share by Players in 2017
Table Europe Panel Mount Timers Sales Volume (K Units) by Type (2013-2018)
Table Europe Panel Mount Timers Sales Volume Market Share by Type (2013-2018)
Figure Europe Panel Mount Timers Sales Volume Market Share by Type in 2017
Table Europe Panel Mount Timers Sales Volume (K Units) by Application (2013-2018)
Table Europe Panel Mount Timers Sales Volume Market Share by Application (2013-2018)

Figure Europe Panel Mount Timers Sales Volume Market Share by Application in 2017 Figure Japan Panel Mount Timers Sales (K Units) and Growth Rate (2013-2018) Figure Japan Panel Mount Timers Revenue (Million USD) and Growth Rate (2013-2018)

Figure Japan Panel Mount Timers Sales Price (USD/Unit) Trend (2013-2018)
Table Japan Panel Mount Timers Sales Volume (K Units) by Players (2013-2018)
Table Japan Panel Mount Timers Sales Volume Market Share by Players (2013-2018)
Figure Japan Panel Mount Timers Sales Volume Market Share by Players in 2017
Table Japan Panel Mount Timers Sales Volume (K Units) by Type (2013-2018)
Table Japan Panel Mount Timers Sales Volume Market Share by Type (2013-2018)
Figure Japan Panel Mount Timers Sales Volume Market Share by Type in 2017
Table Japan Panel Mount Timers Sales Volume (K Units) by Application (2013-2018)
Table Japan Panel Mount Timers Sales Volume Market Share by Application (2013-2018)

Figure Japan Panel Mount Timers Sales Volume Market Share by Application in 2017 Figure Southeast Asia Panel Mount Timers Sales (K Units) and Growth Rate (2013-2018)

Figure Southeast Asia Panel Mount Timers Revenue (Million USD) and Growth Rate (2013-2018)

Figure Southeast Asia Panel Mount Timers Sales Price (USD/Unit) Trend (2013-2018) Table Southeast Asia Panel Mount Timers Sales Volume (K Units) by Players (2013-2018)

Table Southeast Asia Panel Mount Timers Sales Volume Market Share by Players (2013-2018)



Figure Southeast Asia Panel Mount Timers Sales Volume Market Share by Players in 2017

Table Southeast Asia Panel Mount Timers Sales Volume (K Units) by Type (2013-2018) Table Southeast Asia Panel Mount Timers Sales Volume Market Share by Type (2013-2018)

Figure Southeast Asia Panel Mount Timers Sales Volume Market Share by Type in 2017

Table Southeast Asia Panel Mount Timers Sales Volume (K Units) by Application (2013-2018)

Table Southeast Asia Panel Mount Timers Sales Volume Market Share by Application (2013-2018)

Figure Southeast Asia Panel Mount Timers Sales Volume Market Share by Application in 2017

Figure India Panel Mount Timers Sales (K Units) and Growth Rate (2013-2018)

Figure India Panel Mount Timers Revenue (Million USD) and Growth Rate (2013-2018)

Figure India Panel Mount Timers Sales Price (USD/Unit) Trend (2013-2018)

Table India Panel Mount Timers Sales Volume (K Units) by Players (2013-2018)

Table India Panel Mount Timers Sales Volume Market Share by Players (2013-2018)

Figure India Panel Mount Timers Sales Volume Market Share by Players in 2017

Table India Panel Mount Timers Sales Volume (K Units) by Type (2013-2018)

Table India Panel Mount Timers Sales Volume Market Share by Type (2013-2018)

Figure India Panel Mount Timers Sales Volume Market Share by Type in 2017

Table India Panel Mount Timers Sales Volume (K Units) by Application (2013-2018)

Table India Panel Mount Timers Sales Volume Market Share by Application (2013-2018)

Figure India Panel Mount Timers Sales Volume Market Share by Application in 2017 Table Omron Basic Information List

Table Omron Panel Mount Timers Sales (K Units), Revenue (Million USD), Price (USD/Unit) and Gross Margin (2013-2018)

Figure Omron Panel Mount Timers Sales Growth Rate (2013-2018)

Figure Omron Panel Mount Timers Sales Global Market Share (2013-2018)

Figure Omron Panel Mount Timers Revenue Global Market Share (2013-2018)

Table Mouser Basic Information List

Table Mouser Panel Mount Timers Sales (K Units), Revenue (Million USD), Price (USD/Unit) and Gross Margin (2013-2018)

Figure Mouser Panel Mount Timers Sales Growth Rate (2013-2018)

Figure Mouser Panel Mount Timers Sales Global Market Share (2013-2018)

Figure Mouser Panel Mount Timers Revenue Global Market Share (2013-2018)

Table ITC Industrial Timer Company Basic Information List



Table ITC Industrial Timer Company Panel Mount Timers Sales (K Units), Revenue (Million USD), Price (USD/Unit) and Gross Margin (2013-2018)

Figure ITC Industrial Timer Company Panel Mount Timers Sales Growth Rate (2013-2018)

Figure ITC Industrial Timer Company Panel Mount Timers Sales Global Market Share (2013-2018

Figure ITC Industrial Timer Company Panel Mount Timers Revenue Global Market Share (2013-2018)

Table Intermatic Basic Information List

Table Intermatic Panel Mount Timers Sales (K Units), Revenue (Million USD), Price (USD/Unit) and Gross Margin (2013-2018)

Figure Intermatic Panel Mount Timers Sales Growth Rate (2013-2018)

Figure Intermatic Panel Mount Timers Sales Global Market Share (2013-2018)

Figure Intermatic Panel Mount Timers Revenue Global Market Share (2013-2018)

Table Redington Counters Basic Information List

Table Redington Counters Panel Mount Timers Sales (K Units), Revenue (Million USD), Price (USD/Unit) and Gross Margin (2013-2018)

Figure Redington Counters Panel Mount Timers Sales Growth Rate (2013-2018)

Figure Redington Counters Panel Mount Timers Sales Global Market Share (2013-2018)

Figure Redington Counters Panel Mount Timers Revenue Global Market Share (2013-2018)

Table Crouzet Control Basic Information List

Table Crouzet Control Panel Mount Timers Sales (K Units), Revenue (Million USD), Price (USD/Unit) and Gross Margin (2013-2018)

Figure Crouzet Control Panel Mount Timers Sales Growth Rate (2013-2018)

Figure Crouzet Control Panel Mount Timers Sales Global Market Share (2013-2018

Figure Crouzet Control Panel Mount Timers Revenue Global Market Share (2013-2018)

Table RED LION Basic Information List

Table RED LION Panel Mount Timers Sales (K Units), Revenue (Million USD), Price (USD/Unit) and Gross Margin (2013-2018)

Figure RED LION Panel Mount Timers Sales Growth Rate (2013-2018)

Figure RED LION Panel Mount Timers Sales Global Market Share (2013-2018)

Figure RED LION Panel Mount Timers Revenue Global Market Share (2013-2018)

Table Eaton Cutler Hammer Basic Information List

Table Eaton Cutler Hammer Panel Mount Timers Sales (K Units), Revenue (Million USD), Price (USD/Unit) and Gross Margin (2013-2018)

Figure Eaton Cutler Hammer Panel Mount Timers Sales Growth Rate (2013-2018)

Figure Eaton Cutler Hammer Panel Mount Timers Sales Global Market Share



(2013-2018

Figure Eaton Cutler Hammer Panel Mount Timers Revenue Global Market Share (2013-2018)

Table Veeder Root Basic Information List

Table Veeder Root Panel Mount Timers Sales (K Units), Revenue (Million USD), Price (USD/Unit) and Gross Margin (2013-2018)

Figure Veeder Root Panel Mount Timers Sales Growth Rate (2013-2018)

Figure Veeder Root Panel Mount Timers Sales Global Market Share (2013-2018)

Figure Veeder Root Panel Mount Timers Revenue Global Market Share (2013-2018)

Table YOKOGAWA Basic Information List

Table YOKOGAWA Panel Mount Timers Sales (K Units), Revenue (Million USD), Price (USD/Unit) and Gross Margin (2013-2018)

Figure YOKOGAWA Panel Mount Timers Sales Growth Rate (2013-2018)

Figure YOKOGAWA Panel Mount Timers Sales Global Market Share (2013-2018)

Figure YOKOGAWA Panel Mount Timers Revenue Global Market Share (2013-2018)

Table Panasonic Basic Information List

Table Lascar Basic Information List

Table Curtis Basic Information List

Table Kuybler Basic Information List

Table Multicomp Basic Information List

Table Eagle Signal Basic Information List

Table Honeywell Basic Information List

Table TE Connectivity Basic Information List

Table Production Base and Market Concentration Rate of Raw Material

Figure Price Trend of Key Raw Materials

Table Key Suppliers of Raw Materials

Figure Manufacturing Cost Structure of Panel Mount Timers

Figure Manufacturing Process Analysis of Panel Mount Timers

Figure Panel Mount Timers Industrial Chain Analysis

Table Raw Materials Sources of Panel Mount Timers Major Players in 2017

Table Major Buyers of Panel Mount Timers

Table Distributors/Traders List

Figure Global Panel Mount Timers Sales Volume (K Units) and Growth Rate Forecast (2018-2025)

Figure Global Panel Mount Timers Revenue (Million USD) and Growth Rate Forecast (2018-2025)

Figure Global Panel Mount Timers Price (USD/Unit) and Trend Forecast (2018-2025)

Table Global Panel Mount Timers Sales Volume (K Units) Forecast by Regions (2018-2025)



Figure Global Panel Mount Timers Sales Volume Market Share Forecast by Regions (2018-2025)

Figure Global Panel Mount Timers Sales Volume Market Share Forecast by Regions in 2025

Table Global Panel Mount Timers Revenue (Million USD) Forecast by Regions (2018-2025)

Figure Global Panel Mount Timers Revenue Market Share Forecast by Regions (2018-2025)

Figure Global Panel Mount Timers Revenue Market Share Forecast by Regions in 2025 Figure United States Panel Mount Timers Sales Volume (K Units) and Growth Rate Forecast (2018-2025)

Figure United States Panel Mount Timers Revenue (Million USD) and Growth Rate Forecast (2018-2025)

Figure China Panel Mount Timers Sales Volume (K Units) and Growth Rate Forecast (2018-2025)

Figure China Panel Mount Timers Revenue and Growth Rate Forecast (2018-2025)
Figure Europe Panel Mount Timers Sales Volume (K Units) and Growth Rate Forecast

(2018-2025)

Figure Europe Panel Mount Timers Revenue (Million USD) and Growth Rate Forecast (2018-2025)

Figure Japan Panel Mount Timers Sales Volume (K Units) and Growth Rate Forecast (2018-2025)

Figure Japan Panel Mount Timers Revenue (Million USD) and Growth Rate Forecast (2018-2025)

Figure Southeast Asia Panel Mount Timers Sales Volume (K Units) and Growth Rate Forecast (2018-2025)

Figure Southeast Asia Panel Mount Timers Revenue (Million USD) and Growth Rate Forecast (2018-2025)

Figure India Panel Mount Timers Sales Volume (K Units) and Growth Rate Forecast (2018-2025)

Figure India Panel Mount Timers Revenue (Million USD) and Growth Rate Forecast (2018-2025)

Table Global Panel Mount Timers Sales (K Units) Forecast by Type (2018-2025) Figure Global Panel Mount Timers Sales Volume Market Share Forecast by Type (2018-2025)

Table Global Panel Mount Timers Revenue (Million USD) Forecast by Type (2018-2025)

Figure Global Panel Mount Timers Revenue Market Share Forecast by Type (2018-2025)



Table Global Panel Mount Timers Price (USD/Unit) Forecast by Type (2018-2025)
Table Global Panel Mount Timers Sales (K Units) Forecast by Application (2018-2025)
Figure Global Panel Mount Timers Sales Market Share Forecast by Application (2018-2025)

Table Research Programs/Design for This Report
Figure Bottom-up and Top-down Approaches for This Report
Figure Data Triangulation
Table Key Data Information from Secondary Sources
Table Key Data Information from Primary Sources



I would like to order

Product name: Global Panel Mount Timers Sales Market Report 2018

Product link: https://marketpublishers.com/r/GB500250C97QEN.html

Price: US\$ 4,000.00 (Single User License / Electronic Delivery)

If you want to order Corporate License or Hard Copy, please, contact our Customer

Service:

info@marketpublishers.com

Payment

First name: Last name:

To pay by Credit Card (Visa, MasterCard, American Express, PayPal), please, click button on product page https://marketpublishers.com/r/GB500250C97QEN.html

To pay by Wire Transfer, please, fill in your contact details in the form below:

Email:	
Company:	
Address:	
City:	
Zip code:	
Country:	
Tel:	
Fax:	
Your message:	
	**All fields are required
	Custumer signature

To place an order via fax simply print this form, fill in the information below and fax the completed form to +44 20 7900 3970

& Conditions at https://marketpublishers.com/docs/terms.html

Please, note that by ordering from marketpublishers.com you are agreeing to our Terms