

# Global Palletizer Market Professional Survey Report 2018

https://marketpublishers.com/r/G92723D9B47EN.html

Date: July 2018

Pages: 128

Price: US\$ 3,500.00 (Single User License)

ID: G92723D9B47EN

# **Abstracts**

This report studies the global Palletizer market status and forecast, categorizes the global Palletizer market size (value & volume) by manufacturers, type, application, and region. This report focuses on the top manufacturers in North America, Europe, Japan, China, India, Southeast Asia and other regions (Central & South America, and Middle East & Africa).

A palletizer or palletiser is a machine which provides automatic means for stacking cases of goods or products onto a pallet.

Manually placing boxes on pallets can be time consuming and expensive; it can also put unusual stress on workers. The first mechanized palletizer was designed, built, and installed in 1948 by a company formerly known as Lamson Corp. There are specific types of palletizers including the row-forming which were introduced in the early 1950s. In row-forming palletizing applications loads are arranged on a row forming area and then moved onto a different area where layer forming takes place. This process repeats until a full layer of goods and products are configured to be placed on a pallet. As Chinese overall economic downward trend in the past few years, and international economic situation is complicated, in the next few years there will be many uncertainties, and coupled with Palletizing Machine industry in short supply on the market in the past few years, more and more companies enter into Palletizing Machine industry, the current demand for Palletizing Machine product is relatively low, lack of demand, excess supply. Ordinary Palletizing Machine products on the market do not sell well, Palletizing Machine's price is lower than past years. The signal of market price change indicates the trend in the Palletizing Machine industry, low-end product has excess capacity.

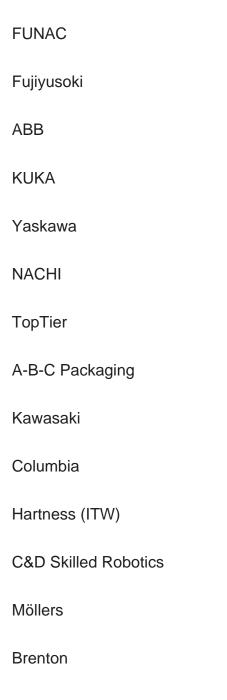
While marine coatings manufacturers expressed cautious optimism for recovery from the economic downturn, raw material prices continue to negatively affect the marine coatings market.



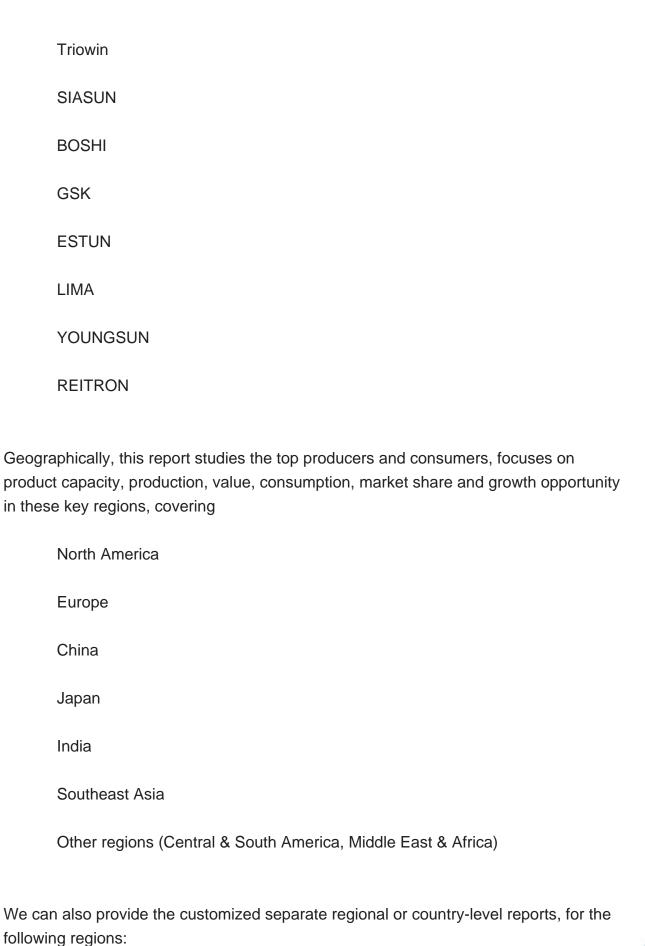
Palletizing Machine product demand market there is also a certain space, but basically showing the scarcity of high-end products, low-end products, excess capacity, there is a large market demand for high-end products to seize market share of imports acts, local enterprises export more low-end products overcapacity or molding process basic Materials.

The global Palletizer market is valued at 790 million US\$ in 2017 and will reach 1140 million US\$ by the end of 2025, growing at a CAGR of 4.7% during 2018-2025.

The major manufacturers covered in this report





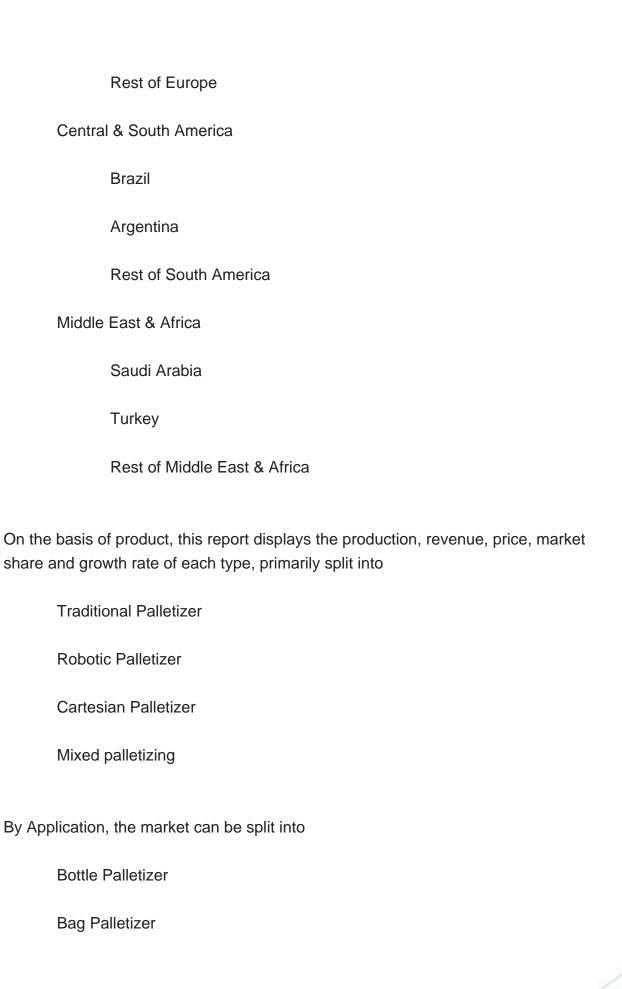


Global Palletizer Market Professional Survey Report 2018



North America		
	United States	
	Canada	
	Mexico	
Asia-Pacific		
	China	
	India	
	Japan	
	South Korea	
	Australia	
	Indonesia	
	Singapore	
	Rest of Asia-Pacific	
Europe		
	Germany	
	France	
	UK	
	Italy	
	Spain	
	Russia	







The study objectives of this report are:

To analyze and study the global Palletizer capacity, production, value, consumption, status (2013-2017) and forecast (2018-2025);

Focuses on the key Palletizer manufacturers, to study the capacity, production, value, market share and development plans in future.

Focuses on the global key manufacturers, to define, describe and analyze the market competition landscape, SWOT analysis.

To define, describe and forecast the market by type, application and region.

To analyze the global and key regions market potential and advantage, opportunity and challenge, restraints and risks.

To identify significant trends and factors driving or inhibiting the market growth.

To analyze the opportunities in the market for stakeholders by identifying the high growth segments.

To strategically analyze each submarket with respect to individual growth trend and their contribution to the market.

To analyze competitive developments such as expansions, agreements, new product launches, and acquisitions in the market.

To strategically profile the key players and comprehensively analyze their growth strategies.

In this study, the years considered to estimate the market size of Palletizer are as follows:

History Year: 2013-2017

Base Year: 2017

Estimated Year: 2018



### Forecast Year 2018 to 2025

For the data information by region, company, type and application, 2017 is considered as the base year. Whenever data information was unavailable for the base year, the prior year has been considered.

Key Stakeholders
Palletizer Manufacturers
Palletizer Distributors/Traders/Wholesalers
Palletizer Subcomponent Manufacturers
Industry Association
Downstream Vendors

# **Available Customizations**

With the given market data, QYResearch offers customizations according to the company's specific needs. The following customization options are available for the report:

Regional and country-level analysis of the Palletizer market, by end-use.

Detailed analysis and profiles of additional market players.



# **Contents**

Global Palletizer Market Professional Survey Report 2018

# 1 INDUSTRY OVERVIEW OF PALLETIZER

- 1.1 Definition and Specifications of Palletizer
  - 1.1.1 Definition of Palletizer
  - 1.1.2 Specifications of Palletizer
- 1.2 Classification of Palletizer
  - 1.2.1 Traditional Palletizer
  - 1.2.2 Robotic Palletizer
  - 1.2.3 Cartesian Palletizer
  - 1.2.4 Mixed palletizing
- 1.3 Applications of Palletizer
  - 1.3.1 Bottle Palletizer
  - 1.3.2 Bag Palletizer
- 1.4 Market Segment by Regions
  - 1.4.1 North America
  - 1.4.2 Europe
  - 1.4.3 China
  - 1.4.4 Japan
  - 1.4.5 Southeast Asia
  - 1.4.6 India

# 2 MANUFACTURING COST STRUCTURE ANALYSIS OF PALLETIZER

- 2.1 Raw Material and Suppliers
- 2.2 Manufacturing Cost Structure Analysis of Palletizer
- 2.3 Manufacturing Process Analysis of Palletizer
- 2.4 Industry Chain Structure of Palletizer

# 3 TECHNICAL DATA AND MANUFACTURING PLANTS ANALYSIS OF PALLETIZER

- 3.1 Capacity and Commercial Production Date of Global Palletizer Major Manufacturers in 2017
- 3.2 Manufacturing Plants Distribution of Global Palletizer Major Manufacturers in 2017
- 3.3 R&D Status and Technology Source of Global Palletizer Major Manufacturers in



### 2017

3.4 Raw Materials Sources Analysis of Global Palletizer Major Manufacturers in 2017

### **4 GLOBAL PALLETIZER OVERALL MARKET OVERVIEW**

- 4.1 2013-2018E Overall Market Analysis
- 4.2 Capacity Analysis
  - 4.2.1 2013-2018E Global Palletizer Capacity and Growth Rate Analysis
  - 4.2.2 2017 Palletizer Capacity Analysis (Company Segment)
- 4.3 Sales Analysis
  - 4.3.1 2013-2018E Global Palletizer Sales and Growth Rate Analysis
  - 4.3.2 2017 Palletizer Sales Analysis (Company Segment)
- 4.4 Sales Price Analysis
  - 4.4.1 2013-2018E Global Palletizer Sales Price
  - 4.4.2 2017 Palletizer Sales Price Analysis (Company Segment)

#### **5 PALLETIZER REGIONAL MARKET ANALYSIS**

- 5.1 North America Palletizer Market Analysis
  - 5.1.1 North America Palletizer Market Overview
- 5.1.2 North America 2013-2018E Palletizer Local Supply, Import, Export, Local Consumption Analysis
  - 5.1.3 North America 2013-2018E Palletizer Sales Price Analysis
  - 5.1.4 North America 2017 Palletizer Market Share Analysis
- 5.2 Europe Palletizer Market Analysis
  - 5.2.1 Europe Palletizer Market Overview
- 5.2.2 Europe 2013-2018E Palletizer Local Supply, Import, Export, Local Consumption Analysis
  - 5.2.3 Europe 2013-2018E Palletizer Sales Price Analysis
  - 5.2.4 Europe 2017 Palletizer Market Share Analysis
- 5.3 China Palletizer Market Analysis
  - 5.3.1 China Palletizer Market Overview
- 5.3.2 China 2013-2018E Palletizer Local Supply, Import, Export, Local Consumption Analysis
  - 5.3.3 China 2013-2018E Palletizer Sales Price Analysis
  - 5.3.4 China 2017 Palletizer Market Share Analysis
- 5.4 Japan Palletizer Market Analysis
  - 5.4.1 Japan Palletizer Market Overview
  - 5.4.2 Japan 2013-2018E Palletizer Local Supply, Import, Export, Local Consumption



# Analysis

- 5.4.3 Japan 2013-2018E Palletizer Sales Price Analysis
- 5.4.4 Japan 2017 Palletizer Market Share Analysis
- 5.5 Southeast Asia Palletizer Market Analysis
  - 5.5.1 Southeast Asia Palletizer Market Overview
- 5.5.2 Southeast Asia 2013-2018E Palletizer Local Supply, Import, Export, Local Consumption Analysis
- 5.5.3 Southeast Asia 2013-2018E Palletizer Sales Price Analysis
- 5.5.4 Southeast Asia 2017 Palletizer Market Share Analysis
- 5.6 India Palletizer Market Analysis
  - 5.6.1 India Palletizer Market Overview
- 5.6.2 India 2013-2018E Palletizer Local Supply, Import, Export, Local Consumption Analysis
  - 5.6.3 India 2013-2018E Palletizer Sales Price Analysis
  - 5.6.4 India 2017 Palletizer Market Share Analysis

# 6 GLOBAL 2013-2018E PALLETIZER SEGMENT MARKET ANALYSIS (BY TYPE)

- 6.1 Global 2013-2018E Palletizer Sales by Type
- 6.2 Different Types of Palletizer Product Interview Price Analysis
- 6.3 Different Types of Palletizer Product Driving Factors Analysis
  - 6.3.1 Traditional Palletizer Growth Driving Factor Analysis
  - 6.3.2 Robotic Palletizer Growth Driving Factor Analysis
  - 6.3.3 Cartesian Palletizer Growth Driving Factor Analysis
  - 6.3.4 Mixed palletizing Growth Driving Factor Analysis

# 7 GLOBAL 2013-2018E PALLETIZER SEGMENT MARKET ANALYSIS (BY APPLICATION)

- 7.1 Global 2013-2018E Palletizer Consumption by Application
- 7.2 Different Application of Palletizer Product Interview Price Analysis
- 7.3 Different Application of Palletizer Product Driving Factors Analysis
  - 7.3.1 Bottle Palletizer of Palletizer Growth Driving Factor Analysis
  - 7.3.2 Bag Palletizer of Palletizer Growth Driving Factor Analysis

### **8 MAJOR MANUFACTURERS ANALYSIS OF PALLETIZER**

- 8.1 FUNAC
  - 8.1.1 Company Profile



- 8.1.2 Product Picture and Specifications
  - 8.1.2.1 Product A
  - 8.1.2.2 Product B
- 8.1.3 FUNAC 2017 Palletizer Sales, Ex-factory Price, Revenue, Gross Margin Analysis
- 8.1.4 FUNAC 2017 Palletizer Business Region Distribution Analysis
- 8.2 Fujiyusoki
  - 8.2.1 Company Profile
  - 8.2.2 Product Picture and Specifications
    - 8.2.2.1 Product A
    - 8.2.2.2 Product B
- 8.2.3 Fujiyusoki 2017 Palletizer Sales, Ex-factory Price, Revenue, Gross Margin Analysis
  - 8.2.4 Fujiyusoki 2017 Palletizer Business Region Distribution Analysis
- 8.3 ABB
  - 8.3.1 Company Profile
  - 8.3.2 Product Picture and Specifications
    - 8.3.2.1 Product A
    - 8.3.2.2 Product B
  - 8.3.3 ABB 2017 Palletizer Sales, Ex-factory Price, Revenue, Gross Margin Analysis
  - 8.3.4 ABB 2017 Palletizer Business Region Distribution Analysis
- 8.4 KUKA
  - 8.4.1 Company Profile
  - 8.4.2 Product Picture and Specifications
    - 8.4.2.1 Product A
    - 8.4.2.2 Product B
  - 8.4.3 KUKA 2017 Palletizer Sales, Ex-factory Price, Revenue, Gross Margin Analysis
  - 8.4.4 KUKA 2017 Palletizer Business Region Distribution Analysis
- 8.5 Yaskawa
  - 8.5.1 Company Profile
  - 8.5.2 Product Picture and Specifications
    - 8.5.2.1 Product A
    - 8.5.2.2 Product B
- 8.5.3 Yaskawa 2017 Palletizer Sales, Ex-factory Price, Revenue, Gross Margin Analysis
  - 8.5.4 Yaskawa 2017 Palletizer Business Region Distribution Analysis
- 8.6 NACHI
  - 8.6.1 Company Profile
  - 8.6.2 Product Picture and Specifications
    - 8.6.2.1 Product A



- 8.6.2.2 Product B
- 8.6.3 NACHI 2017 Palletizer Sales, Ex-factory Price, Revenue, Gross Margin Analysis
- 8.6.4 NACHI 2017 Palletizer Business Region Distribution Analysis
- 8.7 TopTier
  - 8.7.1 Company Profile
  - 8.7.2 Product Picture and Specifications
    - 8.7.2.1 Product A
    - 8.7.2.2 Product B
  - 8.7.3 TopTier 2017 Palletizer Sales, Ex-factory Price, Revenue, Gross Margin Analysis
  - 8.7.4 TopTier 2017 Palletizer Business Region Distribution Analysis
- 8.8 A-B-C Packaging
  - 8.8.1 Company Profile
  - 8.8.2 Product Picture and Specifications
    - 8.8.2.1 Product A
    - 8.8.2.2 Product B
- 8.8.3 A-B-C Packaging 2017 Palletizer Sales, Ex-factory Price, Revenue, Gross Margin Analysis
- 8.8.4 A-B-C Packaging 2017 Palletizer Business Region Distribution Analysis
- 8.9 Kawasaki
  - 8.9.1 Company Profile
  - 8.9.2 Product Picture and Specifications
    - 8.9.2.1 Product A
    - 8.9.2.2 Product B
- 8.9.3 Kawasaki 2017 Palletizer Sales, Ex-factory Price, Revenue, Gross Margin Analysis
  - 8.9.4 Kawasaki 2017 Palletizer Business Region Distribution Analysis
- 8.10 Columbia
  - 8.10.1 Company Profile
  - 8.10.2 Product Picture and Specifications
    - 8.10.2.1 Product A
    - 8.10.2.2 Product B
- 8.10.3 Columbia 2017 Palletizer Sales, Ex-factory Price, Revenue, Gross Margin Analysis
  - 8.10.4 Columbia 2017 Palletizer Business Region Distribution Analysis
- 8.11 Hartness (ITW)
- 8.12 C&D Skilled Robotics
- 8.13 Möllers
- 8.14 Brenton
- 8.15 Triowin



- 8.16 SIASUN
- 8.17 BOSHI
- 8.18 GSK
- **8.19 ESTUN**
- 8.20 LIMA
- 8.21 YOUNGSUN
- 8.22 REITRON

### 9 DEVELOPMENT TREND OF ANALYSIS OF PALLETIZER MARKET

- 9.1 Global Palletizer Market Trend Analysis
  - 9.1.1 Global 2018-2025 Palletizer Market Size (Volume and Value) Forecast
  - 9.1.2 Global 2018-2025 Palletizer Sales Price Forecast
- 9.2 Palletizer Regional Market Trend
  - 9.2.1 North America 2018-2025 Palletizer Consumption Forecast
  - 9.2.2 Europe 2018-2025 Palletizer Consumption Forecast
  - 9.2.3 China 2018-2025 Palletizer Consumption Forecast
  - 9.2.4 Japan 2018-2025 Palletizer Consumption Forecast
  - 9.2.5 Southeast Asia 2018-2025 Palletizer Consumption Forecast
  - 9.2.6 India 2018-2025 Palletizer Consumption Forecast
- 9.3 Palletizer Market Trend (Product Type)
- 9.4 Palletizer Market Trend (Application)

### 10 PALLETIZER MARKETING TYPE ANALYSIS

- 10.1 Palletizer Regional Marketing Type Analysis
- 10.2 Palletizer International Trade Type Analysis
- 10.3 Traders or Distributors with Contact Information of Palletizer by Region
- 10.4 Palletizer Supply Chain Analysis

# 11 CONSUMERS ANALYSIS OF PALLETIZER

- 11.1 Consumer 1 Analysis
- 11.2 Consumer 2 Analysis
- 11.3 Consumer 3 Analysis
- 11.4 Consumer 4 Analysis

# 12 CONCLUSION OF THE GLOBAL PALLETIZER MARKET PROFESSIONAL SURVEY REPORT 2017



Methodology Analyst Introduction Data Source

The report requires updating with new data and is sent in 2-3 business days after order is placed.



# **List Of Tables**

#### LIST OF TABLES AND FIGURES

Figure Picture of Palletizer

Table Product Specifications of Palletizer

Table Classification of Palletizer

Figure Global Production Market Share of Palletizer by Type in 2017

Figure Traditional Palletizer Picture

Table Major Manufacturers of Traditional Palletizer

Figure Robotic Palletizer Picture

Table Major Manufacturers of Robotic Palletizer

Figure Cartesian Palletizer Picture

Table Major Manufacturers of Cartesian Palletizer

Figure Mixed palletizing Picture

Table Major Manufacturers of Mixed palletizing

Table Applications of Palletizer

Figure Global Consumption Volume Market Share of Palletizer by Application in 2017

Figure Bottle Palletizer Examples

Table Major Consumers in Bottle Palletizer

Figure Bag Palletizer Examples

Table Major Consumers in Bag Palletizer

Figure Market Share of Palletizer by Regions

Figure North America Palletizer Market Size (Million USD) (2013-2025)

Figure Europe Palletizer Market Size (Million USD) (2013-2025)

Figure China Palletizer Market Size (Million USD) (2013-2025)

Figure Japan Palletizer Market Size (Million USD) (2013-2025)

Figure Southeast Asia Palletizer Market Size (Million USD) (2013-2025)

Figure India Palletizer Market Size (Million USD) (2013-2025)

Table Palletizer Raw Material and Suppliers

Table Manufacturing Cost Structure Analysis of Palletizer in 2017

Figure Manufacturing Process Analysis of Palletizer

Figure Industry Chain Structure of Palletizer

Table Capacity and Commercial Production Date of Global Palletizer Major

Manufacturers in 2017

Table Manufacturing Plants Distribution of Global Palletizer Major Manufacturers in 2017

Table R&D Status and Technology Source of Global Palletizer Major Manufacturers in 2017



Table Raw Materials Sources Analysis of Global Palletizer Major Manufacturers in 2017 Table Global Capacity, Sales, Price, Cost, Sales Revenue (M USD) and Gross Margin of Palletizer 2013-2018E

Figure Global 2013-2018E Palletizer Market Size (Volume) and Growth Rate

Figure Global 2013-2018E Palletizer Market Size (Value) and Growth Rate

Table 2013-2018E Global Palletizer Capacity and Growth Rate

Table 2017 Global Palletizer Capacity (Units) List (Company Segment)

Table 2013-2018E Global Palletizer Sales (Units) and Growth Rate

Table 2017 Global Palletizer Sales (Units) List (Company Segment)

Table 2013-2018E Global Palletizer Sales Price (K USD/Unit)

Table 2017 Global Palletizer Sales Price (K USD/Unit) List (Company Segment)

Figure North America Capacity Overview

Table North America Supply, Import, Export and Consumption (Units) of Palletizer 2013-2018E

Figure North America 2013-2018E Palletizer Sales Price (K USD/Unit)

Figure North America 2017 Palletizer Sales Market Share

Figure Europe Capacity Overview

Table Europe Supply, Import, Export and Consumption (Units) of Palletizer 2013-2018E

Figure Europe 2013-2018E Palletizer Sales Price (K USD/Unit)

Figure Europe 2017 Palletizer Sales Market Share

Figure China Capacity Overview

Table China Supply, Import, Export and Consumption (Units) of Palletizer 2013-2018E

Figure China 2013-2018E Palletizer Sales Price (K USD/Unit)

Figure China 2017 Palletizer Sales Market Share

Figure Japan Capacity Overview

Table Japan Supply, Import, Export and Consumption (Units) of Palletizer 2013-2018E

Figure Japan 2013-2018E Palletizer Sales Price (K USD/Unit)

Figure Japan 2017 Palletizer Sales Market Share

Figure Southeast Asia Capacity Overview

Table Southeast Asia Supply, Import, Export and Consumption (Units) of Palletizer 2013-2018E

Figure Southeast Asia 2013-2018E Palletizer Sales Price (K USD/Unit)

Figure Southeast Asia 2017 Palletizer Sales Market Share

Figure India Capacity Overview

Table India Supply, Import, Export and Consumption (Units) of Palletizer 2013-2018E

Figure India 2013-2018E Palletizer Sales Price (K USD/Unit)

Figure India 2017 Palletizer Sales Market Share

Table Global 2013-2018E Palletizer Sales (Units) by Type

Table Different Types Palletizer Product Interview Price



Table Global 2013-2018E Palletizer Sales (Units) by Application

Table Different Application Palletizer Product Interview Price

**Table FUNAC Information List** 

**Table Product Overview** 

Table 2017 FUNAC Palletizer Revenue (Million USD), Sales (Units), Ex-factory Price (K USD/Unit)

Figure 2017 FUNAC Palletizer Business Region Distribution

Table Fujiyusoki Information List

**Table Product Overview** 

Table 2017 Fujiyusoki Palletizer Revenue (Million USD), Sales (Units), Ex-factory Price (K USD/Unit)

Figure 2017 Fujiyusoki Palletizer Business Region Distribution

**Table ABB Information List** 

**Table Product Overview** 

Table 2017 ABB Palletizer Revenue (Million USD), Sales (Units), Ex-factory Price (K USD/Unit)

Figure 2017 ABB Palletizer Business Region Distribution

**Table KUKA Information List** 

**Table Product Overview** 

Table 2017 KUKA Palletizer Revenue (Million USD), Sales (Units), Ex-factory Price (K USD/Unit)

Figure 2017 KUKA Palletizer Business Region Distribution

Table Yaskawa Information List

**Table Product Overview** 

Table 2017 Yaskawa Palletizer Revenue (Million USD), Sales (Units), Ex-factory Price (K USD/Unit)

Figure 2017 Yaskawa Palletizer Business Region Distribution

Table NACHI Information List

**Table Product Overview** 

Table 2017 NACHI Palletizer Revenue (Million USD), Sales (Units), Ex-factory Price (K USD/Unit)

Figure 2017 NACHI Palletizer Business Region Distribution

Table TopTier Information List

**Table Product Overview** 

Table 2017 TopTier Palletizer Revenue (Million USD), Sales (Units), Ex-factory Price (K USD/Unit)

Figure 2017 TopTier Palletizer Business Region Distribution

Table A-B-C Packaging Information List

**Table Product Overview** 



Table 2017 A-B-C Packaging Palletizer Revenue (Million USD), Sales (Units), Exfactory Price (K USD/Unit)

Figure 2017 A-B-C Packaging Palletizer Business Region Distribution

Table Kawasaki Information List

**Table Product Overview** 

Table 2017 Kawasaki Palletizer Revenue (Million USD), Sales (Units), Ex-factory Price (K USD/Unit)

Figure 2017 Kawasaki Palletizer Business Region Distribution

**Table Columbia Information List** 

**Table Product Overview** 

Table 2017 Columbia Palletizer Revenue (Million USD), Sales (Units), Ex-factory Price (K USD/Unit)

Figure 2017 Columbia Palletizer Business Region Distribution

Table Hartness (ITW) Information List

Table C&D Skilled Robotics Information List

Table Möllers Information List

**Table Brenton Information List** 

**Table Triowin Information List** 

**Table SIASUN Information List** 

**Table BOSHI Information List** 

Table GSK Information List

Table ESTUN Information List

**Table LIMA Information List** 

**Table YOUNGSUN Information List** 

Table REITRON Information List

Figure Global 2018-2025 Palletizer Market Size (Units) and Growth Rate Forecast

Figure Global 2018-2025 Palletizer Market Size (Million USD) and Growth Rate

Forecast

Figure Global 2018-2025 Palletizer Sales Price (K USD/Unit) Forecast

Figure North America 2018-2025 Palletizer Consumption Volume (Units) and Growth Rate Forecast

Figure China 2018-2025 Palletizer Consumption Volume (Units) and Growth Rate Forecast

Figure Europe 2018-2025 Palletizer Consumption Volume (Units) and Growth Rate Forecast

Figure Southeast Asia 2018-2025 Palletizer Consumption Volume (Units) and Growth Rate Forecast

Figure Japan 2018-2025 Palletizer Consumption Volume (Units) and Growth Rate Forecast



Figure India 2018-2025 Palletizer Consumption Volume (Units) and Growth Rate Forecast

Table Global Sales Volume (Units) of Palletizer by Type 2018-2025
Table Global Consumption Volume (Units) of Palletizer by Application 2018-2025
Table Traders or Distributors with Contact Information of Palletizer by Region



# I would like to order

Product name: Global Palletizer Market Professional Survey Report 2018

Product link: https://marketpublishers.com/r/G92723D9B47EN.html

Price: US\$ 3,500.00 (Single User License / Electronic Delivery)

If you want to order Corporate License or Hard Copy, please, contact our Customer

Service:

info@marketpublishers.com

# **Payment**

To pay by Credit Card (Visa, MasterCard, American Express, PayPal), please, click button on product page <a href="https://marketpublishers.com/r/G92723D9B47EN.html">https://marketpublishers.com/r/G92723D9B47EN.html</a>

To pay by Wire Transfer, please, fill in your contact details in the form below:

First name:	
Last name:	
Email:	
Company:	
Address:	
City:	
Zip code:	
Country:	
Tel:	
Fax:	
Your message:	
	**All fields are required
	Custumer signature

Please, note that by ordering from marketpublishers.com you are agreeing to our Terms & Conditions at <a href="https://marketpublishers.com/docs/terms.html">https://marketpublishers.com/docs/terms.html</a>

To place an order via fax simply print this form, fill in the information below and fax the completed form to +44 20 7900 3970