

Global Paint Driers Market Professional Survey Report 2018

https://marketpublishers.com/r/G6CACDA1D43EN.html

Date: July 2018

Pages: 110

Price: US\$ 3,500.00 (Single User License)

ID: G6CACDA1D43EN

Abstracts

This report studies the global Paint Driers market status and forecast, categorizes the global Paint Driers market size (value & volume) by manufacturers, type, application, and region. This report focuses on the top manufacturers in North America, Europe, Japan, China, India, Southeast Asia and other regions (Central & South America, and Middle East & Africa).

Metal carboxylates are more commonly referred to as driers or siccative. They are an organometallic salt, formed by the reaction of a metallic raw material and organic acid(s) dissolved in a hydrocarbon solvent. When added to alkyd based paints they markedly reduce the drying times.

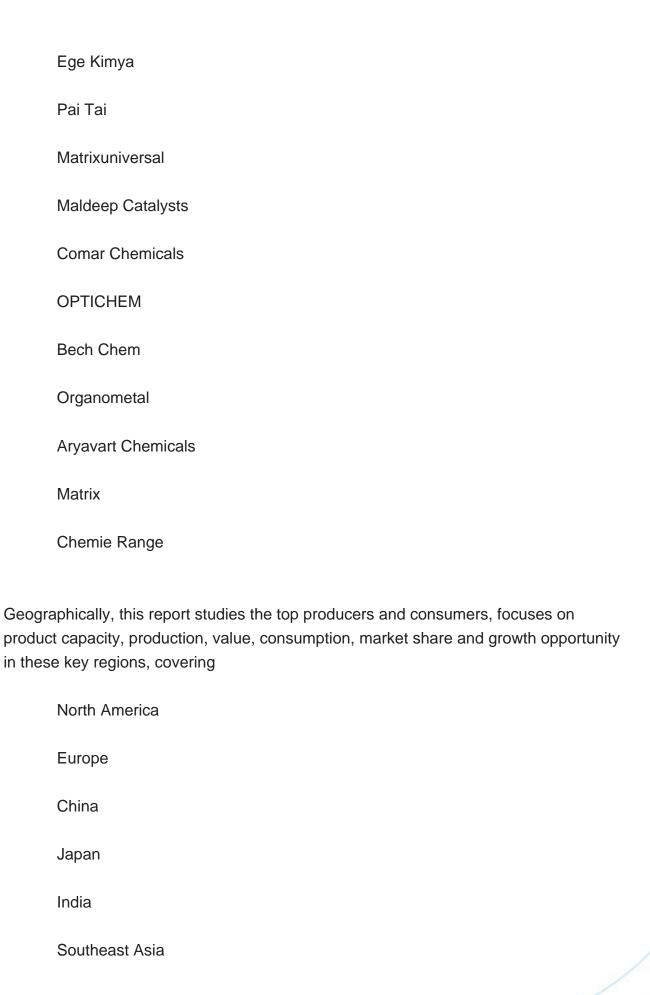
This industry is affected by the economy and policy, so it's important to put an eye to economic indexes and leaders' prefer. With the global economic recovery, more and more people pay attention to rising environment standards, especially in underdevelopment regions that have a large population and fast economic growth, the need will increase.

The industry is a high-technology and high-profit industry, the research team maintain a very optimistic attitude. It is suggested that the new enterprises to enter the field. We tend to believe this industry now is close to mature, and the consumption increasing degree will show a smooth curve. On product prices, the slow downward trend in recent years will maintain in the future, as competition intensifies, prices gap between different brands will go narrowing. Similarly, there will be fluctuation in gross margin.

The global Paint Driers market is valued at xx million US\$ in 2017 and will reach xx million US\$ by the end of 2025, growing at a CAGR of xx% during 2018-2025.

The major manufacturers covered in this report

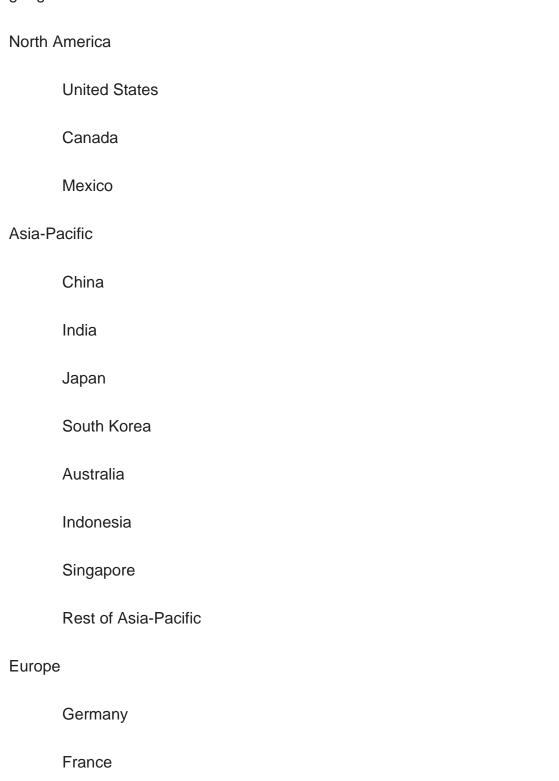






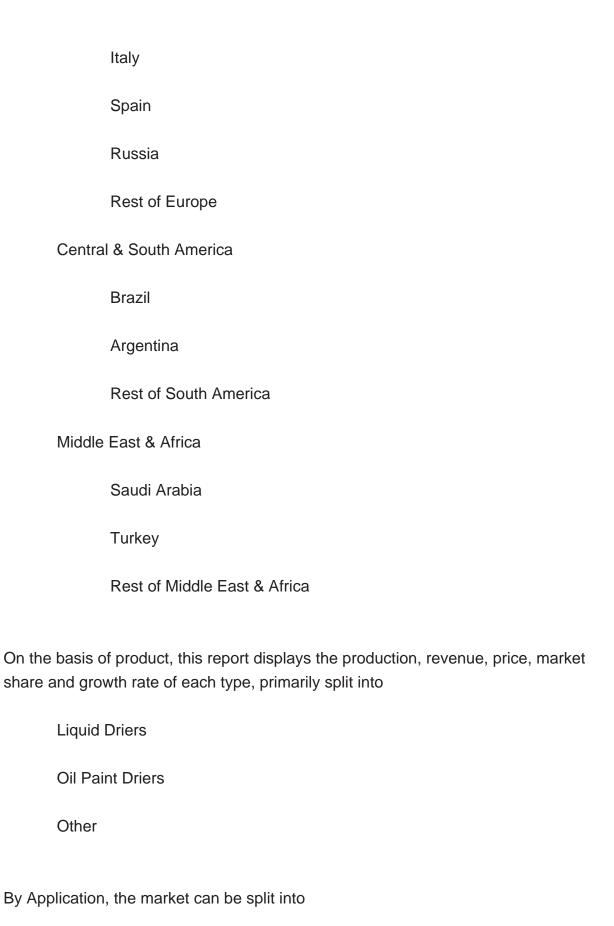
Other regions (Central & South America, Middle East & Africa)

We can also provide the customized separate regional or country-level reports, for the following regions:



UK





Global Paint Driers Market Professional Survey Report 2018

Paint and Coating



Construction

Other

The study objectives of this report are:

To analyze and study the global Paint Driers capacity, production, value, consumption, status (2013-2017) and forecast (2018-2025);

Focuses on the key Paint Driers manufacturers, to study the capacity, production, value, market share and development plans in future.

Focuses on the global key manufacturers, to define, describe and analyze the market competition landscape, SWOT analysis.

To define, describe and forecast the market by type, application and region.

To analyze the global and key regions market potential and advantage, opportunity and challenge, restraints and risks.

To identify significant trends and factors driving or inhibiting the market growth.

To analyze the opportunities in the market for stakeholders by identifying the high growth segments.

To strategically analyze each submarket with respect to individual growth trend and their contribution to the market.

To analyze competitive developments such as expansions, agreements, new product launches, and acquisitions in the market.

To strategically profile the key players and comprehensively analyze their growth strategies.

In this study, the years considered to estimate the market size of Paint Driers are as follows:



History Year: 2013-2017

Base Year: 2017

Estimated Year: 2018

Forecast Year 2018 to 2025

For the data information by region, company, type and application, 2017 is considered as the base year. Whenever data information was unavailable for the base year, the prior year has been considered.

Key Stakeholders
Paint Driers Manufacturers
Paint Driers Distributors/Traders/Wholesalers
Paint Driers Subcomponent Manufacturers
Industry Association
Downstream Vendors

Available Customizations

With the given market data, QYResearch offers customizations according to the company's specific needs. The following customization options are available for the report:

Regional and country-level analysis of the Paint Driers market, by end-use.

Detailed analysis and profiles of additional market players.



Contents

Global Paint Driers Market Professional Survey Report 2018

1 INDUSTRY OVERVIEW OF PAINT DRIERS

- 1.1 Definition and Specifications of Paint Driers
 - 1.1.1 Definition of Paint Driers
 - 1.1.2 Specifications of Paint Driers
- 1.2 Classification of Paint Driers
 - 1.2.1 Liquid Driers
 - 1.2.2 Oil Paint Driers
 - 1.2.3 Other
- 1.3 Applications of Paint Driers
 - 1.3.1 Paint and Coating
 - 1.3.2 Construction
 - 1.3.3 Other
- 1.4 Market Segment by Regions
 - 1.4.1 North America
 - 1.4.2 Europe
 - 1.4.3 China
 - 1.4.4 Japan
 - 1.4.5 Southeast Asia
 - 1.4.6 India

2 MANUFACTURING COST STRUCTURE ANALYSIS OF PAINT DRIERS

- 2.1 Raw Material and Suppliers
- 2.2 Manufacturing Cost Structure Analysis of Paint Driers
- 2.3 Manufacturing Process Analysis of Paint Driers
- 2.4 Industry Chain Structure of Paint Driers

3 TECHNICAL DATA AND MANUFACTURING PLANTS ANALYSIS OF PAINT DRIERS

- 3.1 Capacity and Commercial Production Date of Global Paint Driers Major Manufacturers in 2017
- 3.2 Manufacturing Plants Distribution of Global Paint Driers Major Manufacturers in 2017



- 3.3 R&D Status and Technology Source of Global Paint Driers Major Manufacturers in 2017
- 3.4 Raw Materials Sources Analysis of Global Paint Driers Major Manufacturers in 2017

4 GLOBAL PAINT DRIERS OVERALL MARKET OVERVIEW

- 4.1 2013-2018E Overall Market Analysis
- 4.2 Capacity Analysis
 - 4.2.1 2013-2018E Global Paint Driers Capacity and Growth Rate Analysis
 - 4.2.2 2017 Paint Driers Capacity Analysis (Company Segment)
- 4.3 Sales Analysis
 - 4.3.1 2013-2018E Global Paint Driers Sales and Growth Rate Analysis
 - 4.3.2 2017 Paint Driers Sales Analysis (Company Segment)
- 4.4 Sales Price Analysis
 - 4.4.1 2013-2018E Global Paint Driers Sales Price
 - 4.4.2 2017 Paint Driers Sales Price Analysis (Company Segment)

5 PAINT DRIERS REGIONAL MARKET ANALYSIS

- 5.1 North America Paint Driers Market Analysis
 - 5.1.1 North America Paint Driers Market Overview
- 5.1.2 North America 2013-2018E Paint Driers Local Supply, Import, Export, Local Consumption Analysis
 - 5.1.3 North America 2013-2018E Paint Driers Sales Price Analysis
 - 5.1.4 North America 2017 Paint Driers Market Share Analysis
- 5.2 Europe Paint Driers Market Analysis
 - 5.2.1 Europe Paint Driers Market Overview
 - 5.2.2 Europe 2013-2018E Paint Driers Local Supply, Import, Export, Local

Consumption Analysis

- 5.2.3 Europe 2013-2018E Paint Driers Sales Price Analysis
- 5.2.4 Europe 2017 Paint Driers Market Share Analysis
- 5.3 China Paint Driers Market Analysis
 - 5.3.1 China Paint Driers Market Overview
- 5.3.2 China 2013-2018E Paint Driers Local Supply, Import, Export, Local Consumption Analysis
 - 5.3.3 China 2013-2018E Paint Driers Sales Price Analysis
 - 5.3.4 China 2017 Paint Driers Market Share Analysis
- 5.4 Japan Paint Driers Market Analysis
 - 5.4.1 Japan Paint Driers Market Overview



- 5.4.2 Japan 2013-2018E Paint Driers Local Supply, Import, Export, Local Consumption Analysis
- 5.4.3 Japan 2013-2018E Paint Driers Sales Price Analysis
- 5.4.4 Japan 2017 Paint Driers Market Share Analysis
- 5.5 Southeast Asia Paint Driers Market Analysis
 - 5.5.1 Southeast Asia Paint Driers Market Overview
- 5.5.2 Southeast Asia 2013-2018E Paint Driers Local Supply, Import, Export, Local Consumption Analysis
- 5.5.3 Southeast Asia 2013-2018E Paint Driers Sales Price Analysis
- 5.5.4 Southeast Asia 2017 Paint Driers Market Share Analysis
- 5.6 India Paint Driers Market Analysis
 - 5.6.1 India Paint Driers Market Overview
- 5.6.2 India 2013-2018E Paint Driers Local Supply, Import, Export, Local Consumption Analysis
 - 5.6.3 India 2013-2018E Paint Driers Sales Price Analysis
 - 5.6.4 India 2017 Paint Driers Market Share Analysis

6 GLOBAL 2013-2018E PAINT DRIERS SEGMENT MARKET ANALYSIS (BY TYPE)

- 6.1 Global 2013-2018E Paint Driers Sales by Type
- 6.2 Different Types of Paint Driers Product Interview Price Analysis
- 6.3 Different Types of Paint Driers Product Driving Factors Analysis
 - 6.3.1 Liquid Driers Growth Driving Factor Analysis
 - 6.3.2 Oil Paint Driers Growth Driving Factor Analysis
 - 6.3.3 Other Growth Driving Factor Analysis

7 GLOBAL 2013-2018E PAINT DRIERS SEGMENT MARKET ANALYSIS (BY APPLICATION)

- 7.1 Global 2013-2018E Paint Driers Consumption by Application
- 7.2 Different Application of Paint Driers Product Interview Price Analysis
- 7.3 Different Application of Paint Driers Product Driving Factors Analysis
 - 7.3.1 Paint and Coating of Paint Driers Growth Driving Factor Analysis
 - 7.3.2 Construction of Paint Driers Growth Driving Factor Analysis
 - 7.3.3 Other of Paint Driers Growth Driving Factor Analysis

8 MAJOR MANUFACTURERS ANALYSIS OF PAINT DRIERS

8.1 Ege Kimya



- 8.1.1 Company Profile
- 8.1.2 Product Picture and Specifications
- 8.1.2.1 Product A
- 8.1.2.2 Product B
- 8.1.3 Ege Kimya 2017 Paint Driers Sales, Ex-factory Price, Revenue, Gross Margin Analysis
 - 8.1.4 Ege Kimya 2017 Paint Driers Business Region Distribution Analysis
- 8.2 Pai Tai
 - 8.2.1 Company Profile
 - 8.2.2 Product Picture and Specifications
 - 8.2.2.1 Product A
 - 8.2.2.2 Product B
- 8.2.3 Pai Tai 2017 Paint Driers Sales, Ex-factory Price, Revenue, Gross Margin Analysis
- 8.2.4 Pai Tai 2017 Paint Driers Business Region Distribution Analysis
- 8.3 Matrixuniversal
 - 8.3.1 Company Profile
 - 8.3.2 Product Picture and Specifications
 - 8.3.2.1 Product A
 - 8.3.2.2 Product B
- 8.3.3 Matrixuniversal 2017 Paint Driers Sales, Ex-factory Price, Revenue, Gross Margin Analysis
 - 8.3.4 Matrixuniversal 2017 Paint Driers Business Region Distribution Analysis
- 8.4 Maldeep Catalysts
 - 8.4.1 Company Profile
 - 8.4.2 Product Picture and Specifications
 - 8.4.2.1 Product A
 - 8.4.2.2 Product B
- 8.4.3 Maldeep Catalysts 2017 Paint Driers Sales, Ex-factory Price, Revenue, Gross Margin Analysis
- 8.4.4 Maldeep Catalysts 2017 Paint Driers Business Region Distribution Analysis
- 8.5 Comar Chemicals
 - 8.5.1 Company Profile
 - 8.5.2 Product Picture and Specifications
 - 8.5.2.1 Product A
 - 8.5.2.2 Product B
- 8.5.3 Comar Chemicals 2017 Paint Driers Sales, Ex-factory Price, Revenue, Gross Margin Analysis
 - 8.5.4 Comar Chemicals 2017 Paint Driers Business Region Distribution Analysis



8.6 OPTICHEM

- 8.6.1 Company Profile
- 8.6.2 Product Picture and Specifications
 - 8.6.2.1 Product A
 - 8.6.2.2 Product B
- 8.6.3 OPTICHEM 2017 Paint Driers Sales, Ex-factory Price, Revenue, Gross Margin Analysis
- 8.6.4 OPTICHEM 2017 Paint Driers Business Region Distribution Analysis
- 8.7 Bech Chem
 - 8.7.1 Company Profile
 - 8.7.2 Product Picture and Specifications
 - 8.7.2.1 Product A
 - 8.7.2.2 Product B
- 8.7.3 Bech Chem 2017 Paint Driers Sales, Ex-factory Price, Revenue, Gross Margin Analysis
 - 8.7.4 Bech Chem 2017 Paint Driers Business Region Distribution Analysis
- 8.8 Organometal
 - 8.8.1 Company Profile
 - 8.8.2 Product Picture and Specifications
 - 8.8.2.1 Product A
 - 8.8.2.2 Product B
- 8.8.3 Organometal 2017 Paint Driers Sales, Ex-factory Price, Revenue, Gross Margin Analysis
 - 8.8.4 Organometal 2017 Paint Driers Business Region Distribution Analysis
- 8.9 Aryavart Chemicals
 - 8.9.1 Company Profile
 - 8.9.2 Product Picture and Specifications
 - 8.9.2.1 Product A
 - 8.9.2.2 Product B
- 8.9.3 Aryavart Chemicals 2017 Paint Driers Sales, Ex-factory Price, Revenue, Gross Margin Analysis
- 8.9.4 Aryavart Chemicals 2017 Paint Driers Business Region Distribution Analysis
- 8.10 Matrix
 - 8.10.1 Company Profile
 - 8.10.2 Product Picture and Specifications
 - 8.10.2.1 Product A
 - 8.10.2.2 Product B
- 8.10.3 Matrix 2017 Paint Driers Sales, Ex-factory Price, Revenue, Gross Margin Analysis



8.10.4 Matrix 2017 Paint Driers Business Region Distribution Analysis

8.11 Chemie Range

9 DEVELOPMENT TREND OF ANALYSIS OF PAINT DRIERS MARKET

- 9.1 Global Paint Driers Market Trend Analysis
 - 9.1.1 Global 2018-2025 Paint Driers Market Size (Volume and Value) Forecast
 - 9.1.2 Global 2018-2025 Paint Driers Sales Price Forecast
- 9.2 Paint Driers Regional Market Trend
 - 9.2.1 North America 2018-2025 Paint Driers Consumption Forecast
 - 9.2.2 Europe 2018-2025 Paint Driers Consumption Forecast
 - 9.2.3 China 2018-2025 Paint Driers Consumption Forecast
 - 9.2.4 Japan 2018-2025 Paint Driers Consumption Forecast
 - 9.2.5 Southeast Asia 2018-2025 Paint Driers Consumption Forecast
 - 9.2.6 India 2018-2025 Paint Driers Consumption Forecast
- 9.3 Paint Driers Market Trend (Product Type)
- 9.4 Paint Driers Market Trend (Application)

10 PAINT DRIERS MARKETING TYPE ANALYSIS

- 10.1 Paint Driers Regional Marketing Type Analysis
- 10.2 Paint Driers International Trade Type Analysis
- 10.3 Traders or Distributors with Contact Information of Paint Driers by Region
- 10.4 Paint Driers Supply Chain Analysis

11 CONSUMERS ANALYSIS OF PAINT DRIERS

- 11.1 Consumer 1 Analysis
- 11.2 Consumer 2 Analysis
- 11.3 Consumer 3 Analysis
- 11.4 Consumer 4 Analysis

12 CONCLUSION OF THE GLOBAL PAINT DRIERS MARKET PROFESSIONAL SURVEY REPORT 2017

Methodology Analyst Introduction Data Source



The report requires updating with new data and is sent in 2-3 business days after order is placed.



List Of Tables

LIST OF TABLES AND FIGURES

Figure Picture of Paint Driers

Table Product Specifications of Paint Driers

Table Classification of Paint Driers

Figure Global Production Market Share of Paint Driers by Type in 2017

Figure Liquid Driers Picture

Table Major Manufacturers of Liquid Driers

Figure Oil Paint Driers Picture

Table Major Manufacturers of Oil Paint Driers

Figure Other Picture

Table Major Manufacturers of Other

Table Applications of Paint Driers

Figure Global Consumption Volume Market Share of Paint Driers by Application in 2017

Figure Paint and Coating Examples

Table Major Consumers in Paint and Coating

Figure Construction Examples

Table Major Consumers in Construction

Figure Other Examples

Table Major Consumers in Other

Figure Market Share of Paint Driers by Regions

Figure North America Paint Driers Market Size (Million USD) (2013-2025)

Figure Europe Paint Driers Market Size (Million USD) (2013-2025)

Figure China Paint Driers Market Size (Million USD) (2013-2025)

Figure Japan Paint Driers Market Size (Million USD) (2013-2025)

Figure Southeast Asia Paint Driers Market Size (Million USD) (2013-2025)

Figure India Paint Driers Market Size (Million USD) (2013-2025)

Table Paint Driers Raw Material and Suppliers

Table Manufacturing Cost Structure Analysis of Paint Driers in 2017

Figure Manufacturing Process Analysis of Paint Driers

Figure Industry Chain Structure of Paint Driers

Table Capacity and Commercial Production Date of Global Paint Driers Major

Manufacturers in 2017

Table Manufacturing Plants Distribution of Global Paint Driers Major Manufacturers in 2017

Table R&D Status and Technology Source of Global Paint Driers Major Manufacturers in 2017



Table Raw Materials Sources Analysis of Global Paint Driers Major Manufacturers in 2017

Table Global Capacity, Sales, Price, Cost, Sales Revenue (M USD) and Gross Margin of Paint Driers 2013-2018E

Figure Global 2013-2018E Paint Driers Market Size (Volume) and Growth Rate

Figure Global 2013-2018E Paint Driers Market Size (Value) and Growth Rate

Table 2013-2018E Global Paint Driers Capacity and Growth Rate

Table 2017 Global Paint Driers Capacity (K MT) List (Company Segment)

Table 2013-2018E Global Paint Driers Sales (K MT) and Growth Rate

Table 2017 Global Paint Driers Sales (K MT) List (Company Segment)

Table 2013-2018E Global Paint Driers Sales Price (USD/MT)

Table 2017 Global Paint Driers Sales Price (USD/MT) List (Company Segment)

Figure North America Capacity Overview

Table North America Supply, Import, Export and Consumption (K MT) of Paint Driers 2013-2018E

Figure North America 2013-2018E Paint Driers Sales Price (USD/MT)

Figure North America 2017 Paint Driers Sales Market Share

Figure Europe Capacity Overview

Table Europe Supply, Import, Export and Consumption (K MT) of Paint Driers 2013-2018E

Figure Europe 2013-2018E Paint Driers Sales Price (USD/MT)

Figure Europe 2017 Paint Driers Sales Market Share

Figure China Capacity Overview

Table China Supply, Import, Export and Consumption (K MT) of Paint Driers 2013-2018E

Figure China 2013-2018E Paint Driers Sales Price (USD/MT)

Figure China 2017 Paint Driers Sales Market Share

Figure Japan Capacity Overview

Table Japan Supply, Import, Export and Consumption (K MT) of Paint Driers 2013-2018E

Figure Japan 2013-2018E Paint Driers Sales Price (USD/MT)

Figure Japan 2017 Paint Driers Sales Market Share

Figure Southeast Asia Capacity Overview

Table Southeast Asia Supply, Import, Export and Consumption (K MT) of Paint Driers 2013-2018E

Figure Southeast Asia 2013-2018E Paint Driers Sales Price (USD/MT)

Figure Southeast Asia 2017 Paint Driers Sales Market Share

Figure India Capacity Overview

Table India Supply, Import, Export and Consumption (K MT) of Paint Driers 2013-2018E



Figure India 2013-2018E Paint Driers Sales Price (USD/MT)

Figure India 2017 Paint Driers Sales Market Share

Table Global 2013-2018E Paint Driers Sales (K MT) by Type

Table Different Types Paint Driers Product Interview Price

Table Global 2013-2018E Paint Driers Sales (K MT) by Application

Table Different Application Paint Driers Product Interview Price

Table Ege Kimya Information List

Table Product Overview

Table 2017 Ege Kimya Paint Driers Revenue (Million USD), Sales (K MT), Ex-factory Price (USD/MT)

Figure 2017 Ege Kimya Paint Driers Business Region Distribution

Table Pai Tai Information List

Table Product Overview

Table 2017 Pai Tai Paint Driers Revenue (Million USD), Sales (K MT), Ex-factory Price (USD/MT)

Figure 2017 Pai Tai Paint Driers Business Region Distribution

Table Matrixuniversal Information List

Table Product Overview

Table 2017 Matrixuniversal Paint Driers Revenue (Million USD), Sales (K MT), Exfactory Price (USD/MT)

Figure 2017 Matrixuniversal Paint Driers Business Region Distribution

Table Maldeep Catalysts Information List

Table Product Overview

Table 2017 Maldeep Catalysts Paint Driers Revenue (Million USD), Sales (K MT), Exfactory Price (USD/MT)

Figure 2017 Maldeep Catalysts Paint Driers Business Region Distribution

Table Comar Chemicals Information List

Table Product Overview

Table 2017 Comar Chemicals Paint Driers Revenue (Million USD), Sales (K MT), Exfactory Price (USD/MT)

Figure 2017 Comar Chemicals Paint Driers Business Region Distribution

Table OPTICHEM Information List

Table Product Overview

Table 2017 OPTICHEM Paint Driers Revenue (Million USD), Sales (K MT), Ex-factory Price (USD/MT)

Figure 2017 OPTICHEM Paint Driers Business Region Distribution

Table Bech Chem Information List

Table Product Overview

Table 2017 Bech Chem Paint Driers Revenue (Million USD), Sales (K MT), Ex-factory



Price (USD/MT)

Figure 2017 Bech Chem Paint Driers Business Region Distribution

Table Organometal Information List

Table Product Overview

Table 2017 Organometal Paint Driers Revenue (Million USD), Sales (K MT), Ex-factory Price (USD/MT)

Figure 2017 Organometal Paint Driers Business Region Distribution

Table Aryavart Chemicals Information List

Table Product Overview

Table 2017 Aryavart Chemicals Paint Driers Revenue (Million USD), Sales (K MT), Exfactory Price (USD/MT)

Figure 2017 Aryavart Chemicals Paint Driers Business Region Distribution

Table Matrix Information List

Table Product Overview

Table 2017 Matrix Paint Driers Revenue (Million USD), Sales (K MT), Ex-factory Price (USD/MT)

Figure 2017 Matrix Paint Driers Business Region Distribution

Table Chemie Range Information List

Figure Global 2018-2025 Paint Driers Market Size (K MT) and Growth Rate Forecast Figure Global 2018-2025 Paint Driers Market Size (Million USD) and Growth Rate

Forecast

Figure Global 2018-2025 Paint Driers Sales Price (USD/MT) Forecast

Figure North America 2018-2025 Paint Driers Consumption Volume (K MT) and Growth Rate Forecast

Figure China 2018-2025 Paint Driers Consumption Volume (K MT) and Growth Rate Forecast

Figure Europe 2018-2025 Paint Driers Consumption Volume (K MT) and Growth Rate Forecast

Figure Southeast Asia 2018-2025 Paint Driers Consumption Volume (K MT) and Growth Rate Forecast

Figure Japan 2018-2025 Paint Driers Consumption Volume (K MT) and Growth Rate Forecast

Figure India 2018-2025 Paint Driers Consumption Volume (K MT) and Growth Rate Forecast

Table Global Sales Volume (K MT) of Paint Driers by Type 2018-2025

Table Global Consumption Volume (K MT) of Paint Driers by Application 2018-2025

Table Traders or Distributors with Contact Information of Paint Driers by Region



I would like to order

Product name: Global Paint Driers Market Professional Survey Report 2018

Product link: https://marketpublishers.com/r/G6CACDA1D43EN.html

Price: US\$ 3,500.00 (Single User License / Electronic Delivery)

If you want to order Corporate License or Hard Copy, please, contact our Customer

Service:

info@marketpublishers.com

Payment

To pay by Credit Card (Visa, MasterCard, American Express, PayPal), please, click button on product page https://marketpublishers.com/r/G6CACDA1D43EN.html

To pay by Wire Transfer, please, fill in your contact details in the form below:

First name:	
Last name:	
Email:	
Company:	
Address:	
City:	
Zip code:	
Country:	
Tel:	
Fax:	
Your message:	
	**All fields are required
	Custumer signature

Please, note that by ordering from marketpublishers.com you are agreeing to our Terms & Conditions at https://marketpublishers.com/docs/terms.html

To place an order via fax simply print this form, fill in the information below and fax the completed form to +44 20 7900 3970