

Global P-Series Glycol Ethers Market Research Report 2021

https://marketpublishers.com/r/GCF894580E1EN.html

Date: August 2016

Pages: 108

Price: US\$ 2,900.00 (Single User License)

ID: GCF894580E1EN

Abstracts

Notes:

Production, means the output of P-Series Glycol Ethers

Revenue, means the sales value of P-Series Glycol Ethers

This report studies P-Series Glycol Ethers in Global market, especially in North America, Europe, China, Japan, Southeast Asia and India, focuses on top manufacturers in global market, with Production, price, revenue and market share for each manufacturer, covering

BASF SE

BP plc

Eastman Chemical Company

Honeywe

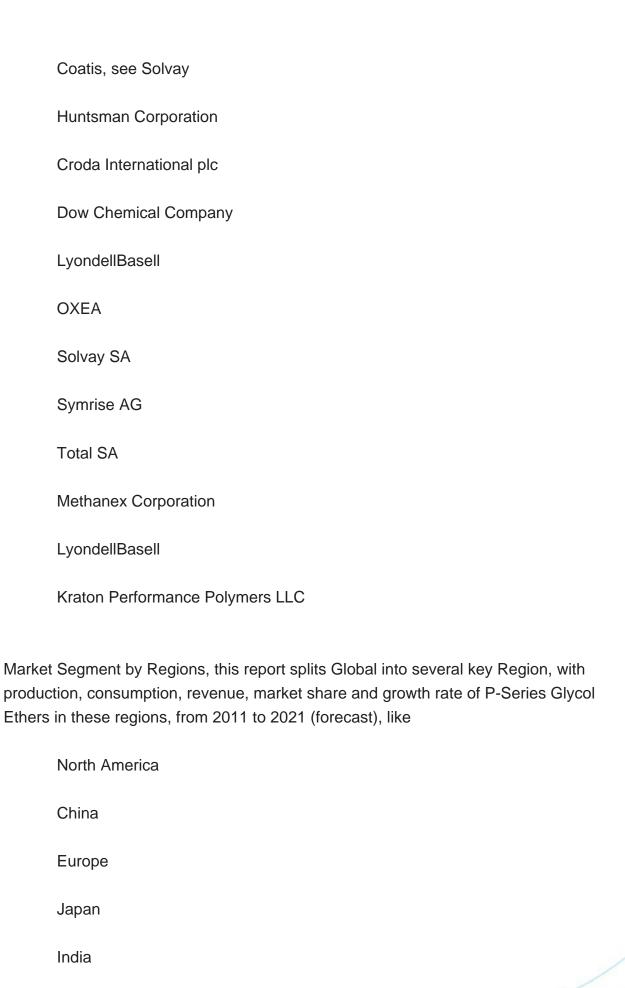
Chalmette Refining

Arkema SA

Chevron Phillips Chemical Company LLC

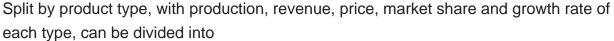
Dow Chemical Company

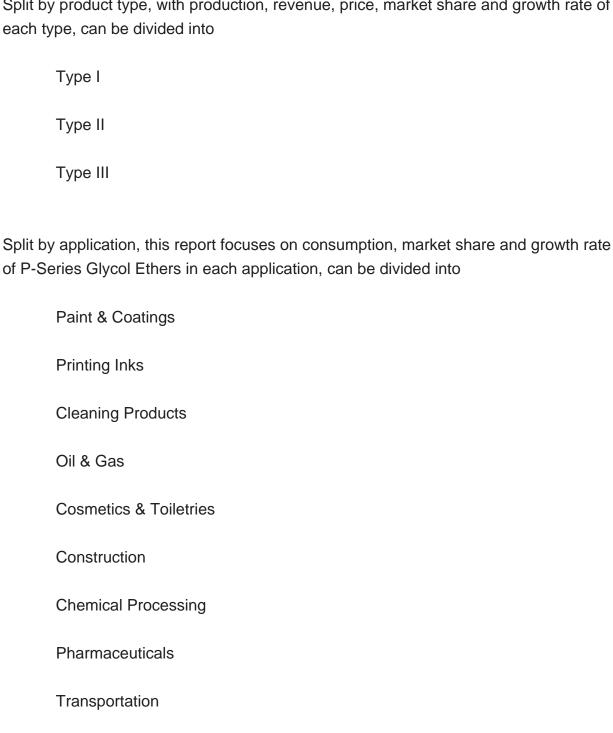






Southeast Asia





Asphalt Production



Contents

Global P-Series Glycol Ethers Market Research Report 2021

1 P-SERIES GLYCOL ETHERS OVERVIEW

- 1.1 Product Overview and Scope of P-Series Glycol Ethers
- 1.2 P-Series Glycol Ethers Segment by Types
 - 1.2.1 Global Production Market Share of P-Series Glycol Ethers by Type in 2015
 - 1.2.2 Type I Overview and Price
 - 1.2.2.1 Type I Overview
 - 1.2.2.2 Type I Growth Rate
 - 1.2.3 Type II
 - 1.2.3.1 Type I Overview
 - 1.2.3.2 Type II Growth Rate
 - 1.2.4 Type III
 - 1.2.4.1 Type I Overview
 - 1.2.4.2 Type II Growth Rate
- 1.3 P-Series Glycol Ethers Segment by Application
- 1.3.1 P-Series Glycol Ethers Consumption Market Share by Application in 2015
- 1.3.2 Paint & Coatings and Major Clients (Buyers) List
- 1.3.3 Printing Inks and Major Clients (Buyers) List
- 1.3.4 Cleaning Products and Major Clients (Buyers) List
- 1.3.5 Oil & Gas and Major Clients (Buyers) List
- 1.3.6 Cosmetics & Toiletries and Major Clients (Buyers) List
- 1.3.7 Construction and Major Clients (Buyers) List
- 1.3.8 Chemical Processing and Major Clients (Buyers) List
- 1.3.9 Pharmaceuticals and Major Clients (Buyers) List
- 1.3.10 Transportation and Major Clients (Buyers) List
- 1.3.11 Asphalt Production and Major Clients (Buyers) List
- 1.4 P-Series Glycol Ethers Market by Region
 - 1.4.1 North America Status and Prospect (2011-2021)
 - 1.4.2 China Status and Prospect (2011-2021)
 - 1.4.3 Europe Status and Prospect (2011-2021)
 - 1.4.4 Japan Status and Prospect (2011-2021)
 - 1.4.5 India Status and Prospect (2011-2021)
- 1.4.6 Southeast Asia Status and Prospect (2011-2021)
- 1.5 Global Market Size (Value and Volume) of P-Series Glycol Ethers (2011-2021)
- 1.5.1 Global P-Series Glycol Ethers Production and Revenue (2011-2021)



- 1.5.2 Global P-Series Glycol Ethers Production and Growth Rate (2011-2021)
- 1.5.3 Global P-Series Glycol Ethers Revenue and Growth Rate (2011-2021)

2 GLOBAL P-SERIES GLYCOL ETHERS MARKET COMPETITION BY MANUFACTURERS

- 2.1 Global P-Series Glycol Ethers Production and Share by Manufacturers (2015 and 2016)
- 2.2 Global P-Series Glycol Ethers Revenue and Share by Manufacturers (2015 and 2016)
- 2.3 Global P-Series Glycol Ethers Average Price by Manufacturers (2015 and 2016)
- 2.4 Manufacturers P-Series Glycol Ethers Manufacturing Base Distribution and Product Type
- 2.5 Competitive Situation and Trends
 - 2.5.1 Expansions
 - 2.5.2 New Product Launches
 - 2.5.3 Acquisitions
 - 2.5.4 Other Developments

3 GLOBAL P-SERIES GLYCOL ETHERS ANALYSIS BY REGION

- 3.1 Global P-Series Glycol Ethers Production, Revenue and Market Share by Region (2011-2021)
 - 3.1.1 Global P-Series Glycol Ethers Production Market Share by Region (2011-2021)
- 3.1.2 Global P-Series Glycol Ethers Revenue Market Share by Region (2011-2021)
- 3.2 Global P-Series Glycol Ethers Consumption by Region (2011-2021)
- 3.3 North America
- 3.3.1 North America P-Series Glycol Ethers Production, Revenue and Price (2011-2021)
- 3.3.2 North America P-Series Glycol Ethers Production, Revenue and Growth Rate (2011-2021)
- 3.4 Europe
 - 3.4.1 Europe P-Series Glycol Ethers Production, Revenue and Price (2011-2021)
- 3.4.2 Europe P-Series Glycol Ethers Production, Revenue and Growth Rate (2011-2021)
- 3.5 China
 - 3.5.1 China P-Series Glycol Ethers Production, Revenue and Price (2011-2021)
- 3.5.2 China P-Series Glycol Ethers Production, Revenue and Growth Rate (2011-2021)



3.6 Japan

- 3.6.1 Japan P-Series Glycol Ethers Production, Revenue and Price (2011-2021)
- 3.6.2 Japan P-Series Glycol Ethers Production, Revenue and Growth Rate (2011-2021)
- 3.7 India
 - 3.7.1 India P-Series Glycol Ethers Production, Revenue and Price (2011-2021)
- 3.7.2 India P-Series Glycol Ethers Production, Revenue and Growth Rate (2011-2021)
- 3.8 Southeast Asia
- 3.8.1 Southeast Asia P-Series Glycol Ethers Production, Revenue and Price (2011-2021)
- 3.8.2 Southeast Asia P-Series Glycol Ethers Production, Revenue and Growth Rate (2011-2021)

4 GLOBAL P-SERIES GLYCOL ETHERS ANALYSIS BY TYPE

- 4.1 Global P-Series Glycol Ethers Production, Revenue, Market Share and Growth Rate by Type (2011-2021)
- 4.1.1 Global P-Series Glycol Ethers Production and Market Share by Type (2011-2021)
- 4.1.2 Global P-Series Glycol Ethers Revenue, Market Share and Growth Rate by Type (2011-2021)
- 4.2 Type I Production, Revenue, Price and Growth (2011-2021)
- 4.3 Type II Production, Revenue, Price and Growth (2011-2021)
- 4.4 Type III Production, Revenue, Price and Growth (2011-2021)

5 GLOBAL P-SERIES GLYCOL ETHERS MARKET ANALYSIS BY APPLICATION

- 5.1 Global P-Series Glycol Ethers Consumption and Market Share by Application (2011-2021)
- 5.2 Major Regions P-Series Glycol Ethers Consumption by Application in 2015 and 2016
 - 5.2.1 North America P-Series Glycol Ethers Consumption by Application
 - 5.2.2 Europe P-Series Glycol Ethers Consumption by Application
 - 5.2.3 China P-Series Glycol Ethers Consumption by Application
 - 5.2.4 Japan P-Series Glycol Ethers Consumption by Application
 - 5.2.5 India P-Series Glycol Ethers Consumption by Application
 - 5.2.6 Southeast Asia P-Series Glycol Ethers Consumption by Application
- 5.3 Global P-Series Glycol Ethers Consumption Growth Rate by Application (2011-2021)



- 5.4 Market Drivers and Opportunities
 - 5.4.1 Potential Applications
 - 5.4.2 Emerging Markets/Countries

6 GLOBAL P-SERIES GLYCOL ETHERS MANUFACTURERS ANALYSIS

- 6.1 BASF SE
 - 6.1.1 Company Basic Information, Manufacturing Base and Competitors
 - 6.1.2 P-Series Glycol Ethers Product Type and Technology
 - 6.1.2.1 Type I
 - 6.1.2.2 Type II
 - 6.1.2.3 Type III
 - 6.1.3 BASF SE Capacity, Revenue, Price of P-Series Glycol Ethers (2015 and 2016)
- 6.2 BP plc
 - 6.2.1 Company Basic Information, Manufacturing Base and Competitors
 - 6.2.2 P-Series Glycol Ethers Product Type and Technology
 - 6.2.2.1 Type I
 - 6.2.2.2 Type II
 - 6.2.2.3 Type III
 - 6.2.3 BP plc Production, Revenue, Price of P-Series Glycol Ethers (2015 and 2016)
- 6.3 Eastman Chemical Company
 - 6.3.1 Company Basic Information, Manufacturing Base and Competitors
 - 6.3.2 P-Series Glycol Ethers Product Type and Technology
 - 6.3.2.1 Type I
 - 6.3.2.2 Type II
 - 6.3.2.3 Type III
- 6.3.3 Eastman Chemical Company Capacity, Revenue, Price of P-Series Glycol Ethers (2015 and 2016)
- 6.4 Honeywe
 - 6.4.1 Company Basic Information, Manufacturing Base and Competitors
 - 6.4.2 P-Series Glycol Ethers Product Type and Technology
 - 6.4.2.1 Type I
 - 6.4.2.2 Type II
 - 6.4.3 Honeywe Capacity, Revenue, Price of P-Series Glycol Ethers (2015 and 2016)
- 6.5 Chalmette Refining
 - 6.5.1 Company Basic Information, Manufacturing Base and Competitors
 - 6.5.2 P-Series Glycol Ethers Product Type and Technology
 - 6.5.2.1 Type I
 - 6.5.2.2 Type II



- 6.5.3 Chalmette Refining Capacity, Revenue, Price of P-Series Glycol Ethers (2015 and 2016)
- 6.6 Arkema SA
 - 6.6.1 Company Basic Information, Manufacturing Base and Competitors
 - 6.6.2 P-Series Glycol Ethers Product Type and Technology
 - 6.6.2.1 Type I
 - 6.6.2.2 Type II
 - 6.6.3 Arkema SA Capacity, Revenue, Price of P-Series Glycol Ethers (2015 and 2016)
- 6.7 Chevron Phillips Chemical Company LLC
 - 6.7.1 Company Basic Information, Manufacturing Base and Competitors
 - 6.7.2 P-Series Glycol Ethers Product Type and Technology
 - 6.7.2.1 Type I
 - 6.7.2.2 Type II
- 6.7.3 Chevron Phillips Chemical Company LLC Capacity, Revenue, Price of P-Series Glycol Ethers (2015 and 2016)
- 6.8 Dow Chemical Company
 - 6.8.1 Company Basic Information, Manufacturing Base and Competitors
 - 6.8.2 P-Series Glycol Ethers Product Type and Technology
 - 6.8.2.1 Type I
 - 6.8.2.2 Type II
- 6.8.3 Dow Chemical Company Capacity, Revenue, Price of P-Series Glycol Ethers (2015 and 2016)
- 6.9 Coatis, see Solvay
 - 6.9.1 Company Basic Information, Manufacturing Base and Competitors
 - 6.9.2 P-Series Glycol Ethers Product Type and Technology
 - 6.9.2.1 Type I
 - 6.9.2.2 Type II
- 6.9.3 Coatis, see Solvay Capacity, Revenue, Price of P-Series Glycol Ethers (2015 and 2016)
- 6.10 Huntsman Corporation
 - 6.10.1 Company Basic Information, Manufacturing Base and Competitors
 - 6.10.2 P-Series Glycol Ethers Product Type and Technology
 - 6.10.2.1 Type I
 - 6.10.2.2 Type II
- 6.10.3 Huntsman Corporation Capacity, Revenue, Price of P-Series Glycol Ethers (2015 and 2016)
- 6.11 Croda International plc
- 6.12 Dow Chemical Company
- 6.13 LyondellBasell



- 6.14 OXEA
- 6.15 Solvay SA
- 6.16 Symrise AG
- 6.17 Total SA
- 6.18 Methanex Corporation
- 6.19 LyondellBasell
- 6.20 Kraton Performance Polymers LLC

7 P-SERIES GLYCOL ETHERS TECHNOLOGY AND DEVELOPMENT TREND

- 7.1 P-Series Glycol Ethers Key Raw Materials Analysis
 - 7.1.1 Key Raw Materials
 - 7.1.2 Raw Materials Supply Relationship
 - 7.1.3 Key Suppliers of Raw Materials
- 7.2 P-Series Glycol Ethers Technology and Trend Analysis
 - 7.2.1 Manufacturing Process of P-Series Glycol Ethers
 - 7.2.2 Technology Development Trend

8 RESEARCH FINDINGS AND CONCLUSION



List Of Tables

LIST OF TABLES AND FIGURES

Figure Picture of P-Series Glycol Ethers

Figure Global Production Market Share of P-Series Glycol Ethers by Type in 2015

Table P-Series Glycol Ethers Product Types of by Manufacturers

Figure Product Picture of Type I

Figure Type I Growth Rate (2011-2021)

Figure Product Picture of Type II

Figure Type II Growth Rate (2011-2021)

Figure Product Picture of Type III

Figure Type III Growth Rate (2011-2021)

Table P-Series Glycol Ethers Consumption Market Share by Applications in 2015 and 2016

Table P-Series Glycol Ethers Major Clients (Buyers) List in Paint & Coatings

Table P-Series Glycol Ethers Major Clients (Buyers) List in Printing Inks

Table P-Series Glycol Ethers Major Clients (Buyers) List in Cleaning Products

Table P-Series Glycol Ethers Major Clients (Buyers) List in Oil & Gas

Table P-Series Glycol Ethers Major Clients (Buyers) List in Cosmetics & Toiletries

Table P-Series Glycol Ethers Major Clients (Buyers) List in Construction

Table P-Series Glycol Ethers Major Clients (Buyers) List in Chemical Processing

Table P-Series Glycol Ethers Major Clients (Buyers) List in Pharmaceuticals

Table P-Series Glycol Ethers Major Clients (Buyers) List in Transportation

Table P-Series Glycol Ethers Major Clients (Buyers) List in Asphalt Production

Figure North America P-Series Glycol Ethers Production and Growth Rate (2011-2021)

Figure North America P-Series Glycol Ethers Consumption and Growth Rate (2011-2021)

Figure China P-Series Glycol Ethers Production and Growth Rate (2011-2021)

Figure China P-Series Glycol Ethers Consumption and Growth Rate (2011-2021)

Figure Europe P-Series Glycol Ethers Production and Growth Rate (2011-2021)

Figure Europe P-Series Glycol Ethers Consumption and Growth Rate (2011-2021)

Figure Japan P-Series Glycol Ethers Production and Growth Rate (2011-2021)

Figure Japan P-Series Glycol Ethers Consumption and Growth Rate (2011-2021)

Figure India P-Series Glycol Ethers Production and Growth Rate (2011-2021)

Figure India P-Series Glycol Ethers Consumption and Growth Rate (2011-2021)

Figure Southeast Asia P-Series Glycol Ethers Production and Growth Rate (2011-2021)

Figure Southeast Asia P-Series Glycol Ethers Consumption and Growth Rate (2011-2021)



Table Global P-Series Glycol Ethers Capacity, Production and Revenue (2011-2021) Figure Global P-Series Glycol Ethers Capacity, Production and Growth Rate (2011-2021)

Figure Global P-Series Glycol Ethers Revenue and Growth Rate (2011-2021)

Table Global P-Series Glycol Ethers Capacity of Key Manufacturers (2015 and 2016)

Table Global P-Series Glycol Ethers Production of Key Manufacturers (2015 and 2016)

Table Global P-Series Glycol Ethers Production Share by Manufacturers (2015 and 2016)

Figure 2015 P-Series Glycol Ethers Production Share by Manufacturers

Figure 2016 P-Series Glycol Ethers Production Share by Manufacturers

Table Global P-Series Glycol Ethers Revenue by Manufacturers (2015 and 2016)

Table Global P-Series Glycol Ethers Revenue Share by Manufacturers (2015 and 2016)

Table 2015 Global P-Series Glycol Ethers Revenue Share by Manufacturers

Table 2016 Global P-Series Glycol Ethers Revenue Share by Manufacturers

Table Global Market P-Series Glycol Ethers Average Price of Key Manufacturers (2015 and 2016)

Table Manufacturers P-Series Glycol Ethers Manufacturing Base Distribution and Product Type

Table Global P-Series Glycol Ethers Production Market by Region (2011-2021)

Figure Global P-Series Glycol Ethers Production Market by Region (2011-2021)

Figure Global P-Series Glycol Ethers Production Market Share by Region (2011-2021)

Figure 2015 Global P-Series Glycol Ethers Production Market Share by Region

Table Global P-Series Glycol Ethers Revenue Market by Region (2011-2021)

Table Global P-Series Glycol Ethers Revenue Market Share by Region (2011-2021)

Table 2015 Global P-Series Glycol Ethers Revenue Market Share by Region

Table Global P-Series Glycol Ethers Consumption Market by Region (2011-2021)

Table Global P-Series Glycol Ethers Consumption Market Share by Region (2011-2021)

Figure Global P-Series Glycol Ethers Consumption Market Share by Region (2011-2021)

Figure 2015 Global P-Series Glycol Ethers Consumption Market Share by Region Table North America P-Series Glycol Ethers Production, Revenue and Price (2011-2021)

Figure North America P-Series Glycol Ethers Production, Revenue and Growth Rate (2011-2021)

Table Europe P-Series Glycol Ethers Production, Revenue and Price (2011-2021) Figure Europe P-Series Glycol Ethers Production, Revenue and Growth Rate (2011-2021)

Table China P-Series Glycol Ethers Production, Revenue and Price (2011-2021) Figure China P-Series Glycol Ethers Production, Revenue and Growth Rate



(2011-2021)

Table Japan P-Series Glycol Ethers Production, Revenue and Price (2011-2021)

Figure Japan P-Series Glycol Ethers Production, Revenue and Growth Rate (2011-2021)

Table India P-Series Glycol Ethers Production, Revenue and Price (2011-2021)

Figure India P-Series Glycol Ethers Production, Revenue and Growth Rate (2011-2021)

Table Southeast Asia P-Series Glycol Ethers Production, Revenue and Price (2011-2021)

Figure Southeast Asia P-Series Glycol Ethers Production, Revenue and Growth Rate (2011-2021)

Table Global P-Series Glycol Ethers Production by Type (2011-2021)

Table Global P-Series Glycol Ethers Production Share by Type (2011-2021)

Figure Production Market Share of P-Series Glycol Ethers by Type (2011-2021)

Figure 2015 Production Market Share of P-Series Glycol Ethers by Type

Figure Global P-Series Glycol Ethers Production Growth Rate by Type (2011-2021)

Table Global P-Series Glycol Ethers Revenue by Type (2011-2021)

Table Global P-Series Glycol Ethers Revenue Share by Type (2011-2021)

Figure Global P-Series Glycol Ethers Revenue Growth Rate by Type (2011-2021)

Figure Type I Production, Revenue and Growth (2011-2021)

Figure Type I Price Trend (2011-2021)

Figure Type II Production, Revenue and Growth (2011-2021)

Figure Type II Price Trend (2011-2021)

Figure Type III Production, Revenue and Growth (2011-2021)

Figure Type III Price Trend (2011-2021)

Table Global P-Series Glycol Ethers Consumption by Application (2011-2021)

Table Global P-Series Glycol Ethers Consumption Market Share by Application (2011-2021)

Figure Global P-Series Glycol Ethers Consumption Market Share by Application in 2015 Figure Global P-Series Glycol Ethers Consumption Market Share by Application in 2021 Table North America P-Series Glycol Ethers Consumption by Application (2015 and 2016)

Table Europe P-Series Glycol Ethers Consumption by Application (2015 and 2016)

Table China P-Series Glycol Ethers Consumption by Application (2015 and 2016)

Table Japan P-Series Glycol Ethers Consumption by Application (2015 and 2016)

Table India P-Series Glycol Ethers Consumption by Application (2015 and 2016)

Table Southeast Asia P-Series Glycol Ethers Consumption by Application (2015 and 2016)

Table Global P-Series Glycol Ethers Consumption Growth Rate by Application (2011-2021)



Figure Global P-Series Glycol Ethers Consumption Growth Rate by Application (2011-2021)

Table BASF SE Basic Information List

Table P-Series Glycol Ethers Capacity, Production, Revenue, Price of BASF SE (2015 and 2016)

Table BP plc Basic Information List

Table P-Series Glycol Ethers Capacity, Production, Revenue, Price of BP plc (2015 and 2016)

Table Eastman Chemical Company Basic Information List

Table P-Series Glycol Ethers Capacity, Production, Revenue, Price of Eastman Chemical Company (2015 and 2016)

Table Honeywe Basic Information List

Table P-Series Glycol Ethers Capacity, Production, Revenue, Price of Honeywe (2015 and 2016)

Table Chalmette Refining Basic Information List

Table P-Series Glycol Ethers Capacity, Production, Revenue, Price of Chalmette Refining (2015 and 2016)

Table Arkema SA Basic Information List

Table P-Series Glycol Ethers Capacity, Production, Revenue, Price of Arkema SA (2015 and 2016)

Table Chevron Phillips Chemical Company LLC Basic Information List

Table P-Series Glycol Ethers Capacity, Production, Revenue, Price of Chevron Phillips Chemical Company LLC (2015 and 2016)

Table Dow Chemical Company Basic Information List

Table P-Series Glycol Ethers Capacity, Production, Revenue, Price of Dow Chemical Company (2015 and 2016)

Table Coatis, see Solvay Basic Information List

Table P-Series Glycol Ethers Capacity, Production, Revenue, Price of Coatis, see Solvay (2015 and 2016)

Table Huntsman Corporation Basic Information List

Table P-Series Glycol Ethers Capacity, Production, Revenue, Price of Huntsman Corporation (2015 and 2016)

Table Croda International plc Basic Information List

Table P-Series Glycol Ethers Capacity, Production, Revenue, Price of Croda International plc (2015 and 2016)

Table Dow Chemical Company Basic Information List

Table P-Series Glycol Ethers Capacity, Production, Revenue, Price of Dow Chemical Company (2015 and 2016)

Table LyondellBasell Basic Information List



Table P-Series Glycol Ethers Capacity, Production, Revenue, Price of LyondellBasell (2015 and 2016)

Table OXEA Basic Information List

Table P-Series Glycol Ethers Capacity, Production, Revenue, Price of OXEA (2015 and 2016)

Table Solvay SA Basic Information List

Table P-Series Glycol Ethers Capacity, Production, Revenue, Price of Solvay SA (2015 and 2016)

Table Symrise AG Basic Information List

Table P-Series Glycol Ethers Capacity, Production, Revenue, Price of Symrise AG (2015 and 2016)

Table Total SA Basic Information List

Table P-Series Glycol Ethers Capacity, Production, Revenue, Price of Total SA (2015 and 2016)

Table Methanex Corporation Basic Information List

Table P-Series Glycol Ethers Capacity, Production, Revenue, Price of Methanex Corporation (2015 and 2016)

Table LyondellBasell Basic Information List

Table P-Series Glycol Ethers Capacity, Production, Revenue, Price of LyondellBasell (2015 and 2016)

Table Kraton Performance Polymers LLC Basic Information List

Table P-Series Glycol Ethers Capacity, Production, Revenue, Price of Kraton

Performance Polymers LLC (2015 and 2016)

Table Production Base and Market Concentration Rate of Raw Material

Table Key Suppliers of Raw Materials



I would like to order

Product name: Global P-Series Glycol Ethers Market Research Report 2021

Product link: https://marketpublishers.com/r/GCF894580E1EN.html

Price: US\$ 2,900.00 (Single User License / Electronic Delivery)

If you want to order Corporate License or Hard Copy, please, contact our Customer

Service:

info@marketpublishers.com

Payment

To pay by Credit Card (Visa, MasterCard, American Express, PayPal), please, click button on product page https://marketpublishers.com/r/GCF894580E1EN.html

To pay by Wire Transfer, please, fill in your contact details in the form below:

First name:	
Last name:	
Email:	
Company:	
Address:	
City:	
Zip code:	
Country:	
Tel:	
Fax:	
Your message:	
	**All fields are required
	Custumer signature

Please, note that by ordering from marketpublishers.com you are agreeing to our Terms & Conditions at https://marketpublishers.com/docs/terms.html

To place an order via fax simply print this form, fill in the information below and fax the completed form to +44 20 7900 3970