

Global Orthopedic Devices Market Research Report 2021

https://marketpublishers.com/r/G3CDAEF5526EN.html

Date: July 2016


Pages: 130

Price: US\$ 2,900.00 (Single User License)

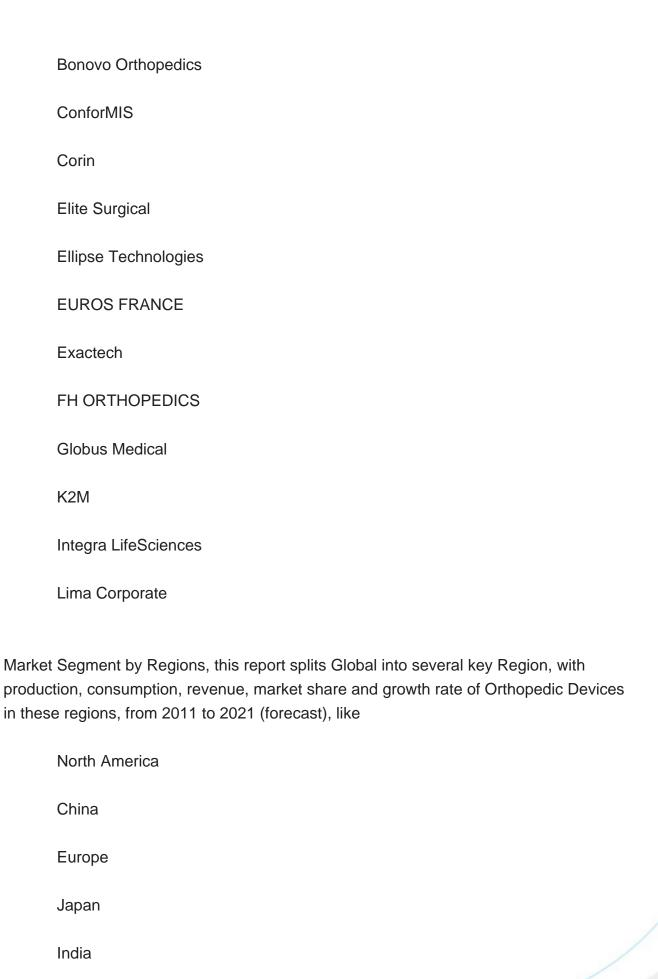
ID: G3CDAEF5526EN

Abstracts

This report studies Orthopedic Devices in Global market, especially in North America, Europe, China, Japan, Southeast Asia and India, focuses on top manufacturers in global market, with sales, price, revenue and market share for each manufacturer, covering



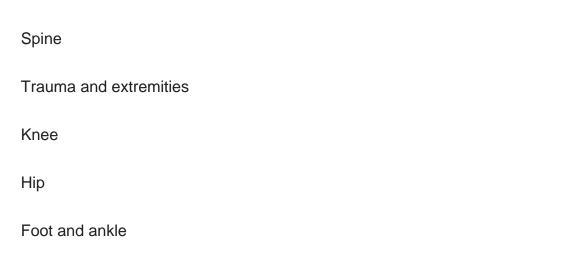






Southeast Asia

Split by product type, with production, revenue, price, market share and growth rate of each type, can be divided into



Split by application, this report focuses on consumption, market share and growth rate of Orthopedic Devices in each application, can be divided into

Application 1

Application 2

Application 3



Contents

Global Orthopedic Devices Market Research Report 2021

1 ORTHOPEDIC DEVICES OVERVIEW

- 1.1 Product Overview and Scope of Orthopedic Devices
- 1.2 Orthopedic Devices Segment by Types
 - 1.2.1 Global Production Market Share of Orthopedic Devices by Type in 2015
 - 1.2.2 Spine Overview and Price
 - 1.2.2.1 Spine Overview
 - 1.2.2.2 Spine Price List in 2015 and 2016
 - 1.2.3 Trauma and extremities
 - 1.2.3.1 Trauma and extremities Overview
 - 1.2.3.2 Trauma and extremities Price List in 2015 and 2016
 - 1.2.4 Knee
 - 1.2.4.1 Knee Overview
 - 1.2.4.2 Knee Price List in 2015 and 2016
 - 1.2.5 Hip
 - 1.2.5.1 Hip Overview
 - 1.2.5.2 Hip Price List in 2015 and 2016
 - 1.2.6 Foot and ankle
 - 1.2.6.1 Foot and ankle Overview
 - 1.2.6.2 Foot and ankle Price List in 2015 and 2016
- 1.3 Orthopedic Devices Segment by Application
 - 1.3.1 Orthopedic Devices Consumption Market Share by Application in 2015
 - 1.3.2 Application 1 and Major Clients (Buyers) List
 - 1.3.3 Application 2 and Major Clients (Buyers) List
 - 1.3.4 Application 3 and Major Clients (Buyers) List
- 1.4 Orthopedic Devices Market by Region
 - 1.4.1 North America Status and Prospect (2011-2021)
 - 1.4.2 China Status and Prospect (2011-2021)
 - 1.4.3 Europe Status and Prospect (2011-2021)
 - 1.4.4 Japan Status and Prospect (2011-2021)
 - 1.4.5 India Status and Prospect (2011-2021)
 - 1.4.6 Southeast Asia Status and Prospect (2011-2021)
- 1.5 Global Market Size (Value and Volume) of Orthopedic Devices (2011-2021)
- 1.5.1 Global Orthopedic Devices Sales and Revenue (2011-2021)
- 1.5.2 Global Orthopedic Devices Sales and Growth Rate (2011-2021)



1.5.3 Global Orthopedic Devices Revenue and Growth Rate (2011-2021)

2 GLOBAL ORTHOPEDIC DEVICES MARKET COMPETITION BY MANUFACTURERS

- 2.1 Global Orthopedic Devices Production and Share by Manufacturers (2015 and 2016)
- 2.2 Global Orthopedic Devices Revenue and Share by Manufacturers (2015 and 2016)
- 2.3 Global Orthopedic Devices Average Price by Manufacturers (2015 and 2016)
- 2.4 Manufacturers Orthopedic Devices Manufacturing Base Distribution and Product Type
- 2.5 Competitive Situation and Trends
 - 2.5.1 Expansions
 - 2.5.2 New Product Launches
 - 2.5.3 Acquisitions
 - 2.5.4 Other Developments

3 GLOBAL ORTHOPEDIC DEVICES ANALYSIS BY REGION

- 3.1 Global Orthopedic Devices Production, Revenue and Market Share by Region (2011-2021)
 - 3.1.1 Global Orthopedic Devices Production Market Share by Region (2011-2021)
 - 3.1.2 Global Orthopedic Devices Revenue Market Share by Region (2011-2021)
- 3.2 Global Orthopedic Devices Consumption by Region (2011-2021)
- 3.3 North America
 - 3.3.1 North America Orthopedic Devices Production, Revenue and Price (2011-2021)
- 3.3.2 North America Orthopedic Devices Production, Revenue and Growth Rate (2011-2021)
- 3.4 Europe
 - 3.4.1 Europe Orthopedic Devices Production, Revenue and Price (2011-2021)
- 3.4.2 Europe Orthopedic Devices Production, Revenue and Growth Rate (2011-2021)
- 3.5 China
- 3.5.1 China Orthopedic Devices Production, Revenue and Price (2011-2021)
- 3.5.2 China Orthopedic Devices Production, Revenue and Growth Rate (2011-2021)
- 3.6 Japan
 - 3.6.1 Japan Orthopedic Devices Production, Revenue and Price (2011-2021)
 - 3.6.2 Japan Orthopedic Devices Production, Revenue and Growth Rate (2011-2021)
- 3.7 India
 - 3.7.1 India Orthopedic Devices Production, Revenue and Price (2011-2021)



- 3.7.2 India Orthopedic Devices Production, Revenue and Growth Rate (2011-2021)
- 3.8 Southeast Asia
 - 3.8.1 Southeast Asia Orthopedic Devices Production, Revenue and Price (2011-2021)
- 3.8.2 Southeast Asia Orthopedic Devices Production, Revenue and Growth Rate (2011-2021)

4 GLOBAL ORTHOPEDIC DEVICES ANALYSIS BY TYPE

- 4.1 Global Orthopedic Devices Production, Revenue, Market Share and Growth Rate by Type (2011-2021)
 - 4.1.1 Global Orthopedic Devices Production and Market Share by Type (2011-2021)
- 4.1.2 Global Orthopedic Devices Revenue, Market Share and Growth Rate by Type (2011-2021)
- 4.2 Spine Production, Revenue, Price and Growth (2011-2021)
- 4.3 Trauma and extremities Production, Revenue, Price and Growth (2011-2021)
- 4.4 Knee Production, Revenue, Price and Growth (2011-2021)
- 4.5 Hip Production, Revenue, Price and Growth (2011-2021)
- 4.6 Foot and ankle Production, Revenue, Price and Growth (2011-2021)

5 GLOBAL ORTHOPEDIC DEVICES MARKET ANALYSIS BY APPLICATION

- 5.1 Global Orthopedic Devices Consumption and Market Share by Application (2011-2021)
- 5.2 Major Regions Orthopedic Devices Consumption by Application in 2015 and 2016
 - 5.2.1 North America Orthopedic Devices Consumption by Application
 - 5.2.2 Europe Orthopedic Devices Consumption by Application
 - 5.2.3 China Orthopedic Devices Consumption by Application
 - 5.2.4 Japan Orthopedic Devices Consumption by Application
 - 5.2.5 India Orthopedic Devices Consumption by Application
 - 5.2.6 Southeast Asia Orthopedic Devices Consumption by Application
- 5.3 Global Orthopedic Devices Consumption Growth Rate by Application (2011-2021)
- 5.4 Market Drivers and Opportunities
 - 5.4.1 Potential Applications
 - 5.4.2 Emerging Markets/Countries

6 GLOBAL ORTHOPEDIC DEVICES MANUFACTURERS ANALYSIS

- 6.1 DePuy Synthes
 - 6.1.1 Company Basic Information, Manufacturing Base and Competitors



- 6.1.2 Orthopedic Devices Product Type and Technology
 - 6.1.2.1 Spine
 - 6.1.2.2 Trauma and extremities
 - 6.1.2.3 Knee
- 6.1.3 Medical Devices Production, Revenue, Price of Orthopedic Devices (2015 and 2016)
- 6.2 Medtronic
 - 6.2.1 Company Basic Information, Manufacturing Base and Competitors
 - 6.2.2 Orthopedic Devices Product Type and Technology
 - 6.2.2.1 Spine
 - 6.2.2.2 Trauma and extremities
 - 6.2.2.3 Knee
 - 6.2.3 Medtronic Production, Revenue, Price of Orthopedic Devices (2015 and 2016)
- 6.3 Smith & Nephew
 - 6.3.1 Company Basic Information, Manufacturing Base and Competitors
 - 6.3.2 Orthopedic Devices Product Type and Technology
 - 6.3.2.1 Spine
 - 6.3.2.2 Trauma and extremities
 - 6.3.2.3 Knee
- 6.3.3 Smith & Nephew Production, Revenue, Price of Orthopedic Devices (2015 and 2016)
- 6.4 Stryker
 - 6.4.1 Company Basic Information, Manufacturing Base and Competitors
 - 6.4.2 Orthopedic Devices Product Type and Technology
 - 6.4.2.1 Spine
 - 6.4.2.2 Trauma and extremities
 - 6.4.3 Stryker Production, Revenue, Price of Orthopedic Devices (2015 and 2016)
- 6.5 Zimmer-Biomet
 - 6.5.1 Company Basic Information, Manufacturing Base and Competitors
 - 6.5.2 Orthopedic Devices Product Type and Technology
 - 6.5.2.1 Spine
 - 6.5.2.2 Trauma and extremities
- 6.5.3 Zimmer-Biomet Production, Revenue, Price of Orthopedic Devices (2015 and 2016)
- 6.6 AAP Implantate
 - 6.6.1 Company Basic Information, Manufacturing Base and Competitors
 - 6.6.2 Orthopedic Devices Product Type and Technology
 - 6.6.2.1 Spine
 - 6.6.2.2 Trauma and extremities



- 6.6.3 AAP Implantate Production, Revenue, Price of Orthopedic Devices (2015 and 2016)
- 6.7 Acumed
 - 6.7.1 Company Basic Information, Manufacturing Base and Competitors
 - 6.7.2 Orthopedic Devices Product Type and Technology
 - 6.7.2.1 Spine
 - 6.7.2.2 Trauma and extremities
- 6.7.3 Acumed Production, Revenue, Price of Orthopedic Devices (2015 and 2016)
- 6.8 Aesculap Implant Systems
 - 6.8.1 Company Basic Information, Manufacturing Base and Competitors
 - 6.8.2 Orthopedic Devices Product Type and Technology
 - 6.8.2.1 Spine
 - 6.8.2.2 Trauma and extremities
- 6.8.3 Aesculap Implant Systems Production, Revenue, Price of Orthopedic Devices (2015 and 2016)
- 6.9 Arthrex
 - 6.9.1 Company Basic Information, Manufacturing Base and Competitors
 - 6.9.2 Orthopedic Devices Product Type and Technology
 - 6.9.2.1 Spine
 - 6.9.2.2 Trauma and extremities
 - 6.9.3 Arthrex Production, Revenue, Price of Orthopedic Devices (2015 and 2016)
- 6.10 Arthrosurface
 - 6.10.1 Company Basic Information, Manufacturing Base and Competitors
 - 6.10.2 Orthopedic Devices Product Type and Technology
 - 6.10.2.1 Spine
 - 6.10.2.2 Trauma and extremities
- 6.10.3 Arthrosurface Production, Revenue, Price of Orthopedic Devices (2015 and 2016)
- 6.11 Alphatec Spine
- 6.12 Bonovo Orthopedics
- 6.13 ConforMIS
- 6.14 Corin
- 6.15 Elite Surgical
- 6.16 Ellipse Technologies
- 6.17 EUROS FRANCE
- 6.18 Exactech
- 6.19 FH ORTHOPEDICS
- 6.20 Globus Medical
- 6.21 K2M



6.22 Integra LifeSciences6.23 Lima Corporate

7 ORTHOPEDIC DEVICES TECHNOLOGY AND DEVELOPMENT TREND

7.1 Orthopedic Devices Technology Analysis

7.2 Orthopedic Devices Technology Development Trend

8 RESEARCH FINDINGS AND CONCLUSION



List Of Tables

LIST OF TABLES AND FIGURES

Figure Picture of Orthopedic Devices

Figure Global Production Market Share of Orthopedic Devices by Type in 2015

Table Orthopedic Devices Product Types of by Manufacturers

Figure Product Picture of Spine

Table Spine Price List in 2015 and 2016

Figure Product Picture of Trauma and extremities

Table Trauma and extremities Price List in 2015 and 2016

Figure Product Picture of Knee

Table Knee Price List in 2015 and 2016

Figure Product Picture of Hip

Table Hip Price List in 2015 and 2016

Figure Product Picture of Foot and ankle

Table Foot and ankle Price List in 2015 and 2016

Table Orthopedic Devices Consumption Market Share by Applications in 2015 and 2016

Table Orthopedic Devices Major Clients (Buyers) List in Application

Table Orthopedic Devices Major Clients (Buyers) List in Application

Table Orthopedic Devices Major Clients (Buyers) List in Application

Figure North America Orthopedic Devices Production and Growth Rate (2011-2021)

Figure North America Orthopedic Devices Consumption and Growth Rate (2011-2021)

Figure China Orthopedic Devices Production and Growth Rate (2011-2021)

Figure China Orthopedic Devices Consumption and Growth Rate (2011-2021)

Figure Europe Orthopedic Devices Production and Growth Rate (2011-2021)

Figure Europe Orthopedic Devices Consumption and Growth Rate (2011-2021)

Figure Japan Orthopedic Devices Production and Growth Rate (2011-2021)

Figure Japan Orthopedic Devices Consumption and Growth Rate (2011-2021)

Figure India Orthopedic Devices Production and Growth Rate (2011-2021)

Figure India Orthopedic Devices Consumption and Growth Rate (2011-2021)

Figure Southeast Asia Orthopedic Devices Production and Growth Rate (2011-2021)

Figure Southeast Asia Orthopedic Devices Consumption and Growth Rate (2011-2021)

Table Global Orthopedic Devices Production and Revenue (2011-2021)

Figure Global Orthopedic Devices Production and Growth Rate (2011-2021)

Figure Global Orthopedic Devices Revenue and Growth Rate (2011-2021)

Table Global Orthopedic Devices Production of Key Manufacturers (2015 and 2016)

Table Global Orthopedic Devices Production Share by Manufacturers (2015 and 2016)

Figure 2015 Orthopedic Devices Production Share by Manufacturers



Figure 2016 Orthopedic Devices Production Share by Manufacturers

Table Global Orthopedic Devices Revenue by Manufacturers (2015 and 2016)

Table Global Orthopedic Devices Revenue Share by Manufacturers (2015 and 2016)

Table 2015 Global Orthopedic Devices Revenue Share by Manufacturers

Table 2016 Global Orthopedic Devices Revenue Share by Manufacturers

Table Global Market Orthopedic Devices Average Price of Key Manufacturers (2015 and 2016)

Table Manufacturers Orthopedic Devices Manufacturing Base Distribution and Product Type

Table Global Orthopedic Devices Production Market by Region (2011-2021)

Figure Global Orthopedic Devices Production Market by Region (2011-2021)

Figure Global Orthopedic Devices Production Market Share by Region (2011-2021)

Table Global Orthopedic Devices Revenue Market by Region (2011-2021)

Table Global Orthopedic Devices Revenue Market Share by Region (2011-2021)

Table Global Orthopedic Devices Consumption Market by Region (2011-2021)

Table Global Orthopedic Devices Consumption Market Share by Region (2011-2021)

Figure Global Orthopedic Devices Consumption Market Share by Region (2011-2021)

Table North America Orthopedic Devices Production, Revenue and Price (2011-2021)

Figure North America Orthopedic Devices Production, Revenue and Growth Rate (2011-2021)

Table Europe Orthopedic Devices Production, Revenue and Price (2011-2021)

Figure Europe Orthopedic Devices Production, Revenue and Growth Rate (2011-2021)

Table China Orthopedic Devices Production, Revenue and Price (2011-2021)

Figure China Orthopedic Devices Production, Revenue and Growth Rate (2011-2021)

Table Japan Orthopedic Devices Production, Revenue and Price (2011-2021)

Figure Japan Orthopedic Devices Production, Revenue and Growth Rate (2011-2021)

Table India Orthopedic Devices Production, Revenue and Price (2011-2021)

Figure India Orthopedic Devices Production, Revenue and Growth Rate (2011-2021)

Table Southeast Asia Orthopedic Devices Production, Revenue and Price (2011-2021)

Figure Southeast Asia Orthopedic Devices Production, Revenue and Growth Rate (2011-2021)

Table Global Orthopedic Devices Production by Type (2011-2021)

Table Global Orthopedic Devices Production Share by Type (2011-2021)

Figure Production Market Share of Orthopedic Devices by Type (2011-2021)

Figure Global Orthopedic Devices Production Growth Rate by Type (2011-2021)

Table Global Orthopedic Devices Revenue by Type (2011-2021)

Table Global Orthopedic Devices Revenue Share by Type (2011-2021)

Figure Global Orthopedic Devices Revenue Growth Rate by Type (2011-2021)

Figure Spine Production, Revenue and Growth (2011-2021)



Figure Spine Price Trend (2011-2021)

Figure Trauma and extremities Production, Revenue and Growth (2011-2021)

Figure Trauma and extremities Price Trend (2011-2021)

Figure Knee Production, Revenue and Growth (2011-2021)

Figure Knee Price Trend (2011-2021)

Figure Hip Production, Revenue and Growth (2011-2021)

Figure Hip Price Trend (2011-2021)

Figure Foot and ankle Production, Revenue and Growth (2011-2021)

Figure Foot and ankle Price Trend (2011-2021)

Table Global Orthopedic Devices Consumption by Application (2011-2021)

Table Global Orthopedic Devices Consumption Market Share by Application (2011-2021)

Figure Global Orthopedic Devices Consumption Market Share by Application in 2015

Figure Global Orthopedic Devices Consumption Market Share by Application in 2021

Table North America Orthopedic Devices Consumption by Application (2015 and 2016)

Table Europe Orthopedic Devices Consumption by Application (2015 and 2016)

Table China Orthopedic Devices Consumption by Application (2015 and 2016)

Table Japan Orthopedic Devices Consumption by Application (2015 and 2016)

Table India Orthopedic Devices Consumption by Application (2015 and 2016)

Table Southeast Asia Orthopedic Devices Consumption by Application (2015 and 2016)

Table Global Orthopedic Devices Consumption Growth Rate by Application (2011-2021)

Figure Global Orthopedic Devices Consumption Growth Rate by Application (2011-2021)

Table DePuy Synthes Basic Information List

Table Orthopedic Devices Production, Revenue, Price of DePuy Synthes (2015 and 2016)

Table Medtronic Basic Information List

Table Orthopedic Devices Production, Revenue, Price of Medtronic (2015 and 2016)

Table Smith & Nephew Basic Information List

Table Orthopedic Devices Production, Revenue, Price of Smith & Nephew (2015 and 2016)

Table Stryker Basic Information List

Table Orthopedic Devices Production, Revenue, Price of Stryker (2015 and 2016)

Table Zimmer-Biomet Basic Information List

Table Orthopedic Devices Production, Revenue, Price of Zimmer-Biomet (2015 and 2016)

Table AAP Implantate Basic Information List

Table Orthopedic Devices Production, Revenue, Price of AAP Implantate (2015 and 2016)



Table Acumed Basic Information List

Table Orthopedic Devices Production, Revenue, Price of Acumed (2015 and 2016)

Table Aesculap Implant Systems Basic Information List

Table Orthopedic Devices Production, Revenue, Price of Aesculap Implant Systems (2015 and 2016)

Table Arthrex Basic Information List

Table Orthopedic Devices Production, Revenue, Price of Arthrex (2015 and 2016)

Table Arthrosurface Basic Information List

Table Orthopedic Devices Production, Revenue, Price of Arthrosurface (2015 and 2016)

Table Alphatec Spine Basic Information List

Table Orthopedic Devices Production, Revenue, Price of Alphatec Spine (2015 and 2016)

Table Bonovo Orthopedics Basic Information List

Table Orthopedic Devices Production, Revenue, Price of Bonovo Orthopedics (2015 and 2016)

Table ConforMIS Basic Information List

Table Orthopedic Devices Production, Revenue, Price of ConforMIS (2015 and 2016)

Table Corin Basic Information List

Table Orthopedic Devices Production, Revenue, Price of Corin (2015 and 2016)

Table Elite Surgical Basic Information List

Table Orthopedic Devices Production, Revenue, Price of Elite Surgical (2015 and 2016)

Table Ellipse Technologies Basic Information List

Table Orthopedic Devices Production, Revenue, Price of Ellipse Technologies (2015 and 2016)

Table EUROS FRANCE Basic Information List

Table Orthopedic Devices Production, Revenue, Price of EUROS FRANCE (2015 and 2016)

Table Exactech Basic Information List

Table Orthopedic Devices Production, Revenue, Price of Exactech (2015 and 2016)

Table FH ORTHOPEDICS Basic Information List

Table Orthopedic Devices Production, Revenue, Price of FH ORTHOPEDICS (2015 and 2016)

Table Globus Medical Basic Information List

Table Orthopedic Devices Production, Revenue, Price of Globus Medical (2015 and 2016)

Table K2M Basic Information List

Table Orthopedic Devices Production, Revenue, Price of K2M (2015 and 2016)

Table Integra LifeSciences Basic Information List

Table Orthopedic Devices Production, Revenue, Price of Integra LifeSciences (2015)



and 2016)

Table Lima Corporate Basic Information List Table Orthopedic Devices Production, Revenue, Price of Lima Corporate (2015 and 2016)



I would like to order

Product name: Global Orthopedic Devices Market Research Report 2021
Product link: https://marketpublishers.com/r/G3CDAEF5526EN.html

Price: US\$ 2,900.00 (Single User License / Electronic Delivery)

If you want to order Corporate License or Hard Copy, please, contact our Customer

Service:

info@marketpublishers.com

Payment

To pay by Credit Card (Visa, MasterCard, American Express, PayPal), please, click button on product page https://marketpublishers.com/r/G3CDAEF5526EN.html

To pay by Wire Transfer, please, fill in your contact details in the form below:

First name:	
Last name:	
Email:	
Company:	
Address:	
City:	
Zip code:	
Country:	
Tel:	
Fax:	
Your message:	
	**All fields are required
	Custumer signature

Please, note that by ordering from marketpublishers.com you are agreeing to our Terms & Conditions at https://marketpublishers.com/docs/terms.html

To place an order via fax simply print this form, fill in the information below and fax the completed form to +44 20 7900 3970