

Global Oil Storage Equipments Market Professional Survey Report 2018

https://marketpublishers.com/r/GB05564C588EN.html

Date: June 2018

Pages: 126

Price: US\$ 3,500.00 (Single User License)

ID: GB05564C588EN

Abstracts

This report studies the global Oil Storage Equipments market status and forecast, categorizes the global Oil Storage Equipments market size (value & volume) by manufacturers, type, application, and region.

This report focuses on the top manufacturers in North America, Europe, Japan, China, India, Southeast Asia and other regions (Central & South America, and Middle East & Africa).

The global Oil Storage Equipments market is valued at xx million US\$ in 2017 and is expected to reach xx million US\$ by the end of 2025, growing at a CAGR of xx.x % between 2018 and 2025.

The major manufacturers covered in this report

Buckeye Partners

CIM-CCMP Group

CLH Group

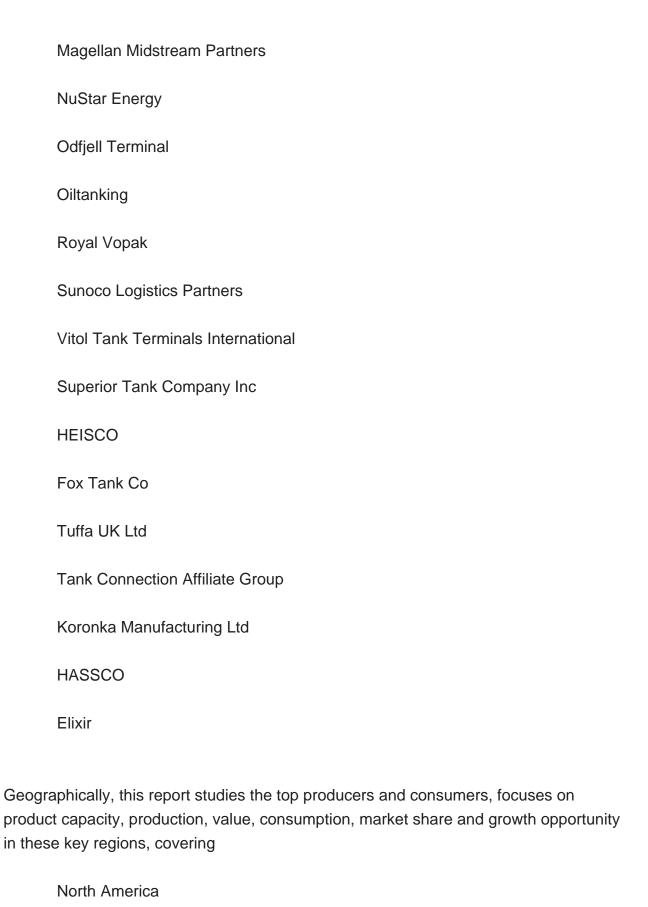
Ghazanfar Group

Horizon Terminals

International-Matex Tank Terminals

Kinder Morgan





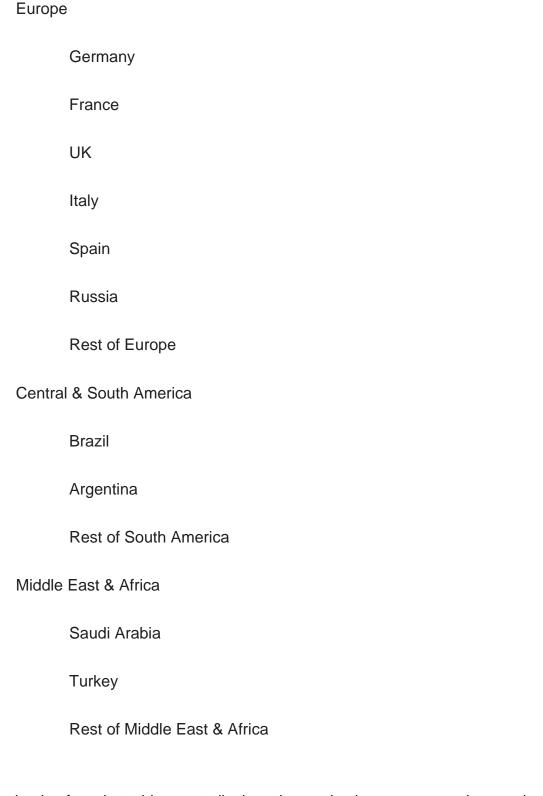
Europe



China
Japan
India
Southeast Asia
Other regions (Central & South America, Middle East & Africa)
The regional scope of the study is as follows:
North America
United States
Canada
Mexico
Asia-Pacific
China
India
Japan
South Korea
Australia
Indonesia
Singapore

Rest of Asia-Pacific

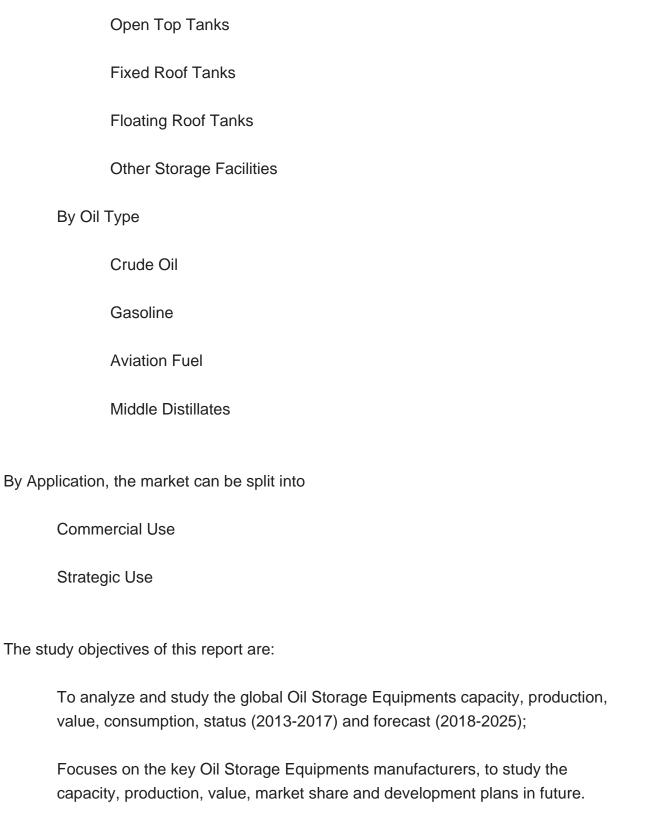




On the basis of product, this report displays the production, revenue, price, market share and growth rate of each type, primarily split into

By Product





To define, describe and forecast the market by type, application and region.

Focuses on the global key manufacturers, to define, describe and analyze the

market competition landscape, SWOT analysis.



To analyze the global and key regions market potential and advantage, opportunity and challenge, restraints and risks.

To identify significant trends and factors driving or inhibiting the market growth.

To analyze the opportunities in the market for stakeholders by identifying the high growth segments.

To strategically analyze each submarket with respect to individual growth trend and their contribution to the market.

To analyze competitive developments such as expansions, agreements, new product launches, and acquisitions in the market.

To strategically profile the key players and comprehensively analyze their growth strategies.

In this study, the years considered to estimate the market size of Oil Storage Equipments are as follows:

History Year: 2013-2017

Base Year: 2017

Estimated Year: 2018

Forecast Year 2018 to 2025

For the data information by region, company, type and application, 2017 is considered as the base year. Whenever data information was unavailable for the base year, the prior year has been considered.

Key Stakeholders

Oil Storage Equipments Manufacturers

Oil Storage Equipments Distributors/Traders/Wholesalers

Oil Storage Equipments Subcomponent Manufacturers

Industry Association

Downstream Vendors



Available Customizations

With the given market data, QYResearch offers customizations according to the company's specific needs. The following customization options are available for the report:

Regional and country-level analysis of the Oil Storage Equipments market, by end-use. Detailed analysis and profiles of additional market players.



Contents

Global Oil Storage Equipments Market Professional Survey Report 2018

1 INDUSTRY OVERVIEW OF OIL STORAGE EQUIPMENTS

- 1.1 Definition and Specifications of Oil Storage Equipments
 - 1.1.1 Definition of Oil Storage Equipments
 - 1.1.2 Specifications of Oil Storage Equipments
- 1.2 Classification of Oil Storage Equipments
 - 1.2.1 Open Top Tanks
 - 1.2.2 Fixed Roof Tanks
 - 1.2.3 Floating Roof Tanks
- 1.2.4 Other Storage Facilities
- 1.3 Applications of Oil Storage Equipments
 - 1.3.1 Commercial Use
 - 1.3.2 Strategic Use
 - 1.3.3 Application
- 1.4 Market Segment by Regions
 - 1.4.1 North America
- 1.4.2 Europe
- 1.4.3 China
- 1.4.4 Japan
- 1.4.5 Southeast Asia
- 1.4.6 India

2 MANUFACTURING COST STRUCTURE ANALYSIS OF OIL STORAGE EQUIPMENTS

- 2.1 Raw Material and Suppliers
- 2.2 Manufacturing Cost Structure Analysis of Oil Storage Equipments
- 2.3 Manufacturing Process Analysis of Oil Storage Equipments
- 2.4 Industry Chain Structure of Oil Storage Equipments

3 TECHNICAL DATA AND MANUFACTURING PLANTS ANALYSIS OF OIL STORAGE EQUIPMENTS

3.1 Capacity and Commercial Production Date of Global Oil Storage Equipments Major Manufacturers in 2017



- 3.2 Manufacturing Plants Distribution of Global Oil Storage Equipments Major Manufacturers in 2017
- 3.3 R&D Status and Technology Source of Global Oil Storage Equipments Major Manufacturers in 2017
- 3.4 Raw Materials Sources Analysis of Global Oil Storage Equipments Major Manufacturers in 2017

4 GLOBAL OIL STORAGE EQUIPMENTS OVERALL MARKET OVERVIEW

- 4.1 2013-2018E Overall Market Analysis
- 4.2 Capacity Analysis
 - 4.2.1 2013-2018E Global Oil Storage Equipments Capacity and Growth Rate Analysis
 - 4.2.2 2017 Oil Storage Equipments Capacity Analysis (Company Segment)
- 4.3 Sales Analysis
 - 4.3.1 2013-2018E Global Oil Storage Equipments Sales and Growth Rate Analysis
 - 4.3.2 2017 Oil Storage Equipments Sales Analysis (Company Segment)
- 4.4 Sales Price Analysis
 - 4.4.1 2013-2018E Global Oil Storage Equipments Sales Price
 - 4.4.2 2017 Oil Storage Equipments Sales Price Analysis (Company Segment)

5 OIL STORAGE EQUIPMENTS REGIONAL MARKET ANALYSIS

- 5.1 North America Oil Storage Equipments Market Analysis
 - 5.1.1 North America Oil Storage Equipments Market Overview
- 5.1.2 North America 2013-2018E Oil Storage Equipments Local Supply, Import, Export, Local Consumption Analysis
- 5.1.3 North America 2013-2018E Oil Storage Equipments Sales Price Analysis
- 5.1.4 North America 2017 Oil Storage Equipments Market Share Analysis
- 5.2 Europe Oil Storage Equipments Market Analysis
 - 5.2.1 Europe Oil Storage Equipments Market Overview
- 5.2.2 Europe 2013-2018E Oil Storage Equipments Local Supply, Import, Export, Local Consumption Analysis
 - 5.2.3 Europe 2013-2018E Oil Storage Equipments Sales Price Analysis
 - 5.2.4 Europe 2017 Oil Storage Equipments Market Share Analysis
- 5.3 China Oil Storage Equipments Market Analysis
 - 5.3.1 China Oil Storage Equipments Market Overview
- 5.3.2 China 2013-2018E Oil Storage Equipments Local Supply, Import, Export, Local Consumption Analysis
- 5.3.3 China 2013-2018E Oil Storage Equipments Sales Price Analysis



- 5.3.4 China 2017 Oil Storage Equipments Market Share Analysis
- 5.4 Japan Oil Storage Equipments Market Analysis
 - 5.4.1 Japan Oil Storage Equipments Market Overview
- 5.4.2 Japan 2013-2018E Oil Storage Equipments Local Supply, Import, Export, Local Consumption Analysis
 - 5.4.3 Japan 2013-2018E Oil Storage Equipments Sales Price Analysis
 - 5.4.4 Japan 2017 Oil Storage Equipments Market Share Analysis
- 5.5 Southeast Asia Oil Storage Equipments Market Analysis
 - 5.5.1 Southeast Asia Oil Storage Equipments Market Overview
- 5.5.2 Southeast Asia 2013-2018E Oil Storage Equipments Local Supply, Import, Export, Local Consumption Analysis
- 5.5.3 Southeast Asia 2013-2018E Oil Storage Equipments Sales Price Analysis
- 5.5.4 Southeast Asia 2017 Oil Storage Equipments Market Share Analysis
- 5.6 India Oil Storage Equipments Market Analysis
 - 5.6.1 India Oil Storage Equipments Market Overview
- 5.6.2 India 2013-2018E Oil Storage Equipments Local Supply, Import, Export, Local Consumption Analysis
 - 5.6.3 India 2013-2018E Oil Storage Equipments Sales Price Analysis
 - 5.6.4 India 2017 Oil Storage Equipments Market Share Analysis

6 GLOBAL 2013-2018E OIL STORAGE EQUIPMENTS SEGMENT MARKET ANALYSIS (BY TYPE)

- 6.1 Global 2013-2018E Oil Storage Equipments Sales by Type
- 6.2 Different Types of Oil Storage Equipments Product Interview Price Analysis
- 6.3 Different Types of Oil Storage Equipments Product Driving Factors Analysis
- 6.3.1 By Product of Oil Storage Equipments Growth Driving Factor Analysis
- 6.3.2 By Oil Type of Oil Storage Equipments Growth Driving Factor Analysis

7 GLOBAL 2013-2018E OIL STORAGE EQUIPMENTS SEGMENT MARKET ANALYSIS (BY APPLICATION)

- 7.1 Global 2013-2018E Oil Storage Equipments Consumption by Application
- 7.2 Different Application of Oil Storage Equipments Product Interview Price Analysis
- 7.3 Different Application of Oil Storage Equipments Product Driving Factors Analysis
- 7.3.1 Commercial Use of Oil Storage Equipments Growth Driving Factor Analysis
- 7.3.2 Strategic Use of Oil Storage Equipments Growth Driving Factor Analysis

8 MAJOR MANUFACTURERS ANALYSIS OF OIL STORAGE EQUIPMENTS



- 8.1 Buckeye Partners
 - 8.1.1 Company Profile
 - 8.1.2 Product Picture and Specifications
 - 8.1.2.1 Product A
 - 8.1.2.2 Product B
 - 8.1.3 Buckeye Partners 2017 Oil Storage Equipments Sales, Ex-factory Price,

Revenue, Gross Margin Analysis

- 8.1.4 Buckeye Partners 2017 Oil Storage Equipments Business Region Distribution Analysis
- 8.2 CIM-CCMP Group
 - 8.2.1 Company Profile
 - 8.2.2 Product Picture and Specifications
 - 8.2.2.1 Product A
 - 8.2.2.2 Product B
 - 8.2.3 CIM-CCMP Group 2017 Oil Storage Equipments Sales, Ex-factory Price,

Revenue, Gross Margin Analysis

- 8.2.4 CIM-CCMP Group 2017 Oil Storage Equipments Business Region Distribution Analysis
- 8.3 CLH Group
 - 8.3.1 Company Profile
 - 8.3.2 Product Picture and Specifications
 - 8.3.2.1 Product A
 - 8.3.2.2 Product B
 - 8.3.3 CLH Group 2017 Oil Storage Equipments Sales, Ex-factory Price, Revenue,

Gross Margin Analysis

- 8.3.4 CLH Group 2017 Oil Storage Equipments Business Region Distribution Analysis
- 8.4 Ghazanfar Group
 - 8.4.1 Company Profile
 - 8.4.2 Product Picture and Specifications
 - 8.4.2.1 Product A
 - 8.4.2.2 Product B
 - 8.4.3 Ghazanfar Group 2017 Oil Storage Equipments Sales, Ex-factory Price,

Revenue, Gross Margin Analysis

- 8.4.4 Ghazanfar Group 2017 Oil Storage Equipments Business Region Distribution Analysis
- 8.5 Horizon Terminals
 - 8.5.1 Company Profile
 - 8.5.2 Product Picture and Specifications



- 8.5.2.1 Product A
- 8.5.2.2 Product B
- 8.5.3 Horizon Terminals 2017 Oil Storage Equipments Sales, Ex-factory Price,
- Revenue, Gross Margin Analysis
- 8.5.4 Horizon Terminals 2017 Oil Storage Equipments Business Region Distribution Analysis
- 8.6 International-Matex Tank Terminals
 - 8.6.1 Company Profile
 - 8.6.2 Product Picture and Specifications
 - 8.6.2.1 Product A
 - 8.6.2.2 Product B
- 8.6.3 International-Matex Tank Terminals 2017 Oil Storage Equipments Sales, Exfactory Price, Revenue, Gross Margin Analysis
- 8.6.4 International-Matex Tank Terminals 2017 Oil Storage Equipments Business Region Distribution Analysis
- 8.7 Kinder Morgan
 - 8.7.1 Company Profile
 - 8.7.2 Product Picture and Specifications
 - 8.7.2.1 Product A
 - 8.7.2.2 Product B
- 8.7.3 Kinder Morgan 2017 Oil Storage Equipments Sales, Ex-factory Price, Revenue, Gross Margin Analysis
- 8.7.4 Kinder Morgan 2017 Oil Storage Equipments Business Region Distribution Analysis
- 8.8 Magellan Midstream Partners
 - 8.8.1 Company Profile
 - 8.8.2 Product Picture and Specifications
 - 8.8.2.1 Product A
 - 8.8.2.2 Product B
- 8.8.3 Magellan Midstream Partners 2017 Oil Storage Equipments Sales, Ex-factory Price, Revenue, Gross Margin Analysis
- 8.8.4 Magellan Midstream Partners 2017 Oil Storage Equipments Business Region Distribution Analysis
- 8.9 NuStar Energy
 - 8.9.1 Company Profile
 - 8.9.2 Product Picture and Specifications
 - 8.9.2.1 Product A
 - 8.9.2.2 Product B
 - 8.9.3 NuStar Energy 2017 Oil Storage Equipments Sales, Ex-factory Price, Revenue,



Gross Margin Analysis

- 8.9.4 NuStar Energy 2017 Oil Storage Equipments Business Region Distribution Analysis
- 8.10 Odfjell Terminal
 - 8.10.1 Company Profile
 - 8.10.2 Product Picture and Specifications
 - 8.10.2.1 Product A
 - 8.10.2.2 Product B
- 8.10.3 Odfjell Terminal 2017 Oil Storage Equipments Sales, Ex-factory Price, Revenue, Gross Margin Analysis
- 8.10.4 Odfjell Terminal 2017 Oil Storage Equipments Business Region Distribution Analysis
- 8.11 Oiltanking
- 8.12 Royal Vopak
- 8.13 Sunoco Logistics Partners
- 8.14 Vitol Tank Terminals International
- 8.15 Superior Tank Company Inc
- 8.16 HEISCO
- 8.17 Fox Tank Co
- 8.18 Tuffa UK Ltd
- 8.19 Tank Connection Affiliate Group
- 8.20 Koronka Manufacturing Ltd
- 8.21 HASSCO
- 8.22 Elixir

9 DEVELOPMENT TREND OF ANALYSIS OF OIL STORAGE EQUIPMENTS MARKET

- 9.1 Global Oil Storage Equipments Market Trend Analysis
- 9.1.1 Global 2018-2025 Oil Storage Equipments Market Size (Volume and Value) Forecast
- 9.1.2 Global 2018-2025 Oil Storage Equipments Sales Price Forecast
- 9.2 Oil Storage Equipments Regional Market Trend
 - 9.2.1 North America 2018-2025 Oil Storage Equipments Consumption Forecast
 - 9.2.2 Europe 2018-2025 Oil Storage Equipments Consumption Forecast
 - 9.2.3 China 2018-2025 Oil Storage Equipments Consumption Forecast
 - 9.2.4 Japan 2018-2025 Oil Storage Equipments Consumption Forecast
 - 9.2.5 Southeast Asia 2018-2025 Oil Storage Equipments Consumption Forecast
- 9.2.6 India 2018-2025 Oil Storage Equipments Consumption Forecast



- 9.3 Oil Storage Equipments Market Trend (Product Type)
- 9.4 Oil Storage Equipments Market Trend (Application)

10 OIL STORAGE EQUIPMENTS MARKETING TYPE ANALYSIS

- 10.1 Oil Storage Equipments Regional Marketing Type Analysis
- 10.2 Oil Storage Equipments International Trade Type Analysis
- 10.3 Traders or Distributors with Contact Information of Oil Storage Equipments by Region
- 10.4 Oil Storage Equipments Supply Chain Analysis

11 CONSUMERS ANALYSIS OF OIL STORAGE EQUIPMENTS

- 11.1 Consumer 1 Analysis
- 11.2 Consumer 2 Analysis
- 11.3 Consumer 3 Analysis
- 11.4 Consumer 4 Analysis

12 CONCLUSION OF THE GLOBAL OIL STORAGE EQUIPMENTS MARKET PROFESSIONAL SURVEY REPORT 2017

Methodology
Analyst Introduction
Data Source

The report requires updating with new data and is sent in 2-3 business days after order is placed.



List Of Tables

LIST OF TABLES AND FIGURES

Figure Picture of Oil Storage Equipments

Table Product Specifications of Oil Storage Equipments

Table Classification of Oil Storage Equipments

Figure Global Production Market Share of Oil Storage Equipments by Type in 2017

Figure Open Top Tanks Picture

Table Major Manufacturers of Open Top Tanks

Figure Fixed Roof Tanks Picture

Table Major Manufacturers of Fixed Roof Tanks

Figure Floating Roof Tanks Picture

Table Major Manufacturers of Floating Roof Tanks

Figure Other Storage Facilities Picture

Table Major Manufacturers of Other Storage Facilities

Table Applications of Oil Storage Equipments

Figure Global Consumption Volume Market Share of Oil Storage Equipments by

Application in 2017

Figure Commercial Use Examples

Table Major Consumers in Commercial Use

Figure Strategic Use Examples

Table Major Consumers in Strategic Use

Figure Market Share of Oil Storage Equipments by Regions

Figure North America Oil Storage Equipments Market Size (Million USD) (2013-2025)

Figure Europe Oil Storage Equipments Market Size (Million USD) (2013-2025)

Figure China Oil Storage Equipments Market Size (Million USD) (2013-2025)

Figure Japan Oil Storage Equipments Market Size (Million USD) (2013-2025)

Figure Southeast Asia Oil Storage Equipments Market Size (Million USD) (2013-2025)

Figure India Oil Storage Equipments Market Size (Million USD) (2013-2025)

Table Oil Storage Equipments Raw Material and Suppliers

Table Manufacturing Cost Structure Analysis of Oil Storage Equipments in 2017

Figure Manufacturing Process Analysis of Oil Storage Equipments

Figure Industry Chain Structure of Oil Storage Equipments

Table Capacity and Commercial Production Date of Global Oil Storage Equipments

Major Manufacturers in 2017

Table Manufacturing Plants Distribution of Global Oil Storage Equipments Major

Manufacturers in 2017

Table R&D Status and Technology Source of Global Oil Storage Equipments Major



Manufacturers in 2017

Table Raw Materials Sources Analysis of Global Oil Storage Equipments Major Manufacturers in 2017

Table Global Capacity, Sales, Price, Cost, Sales Revenue (M USD) and Gross Margin of Oil Storage Equipments 2013-2018E

Figure Global 2013-2018E Oil Storage Equipments Market Size (Volume) and Growth Rate

Figure Global 2013-2018E Oil Storage Equipments Market Size (Value) and Growth Rate

Table 2013-2018E Global Oil Storage Equipments Capacity and Growth Rate

Table 2017 Global Oil Storage Equipments Capacity (K Units) List (Company Segment)

Table 2013-2018E Global Oil Storage Equipments Sales (K Units) and Growth Rate

Table 2017 Global Oil Storage Equipments Sales (K Units) List (Company Segment)

Table 2013-2018E Global Oil Storage Equipments Sales Price (USD/Unit)

Table 2017 Global Oil Storage Equipments Sales Price (USD/Unit) List (Company Segment)

Figure North America Capacity Overview

Table North America Supply, Import, Export and Consumption (K Units) of Oil Storage Equipments 2013-2018E

Figure North America 2013-2018E Oil Storage Equipments Sales Price (USD/Unit)

Figure North America 2017 Oil Storage Equipments Sales Market Share

Figure Europe Capacity Overview

Table Europe Supply, Import, Export and Consumption (K Units) of Oil Storage Equipments 2013-2018E

Figure Europe 2013-2018E Oil Storage Equipments Sales Price (USD/Unit)

Figure Europe 2017 Oil Storage Equipments Sales Market Share

Figure China Capacity Overview

Table China Supply, Import, Export and Consumption (K Units) of Oil Storage Equipments 2013-2018E

Figure China 2013-2018E Oil Storage Equipments Sales Price (USD/Unit)

Figure China 2017 Oil Storage Equipments Sales Market Share

Figure Japan Capacity Overview

Table Japan Supply, Import, Export and Consumption (K Units) of Oil Storage Equipments 2013-2018E

Figure Japan 2013-2018E Oil Storage Equipments Sales Price (USD/Unit)

Figure Japan 2017 Oil Storage Equipments Sales Market Share

Figure Southeast Asia Capacity Overview

Table Southeast Asia Supply, Import, Export and Consumption (K Units) of Oil Storage Equipments 2013-2018E



Figure Southeast Asia 2013-2018E Oil Storage Equipments Sales Price (USD/Unit)

Figure Southeast Asia 2017 Oil Storage Equipments Sales Market Share

Figure India Capacity Overview

Table India Supply, Import, Export and Consumption (K Units) of Oil Storage

Equipments 2013-2018E

Figure India 2013-2018E Oil Storage Equipments Sales Price (USD/Unit)

Figure India 2017 Oil Storage Equipments Sales Market Share

Table Global 2013-2018E Oil Storage Equipments Sales (K Units) by Type

Table Different Types Oil Storage Equipments Product Interview Price

Table Global 2013-2018E Oil Storage Equipments Sales (K Units) by Application

Table Different Application Oil Storage Equipments Product Interview Price

Table Buckeye Partners Information List

Table Product A Overview

Table Product B Overview

Table 2017 Buckeye Partners Oil Storage Equipments Revenue (Million USD), Sales (K Units), Ex-factory Price (USD/Unit)

Figure 2017 Buckeye Partners Oil Storage Equipments Business Region Distribution Table CIM-CCMP Group Information List

Table Product A Overview

Table Product B Overview

Table 2017 CIM-CCMP Group Oil Storage Equipments Revenue (Million USD), Sales (K Units), Ex-factory Price (USD/Unit)

Figure 2017 CIM-CCMP Group Oil Storage Equipments Business Region Distribution

Table CLH Group Information List

Table Product A Overview

Table Product B Overview

Table 2015 CLH Group Oil Storage Equipments Revenue (Million USD), Sales (K Units), Ex-factory Price (USD/Unit)

Figure 2017 CLH Group Oil Storage Equipments Business Region Distribution

Table Ghazanfar Group Information List

Table Product A Overview

Table Product B Overview

Table 2017 Ghazanfar Group Oil Storage Equipments Revenue (Million USD), Sales (K Units), Ex-factory Price (USD/Unit)

Figure 2017 Ghazanfar Group Oil Storage Equipments Business Region Distribution

Table Horizon Terminals Information List

Table Product A Overview

Table Product B Overview

Table 2017 Horizon Terminals Oil Storage Equipments Revenue (Million USD), Sales



(K Units), Ex-factory Price (USD/Unit)

Figure 2017 Horizon Terminals Oil Storage Equipments Business Region Distribution

Table International-Matex Tank Terminals Information List

Table Product A Overview

Table Product B Overview

Table 2017 International-Matex Tank Terminals Oil Storage Equipments Revenue

(Million USD), Sales (K Units), Ex-factory Price (USD/Unit)

Figure 2017 International-Matex Tank Terminals Oil Storage Equipments Business

Region Distribution

Table Kinder Morgan Information List

Table Product A Overview

Table Product B Overview

Table 2017 Kinder Morgan Oil Storage Equipments Revenue (Million USD), Sales (K

Units), Ex-factory Price (USD/Unit)

Figure 2017 Kinder Morgan Oil Storage Equipments Business Region Distribution

Table Magellan Midstream Partners Information List

Table Product A Overview

Table Product B Overview

Table 2017 Magellan Midstream Partners Oil Storage Equipments Revenue (Million

USD), Sales (K Units), Ex-factory Price (USD/Unit)

Figure 2017 Magellan Midstream Partners Oil Storage Equipments Business Region

Distribution

Table NuStar Energy Information List

Table Product A Overview

Table Product B Overview

Table 2017 NuStar Energy Oil Storage Equipments Revenue (Million USD), Sales (K

Units), Ex-factory Price (USD/Unit)

Figure 2017 NuStar Energy Oil Storage Equipments Business Region Distribution

Table Odfjell Terminal Information List

Table Product A Overview

Table Product B Overview

Table 2017 Odfjell Terminal Oil Storage Equipments Revenue (Million USD), Sales (K

Units), Ex-factory Price (USD/Unit)

Figure 2017 Odfjell Terminal Oil Storage Equipments Business Region Distribution

Table Oiltanking Information List

Table Royal Vopak Information List

Table Sunoco Logistics Partners Information List

Table Vitol Tank Terminals International Information List

Table Superior Tank Company Inc Information List



Table HEISCO Information List

Table Fox Tank Co Information List

Table Tuffa UK Ltd Information List

Table Tank Connection Affiliate Group Information List

Table Koronka Manufacturing Ltd Information List

Table HASSCO Information List

Table Elixir Information List

Figure Global 2018-2025 Oil Storage Equipments Market Size (K Units) and Growth Rate Forecast

Figure Global 2018-2025 Oil Storage Equipments Market Size (Million USD) and Growth Rate Forecast

Figure Global 2018-2025 Oil Storage Equipments Sales Price (USD/Unit) Forecast Figure North America 2018-2025 Oil Storage Equipments Consumption Volume (K Units) and Growth Rate Forecast

Figure China 2018-2025 Oil Storage Equipments Consumption Volume (K Units) and Growth Rate Forecast

Figure Europe 2018-2025 Oil Storage Equipments Consumption Volume (K Units) and Growth Rate Forecast

Figure Southeast Asia 2018-2025 Oil Storage Equipments Consumption Volume (K Units) and Growth Rate Forecast

Figure Japan 2018-2025 Oil Storage Equipments Consumption Volume (K Units) and Growth Rate Forecast

Figure India 2018-2025 Oil Storage Equipments Consumption Volume (K Units) and Growth Rate Forecast

Table Global Sales Volume (K Units) of Oil Storage Equipments by Type 2018-2025 Table Global Consumption Volume (K Units) of Oil Storage Equipments by Application 2018-2025

Table Traders or Distributors with Contact Information of Oil Storage Equipments by Region



I would like to order

Product name: Global Oil Storage Equipments Market Professional Survey Report 2018

Product link: https://marketpublishers.com/r/GB05564C588EN.html

Price: US\$ 3,500.00 (Single User License / Electronic Delivery)

If you want to order Corporate License or Hard Copy, please, contact our Customer

Service:

info@marketpublishers.com

Payment

Eirot nomo:

To pay by Credit Card (Visa, MasterCard, American Express, PayPal), please, click button on product page https://marketpublishers.com/r/GB05564C588EN.html

To pay by Wire Transfer, please, fill in your contact details in the form below:

riist iiaiiie.	
Last name:	
Email:	
Company:	
Address:	
City:	
Zip code:	
Country:	
Tel:	
Fax:	
Your message:	
	**All fields are required
	Custumer signature

Please, note that by ordering from marketpublishers.com you are agreeing to our Terms & Conditions at https://marketpublishers.com/docs/terms.html

To place an order via fax simply print this form, fill in the information below and fax the completed form to +44 20 7900 3970