

Global NdFeB Permanent Magnets (Neodymium-iron-boron) Sales Market Report 2018

https://marketpublishers.com/r/G7AED015795EN.html

Date: June 2018

Pages: 101

Price: US\$ 4,000.00 (Single User License)

ID: G7AED015795EN

Abstracts

This report studies the global NdFeB Permanent Magnets (Neodymium-iron-boron) market status and forecast, categorizes the global NdFeB Permanent Magnets (Neodymium-iron-boron) market size (value & volume) by key players, type, application, and region.

This report focuses on the top players in North America, Europe, China, Japan, Southeast Asia India and Other regions (Middle East & Africa, Central & South America).

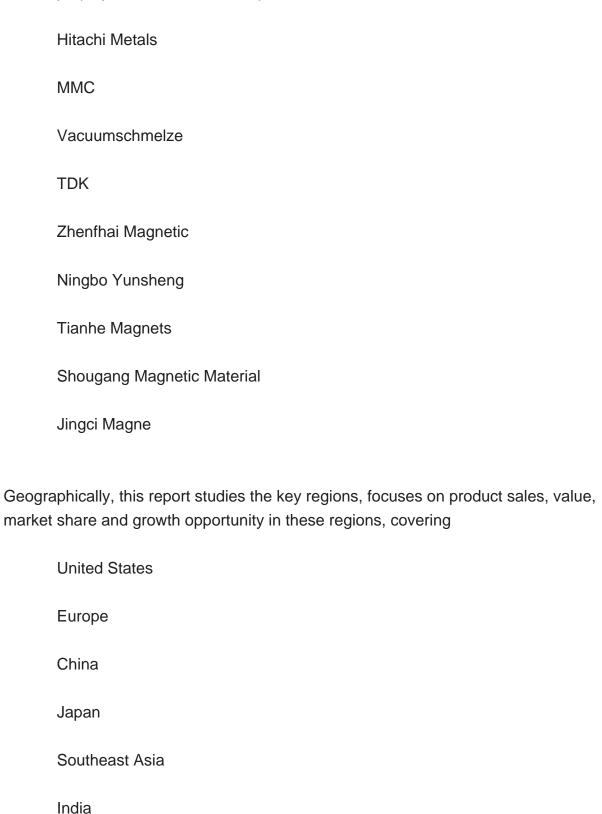
A neodymium magnet (also known as NdFeB, NIB or Neo magnet), the most widely used type of rare-earth magnet, is a permanent magnet made from an alloy of neodymium, iron and boron to form the Nd2Fe14B tetragonal crystalline structure. Developed independently in 1982 by General Motors and Sumitomo Special Metals, neodymium magnets are the strongest type of permanent magnet commercially available. They have replaced other types of magnets in many applications in modern products that require strong permanent magnets, such as motors in cordless tools, hard disk drives and magnetic fasteners.

The growing demand for high magnetic strength and miniaturization of equipment in existing and emerging applications is majorly driving the global market for NdFeB magnets. The government initiatives to stimulate the use of green technologies so as to decrease the greenhouse gas emissions is expected to drive the growth of the global NdFeB magnet market. The high cost, low Curie temperature and propensity to undergo oxidation represent the major constraints to the applications of NdFeB magnets. Asia Pacific is expected to maintain its position over the forecast period. South America's market is predicted to experience high growth and is projected to grow at a high CAGR during the forecast period. The market in Asia Pacific is growing at a fast pace on account of increasing demand from end user industries, particularly in countries such as China and Japan. The market in Europe increased slowly.



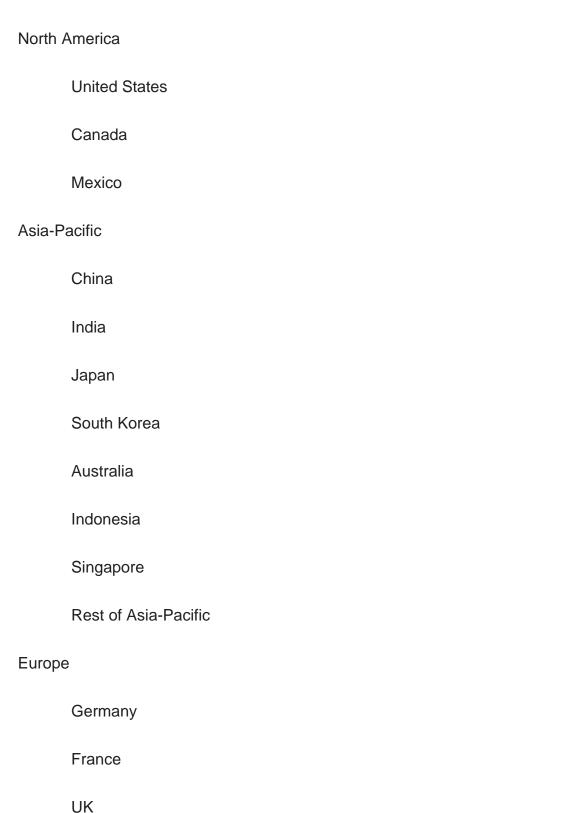
The global NdFeB Permanent Magnets (Neodymium-iron-boron) market is valued at xx million US\$ in 2017 and will reach xx million US\$ by the end of 2025, growing at a CAGR of xx% during 2018-2025.

The major players covered in this report

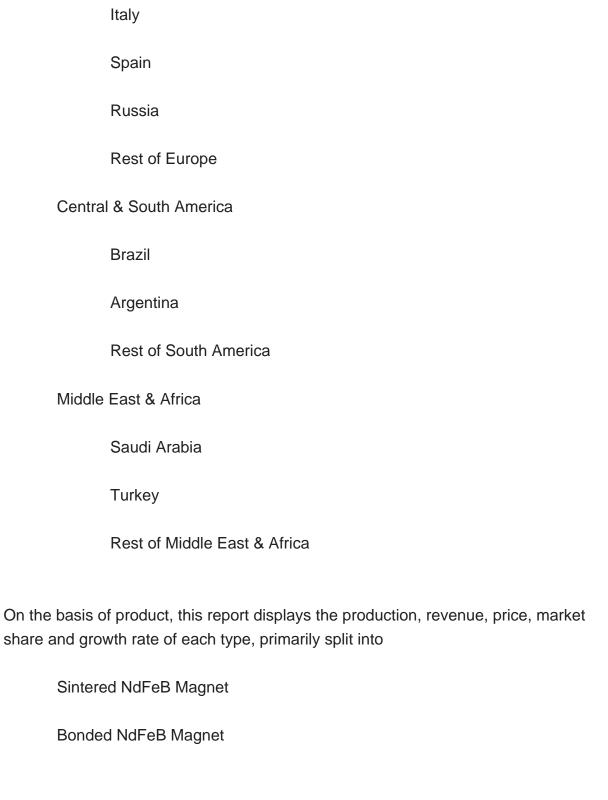




We can also provide the customized separate regional or country-level reports, for the following regions:







On the basis on the end users/applications, this report focuses on the status and outlook for major applications/end users, sales volume, market share and growth rate for each application, including

Consumer electronics



Industrial Motor

Energy-Saving Appliances

Vehicle

The study objectives of this report are:

To analyze and study the global NdFeB Permanent Magnets (Neodymium-iron-boron) sales, value, status (2013-2017) and forecast (2018-2025);

To analyze the top players in North America, Europe, China, Japan, Southeast Asia and India, to study the sales, value and market share of top players in these regions.

Focuses on the key NdFeB Permanent Magnets (Neodymium-iron-boron) players, to study the sales, value, market share and development plans in future.

Focuses on the global key manufacturers, to define, describe and analyze the market competition landscape, SWOT analysis.

To define, describe and forecast the market by type, application and region.

To analyze the global and key regions market potential and advantage, opportunity and challenge, restraints and risks.

To identify significant trends and factors driving or inhibiting the market growth.

To analyze the opportunities in the market for stakeholders by identifying the high growth segments.

To strategically analyze each submarket with respect to individual growth trend and their contribution to the market

To analyze competitive developments such as expansions, agreements, new product launches, and acquisitions in the market



To strategically profile the key players and comprehensively analyze their growth strategies.

In this study, the years considered to estimate the market size of NdFeB Permanent Magnets (Neodymium-iron-boron) are as follows:

History Year: 2013-2017

Base Year: 2017

Estimated Year: 2018

Forecast Year 2018 to 2025

For the data information by region, company, type and application, 2017 is considered as the base year. Whenever data information was unavailable for the base year, the prior year has been considered.

Key Stakeholders

NdFeB Permanent Magnets (Neodymium-iron-boron) Manufacturers

NdFeB Permanent Magnets (Neodymium-iron-boron) Distributors/Traders/Wholesalers

NdFeB Permanent Magnets (Neodymium-iron-boron) Subcomponent Manufacturers

Industry Association

Downstream Vendors

Available Customizations

With the given market data, QYResearch offers customizations according to the company's specific needs. The following customization options are available for the report:

Regional and country-level analysis of the NdFeB Permanent Magnets (Neodymium-iron-boron) market, by end-use.

Detailed analysis and profiles of additional market players.



Contents

Global NdFeB Permanent Magnets (Neodymium-iron-boron) Sales Market Report 2018

1 NDFEB PERMANENT MAGNETS (NEODYMIUM-IRON-BORON) MARKET OVERVIEW

- 1.1 Product Overview and Scope of NdFeB Permanent Magnets (Neodymium-iron-boron)
- 1.2 Classification of NdFeB Permanent Magnets (Neodymium-iron-boron) by Product Category
- 1.2.1 Global NdFeB Permanent Magnets (Neodymium-iron-boron) Market Size (Sales) Comparison by Type (2013-2025)
- 1.2.2 Global NdFeB Permanent Magnets (Neodymium-iron-boron) Market Size (Sales) Market Share by Type (Product Category) in 2017
 - 1.2.3 Sintered NdFeB Magnet
 - 1.2.4 Bonded NdFeB Magnet
- 1.3 Global NdFeB Permanent Magnets (Neodymium-iron-boron) Market by Application/End Users
- 1.3.1 Global NdFeB Permanent Magnets (Neodymium-iron-boron) Sales (Volume) and Market Share Comparison by Application (2013-2025)
 - 1.3.1 Consumer electronics
 - 1.3.2 Industrial Motor
 - 1.3.3 Energy-Saving Appliances
 - 1.3.4 Vehicle
- 1.4 Global NdFeB Permanent Magnets (Neodymium-iron-boron) Market by Region
- 1.4.1 Global NdFeB Permanent Magnets (Neodymium-iron-boron) Market Size (Value) Comparison by Region (2013-2025)
- 1.4.2 United States NdFeB Permanent Magnets (Neodymium-iron-boron) Status and Prospect (2013-2025)
- 1.4.3 Europe NdFeB Permanent Magnets (Neodymium-iron-boron) Status and Prospect (2013-2025)
- 1.4.4 China NdFeB Permanent Magnets (Neodymium-iron-boron) Status and Prospect (2013-2025)
- 1.4.5 Japan NdFeB Permanent Magnets (Neodymium-iron-boron) Status and Prospect (2013-2025)
- 1.4.6 Southeast Asia NdFeB Permanent Magnets (Neodymium-iron-boron) Status and Prospect (2013-2025)
- 1.4.7 India NdFeB Permanent Magnets (Neodymium-iron-boron) Status and Prospect



(2013-2025)

- 1.5 Global Market Size (Value and Volume) of NdFeB Permanent Magnets (Neodymium-iron-boron) (2013-2025)
- 1.5.1 Global NdFeB Permanent Magnets (Neodymium-iron-boron) Sales and Growth Rate (2013-2025)
- 1.5.2 Global NdFeB Permanent Magnets (Neodymium-iron-boron) Revenue and Growth Rate (2013-2025)

2 GLOBAL NDFEB PERMANENT MAGNETS (NEODYMIUM-IRON-BORON) COMPETITION BY PLAYERS/SUPPLIERS, TYPE AND APPLICATION

- 2.1 Global NdFeB Permanent Magnets (Neodymium-iron-boron) Market Competition by Players/Suppliers
- 2.1.1 Global NdFeB Permanent Magnets (Neodymium-iron-boron) Sales and Market Share of Key Players/Suppliers (2013-2018)
- 2.1.2 Global NdFeB Permanent Magnets (Neodymium-iron-boron) Revenue and Share by Players/Suppliers (2013-2018)
- 2.2 Global NdFeB Permanent Magnets (Neodymium-iron-boron) (Volume and Value) by Type
- 2.2.1 Global NdFeB Permanent Magnets (Neodymium-iron-boron) Sales and Market Share by Type (2013-2018)
- 2.2.2 Global NdFeB Permanent Magnets (Neodymium-iron-boron) Revenue and Market Share by Type (2013-2018)
- 2.3 Global NdFeB Permanent Magnets (Neodymium-iron-boron) (Volume and Value) by Region
- 2.3.1 Global NdFeB Permanent Magnets (Neodymium-iron-boron) Sales and Market Share by Region (2013-2018)
- 2.3.2 Global NdFeB Permanent Magnets (Neodymium-iron-boron) Revenue and Market Share by Region (2013-2018)
- 2.4 Global NdFeB Permanent Magnets (Neodymium-iron-boron) (Volume) by Application

3 UNITED STATES NDFEB PERMANENT MAGNETS (NEODYMIUM-IRON-BORON) (VOLUME, VALUE AND SALES PRICE)

- 3.1 United States NdFeB Permanent Magnets (Neodymium-iron-boron) Sales and Value (2013-2018)
- 3.1.1 United States NdFeB Permanent Magnets (Neodymium-iron-boron) Sales and Growth Rate (2013-2018)



- 3.1.2 United States NdFeB Permanent Magnets (Neodymium-iron-boron) Revenue and Growth Rate (2013-2018)
- 3.1.3 United States NdFeB Permanent Magnets (Neodymium-iron-boron) Sales Price Trend (2013-2018)
- 3.2 United States NdFeB Permanent Magnets (Neodymium-iron-boron) Sales Volume and Market Share by Players (2013-2018)
- 3.3 United States NdFeB Permanent Magnets (Neodymium-iron-boron) Sales Volume and Market Share by Type (2013-2018)
- 3.4 United States NdFeB Permanent Magnets (Neodymium-iron-boron) Sales Volume and Market Share by Application (2013-2018)

4 EUROPE NDFEB PERMANENT MAGNETS (NEODYMIUM-IRON-BORON) (VOLUME, VALUE AND SALES PRICE)

- 4.1 Europe NdFeB Permanent Magnets (Neodymium-iron-boron) Sales and Value (2013-2018)
- 4.1.1 Europe NdFeB Permanent Magnets (Neodymium-iron-boron) Sales and Growth Rate (2013-2018)
- 4.1.2 Europe NdFeB Permanent Magnets (Neodymium-iron-boron) Revenue and Growth Rate (2013-2018)
- 4.1.3 Europe NdFeB Permanent Magnets (Neodymium-iron-boron) Sales Price Trend (2013-2018)
- 4.2 Europe NdFeB Permanent Magnets (Neodymium-iron-boron) Sales Volume and Market Share by Players (2013-2018)
- 4.3 Europe NdFeB Permanent Magnets (Neodymium-iron-boron) Sales Volume and Market Share by Type (2013-2018)
- 4.4 Europe NdFeB Permanent Magnets (Neodymium-iron-boron) Sales Volume and Market Share by Application (2013-2018)

5 CHINA NDFEB PERMANENT MAGNETS (NEODYMIUM-IRON-BORON) (VOLUME, VALUE AND SALES PRICE)

- 5.1 China NdFeB Permanent Magnets (Neodymium-iron-boron) Sales and Value (2013-2018)
- 5.1.1 China NdFeB Permanent Magnets (Neodymium-iron-boron) Sales and Growth Rate (2013-2018)
- 5.1.2 China NdFeB Permanent Magnets (Neodymium-iron-boron) Revenue and Growth Rate (2013-2018)
 - 5.1.3 China NdFeB Permanent Magnets (Neodymium-iron-boron) Sales Price Trend



(2013-2018)

- 5.2 China NdFeB Permanent Magnets (Neodymium-iron-boron) Sales Volume and Market Share by Players (2013-2018)
- 5.3 China NdFeB Permanent Magnets (Neodymium-iron-boron) Sales Volume and Market Share by Type (2013-2018)
- 5.4 China NdFeB Permanent Magnets (Neodymium-iron-boron) Sales Volume and Market Share by Application (2013-2018)

6 JAPAN NDFEB PERMANENT MAGNETS (NEODYMIUM-IRON-BORON) (VOLUME, VALUE AND SALES PRICE)

- 6.1 Japan NdFeB Permanent Magnets (Neodymium-iron-boron) Sales and Value (2013-2018)
- 6.1.1 Japan NdFeB Permanent Magnets (Neodymium-iron-boron) Sales and Growth Rate (2013-2018)
- 6.1.2 Japan NdFeB Permanent Magnets (Neodymium-iron-boron) Revenue and Growth Rate (2013-2018)
- 6.1.3 Japan NdFeB Permanent Magnets (Neodymium-iron-boron) Sales Price Trend (2013-2018)
- 6.2 Japan NdFeB Permanent Magnets (Neodymium-iron-boron) Sales Volume and Market Share by Players (2013-2018)
- 6.3 Japan NdFeB Permanent Magnets (Neodymium-iron-boron) Sales Volume and Market Share by Type (2013-2018)
- 6.4 Japan NdFeB Permanent Magnets (Neodymium-iron-boron) Sales Volume and Market Share by Application (2013-2018)

7 SOUTHEAST ASIA NDFEB PERMANENT MAGNETS (NEODYMIUM-IRON-BORON) (VOLUME, VALUE AND SALES PRICE)

- 7.1 Southeast Asia NdFeB Permanent Magnets (Neodymium-iron-boron) Sales and Value (2013-2018)
- 7.1.1 Southeast Asia NdFeB Permanent Magnets (Neodymium-iron-boron) Sales and Growth Rate (2013-2018)
- 7.1.2 Southeast Asia NdFeB Permanent Magnets (Neodymium-iron-boron) Revenue and Growth Rate (2013-2018)
- 7.1.3 Southeast Asia NdFeB Permanent Magnets (Neodymium-iron-boron) Sales Price Trend (2013-2018)
- 7.2 Southeast Asia NdFeB Permanent Magnets (Neodymium-iron-boron) Sales Volume and Market Share by Players (2013-2018)



- 7.3 Southeast Asia NdFeB Permanent Magnets (Neodymium-iron-boron) Sales Volume and Market Share by Type (2013-2018)
- 7.4 Southeast Asia NdFeB Permanent Magnets (Neodymium-iron-boron) Sales Volume and Market Share by Application (2013-2018)

8 INDIA NDFEB PERMANENT MAGNETS (NEODYMIUM-IRON-BORON) (VOLUME, VALUE AND SALES PRICE)

- 8.1 India NdFeB Permanent Magnets (Neodymium-iron-boron) Sales and Value (2013-2018)
- 8.1.1 India NdFeB Permanent Magnets (Neodymium-iron-boron) Sales and Growth Rate (2013-2018)
- 8.1.2 India NdFeB Permanent Magnets (Neodymium-iron-boron) Revenue and Growth Rate (2013-2018)
- 8.1.3 India NdFeB Permanent Magnets (Neodymium-iron-boron) Sales Price Trend (2013-2018)
- 8.2 India NdFeB Permanent Magnets (Neodymium-iron-boron) Sales Volume and Market Share by Players (2013-2018)
- 8.3 India NdFeB Permanent Magnets (Neodymium-iron-boron) Sales Volume and Market Share by Type (2013-2018)
- 8.4 India NdFeB Permanent Magnets (Neodymium-iron-boron) Sales Volume and Market Share by Application (2013-2018)

9 GLOBAL NDFEB PERMANENT MAGNETS (NEODYMIUM-IRON-BORON) PLAYERS/SUPPLIERS PROFILES AND SALES DATA

- 9.1 Hitachi Metals
 - 9.1.1 Company Basic Information, Manufacturing Base and Competitors
- 9.1.2 NdFeB Permanent Magnets (Neodymium-iron-boron) Product Category, Application and Specification
 - 9.1.2.1 Product A
 - 9.1.2.2 Product B
- 9.1.3 Hitachi Metals NdFeB Permanent Magnets (Neodymium-iron-boron) Sales, Revenue, Price and Gross Margin (2013-2018)
 - 9.1.4 Main Business/Business Overview
- 9.2 MMC
 - 9.2.1 Company Basic Information, Manufacturing Base and Competitors
- 9.2.2 NdFeB Permanent Magnets (Neodymium-iron-boron) Product Category, Application and Specification



- 9.2.2.1 Product A
- 9.2.2.2 Product B
- 9.2.3 MMC NdFeB Permanent Magnets (Neodymium-iron-boron) Sales, Revenue,

Price and Gross Margin (2013-2018)

- 9.2.4 Main Business/Business Overview
- 9.3 Vacuumschmelze
- 9.3.1 Company Basic Information, Manufacturing Base and Competitors
- 9.3.2 NdFeB Permanent Magnets (Neodymium-iron-boron) Product Category,

Application and Specification

- 9.3.2.1 Product A
- 9.3.2.2 Product B
- 9.3.3 Vacuumschmelze NdFeB Permanent Magnets (Neodymium-iron-boron) Sales,

Revenue, Price and Gross Margin (2013-2018)

- 9.3.4 Main Business/Business Overview
- 9.4 TDK
 - 9.4.1 Company Basic Information, Manufacturing Base and Competitors
 - 9.4.2 NdFeB Permanent Magnets (Neodymium-iron-boron) Product Category,

Application and Specification

- 9.4.2.1 Product A
- 9.4.2.2 Product B
- 9.4.3 TDK NdFeB Permanent Magnets (Neodymium-iron-boron) Sales, Revenue,

Price and Gross Margin (2013-2018)

- 9.4.4 Main Business/Business Overview
- 9.5 Zhenfhai Magnetic
 - 9.5.1 Company Basic Information, Manufacturing Base and Competitors
 - 9.5.2 NdFeB Permanent Magnets (Neodymium-iron-boron) Product Category,

Application and Specification

- 9.5.2.1 Product A
- 9.5.2.2 Product B
- 9.5.3 Zhenfhai Magnetic NdFeB Permanent Magnets (Neodymium-iron-boron) Sales,

Revenue, Price and Gross Margin (2013-2018)

- 9.5.4 Main Business/Business Overview
- 9.6 Ningbo Yunsheng
 - 9.6.1 Company Basic Information, Manufacturing Base and Competitors
 - 9.6.2 NdFeB Permanent Magnets (Neodymium-iron-boron) Product Category,

Application and Specification

- 9.6.2.1 Product A
- 9.6.2.2 Product B
- 9.6.3 Ningbo Yunsheng NdFeB Permanent Magnets (Neodymium-iron-boron) Sales,



Revenue, Price and Gross Margin (2013-2018)

- 9.6.4 Main Business/Business Overview
- 9.7 Tianhe Magnets
 - 9.7.1 Company Basic Information, Manufacturing Base and Competitors
 - 9.7.2 NdFeB Permanent Magnets (Neodymium-iron-boron) Product Category,

Application and Specification

- 9.7.2.1 Product A
- 9.7.2.2 Product B
- 9.7.3 Tianhe Magnets NdFeB Permanent Magnets (Neodymium-iron-boron) Sales, Revenue, Price and Gross Margin (2013-2018)
- 9.7.4 Main Business/Business Overview
- 9.8 Shougang Magnetic Material
 - 9.8.1 Company Basic Information, Manufacturing Base and Competitors
- 9.8.2 NdFeB Permanent Magnets (Neodymium-iron-boron) Product Category,

Application and Specification

- 9.8.2.1 Product A
- 9.8.2.2 Product B
- 9.8.3 Shougang Magnetic Material NdFeB Permanent Magnets (Neodymium-ironboron) Sales, Revenue, Price and Gross Margin (2013-2018)
 - 9.8.4 Main Business/Business Overview
- 9.9 Jingci Magne
 - 9.9.1 Company Basic Information, Manufacturing Base and Competitors
 - 9.9.2 NdFeB Permanent Magnets (Neodymium-iron-boron) Product Category,

Application and Specification

- 9.9.2.1 Product A
- 9.9.2.2 Product B
- 9.9.3 Jingci Magne NdFeB Permanent Magnets (Neodymium-iron-boron) Sales,

Revenue, Price and Gross Margin (2013-2018)

9.9.4 Main Business/Business Overview

10 NDFEB PERMANENT MAGNETS (NEODYMIUM-IRON-BORON) MAUFACTURING COST ANALYSIS

- 10.1 NdFeB Permanent Magnets (Neodymium-iron-boron) Key Raw Materials Analysis
 - 10.1.1 Key Raw Materials
 - 10.1.2 Price Trend of Key Raw Materials
 - 10.1.3 Key Suppliers of Raw Materials
 - 10.1.4 Market Concentration Rate of Raw Materials
- 10.2 Proportion of Manufacturing Cost Structure



- 10.2.1 Raw Materials
- 10.2.2 Labor Cost
- 10.2.3 Manufacturing Process Analysis of NdFeB Permanent Magnets (Neodymium-iron-boron)
- 10.3 Manufacturing Process Analysis of NdFeB Permanent Magnets (Neodymium-iron-boron)

11 INDUSTRIAL CHAIN, SOURCING STRATEGY AND DOWNSTREAM BUYERS

- 11.1 NdFeB Permanent Magnets (Neodymium-iron-boron) Industrial Chain Analysis
- 11.2 Upstream Raw Materials Sourcing
- 11.3 Raw Materials Sources of NdFeB Permanent Magnets (Neodymium-iron-boron) Major Manufacturers in 2017
- 11.4 Downstream Buyers

12 MARKETING STRATEGY ANALYSIS, DISTRIBUTORS/TRADERS

- 12.1 Marketing Channel
 - 12.1.1 Direct Marketing
 - 12.1.2 Indirect Marketing
- 12.1.3 Marketing Channel Development Trend
- 12.2 Market Positioning
 - 12.2.1 Pricing Strategy
 - 12.2.2 Brand Strategy
 - 12.2.3 Target Client
- 12.3 Distributors/Traders List

13 MARKET EFFECT FACTORS ANALYSIS

- 13.1 Technology Progress/Risk
 - 13.1.1 Substitutes Threat
- 13.1.2 Technology Progress in Related Industry
- 13.2 Consumer Needs/Customer Preference Change
- 13.3 Economic/Political Environmental Change

14 GLOBAL NDFEB PERMANENT MAGNETS (NEODYMIUM-IRON-BORON) MARKET FORECAST (2018-2025)

14.1 Global NdFeB Permanent Magnets (Neodymium-iron-boron) Sales Volume,



Revenue and Price Forecast (2018-2025)

- 14.1.1 Global NdFeB Permanent Magnets (Neodymium-iron-boron) Sales Volume and Growth Rate Forecast (2018-2025)
- 14.1.2 Global NdFeB Permanent Magnets (Neodymium-iron-boron) Revenue and Growth Rate Forecast (2018-2025)
- 14.1.3 Global NdFeB Permanent Magnets (Neodymium-iron-boron) Price and Trend Forecast (2018-2025)
- 14.2 Global NdFeB Permanent Magnets (Neodymium-iron-boron) Sales Volume, Revenue and Growth Rate Forecast by Region (2018-2025)
- 14.2.1 Global NdFeB Permanent Magnets (Neodymium-iron-boron) Sales Volume and Growth Rate Forecast by Regions (2018-2025)
- 14.2.2 Global NdFeB Permanent Magnets (Neodymium-iron-boron) Revenue and Growth Rate Forecast by Regions (2018-2025)
- 14.2.3 United States NdFeB Permanent Magnets (Neodymium-iron-boron) Sales Volume, Revenue and Growth Rate Forecast (2018-2025)
- 14.2.4 Europe NdFeB Permanent Magnets (Neodymium-iron-boron) Sales Volume, Revenue and Growth Rate Forecast (2018-2025)
- 14.2.5 China NdFeB Permanent Magnets (Neodymium-iron-boron) Sales Volume, Revenue and Growth Rate Forecast (2018-2025)
- 14.2.6 Japan NdFeB Permanent Magnets (Neodymium-iron-boron) Sales Volume, Revenue and Growth Rate Forecast (2018-2025)
- 14.2.7 Southeast Asia NdFeB Permanent Magnets (Neodymium-iron-boron) Sales Volume, Revenue and Growth Rate Forecast (2018-2025)
- 14.2.8 India NdFeB Permanent Magnets (Neodymium-iron-boron) Sales Volume, Revenue and Growth Rate Forecast (2018-2025)
- 14.3 Global NdFeB Permanent Magnets (Neodymium-iron-boron) Sales Volume, Revenue and Price Forecast by Type (2018-2025)
- 14.3.1 Global NdFeB Permanent Magnets (Neodymium-iron-boron) Sales Forecast by Type (2018-2025)
- 14.3.2 Global NdFeB Permanent Magnets (Neodymium-iron-boron) Revenue Forecast by Type (2018-2025)
- 14.3.3 Global NdFeB Permanent Magnets (Neodymium-iron-boron) Price Forecast by Type (2018-2025)
- 14.4 Global NdFeB Permanent Magnets (Neodymium-iron-boron) Sales Volume Forecast by Application (2018-2025)

15 RESEARCH FINDINGS AND CONCLUSION

16 APPENDIX



- 16.1 Methodology/Research Approach
 - 16.1.1 Research Programs/Design
 - 16.1.2 Market Size Estimation
 - 16.1.3 Market Breakdown and Data Triangulation
- 16.2 Data Source
 - 16.2.1 Secondary Sources
 - 16.2.2 Primary Sources
- 16.3 Disclaimer

The report requires updating with new data and is sent in 2-3 business days after order is placed.



List Of Tables

LIST OF TABLES AND FIGURES

Figure Product Picture of NdFeB Permanent Magnets (Neodymium-iron-boron)

Figure Global NdFeB Permanent Magnets (Neodymium-iron-boron) Sales Volume Comparison (K MT) by Type (2013-2025)

Figure Global NdFeB Permanent Magnets (Neodymium-iron-boron) Sales Volume

Market Share by Type (Product Category) in 2017

Figure Sintered NdFeB Magnet Product Picture

Figure Bonded NdFeB Magnet Product Picture

Figure Global NdFeB Permanent Magnets (Neodymium-iron-boron) Sales Comparison (K MT) by Application (2013-2025)

Figure Global Sales Market Share of NdFeB Permanent Magnets (Neodymium-iron-

boron) by Application in 2017

Figure Consumer electronics Examples

Table Key Downstream Customer in Consumer electronics

Figure Industrial Motor Examples

Table Key Downstream Customer in Industrial Motor

Figure Energy-Saving Appliances Examples

Table Key Downstream Customer in Energy-Saving Appliances

Figure Vehicle Examples

Table Key Downstream Customer in Vehicle

Figure Global NdFeB Permanent Magnets (Neodymium-iron-boron) Market Size (Million USD) by Regions (2013-2025)

Figure United States NdFeB Permanent Magnets (Neodymium-iron-boron) Revenue (Million USD) and Growth Rate (2013-2025)

Figure Europe NdFeB Permanent Magnets (Neodymium-iron-boron) Revenue (Million USD) and Growth Rate (2013-2025)

Figure China NdFeB Permanent Magnets (Neodymium-iron-boron) Revenue (Million USD) and Growth Rate (2013-2025)

Figure Japan NdFeB Permanent Magnets (Neodymium-iron-boron) Revenue (Million USD) and Growth Rate (2013-2025)

Figure Southeast Asia NdFeB Permanent Magnets (Neodymium-iron-boron) Revenue (Million USD) and Growth Rate (2013-2025)

Figure India NdFeB Permanent Magnets (Neodymium-iron-boron) Revenue (Million USD) and Growth Rate (2013-2025)

Figure Global NdFeB Permanent Magnets (Neodymium-iron-boron) Sales Volume (K MT) and Growth Rate (2013-2025)



Figure Global NdFeB Permanent Magnets (Neodymium-iron-boron) Revenue (Million USD) and Growth Rate (2013-2025)

Figure Global Market Major Players NdFeB Permanent Magnets (Neodymium-iron-boron) Sales Volume (K MT) (2013-2018)

Table Global NdFeB Permanent Magnets (Neodymium-iron-boron) Sales (K MT) of Key Players/Suppliers (2013-2018)

Table Global NdFeB Permanent Magnets (Neodymium-iron-boron) Sales Share by Players/Suppliers (2013-2018)

Figure 2017 NdFeB Permanent Magnets (Neodymium-iron-boron) Sales Share by Players/Suppliers

Figure 2017 NdFeB Permanent Magnets (Neodymium-iron-boron) Sales Share by Players/Suppliers

Figure Global NdFeB Permanent Magnets (Neodymium-iron-boron) Revenue (Million USD) by Players/Suppliers (2013-2018)

Table Global NdFeB Permanent Magnets (Neodymium-iron-boron) Revenue (Million USD) by Players/Suppliers (2013-2018)

Table Global NdFeB Permanent Magnets (Neodymium-iron-boron) Revenue Share by Players/Suppliers (2013-2018)

Table 2017 Global NdFeB Permanent Magnets (Neodymium-iron-boron) Revenue Share by Players

Table 2017 Global NdFeB Permanent Magnets (Neodymium-iron-boron) Revenue Share by Players

Table Global NdFeB Permanent Magnets (Neodymium-iron-boron) Sales (K MT) and Market Share by Type (2013-2018)

Table Global NdFeB Permanent Magnets (Neodymium-iron-boron) Sales Share (K MT) by Type (2013-2018)

Figure Sales Market Share of NdFeB Permanent Magnets (Neodymium-iron-boron) by Type (2013-2018)

Figure Global NdFeB Permanent Magnets (Neodymium-iron-boron) Sales Growth Rate by Type (2013-2018)

Table Global NdFeB Permanent Magnets (Neodymium-iron-boron) Revenue (Million USD) and Market Share by Type (2013-2018)

Table Global NdFeB Permanent Magnets (Neodymium-iron-boron) Revenue Share by Type (2013-2018)

Figure Revenue Market Share of NdFeB Permanent Magnets (Neodymium-iron-boron) by Type (2013-2018)

Figure Global NdFeB Permanent Magnets (Neodymium-iron-boron) Revenue Growth Rate by Type (2013-2018)

Table Global NdFeB Permanent Magnets (Neodymium-iron-boron) Sales Volume (K



MT) and Market Share by Region (2013-2018)

Table Global NdFeB Permanent Magnets (Neodymium-iron-boron) Sales Share by Region (2013-2018)

Figure Sales Market Share of NdFeB Permanent Magnets (Neodymium-iron-boron) by Region (2013-2018)

Figure Global NdFeB Permanent Magnets (Neodymium-iron-boron) Sales Growth Rate by Region in 2017

Table Global NdFeB Permanent Magnets (Neodymium-iron-boron) Revenue (Million USD) and Market Share by Region (2013-2018)

Table Global NdFeB Permanent Magnets (Neodymium-iron-boron) Revenue Share (%) by Region (2013-2018)

Figure Revenue Market Share of NdFeB Permanent Magnets (Neodymium-iron-boron) by Region (2013-2018)

Figure Global NdFeB Permanent Magnets (Neodymium-iron-boron) Revenue Growth Rate by Region in 2017

Table Global NdFeB Permanent Magnets (Neodymium-iron-boron) Revenue (Million USD) and Market Share by Region (2013-2018)

Table Global NdFeB Permanent Magnets (Neodymium-iron-boron) Revenue Share (%) by Region (2013-2018)

Figure Revenue Market Share of NdFeB Permanent Magnets (Neodymium-iron-boron) by Region (2013-2018)

Figure Global NdFeB Permanent Magnets (Neodymium-iron-boron) Revenue Market Share by Region in 2017

Table Global NdFeB Permanent Magnets (Neodymium-iron-boron) Sales Volume (K MT) and Market Share by Application (2013-2018)

Table Global NdFeB Permanent Magnets (Neodymium-iron-boron) Sales Share (%) by Application (2013-2018)

Figure Sales Market Share of NdFeB Permanent Magnets (Neodymium-iron-boron) by Application (2013-2018)

Figure Global NdFeB Permanent Magnets (Neodymium-iron-boron) Sales Market Share by Application (2013-2018)

Figure United States NdFeB Permanent Magnets (Neodymium-iron-boron) Sales (K MT) and Growth Rate (2013-2018)

Figure United States NdFeB Permanent Magnets (Neodymium-iron-boron) Revenue (Million USD) and Growth Rate (2013-2018)

Figure United States NdFeB Permanent Magnets (Neodymium-iron-boron) Sales Price (USD/MT) Trend (2013-2018)

Table United States NdFeB Permanent Magnets (Neodymium-iron-boron) Sales Volume (K MT) by Players (2013-2018)



Table United States NdFeB Permanent Magnets (Neodymium-iron-boron) Sales Volume Market Share by Players (2013-2018)

Figure United States NdFeB Permanent Magnets (Neodymium-iron-boron) Sales Volume Market Share by Players in 2017

Table United States NdFeB Permanent Magnets (Neodymium-iron-boron) Sales Volume (K MT) by Type (2013-2018)

Table United States NdFeB Permanent Magnets (Neodymium-iron-boron) Sales Volume Market Share by Type (2013-2018)

Figure United States NdFeB Permanent Magnets (Neodymium-iron-boron) Sales Volume Market Share by Type in 2017

Table United States NdFeB Permanent Magnets (Neodymium-iron-boron) Sales Volume (K MT) by Application (2013-2018)

Table United States NdFeB Permanent Magnets (Neodymium-iron-boron) Sales Volume Market Share by Application (2013-2018)

Figure United States NdFeB Permanent Magnets (Neodymium-iron-boron) Sales Volume Market Share by Application in 2017

Figure Europe NdFeB Permanent Magnets (Neodymium-iron-boron) Sales (K MT) and Growth Rate (2013-2018)

Figure Europe NdFeB Permanent Magnets (Neodymium-iron-boron) Revenue (Million USD) and Growth Rate (2013-2018)

Figure Europe NdFeB Permanent Magnets (Neodymium-iron-boron) Sales Price (USD/MT) Trend (2013-2018)

Table Europe NdFeB Permanent Magnets (Neodymium-iron-boron) Sales Volume (K MT) by Players (2013-2018)

Table Europe NdFeB Permanent Magnets (Neodymium-iron-boron) Sales Volume Market Share by Players (2013-2018)

Figure Europe NdFeB Permanent Magnets (Neodymium-iron-boron) Sales Volume Market Share by Players in 2017

Table Europe NdFeB Permanent Magnets (Neodymium-iron-boron) Sales Volume (K MT) by Type (2013-2018)

Table Europe NdFeB Permanent Magnets (Neodymium-iron-boron) Sales Volume Market Share by Type (2013-2018)

Figure Europe NdFeB Permanent Magnets (Neodymium-iron-boron) Sales Volume Market Share by Type in 2017

Table Europe NdFeB Permanent Magnets (Neodymium-iron-boron) Sales Volume (K MT) by Application (2013-2018)

Table Europe NdFeB Permanent Magnets (Neodymium-iron-boron) Sales Volume Market Share by Application (2013-2018)

Figure Europe NdFeB Permanent Magnets (Neodymium-iron-boron) Sales Volume



Market Share by Application in 2017

Figure China NdFeB Permanent Magnets (Neodymium-iron-boron) Sales (K MT) and Growth Rate (2013-2018)

Figure China NdFeB Permanent Magnets (Neodymium-iron-boron) Revenue (Million USD) and Growth Rate (2013-2018)

Figure China NdFeB Permanent Magnets (Neodymium-iron-boron) Sales Price (USD/MT) Trend (2013-2018)

Table China NdFeB Permanent Magnets (Neodymium-iron-boron) Sales Volume (K MT) by Players (2013-2018)

Table China NdFeB Permanent Magnets (Neodymium-iron-boron) Sales Volume Market Share by Players (2013-2018)

Figure China NdFeB Permanent Magnets (Neodymium-iron-boron) Sales Volume Market Share by Players in 2017

Table China NdFeB Permanent Magnets (Neodymium-iron-boron) Sales Volume (K MT) by Type (2013-2018)

Table China NdFeB Permanent Magnets (Neodymium-iron-boron) Sales Volume Market Share by Type (2013-2018)

Figure China NdFeB Permanent Magnets (Neodymium-iron-boron) Sales Volume Market Share by Type in 2017

Table China NdFeB Permanent Magnets (Neodymium-iron-boron) Sales Volume (K MT) by Application (2013-2018)

Table China NdFeB Permanent Magnets (Neodymium-iron-boron) Sales Volume Market Share by Application (2013-2018)

Figure China NdFeB Permanent Magnets (Neodymium-iron-boron) Sales Volume Market Share by Application in 2017

Figure Japan NdFeB Permanent Magnets (Neodymium-iron-boron) Sales (K MT) and Growth Rate (2013-2018)

Figure Japan NdFeB Permanent Magnets (Neodymium-iron-boron) Revenue (Million USD) and Growth Rate (2013-2018)

Figure Japan NdFeB Permanent Magnets (Neodymium-iron-boron) Sales Price (USD/MT) Trend (2013-2018)

Table Japan NdFeB Permanent Magnets (Neodymium-iron-boron) Sales Volume (K MT) by Players (2013-2018)

Table Japan NdFeB Permanent Magnets (Neodymium-iron-boron) Sales Volume Market Share by Players (2013-2018)

Figure Japan NdFeB Permanent Magnets (Neodymium-iron-boron) Sales Volume Market Share by Players in 2017

Table Japan NdFeB Permanent Magnets (Neodymium-iron-boron) Sales Volume (K MT) by Type (2013-2018)



Table Japan NdFeB Permanent Magnets (Neodymium-iron-boron) Sales Volume Market Share by Type (2013-2018)

Figure Japan NdFeB Permanent Magnets (Neodymium-iron-boron) Sales Volume Market Share by Type in 2017

Table Japan NdFeB Permanent Magnets (Neodymium-iron-boron) Sales Volume (K MT) by Application (2013-2018)

Table Japan NdFeB Permanent Magnets (Neodymium-iron-boron) Sales Volume Market Share by Application (2013-2018)

Figure Japan NdFeB Permanent Magnets (Neodymium-iron-boron) Sales Volume Market Share by Application in 2017

Figure Southeast Asia NdFeB Permanent Magnets (Neodymium-iron-boron) Sales (K MT) and Growth Rate (2013-2018)

Figure Southeast Asia NdFeB Permanent Magnets (Neodymium-iron-boron) Revenue (Million USD) and Growth Rate (2013-2018)

Figure Southeast Asia NdFeB Permanent Magnets (Neodymium-iron-boron) Sales Price (USD/MT) Trend (2013-2018)

Table Southeast Asia NdFeB Permanent Magnets (Neodymium-iron-boron) Sales Volume (K MT) by Players (2013-2018)

Table Southeast Asia NdFeB Permanent Magnets (Neodymium-iron-boron) Sales Volume Market Share by Players (2013-2018)

Figure Southeast Asia NdFeB Permanent Magnets (Neodymium-iron-boron) Sales Volume Market Share by Players in 2017

Table Southeast Asia NdFeB Permanent Magnets (Neodymium-iron-boron) Sales Volume (K MT) by Type (2013-2018)

Table Southeast Asia NdFeB Permanent Magnets (Neodymium-iron-boron) Sales Volume Market Share by Type (2013-2018)

Figure Southeast Asia NdFeB Permanent Magnets (Neodymium-iron-boron) Sales Volume Market Share by Type in 2017

Table Southeast Asia NdFeB Permanent Magnets (Neodymium-iron-boron) Sales Volume (K MT) by Application (2013-2018)

Table Southeast Asia NdFeB Permanent Magnets (Neodymium-iron-boron) Sales Volume Market Share by Application (2013-2018)

Figure Southeast Asia NdFeB Permanent Magnets (Neodymium-iron-boron) Sales Volume Market Share by Application in 2017

Figure India NdFeB Permanent Magnets (Neodymium-iron-boron) Sales (K MT) and Growth Rate (2013-2018)

Figure India NdFeB Permanent Magnets (Neodymium-iron-boron) Revenue (Million USD) and Growth Rate (2013-2018)

Figure India NdFeB Permanent Magnets (Neodymium-iron-boron) Sales Price



(USD/MT) Trend (2013-2018)

Table India NdFeB Permanent Magnets (Neodymium-iron-boron) Sales Volume (K MT) by Players (2013-2018)

Table India NdFeB Permanent Magnets (Neodymium-iron-boron) Sales Volume Market Share by Players (2013-2018)

Figure India NdFeB Permanent Magnets (Neodymium-iron-boron) Sales Volume Market Share by Players in 2017

Table India NdFeB Permanent Magnets (Neodymium-iron-boron) Sales Volume (K MT) by Type (2013-2018)

Table India NdFeB Permanent Magnets (Neodymium-iron-boron) Sales Volume Market Share by Type (2013-2018)

Figure India NdFeB Permanent Magnets (Neodymium-iron-boron) Sales Volume Market Share by Type in 2017

Table India NdFeB Permanent Magnets (Neodymium-iron-boron) Sales Volume (K MT) by Application (2013-2018)

Table India NdFeB Permanent Magnets (Neodymium-iron-boron) Sales Volume Market Share by Application (2013-2018)

Figure India NdFeB Permanent Magnets (Neodymium-iron-boron) Sales Volume Market Share by Application in 2017

Table Hitachi Metals Basic Information List

Table Hitachi Metals NdFeB Permanent Magnets (Neodymium-iron-boron) Sales (K MT), Revenue (Million USD), Price (USD/MT) and Gross Margin (2013-2018)

Figure Hitachi Metals NdFeB Permanent Magnets (Neodymium-iron-boron) Sales Growth Rate (2013-2018)

Figure Hitachi Metals NdFeB Permanent Magnets (Neodymium-iron-boron) Sales Global Market Share (2013-2018)

Figure Hitachi Metals NdFeB Permanent Magnets (Neodymium-iron-boron) Revenue Global Market Share (2013-2018)

Table MMC Basic Information List

Table MMC NdFeB Permanent Magnets (Neodymium-iron-boron) Sales (K MT),

Revenue (Million USD), Price (USD/MT) and Gross Margin (2013-2018)

Figure MMC NdFeB Permanent Magnets (Neodymium-iron-boron) Sales Growth Rate (2013-2018)

Figure MMC NdFeB Permanent Magnets (Neodymium-iron-boron) Sales Global Market Share (2013-2018)

Figure MMC NdFeB Permanent Magnets (Neodymium-iron-boron) Revenue Global Market Share (2013-2018)

Table Vacuumschmelze Basic Information List

Table Vacuumschmelze NdFeB Permanent Magnets (Neodymium-iron-boron) Sales (K



MT), Revenue (Million USD), Price (USD/MT) and Gross Margin (2013-2018)

Figure Vacuumschmelze NdFeB Permanent Magnets (Neodymium-iron-boron) Sales Growth Rate (2013-2018)

Figure Vacuumschmelze NdFeB Permanent Magnets (Neodymium-iron-boron) Sales Global Market Share (2013-2018

Figure Vacuumschmelze NdFeB Permanent Magnets (Neodymium-iron-boron) Revenue Global Market Share (2013-2018)

Table TDK Basic Information List

Table TDK NdFeB Permanent Magnets (Neodymium-iron-boron) Sales (K MT),

Revenue (Million USD), Price (USD/MT) and Gross Margin (2013-2018)

Figure TDK NdFeB Permanent Magnets (Neodymium-iron-boron) Sales Growth Rate (2013-2018)

Figure TDK NdFeB Permanent Magnets (Neodymium-iron-boron) Sales Global Market Share (2013-2018)

Figure TDK NdFeB Permanent Magnets (Neodymium-iron-boron) Revenue Global Market Share (2013-2018)

Table Zhenfhai Magnetic Basic Information List

Table Zhenfhai Magnetic NdFeB Permanent Magnets (Neodymium-iron-boron) Sales (K MT), Revenue (Million USD), Price (USD/MT) and Gross Margin (2013-2018)

Figure Zhenfhai Magnetic NdFeB Permanent Magnets (Neodymium-iron-boron) Sales Growth Rate (2013-2018)

Figure Zhenfhai Magnetic NdFeB Permanent Magnets (Neodymium-iron-boron) Sales Global Market Share (2013-2018)

Figure Zhenfhai Magnetic NdFeB Permanent Magnets (Neodymium-iron-boron) Revenue Global Market Share (2013-2018)

Table Ningbo Yunsheng Basic Information List

Table Ningbo Yunsheng NdFeB Permanent Magnets (Neodymium-iron-boron) Sales (K MT), Revenue (Million USD), Price (USD/MT) and Gross Margin (2013-2018)

Figure Ningbo Yunsheng NdFeB Permanent Magnets (Neodymium-iron-boron) Sales Growth Rate (2013-2018)

Figure Ningbo Yunsheng NdFeB Permanent Magnets (Neodymium-iron-boron) Sales Global Market Share (2013-2018

Figure Ningbo Yunsheng NdFeB Permanent Magnets (Neodymium-iron-boron) Revenue Global Market Share (2013-2018)

Table Tianhe Magnets Basic Information List

Table Tianhe Magnets NdFeB Permanent Magnets (Neodymium-iron-boron) Sales (K MT), Revenue (Million USD), Price (USD/MT) and Gross Margin (2013-2018) Figure Tianhe Magnets NdFeB Permanent Magnets (Neodymium-iron-boron) Sales Growth Rate (2013-2018)



Figure Tianhe Magnets NdFeB Permanent Magnets (Neodymium-iron-boron) Sales Global Market Share (2013-2018)

Figure Tianhe Magnets NdFeB Permanent Magnets (Neodymium-iron-boron) Revenue Global Market Share (2013-2018)

Table Shougang Magnetic Material Basic Information List

Table Shougang Magnetic Material NdFeB Permanent Magnets (Neodymium-iron-boron) Sales (K MT), Revenue (Million USD), Price (USD/MT) and Gross Margin (2013-2018)

Figure Shougang Magnetic Material NdFeB Permanent Magnets (Neodymium-iron-boron) Sales Growth Rate (2013-2018)

Figure Shougang Magnetic Material NdFeB Permanent Magnets (Neodymium-iron-boron) Sales Global Market Share (2013-2018

Figure Shougang Magnetic Material NdFeB Permanent Magnets (Neodymium-iron-boron) Revenue Global Market Share (2013-2018)

Table Jingci Magne Basic Information List

Table Jingci Magne NdFeB Permanent Magnets (Neodymium-iron-boron) Sales (K MT), Revenue (Million USD), Price (USD/MT) and Gross Margin (2013-2018)

Figure Jingci Magne NdFeB Permanent Magnets (Neodymium-iron-boron) Sales Growth Rate (2013-2018)

Figure Jingci Magne NdFeB Permanent Magnets (Neodymium-iron-boron) Sales Global Market Share (2013-2018)

Figure Jingci Magne NdFeB Permanent Magnets (Neodymium-iron-boron) Revenue Global Market Share (2013-2018)

Table Production Base and Market Concentration Rate of Raw Material

Figure Price Trend of Key Raw Materials

Table Key Suppliers of Raw Materials

Figure Manufacturing Cost Structure of NdFeB Permanent Magnets (Neodymium-iron-boron)

Figure Manufacturing Process Analysis of NdFeB Permanent Magnets (Neodymium-iron-boron)

Figure NdFeB Permanent Magnets (Neodymium-iron-boron) Industrial Chain Analysis Table Raw Materials Sources of NdFeB Permanent Magnets (Neodymium-iron-boron) Major Players in 2017

Table Major Buyers of NdFeB Permanent Magnets (Neodymium-iron-boron)

Table Distributors/Traders List

Figure Global NdFeB Permanent Magnets (Neodymium-iron-boron) Sales Volume (K MT) and Growth Rate Forecast (2018-2025)

Figure Global NdFeB Permanent Magnets (Neodymium-iron-boron) Revenue (Million USD) and Growth Rate Forecast (2018-2025)



Figure Global NdFeB Permanent Magnets (Neodymium-iron-boron) Price (USD/MT) and Trend Forecast (2018-2025)

Table Global NdFeB Permanent Magnets (Neodymium-iron-boron) Sales Volume (K MT) Forecast by Regions (2018-2025)

Figure Global NdFeB Permanent Magnets (Neodymium-iron-boron) Sales Volume Market Share Forecast by Regions (2018-2025)

Figure Global NdFeB Permanent Magnets (Neodymium-iron-boron) Sales Volume Market Share Forecast by Regions in 2025

Table Global NdFeB Permanent Magnets (Neodymium-iron-boron) Revenue (Million USD) Forecast by Regions (2018-2025)

Figure Global NdFeB Permanent Magnets (Neodymium-iron-boron) Revenue Market Share Forecast by Regions (2018-2025)

Figure Global NdFeB Permanent Magnets (Neodymium-iron-boron) Revenue Market Share Forecast by Regions in 2025

Figure United States NdFeB Permanent Magnets (Neodymium-iron-boron) Sales Volume (K MT) and Growth Rate Forecast (2018-2025)

Figure United States NdFeB Permanent Magnets (Neodymium-iron-boron) Revenue (Million USD) and Growth Rate Forecast (2018-2025)

Figure Europe NdFeB Permanent Magnets (Neodymium-iron-boron) Sales Volume (K MT) and Growth Rate Forecast (2018-2025)

Figure Europe NdFeB Permanent Magnets (Neodymium-iron-boron) Revenue and Growth Rate Forecast (2018-2025)

Figure China NdFeB Permanent Magnets (Neodymium-iron-boron) Sales Volume (K MT) and Growth Rate Forecast (2018-2025)

Figure China NdFeB Permanent Magnets (Neodymium-iron-boron) Revenue (Million USD) and Growth Rate Forecast (2018-2025)

Figure Japan NdFeB Permanent Magnets (Neodymium-iron-boron) Sales Volume (K MT) and Growth Rate Forecast (2018-2025)

Figure Japan NdFeB Permanent Magnets (Neodymium-iron-boron) Revenue (Million USD) and Growth Rate Forecast (2018-2025)

Figure Southeast Asia NdFeB Permanent Magnets (Neodymium-iron-boron) Sales Volume (K MT) and Growth Rate Forecast (2018-2025)

Figure Southeast Asia NdFeB Permanent Magnets (Neodymium-iron-boron) Revenue (Million USD) and Growth Rate Forecast (2018-2025)

Figure India NdFeB Permanent Magnets (Neodymium-iron-boron) Sales Volume (K MT) and Growth Rate Forecast (2018-2025)

Figure India NdFeB Permanent Magnets (Neodymium-iron-boron) Revenue (Million USD) and Growth Rate Forecast (2018-2025)

Table Global NdFeB Permanent Magnets (Neodymium-iron-boron) Sales (K MT)



Forecast by Type (2018-2025)

Figure Global NdFeB Permanent Magnets (Neodymium-iron-boron) Sales Volume Market Share Forecast by Type (2018-2025)

Table Global NdFeB Permanent Magnets (Neodymium-iron-boron) Revenue (Million USD) Forecast by Type (2018-2025)

Figure Global NdFeB Permanent Magnets (Neodymium-iron-boron) Revenue Market Share Forecast by Type (2018-2025)

Table Global NdFeB Permanent Magnets (Neodymium-iron-boron) Price (USD/MT) Forecast by Type (2018-2025)

Table Global NdFeB Permanent Magnets (Neodymium-iron-boron) Sales (K MT) Forecast by Application (2018-2025)

Figure Global NdFeB Permanent Magnets (Neodymium-iron-boron) Sales Market Share Forecast by Application (2018-2025)

Table Research Programs/Design for This Report

Figure Bottom-up and Top-down Approaches for This Report

Figure Data Triangulation

Table Key Data Information from Secondary Sources

Table Key Data Information from Primary Sources



I would like to order

Product name: Global NdFeB Permanent Magnets (Neodymium-iron-boron) Sales Market Report 2018

Product link: https://marketpublishers.com/r/G7AED015795EN.html

Price: US\$ 4,000.00 (Single User License / Electronic Delivery)

If you want to order Corporate License or Hard Copy, please, contact our Customer

Service:

info@marketpublishers.com

Payment

First name:

To pay by Credit Card (Visa, MasterCard, American Express, PayPal), please, click button on product page https://marketpublishers.com/r/G7AED015795EN.html

To pay by Wire Transfer, please, fill in your contact details in the form below:

Last name:	
Email:	
Company:	
Address:	
City:	
Zip code:	
Country:	
Tel:	
Fax:	
Your message:	
	**All fields are required
	Custumer signature

Please, note that by ordering from marketpublishers.com you are agreeing to our Terms & Conditions at https://marketpublishers.com/docs/terms.html

To place an order via fax simply print this form, fill in the information below and fax the completed form to +44 20 7900 3970