

Global and China Water, Electrolyte and Acid-base Balance Adjustment Drugs Industry Professional Market Report 2017

https://marketpublishers.com/r/G4BF5152422EN.html

Date: August 2017

Pages: 123

Price: US\$ 3,000.00 (Single User License)

ID: G4BF5152422EN

Abstracts

This report splits Water, Electrolyte and Acid-base Balance Adjustment Drugs market by Electrolyte Balance Adjustment Drugs, by Acid-base Balance Adjustment Drugs, by Carbohydrate Drugs, which shares the history data information from 2012 to 2016 and forecast from 2017 to 2022.

This report mainly introduces volume and value market share by players, by regions, by product type, by consumers and also their price change details.

This report focus Global and China market, coving details as following: Key Players

Abbott Healthcare Products B.V.

Akzo Nobel Salt A/S

B.Braun Melsungen AG

Bayer Vital GmbH

Bright Future Pharmaceuticals Factory

Danisco Sweeteners Oy

Dominion Salt Limited

Fresenius Kabi Austria GmbH



Kowa Company,Ltd

MERCK SH	ARP &	DOHME	LIMITED
----------	-------	-------	---------

MSD PHARMA (SINGAPORE) PTE. LTD.

NangKuang Pharmaceutical Co., Ltd.

Niacet b.v.

Purac Biochem BV

Resolution Chemicals Limited

Rottapharm Limited

Wanbury Limited

Key Regions

Asia Pacific

China

First-tier Cities

Second-tier Cities

Third-tier Cities

Others

Japan

Korea

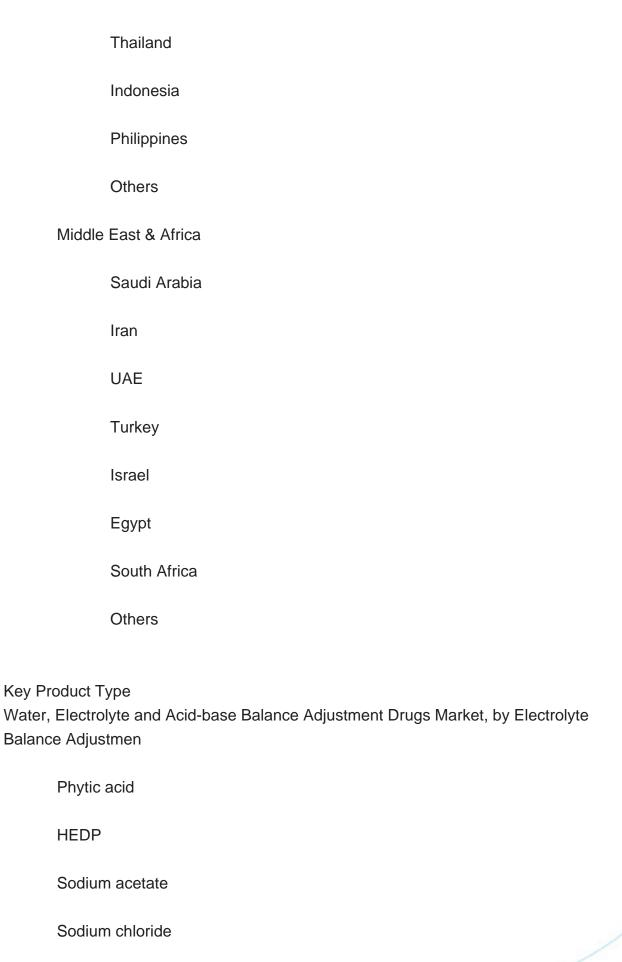
India



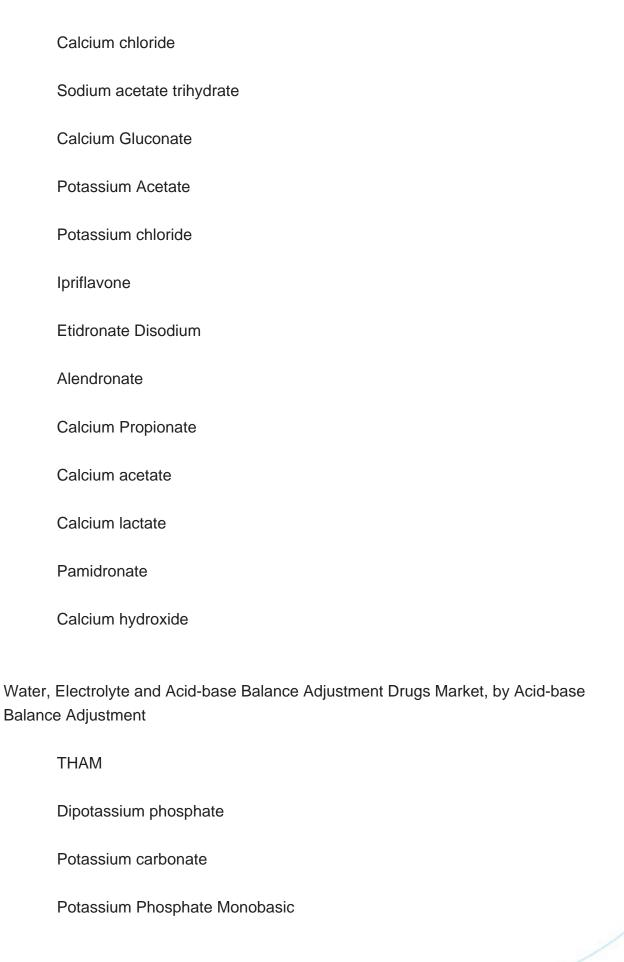
	Others	
Europe		
	France	
	Germany	
	United Kingdom	
	Italy	
	Russia	
	Others	
North America		
	United States	
	Canada	
Latin America		
	Brazil	
	Mexico	
	Others	
Southeast Asia		
	Singapore	
	Malaysia	
	Vietnam	

Myanmar

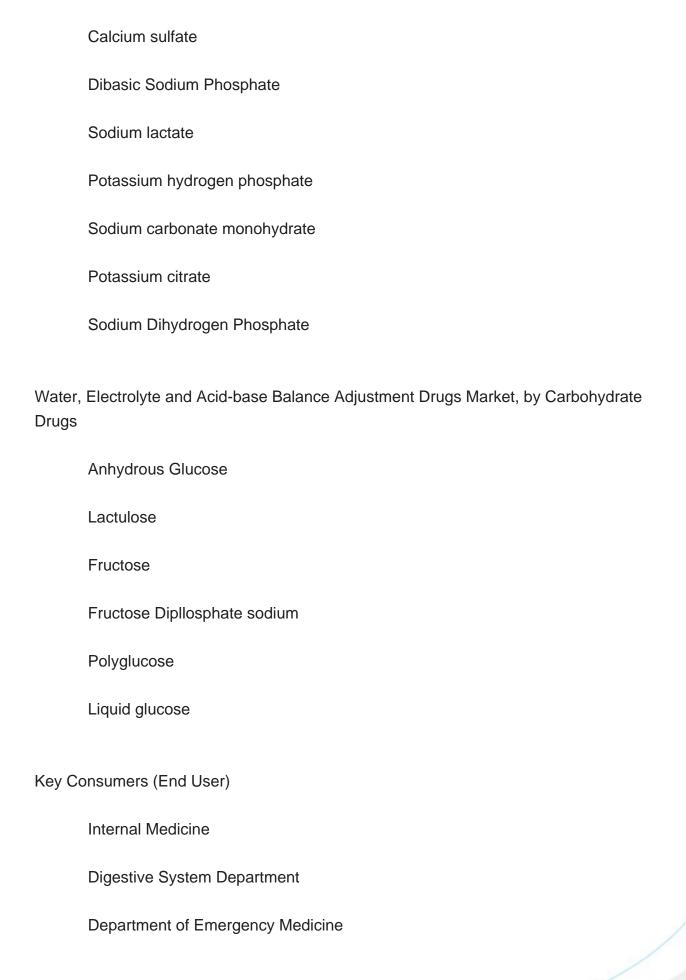














Infectious Disease Department



Contents

Global and China Water, Electrolyte and Acid-base Balance Adjustment Drugs Industry Professional Market Report 2017

CHAPTER ONE GLOBAL AND CHINA WATER, ELECTROLYTE AND ACID-BASE BALANCE ADJUSTMENT DRUGS MARKET OVERVIEW

- 1.1 China Water, Electrolyte and Acid-base Balance Adjustment Drugs Market Sales Volume Revenue and Price 2012-2017
- 1.2 Global Water, Electrolyte and Acid-base Balance Adjustment Drugs Market Sales Volume Revenue and Price 2012-2017
- 1.3 Global and China Water, Electrolyte and Acid-base Balance Adjustment Drugs, by Electrolyte Balance Adjustment 2012-2017
- 1.3.1 China Water, Electrolyte and Acid-base Balance Adjustment Drugs Sales Market Share by Electrolyte Balance Adjustment 2012-2017
- 1.3.2 Global Water, Electrolyte and Acid-base Balance Adjustment Drugs Sales Market Share by Electrolyte Balance Adjustment 2012-2017
- 1.3.3 China Water, Electrolyte and Acid-base Balance Adjustment Drugs Revenue Market Share by Electrolyte Balance Adjustment 2012-2017
- 1.3.4 Global Water, Electrolyte and Acid-base Balance Adjustment Drugs Revenue Market Share by Electrolyte Balance Adjustment 2012-2017
- 1.3.5 China Water, Electrolyte and Acid-base Balance Adjustment Drugs Price by Electrolyte Balance Adjustment 2012-2017
- 1.3.6 Global Water, Electrolyte and Acid-base Balance Adjustment Drugs Price by Electrolyte Balance Adjustment 2012-2017
 - 1.3.7 Phytic acid
 - 1.3.8 HEDP
 - 1.3.9 Sodium acetate
 - 1.3.10 Sodium chloride
 - 1.3.11 Calcium chloride

Potassium Acetate

Potassium chloride

Ipriflavone

Etidronate Disodium

Alendronate

Calcium Propionate

Calcium acetate

Calcium lactate



Pamidronate

Calcium hydroxide

- 1.4 Global and China Water, Electrolyte and Acid-base Balance Adjustment Drugs, by Acid-base Balance Adjustment D 2012-2017
- 1.4.1 China Water, Electrolyte and Acid-base Balance Adjustment Drugs Sales Market Share by Acid-base Balance Adjustment D 2012-2017
- 1.4.2 Global Water, Electrolyte and Acid-base Balance Adjustment Drugs Sales Market Share by Acid-base Balance Adjustment D 2012-2017
- 1.4.3 China Water, Electrolyte and Acid-base Balance Adjustment Drugs Revenue Market Share by Acid-base Balance Adjustment D 2012-2017
- 1.4.4 Global Water, Electrolyte and Acid-base Balance Adjustment Drugs Revenue Market Share by Acid-base Balance Adjustment D 2012-2017
- 1.4.5 China Water, Electrolyte and Acid-base Balance Adjustment Drugs Price by Acid-base Balance Adjustment D 2012-2017
- 1.4.6 Global Water, Electrolyte and Acid-base Balance Adjustment Drugs Price by Acid-base Balance Adjustment D 2012-2017
 - 1.4.7 THAM
 - 1.4.8 Dipotassium phosphate
 - 1.4.9 Potassium carbonate
 - 1.4.10 Potassium Phosphate Monobasic
 - 1.4.11 Calcium sulfate

Dibasic Sodium Phosphate

Sodium lactate

Potassium hydrogen phosphate

Sodium carbonate monohydrate

Potassium citrate

Sodium Dihydrogen Phosphate

- 1.5 Global and China Water, Electrolyte and Acid-base Balance Adjustment Drugs, by Carbohydrate Drugs 2012-2017
- 1.5.1 China Water, Electrolyte and Acid-base Balance Adjustment Drugs Sales Market Share by Carbohydrate Drugs 2012-2017
- 1.5.2 Global Water, Electrolyte and Acid-base Balance Adjustment Drugs Sales Market Share by Carbohydrate Drugs 2012-2017
- 1.5.3 China Water, Electrolyte and Acid-base Balance Adjustment Drugs Revenue Market Share by Carbohydrate Drugs 2012-2017
- 1.5.4 Global Water, Electrolyte and Acid-base Balance Adjustment Drugs Revenue Market Share by Carbohydrate Drugs 2012-2017
- 1.5.5 China Water, Electrolyte and Acid-base Balance Adjustment Drugs Price by Carbohydrate Drugs 2012-2017



- 1.5.6 Global Water, Electrolyte and Acid-base Balance Adjustment Drugs Price by Carbohydrate Drugs 2012-2017
 - 1.5.7 Anhydrous Glucose
 - 1.5.8 Lactulose
 - 1.5.9 Fructose
 - 1.5.10 Fructose Dipllosphate sodium
 - 1.5.11 Polyglucose

Liquid glucose

CHAPTER TWO CHINA WATER, ELECTROLYTE AND ACID-BASE BALANCE ADJUSTMENT DRUGS MARKET BY REGIONS 2012-2017

- 2.1 China Water, Electrolyte and Acid-base Balance Adjustment Drugs Sales Market Share by Regions 2012-2017
- 2.2 China Water, Electrolyte and Acid-base Balance Adjustment Drugs Revenue Market Share by Regions 2012-2017
- 2.3 China Water, Electrolyte and Acid-base Balance Adjustment Drugs Price by Regions 2012-2017
- 2.4 First-tier Cities
- 2.5 Second-tier Cities
- 2.6 Third-tier Cities
- 2.7 Other Regions

CHAPTER THREE GLOBAL WATER, ELECTROLYTE AND ACID-BASE BALANCE ADJUSTMENT DRUGS MARKET BY REGIONS 2012-2017

- 3.1 Global Water, Electrolyte and Acid-base Balance Adjustment Drugs Sales Market Share by Regions 2012-2017
- 3.2 Global Water, Electrolyte and Acid-base Balance Adjustment Drugs Revenue Market Share by Regions 2012-2017
- 3.3 Global Water, Electrolyte and Acid-base Balance Adjustment Drugs Price by Regions 2012-2017
- 3.4 Asia Pacific
 - 3.4.1 China
 - 3.4.2 Japan
 - 3.4.3 Korea
 - 3.4.4 India
 - 3.4.5 Others
- 3.5 Europe



- 3.5.1 Germany
- 3.5.2 United Kingdom
- 3.5.3 France
- 3.5.4 Italy
- 3.5.5 Russia
- 3.5.6 Others
- 3.6 North America
 - 3.6.1 United States
 - 3.6.2 Canada
- 3.7 Latin America
 - 3.7.1 Brazil
 - 3.7.2 Mexico
 - **3.7.3 Others**
- 3.8 Southeast Asia
 - 3.8.1 Singapore
 - 3.8.2 Malaysia
 - 3.8.3 Vietnam
 - 3.8.4 Myanmar
 - 3.8.5 Thailand
 - 3.8.6 Indonesia
 - 3.8.7 Philippines
 - 3.8.8 Others
- 3.9 Middle East & Africa
 - 3.9.1 Saudi Arabia
 - 3.9.2 Iran
 - 3.9.3 UAE
 - 3.9.4 Turkey
 - 3.9.5 Israel
 - 3.9.6 Egypt
 - 3.9.7 South Africa
 - 3.9.8 Others

CHAPTER FOUR WATER, ELECTROLYTE AND ACID-BASE BALANCE ADJUSTMENT DRUGS BY PLAYERS 2012-2017

- 4.1 China Water, Electrolyte and Acid-base Balance Adjustment Drugs Sales Volume Market Share by Players 2012-2017
- 4.2 China Water, Electrolyte and Acid-base Balance Adjustment Drugs Revenue Share by Players 2012-2017



- 4.3 China Top Players Water, Electrolyte and Acid-base Balance Adjustment Drugs Key Product Model and Market Performance
- 4.4 China Top Players Water, Electrolyte and Acid-base Balance Adjustment Drugs Key Target Consumers and Market Performance

CHAPTER FIVE TOP PLAYERS PROFILE

- 5.1 Abbott Healthcare Products B.V.
 - 5.1.1 Abbott Healthcare Products B.V. Company Details and Competitors
- 5.1.2 Abbott Healthcare Products B.V. Key Water, Electrolyte and Acid-base Balance Adjustment Drugs Models and Performance
- 5.1.3 Abbott Healthcare Products B.V. Water, Electrolyte and Acid-base Balance Adjustment Drugs Business SWOT Analysis and Forecast
- 5.1.4 Abbott Healthcare Products B.V. Water, Electrolyte and Acid-base Balance Adjustment Drugs Sales Volume Revenue Price Cost and Gross Margin 5.2 Akzo Nobel Salt A/S
 - 5.2.1 Akzo Nobel Salt A/S Company Details and Competitors
- 5.2.2 Akzo Nobel Salt A/S Key Water, Electrolyte and Acid-base Balance Adjustment Drugs Models and Performance
- 5.2.3 Akzo Nobel Salt A/S Water, Electrolyte and Acid-base Balance Adjustment Drugs Business SWOT Analysis and Forecast
- 5.2.4 Akzo Nobel Salt A/S Water, Electrolyte and Acid-base Balance AdjustmentDrugs Sales Volume Revenue Price Cost and Gross Margin5.3 B.Braun Melsungen AG
 - 5.3.1 B.Braun Melsungen AG Company Details and Competitors
- 5.3.2 B.Braun Melsungen AG Key Water, Electrolyte and Acid-base Balance Adjustment Drugs Models and Performance
- 5.3.3 B.Braun Melsungen AG Water, Electrolyte and Acid-base Balance Adjustment Drugs Business SWOT Analysis and Forecast
- 5.3.4 B.Braun Melsungen AG Water, Electrolyte and Acid-base Balance Adjustment Drugs Sales Volume Revenue Price Cost and Gross Margin
- 5.4 Bayer Vital GmbH
 - 5.4.1 Bayer Vital GmbH Company Details and Competitors
- 5.4.2 Bayer Vital GmbH Key Water, Electrolyte and Acid-base Balance Adjustment Drugs Models and Performance
- 5.4.3 Bayer Vital GmbH Water, Electrolyte and Acid-base Balance Adjustment Drugs Business SWOT Analysis and Forecast
- 5.4.4 Bayer Vital GmbH Water, Electrolyte and Acid-base Balance Adjustment Drugs Sales Volume Revenue Price Cost and Gross Margin



- 5.5 Bright Future Pharmaceuticals Factory
 - 5.5.1 Bright Future Pharmaceuticals Factory Company Details and Competitors
- 5.5.2 Bright Future Pharmaceuticals Factory Key Water, Electrolyte and Acid-base Balance Adjustment Drugs Models and Performance
- 5.5.3 Bright Future Pharmaceuticals Factory Water, Electrolyte and Acid-base Balance Adjustment Drugs Business SWOT Analysis and Forecast
- 5.5.4 Bright Future Pharmaceuticals Factory Water, Electrolyte and Acid-base Balance Adjustment Drugs Sales Volume Revenue Price Cost and Gross Margin
- 5.6 Danisco Sweeteners Oy
 - 5.6.1 Danisco Sweeteners Oy Company Details and Competitors
- 5.6.2 Danisco Sweeteners Oy Key Water, Electrolyte and Acid-base Balance Adjustment Drugs Models and Performance
- 5.6.3 Danisco Sweeteners Oy Water, Electrolyte and Acid-base Balance Adjustment Drugs Business SWOT Analysis and Forecast
- 5.6.4 Danisco Sweeteners Oy Water, Electrolyte and Acid-base Balance Adjustment Drugs Sales Volume Revenue Price Cost and Gross Margin
- 5.7 Dominion Salt Limited
- 5.7.1 Dominion Salt Limited Company Details and Competitors
- 5.7.2 Dominion Salt Limited Key Water, Electrolyte and Acid-base Balance Adjustment Drugs Models and Performance
- 5.7.3 Dominion Salt Limited Water, Electrolyte and Acid-base Balance Adjustment Drugs Business SWOT Analysis and Forecast
- 5.7.4 Dominion Salt Limited Water, Electrolyte and Acid-base Balance Adjustment Drugs Sales Volume Revenue Price Cost and Gross Margin
- 5.8 Fresenius Kabi Austria GmbH
 - 5.8.1 Fresenius Kabi Austria GmbH Company Details and Competitors
- 5.8.2 Fresenius Kabi Austria GmbH Key Water, Electrolyte and Acid-base Balance Adjustment Drugs Models and Performance
- 5.8.3 Fresenius Kabi Austria GmbH Water, Electrolyte and Acid-base Balance Adjustment Drugs Business SWOT Analysis and Forecast
- 5.8.4 Fresenius Kabi Austria GmbH Water, Electrolyte and Acid-base BalanceAdjustment Drugs Sales Volume Revenue Price Cost and Gross Margin5.9 Kowa Company,Ltd
 - 5.9.1 Kowa Company, Ltd Company Details and Competitors
- 5.9.2 Kowa Company,Ltd Key Water, Electrolyte and Acid-base Balance Adjustment Drugs Models and Performance
- 5.9.3 Kowa Company,Ltd Water, Electrolyte and Acid-base Balance Adjustment Drugs Business SWOT Analysis and Forecast
- 5.9.4 Kowa Company, Ltd Water, Electrolyte and Acid-base Balance Adjustment Drugs



Sales Volume Revenue Price Cost and Gross Margin

- 5.10 MERCK SHARP & DOHME LIMITED
- 5.10.1 MERCK SHARP & DOHME LIMITED Company Details and Competitors
- 5.10.2 MERCK SHARP & DOHME LIMITED Key Water, Electrolyte and Acid-base Balance Adjustment Drugs Models and Performance
- 5.10.3 MERCK SHARP & DOHME LIMITED Water, Electrolyte and Acid-base Balance Adjustment Drugs Business SWOT Analysis and Forecast
- 5.10.4 MERCK SHARP & DOHME LIMITED Water, Electrolyte and Acid-base Balance Adjustment Drugs Sales Volume Revenue Price Cost and Gross Margin
- 5.11 MSD PHARMA (SINGAPORE) PTE. LTD.
- 5.12 NangKuang Pharmaceutical Co., Ltd.
- 5.13 Niacet b.v.
- 5.14 Purac Biochem BV
- 5.15 Resolution Chemicals Limited
- 5.16 Rottapharm Limited
- 5.17 Wanbury Limited

CHAPTER SIX WATER, ELECTROLYTE AND ACID-BASE BALANCE ADJUSTMENT DRUGS BY CONSUMER 2012-2017

- 6.1 China Water, Electrolyte and Acid-base Balance Adjustment Drugs Sales Market Share by Consumer 2012-2017
- 6.2 Global Water, Electrolyte and Acid-base Balance Adjustment Drugs Sales Market Share by Consumer 2012-2017
- 6.3 Internal Medicine
- 6.4 Digestive System Department
- 6.5 Department of Emergency Medicine
- 6.6 Infectious Disease Department
- 6.7 Consuming Habit and Preference

CHAPTER SEVEN GLOBAL AND CHINA WATER, ELECTROLYTE AND ACID-BASE BALANCE ADJUSTMENT DRUGS MARKET SIZE (SALES AND REVENUE) FORECAST (2017-2022)

- 7.1 Global and China Water, Electrolyte and Acid-base Balance Adjustment Drugs Sales (), Revenue (Million USD) Forecast (2017-2022)
- 7.1.1 China Water, Electrolyte and Acid-base Balance Adjustment Drugs Sales (), Revenue (Million USD) Forecast (2017-2022)
- 7.1.2 Global Water, Electrolyte and Acid-base Balance Adjustment Drugs Sales (),



Revenue (Million USD) Forecast (2017-2022)

- 7.2 Global and China Water, Electrolyte and Acid-base Balance Adjustment Drugs Sales () Forecast by Type (2017-2022)
 - 7.2.1 by by Electrolyte Balance Adjustment Drugs
 - 7.2.2 by by Acid-base Balance Adjustment Drugs
 - 7.2.3 by Carbohydrate Drugs
 - 7.2.4 by
 - 7.2.5 by
- 7.3 Global and China Water, Electrolyte and Acid-base Balance Adjustment Drugs Sales () Forecast by Application (2017-2022)
- 7.4 Global and China Water, Electrolyte and Acid-base Balance Adjustment Drugs Sales () Forecast by Regions (2017-2022)

CHAPTER EIGHT INDUSTRY CHAIN AND SUPPLY CHAIN

- 8.1 Water, Electrolyte and Acid-base Balance Adjustment Drugs Industry Chain Structure
 - 8.1.1 R&D
 - 8.1.2 Raw Materials (Components)
 - 8.1.3 Manufacturing Plants
 - 8.1.4 Regional Trading (Import Export and Local Sales)
 - 8.1.5 Online Sales Channel
 - 8.1.6 Offline Channel
 - 8.1.7 End Users
- 8.2 Water, Electrolyte and Acid-base Balance Adjustment Drugs Manufacturing
 - 8.2.1 Key Components
- 8.2.2 Assembly Manufacturing
- 8.3 Consumer Preference
- 8.4 Behavioral Habits
- 8.5 Marketing Environment

CHAPTER NINE DEVELOPMENT TREND AND RESEARCH CONCLUSION

- 9.1 Development Trend
- 9.2 Research Conclusion

CHAPTER TEN METHODOLOGY AND DATA SOURCE

10.1 Methodology/Research Approach



- 10.1.1 Research Programs/Design
- 10.1.2 Market Size Estimation
- 10.1.3 Market Breakdown and Data Triangulation
- 10.2 Data Source
 - 10.2.1 Secondary Sources
 - 10.2.2 Primary Sources
- 10.3 Disclaimer

The report requires updating with new data and is sent in 2-3 business days after order is placed.



List Of Tables

LIST OF TABLES AND FIGURES

Table China Water, Electrolyte and Acid-base Balance Adjustment Drugs Sales Volume (), Revenue (Million USD) and Price ()(2012-2017)

Figure China Water, Electrolyte and Acid-base Balance Adjustment Drugs Revenue (Million USD) and Growth Rate (2012-2017)

Figure China Water, Electrolyte and Acid-base Balance Adjustment Drugs Sales Volume () and Growth Rate (2012-2017)

Table Global Water, Electrolyte and Acid-base Balance Adjustment Drugs Sales Volume (), Revenue (Million USD) and Price ()(2012-2017)

Figure Global Water, Electrolyte and Acid-base Balance Adjustment Drugs Revenue (Million USD) and Growth Rate (2012-2017)

Figure Global Water, Electrolyte and Acid-base Balance Adjustment Drugs Sales Volume () and Growth Rate (2012-2017)

Table China Water, Electrolyte and Acid-base Balance Adjustment Drugs Sales () by Electrolyte Balance Adjustment (2012-2017)

Table China Water, Electrolyte and Acid-base Balance Adjustment Drugs Sales Market Share by Electrolyte Balance Adjustment (2012-2017)

Figure China Water, Electrolyte and Acid-base Balance Adjustment Drugs Sales Market Share by Electrolyte Balance Adjustment in 2016

Table Global Water, Electrolyte and Acid-base Balance Adjustment Drugs Sales () by Electrolyte Balance Adjustment (2012-2017)

Table Global Water, Electrolyte and Acid-base Balance Adjustment Drugs Sales Market Share by Electrolyte Balance Adjustment (2012-2017)

Figure Global Water, Electrolyte and Acid-base Balance Adjustment Drugs Sales Market Share by Electrolyte Balance Adjustment in 2016

Table China Water, Electrolyte and Acid-base Balance Adjustment Drugs Revenue (Million USD) by Electrolyte Balance Adjustment (2012-2017)

Table China Water, Electrolyte and Acid-base Balance Adjustment Drugs Revenue Market Share by Electrolyte Balance Adjustment (2012-2017)

Figure China Water, Electrolyte and Acid-base Balance Adjustment Drugs Revenue Market Share by Electrolyte Balance Adjustment in 2016

Table Global Water, Electrolyte and Acid-base Balance Adjustment Drugs Revenue (Million USD) by Electrolyte Balance Adjustment (2012-2017)

Table Global Water, Electrolyte and Acid-base Balance Adjustment Drugs Revenue Market Share by Electrolyte Balance Adjustment (2012-2017)

Figure Global Water, Electrolyte and Acid-base Balance Adjustment Drugs Revenue



Market Share by Electrolyte Balance Adjustment in 2016

Table China Water, Electrolyte and Acid-base Balance Adjustment Drugs Price () by Electrolyte Balance Adjustment (2012-2017)

Table Global Water, Electrolyte and Acid-base Balance Adjustment Drugs Price () by Electrolyte Balance Adjustment (2012-2017)

Figure China Phytic acid Water, Electrolyte and Acid-base Balance Adjustment Drugs Sales () and Growth Rate (2012-2017)

Figure Global Phytic acid Water, Electrolyte and Acid-base Balance Adjustment Drugs Sales () and Growth Rate (2012-2017)

Figure China HEDP Water, Electrolyte and Acid-base Balance Adjustment Drugs Sales () and Growth Rate (2012-2017)

Figure Global HEDP Water, Electrolyte and Acid-base Balance Adjustment Drugs Sales () and Growth Rate (2012-2017)

Figure China Sodium acetate Water, Electrolyte and Acid-base Balance Adjustment Drugs Sales () and Growth Rate (2012-2017)

Figure Global Sodium acetate Water, Electrolyte and Acid-base Balance Adjustment Drugs Sales () and Growth Rate (2012-2017)

Figure China Sodium chloride Water, Electrolyte and Acid-base Balance Adjustment Drugs Sales () and Growth Rate (2012-2017)

Figure Global Sodium chloride Water, Electrolyte and Acid-base Balance Adjustment Drugs Sales () and Growth Rate (2012-2017)

Figure China Calcium chloride Water, Electrolyte and Acid-base Balance Adjustment Drugs Sales () and Growth Rate (2012-2017)

Figure Global Calcium chloride Water, Electrolyte and Acid-base Balance Adjustment Drugs Sales () and Growth Rate (2012-2017)

Table China Water, Electrolyte and Acid-base Balance Adjustment Drugs Sales () by Acid-base Balance Adjustment D (2012-2017)

Table China Water, Electrolyte and Acid-base Balance Adjustment Drugs Sales Market Share by Acid-base Balance Adjustment D (2012-2017)

Figure China Water, Electrolyte and Acid-base Balance Adjustment Drugs Sales Market Share by Acid-base Balance Adjustment D in 2016

Table Global Water, Electrolyte and Acid-base Balance Adjustment Drugs Sales () by Acid-base Balance Adjustment D (2012-2017)

Table Global Water, Electrolyte and Acid-base Balance Adjustment Drugs Sales Market Share by Acid-base Balance Adjustment D (2012-2017)

Figure Global Water, Electrolyte and Acid-base Balance Adjustment Drugs Sales Market Share by Acid-base Balance Adjustment D in 2016

Table China Water, Electrolyte and Acid-base Balance Adjustment Drugs Revenue (Million USD) by Acid-base Balance Adjustment D (2012-2017)



Table China Water, Electrolyte and Acid-base Balance Adjustment Drugs Revenue Market Share by Acid-base Balance Adjustment D (2012-2017)

Figure China Water, Electrolyte and Acid-base Balance Adjustment Drugs Revenue Market Share by Acid-base Balance Adjustment D in 2016

Table Global Water, Electrolyte and Acid-base Balance Adjustment Drugs Revenue (Million USD) by Acid-base Balance Adjustment D (2012-2017)

Table Global Water, Electrolyte and Acid-base Balance Adjustment Drugs Revenue Market Share by Acid-base Balance Adjustment D (2012-2017)

Figure Global Water, Electrolyte and Acid-base Balance Adjustment Drugs Revenue Market Share by Acid-base Balance Adjustment D in 2016

Table China Water, Electrolyte and Acid-base Balance Adjustment Drugs Price () by Acid-base Balance Adjustment D (2012-2017)

Table Global Water, Electrolyte and Acid-base Balance Adjustment Drugs Price () by Acid-base Balance Adjustment D (2012-2017)

Figure China THAM Water, Electrolyte and Acid-base Balance Adjustment Drugs Sales () and Growth Rate (2012-2017)

Figure Global THAM Water, Electrolyte and Acid-base Balance Adjustment Drugs Sales () and Growth Rate (2012-2017)

Figure China Dipotassium phosphate Water, Electrolyte and Acid-base Balance Adjustment Drugs Sales () and Growth Rate (2012-2017)

Figure Global Dipotassium phosphate Water, Electrolyte and Acid-base Balance Adjustment Drugs Sales () and Growth Rate (2012-2017)

Figure China Potassium carbonate Water, Electrolyte and Acid-base Balance Adjustment Drugs Sales () and Growth Rate (2012-2017)

Figure Global Potassium carbonate Water, Electrolyte and Acid-base Balance Adjustment Drugs Sales () and Growth Rate (2012-2017)

Figure China Potassium Phosphate Monobasic Water, Electrolyte and Acid-base Balance Adjustment Drugs Sales () and Growth Rate (2012-2017)

Figure Global Potassium Phosphate Monobasic Water, Electrolyte and Acid-base Balance Adjustment Drugs Sales () and Growth Rate (2012-2017)

Figure China Calcium sulfate Water, Electrolyte and Acid-base Balance Adjustment Drugs Sales () and Growth Rate (2012-2017)

Figure Global Calcium sulfate Water, Electrolyte and Acid-base Balance Adjustment Drugs Sales () and Growth Rate (2012-2017)

Table China Water, Electrolyte and Acid-base Balance Adjustment Drugs Sales () by Carbohydrate Drugs (2012-2017)

Table China Water, Electrolyte and Acid-base Balance Adjustment Drugs Sales Market Share by Carbohydrate Drugs (2012-2017)

Figure China Water, Electrolyte and Acid-base Balance Adjustment Drugs Sales Market



Share by Carbohydrate Drugs in 2016

Table Global Water, Electrolyte and Acid-base Balance Adjustment Drugs Sales () by Carbohydrate Drugs (2012-2017)

Table Global Water, Electrolyte and Acid-base Balance Adjustment Drugs Sales Market Share by Carbohydrate Drugs (2012-2017)

Figure Global Water, Electrolyte and Acid-base Balance Adjustment Drugs Sales Market Share by Carbohydrate Drugs in 2016

Table China Water, Electrolyte and Acid-base Balance Adjustment Drugs Revenue (Million USD) by Carbohydrate Drugs (2012-2017)

Table China Water, Electrolyte and Acid-base Balance Adjustment Drugs Revenue Market Share by Carbohydrate Drugs (2012-2017)

Figure China Water, Electrolyte and Acid-base Balance Adjustment Drugs Revenue Market Share by Carbohydrate Drugs in 2016

Table Global Water, Electrolyte and Acid-base Balance Adjustment Drugs Revenue (Million USD) by Carbohydrate Drugs (2012-2017)

Table Global Water, Electrolyte and Acid-base Balance Adjustment Drugs Revenue Market Share by Carbohydrate Drugs (2012-2017)

Figure Global Water, Electrolyte and Acid-base Balance Adjustment Drugs Revenue Market Share by Carbohydrate Drugs in 2016

Table China Water, Electrolyte and Acid-base Balance Adjustment Drugs Price () by Carbohydrate Drugs (2012-2017)

Table Global Water, Electrolyte and Acid-base Balance Adjustment Drugs Price () by Carbohydrate Drugs (2012-2017)

Figure China Anhydrous Glucose Water, Electrolyte and Acid-base Balance Adjustment Drugs Sales () and Growth Rate (2012-2017)

Figure Global Anhydrous Glucose Water, Electrolyte and Acid-base Balance Adjustment Drugs Sales () and Growth Rate (2012-2017)

Figure China Lactulose Water, Electrolyte and Acid-base Balance Adjustment Drugs Sales () and Growth Rate (2012-2017)

Figure Global Lactulose Water, Electrolyte and Acid-base Balance Adjustment Drugs Sales () and Growth Rate (2012-2017)

Figure China Fructose Water, Electrolyte and Acid-base Balance Adjustment Drugs Sales () and Growth Rate (2012-2017)

Figure Global Fructose Water, Electrolyte and Acid-base Balance Adjustment Drugs Sales () and Growth Rate (2012-2017)

Figure China Fructose Dipllosphate sodium Water, Electrolyte and Acid-base Balance Adjustment Drugs Sales () and Growth Rate (2012-2017)

Figure Global Fructose Dipllosphate sodium Water, Electrolyte and Acid-base Balance Adjustment Drugs Sales () and Growth Rate (2012-2017)



Figure China Polyglucose Water, Electrolyte and Acid-base Balance Adjustment Drugs Sales () and Growth Rate (2012-2017)

Figure Global Polyglucose Water, Electrolyte and Acid-base Balance Adjustment Drugs Sales () and Growth Rate (2012-2017)

Table China Water, Electrolyte and Acid-base Balance Adjustment Drugs Sales () by (2012-2017)

Table China Water, Electrolyte and Acid-base Balance Adjustment Drugs Sales Market Share by (2012-2017)

Figure China Water, Electrolyte and Acid-base Balance Adjustment Drugs Sales Market Share by in 2016

Table Global Water, Electrolyte and Acid-base Balance Adjustment Drugs Sales () by (2012-2017)

Table Global Water, Electrolyte and Acid-base Balance Adjustment Drugs Sales Market Share by (2012-2017)

Figure Global Water, Electrolyte and Acid-base Balance Adjustment Drugs Sales Market Share by in 2016

Table China Water, Electrolyte and Acid-base Balance Adjustment Drugs Revenue (Million USD) by (2012-2017)

Table China Water, Electrolyte and Acid-base Balance Adjustment Drugs Revenue Market Share by (2012-2017)

Figure China Water, Electrolyte and Acid-base Balance Adjustment Drugs Revenue Market Share by in 2016

Table Global Water, Electrolyte and Acid-base Balance Adjustment Drugs Revenue (Million USD) by (2012-2017)

Table Global Water, Electrolyte and Acid-base Balance Adjustment Drugs Revenue Market Share by (2012-2017)

Figure Global Water, Electrolyte and Acid-base Balance Adjustment Drugs Revenue Market Share by in 2016

Table China Water, Electrolyte and Acid-base Balance Adjustment Drugs Price () by (2012-2017)

Table Global Water, Electrolyte and Acid-base Balance Adjustment Drugs Price () by (2012-2017)

Table China Water, Electrolyte and Acid-base Balance Adjustment Drugs Sales () by (2012-2017)

Table China Water, Electrolyte and Acid-base Balance Adjustment Drugs Sales Market Share by (2012-2017)

Figure China Water, Electrolyte and Acid-base Balance Adjustment Drugs Sales Market Share by in 2016

Table Global Water, Electrolyte and Acid-base Balance Adjustment Drugs Sales () by



(2012-2017)

Table Global Water, Electrolyte and Acid-base Balance Adjustment Drugs Sales Market Share by (2012-2017)

Figure Global Water, Electrolyte and Acid-base Balance Adjustment Drugs Sales Market Share by in 2016

Table China Water, Electrolyte and Acid-base Balance Adjustment Drugs Revenue (Million USD) by (2012-2017)

Table China Water, Electrolyte and Acid-base Balance Adjustment Drugs Revenue Market Share by (2012-2017)

Figure China Water, Electrolyte and Acid-base Balance Adjustment Drugs Revenue Market Share by in 2016

Table Global Water, Electrolyte and Acid-base Balance Adjustment Drugs Revenue (Million USD) by (2012-2017)

Table Global Water, Electrolyte and Acid-base Balance Adjustment Drugs Revenue Market Share by (2012-2017)

Figure Global Water, Electrolyte and Acid-base Balance Adjustment Drugs Revenue Market Share by in 2016

Table China Water, Electrolyte and Acid-base Balance Adjustment Drugs Price () by (2012-2017)

Table Global Water, Electrolyte and Acid-base Balance Adjustment Drugs Price () by (2012-2017)

Table China Water, Electrolyte and Acid-base Balance Adjustment Drugs Sales () by Regions (2012-2017)

Table China Water, Electrolyte and Acid-base Balance Adjustment Drugs Sales Share by Regions (2012-2017)

Figure China Water, Electrolyte and Acid-base Balance Adjustment Drugs Sales Market Share by Regions in 2016

Figure China Water, Electrolyte and Acid-base Balance Adjustment Drugs Sales Market Share by Regions in 2017

Table China Water, Electrolyte and Acid-base Balance Adjustment Drugs Revenue (Million USD) and Market Share by Regions (2012-2017)

Table China Water, Electrolyte and Acid-base Balance Adjustment Drugs Revenue Market Share by Regions (2012-2017)

Figure China Water, Electrolyte and Acid-base Balance Adjustment Drugs Revenue Market Share by Regions in 2016

Figure China Water, Electrolyte and Acid-base Balance Adjustment Drugs Revenue Market Share by Regions in 2017

Table China Water, Electrolyte and Acid-base Balance Adjustment Drugs Price () by Regions (2012-2017)



Table Global Water, Electrolyte and Acid-base Balance Adjustment Drugs Sales () by Regions (2012-2017)

Table Global Water, Electrolyte and Acid-base Balance Adjustment Drugs Sales Share by Regions (2012-2017)

Figure Global Water, Electrolyte and Acid-base Balance Adjustment Drugs Sales Market Share by Regions in 2016

Figure Global Water, Electrolyte and Acid-base Balance Adjustment Drugs Sales Market Share by Regions in 2017

Table Global Water, Electrolyte and Acid-base Balance Adjustment Drugs Revenue (Million USD) and Market Share by Regions (2012-2017)

Table Global Water, Electrolyte and Acid-base Balance Adjustment Drugs Revenue Market Share by Regions (2012-2017)

Figure Global Water, Electrolyte and Acid-base Balance Adjustment Drugs Revenue Market Share by Regions in 2016

Figure Global Water, Electrolyte and Acid-base Balance Adjustment Drugs Revenue Market Share by Regions in 2017

Table Global Water, Electrolyte and Acid-base Balance Adjustment Drugs Price () by Regions (2012-2017)

Table Asia Pacific Water, Electrolyte and Acid-base Balance Adjustment Drugs Sales () by Regions (2012-2017)

Table Asia Pacific Water, Electrolyte and Acid-base Balance Adjustment Drugs Revenue (Million USD) by Regions (2012-2017)

Table Top Companies of Asia Pacific Water, Electrolyte and Acid-base Balance Adjustment Drugs Business Strategy, Channel and Performance List

Figure Asia Pacific Water, Electrolyte and Acid-base Balance Adjustment Drugs Sales () and Growth Rate (2012-2017)

Table Europe Water, Electrolyte and Acid-base Balance Adjustment Drugs Sales () by Regions (2012-2017)

Table Europe Water, Electrolyte and Acid-base Balance Adjustment Drugs Revenue (Million USD) by Regions (2012-2017)

Table Top Companies of Europe Water, Electrolyte and Acid-base Balance Adjustment Drugs Business Strategy, Channel and Performance List

Figure Europe Water, Electrolyte and Acid-base Balance Adjustment Drugs Sales () and Growth Rate (2012-2017)

Table North America Water, Electrolyte and Acid-base Balance Adjustment Drugs Sales () by Regions (2012-2017)

Table North America Water, Electrolyte and Acid-base Balance Adjustment Drugs Revenue (Million USD) by Regions (2012-2017)

Table Top Companies of North America Water, Electrolyte and Acid-base Balance



Adjustment Drugs Business Strategy, Channel and Performance List

Figure North America Water, Electrolyte and Acid-base Balance Adjustment Drugs Sales () and Growth Rate (2012-2017)

Table Latin America Water, Electrolyte and Acid-base Balance Adjustment Drugs Sales () by Regions (2012-2017)

Table Latin America Water, Electrolyte and Acid-base Balance Adjustment Drugs Revenue (Million USD) by Regions (2012-2017)

Table Top Companies of Latin America Water, Electrolyte and Acid-base Balance Adjustment Drugs Business Strategy, Channel and Performance List

Figure Latin America Water, Electrolyte and Acid-base Balance Adjustment Drugs Sales () and Growth Rate (2012-2017)

Table Southeast Asia Water, Electrolyte and Acid-base Balance Adjustment Drugs Sales () by Regions (2012-2017)

Table Southeast Asia Water, Electrolyte and Acid-base Balance Adjustment Drugs Revenue (Million USD) by Regions (2012-2017)

Table Top Companies of Southeast Asia Water, Electrolyte and Acid-base Balance Adjustment Drugs Business Strategy, Channel and Performance List

Figure Southeast Asia Water, Electrolyte and Acid-base Balance Adjustment Drugs Sales () and Growth Rate (2012-2017)

Table Middle East & Africa Water, Electrolyte and Acid-base Balance Adjustment Drugs Sales () by Regions (2012-2017)

Table Middle East & Africa Water, Electrolyte and Acid-base Balance Adjustment Drugs Revenue (Million USD) by Regions (2012-2017)

Table Top Companies of Middle East & Africa Water, Electrolyte and Acid-base Balance Adjustment Drugs Business Strategy, Channel and Performance List

Figure Middle East & Africa Water, Electrolyte and Acid-base Balance Adjustment Drugs Sales () and Growth Rate (2012-2017)

Figure South Africa Water, Electrolyte and Acid-base Balance Adjustment Drugs Sales () and Growth Rate (2012-2017)

Table China Water, Electrolyte and Acid-base Balance Adjustment Drugs Sales Volume () by Key Players (2012-2017)

Table China Water, Electrolyte and Acid-base Balance Adjustment Drugs Sales Volume Market Share by Key Players (2012-2017)

Figure China Water, Electrolyte and Acid-base Balance Adjustment Drugs Sales Volume Market Share by Key Players 2016

Figure China Water, Electrolyte and Acid-base Balance Adjustment Drugs Sales Volume Market Share by Key Players 2017

Table China Water, Electrolyte and Acid-base Balance Adjustment Drugs Revenue (Million USD) by Key Players (2012-2017)



Table China Water, Electrolyte and Acid-base Balance Adjustment Drugs Revenue Market Share by Key Players (2012-2017)

Figure China Water, Electrolyte and Acid-base Balance Adjustment Drugs Revenue Market Share by Key Players 2016

Figure China Water, Electrolyte and Acid-base Balance Adjustment Drugs Revenue Market Share by Key Players 2017

Table China Top Brands Key Product Model and Market Performance

Table China Top Brands Key Target Consumers and Market Performance

Table Abbott Healthcare Products B.V. Company Details and Competitors

Table Abbott Healthcare Products B.V. Key Water, Electrolyte and Acid-base Balance Adjustment Drugs Models and Performance

Table Abbott Healthcare Products B.V. Water, Electrolyte and Acid-base Balance Adjustment Drugs Business SWOT Analysis and Forecast

Table Abbott Healthcare Products B.V. Water, Electrolyte and Acid-base Balance Adjustment Drugs Output (), Revenue (Million USD), Price () and Gross Margin (%)(2012-2017)

Figure Abbott Healthcare Products B.V. Water, Electrolyte and Acid-base Balance Adjustment Drugs Sales() and Growth Rate (%)(2012-2017)

Figure Abbott Healthcare Products B.V. Water, Electrolyte and Acid-base Balance Adjustment Drugs Sales Market Share (%) in Global (2012-2017)

Figure Abbott Healthcare Products B.V. Water, Electrolyte and Acid-base Balance Adjustment Drugs Sales Revenue(Million USD) and Growth Rate (%)(2012-2017)

Figure Abbott Healthcare Products B.V. Water, Electrolyte and Acid-base Balance Adjustment Drugs Revenue Market Share (%) in Global (2012-2017)

Table Akzo Nobel Salt A/S Company Details and Competitors

Table Akzo Nobel Salt A/S Key Water, Electrolyte and Acid-base Balance Adjustment Drugs Models and Performance

Table Akzo Nobel Salt A/S Water, Electrolyte and Acid-base Balance Adjustment Drugs Business SWOT Analysis and Forecast

Table Akzo Nobel Salt A/S Water, Electrolyte and Acid-base Balance Adjustment Drugs Output (), Revenue (Million USD), Price () and Gross Margin (%)(2012-2017)

Figure Akzo Nobel Salt A/S Water, Electrolyte and Acid-base Balance Adjustment Drugs Sales() and Growth Rate (%)(2012-2017)

Figure Akzo Nobel Salt A/S Water, Electrolyte and Acid-base Balance Adjustment Drugs Sales Market Share (%) in Global (2012-2017)

Figure Akzo Nobel Salt A/S Water, Electrolyte and Acid-base Balance Adjustment Drugs Sales Revenue(Million USD) and Growth Rate (%)(2012-2017)

Figure Akzo Nobel Salt A/S Water, Electrolyte and Acid-base Balance Adjustment Drugs Revenue Market Share (%) in Global (2012-2017)



Table B.Braun Melsungen AG Company Details and Competitors

Table B.Braun Melsungen AG Key Water, Electrolyte and Acid-base Balance Adjustment Drugs Models and Performance

Table B.Braun Melsungen AG Water, Electrolyte and Acid-base Balance Adjustment Drugs Business SWOT Analysis and Forecast

Table B.Braun Melsungen AG Water, Electrolyte and Acid-base Balance Adjustment Drugs Output (), Revenue (Million USD), Price () and Gross Margin (%)(2012-2017)

Figure B.Braun Melsungen AG Water, Electrolyte and Acid-base Balance Adjustment Drugs Sales() and Growth Rate (%)(2012-2017)

Figure B.Braun Melsungen AG Water, Electrolyte and Acid-base Balance Adjustment Drugs Sales Market Share (%) in Global (2012-2017)

Figure B.Braun Melsungen AG Water, Electrolyte and Acid-base Balance Adjustment Drugs Sales Revenue(Million USD) and Growth Rate (%)(2012-2017)

Figure B.Braun Melsungen AG Water, Electrolyte and Acid-base Balance Adjustment Drugs Revenue Market Share (%) in Global (2012-2017)

Table Bayer Vital GmbH Company Details and Competitors

Table Bayer Vital GmbH Key Water, Electrolyte and Acid-base Balance Adjustment Drugs Models and Performance

Table Bayer Vital GmbH Water, Electrolyte and Acid-base Balance Adjustment Drugs Business SWOT Analysis and Forecast

Table Bayer Vital GmbH Water, Electrolyte and Acid-base Balance Adjustment Drugs Output (), Revenue (Million USD), Price () and Gross Margin (%)(2012-2017)

Figure Bayer Vital GmbH Water, Electrolyte and Acid-base Balance Adjustment Drugs Sales() and Growth Rate (%)(2012-2017)

Figure Bayer Vital GmbH Water, Electrolyte and Acid-base Balance Adjustment Drugs Sales Market Share (%) in Global (2012-2017)

Figure Bayer Vital GmbH Water, Electrolyte and Acid-base Balance Adjustment Drugs Sales Revenue(Million USD) and Growth Rate (%)(2012-2017)

Figure Bayer Vital GmbH Water, Electrolyte and Acid-base Balance Adjustment Drugs Revenue Market Share (%) in Global (2012-2017)

Table Bright Future Pharmaceuticals Factory Company Details and Competitors
Table Bright Future Pharmaceuticals Factory Key Water, Electrolyte and Acid-base
Balance Adjustment Drugs Models and Performance

Table Bright Future Pharmaceuticals Factory Water, Electrolyte and Acid-base Balance Adjustment Drugs Business SWOT Analysis and Forecast

Table Bright Future Pharmaceuticals Factory Water, Electrolyte and Acid-base Balance Adjustment Drugs Output (), Revenue (Million USD), Price () and Gross Margin (%)(2012-2017)

Figure Bright Future Pharmaceuticals Factory Water, Electrolyte and Acid-base Balance



Adjustment Drugs Sales() and Growth Rate (%)(2012-2017)

Figure Bright Future Pharmaceuticals Factory Water, Electrolyte and Acid-base Balance Adjustment Drugs Sales Market Share (%) in Global (2012-2017)

Figure Bright Future Pharmaceuticals Factory Water, Electrolyte and Acid-base Balance Adjustment Drugs Sales Revenue(Million USD) and Growth Rate (%)(2012-2017)

Figure Bright Future Pharmaceuticals Factory Water, Electrolyte and Acid-base Balance Adjustment Drugs Revenue Market Share (%) in Global (2012-2017)

Table Danisco Sweeteners Oy Company Details and Competitors

Table Danisco Sweeteners Oy Key Water, Electrolyte and Acid-base Balance Adjustment Drugs Models and Performance

Table Danisco Sweeteners Oy Water, Electrolyte and Acid-base Balance Adjustment Drugs Business SWOT Analysis and Forecast

Table Danisco Sweeteners Oy Water, Electrolyte and Acid-base Balance Adjustment Drugs Output (), Revenue (Million USD), Price () and Gross Margin (%)(2012-2017)

Figure Danisco Sweeteners Oy Water, Electrolyte and Acid-base Balance Adjustment Drugs Sales() and Growth Rate (%)(2012-2017)

Figure Danisco Sweeteners Oy Water, Electrolyte and Acid-base Balance Adjustment Drugs Sales Market Share (%) in Global (2012-2017)

Figure Danisco Sweeteners Oy Water, Electrolyte and Acid-base Balance Adjustment Drugs Sales Revenue(Million USD) and Growth Rate (%)(2012-2017)

Figure Danisco Sweeteners Oy Water, Electrolyte and Acid-base Balance Adjustment Drugs Revenue Market Share (%) in Global (2012-2017)

Table Dominion Salt Limited Company Details and Competitors

Table Dominion Salt Limited Key Water, Electrolyte and Acid-base Balance Adjustment Drugs Models and Performance

Table Dominion Salt Limited Water, Electrolyte and Acid-base Balance Adjustment Drugs Business SWOT Analysis and Forecast

Table Dominion Salt Limited Water, Electrolyte and Acid-base Balance Adjustment

Drugs Output (), Revenue (Million USD), Price () and Gross Margin (%)(2012-2017)

Figure Dominion Salt Limited Water, Electrolyte and Acid-base Balance Adjustment

Drugs Sales() and Growth Rate (%)(2012-2017)

Figure Dominion Salt Limited Water, Electrolyte and Acid-base Balance Adjustment Drugs Sales Market Share (%) in Global (2012-2017)

Figure Dominion Salt Limited Water, Electrolyte and Acid-base Balance Adjustment Drugs Sales Revenue(Million USD) and Growth Rate (%)(2012-2017)

Figure Dominion Salt Limited Water, Electrolyte and Acid-base Balance Adjustment Drugs Revenue Market Share (%) in Global (2012-2017)

Table Fresenius Kabi Austria GmbH Company Details and Competitors

Table Fresenius Kabi Austria GmbH Key Water, Electrolyte and Acid-base Balance



Adjustment Drugs Models and Performance

Table Fresenius Kabi Austria GmbH Water, Electrolyte and Acid-base Balance Adjustment Drugs Business SWOT Analysis and Forecast

Table Fresenius Kabi Austria GmbH Water, Electrolyte and Acid-base Balance Adjustment Drugs Output (), Revenue (Million USD), Price () and Gross Margin (%)(2012-2017)

Figure Fresenius Kabi Austria GmbH Water, Electrolyte and Acid-base Balance Adjustment Drugs Sales() and Growth Rate (%)(2012-2017)

Figure Fresenius Kabi Austria GmbH Water, Electrolyte and Acid-base Balance Adjustment Drugs Sales Market Share (%) in Global (2012-2017)

Figure Fresenius Kabi Austria GmbH Water, Electrolyte and Acid-base Balance Adjustment Drugs Sales Revenue(Million USD) and Growth Rate (%)(2012-2017) Figure Fresenius Kabi Austria GmbH Water, Electrolyte and Acid-base Balance

Adjustment Drugs Revenue Market Share (%) in Global (2012-2017)

Table Kowa Company, Ltd Company Details and Competitors

Table Kowa Company,Ltd Key Water, Electrolyte and Acid-base Balance Adjustment Drugs Models and Performance

Table Kowa Company,Ltd Water, Electrolyte and Acid-base Balance Adjustment Drugs Business SWOT Analysis and Forecast

Table Kowa Company,Ltd Water, Electrolyte and Acid-base Balance Adjustment Drugs Output (), Revenue (Million USD), Price () and Gross Margin (%)(2012-2017)

Figure Kowa Company,Ltd Water, Electrolyte and Acid-base Balance Adjustment Drugs Sales() and Growth Rate (%)(2012-2017)

Figure Kowa Company,Ltd Water, Electrolyte and Acid-base Balance Adjustment Drugs Sales Market Share (%) in Global (2012-2017)

Figure Kowa Company,Ltd Water, Electrolyte and Acid-base Balance Adjustment Drugs Sales Revenue(Million USD) and Growth Rate (%)(2012-2017)

Figure Kowa Company,Ltd Water, Electrolyte and Acid-base Balance Adjustment Drugs Revenue Market Share (%) in Global (2012-2017)

Table MERCK SHARP & DOHME LIMITED Company Details and Competitors Table MERCK SHARP & DOHME LIMITED Key Water, Electrolyte and Acid-base Balance Adjustment Drugs Models and Performance

Table MERCK SHARP & DOHME LIMITED Water, Electrolyte and Acid-base Balance Adjustment Drugs Business SWOT Analysis and Forecast

Table MERCK SHARP & DOHME LIMITED Water, Electrolyte and Acid-base Balance Adjustment Drugs Output (), Revenue (Million USD), Price () and Gross Margin (%)(2012-2017)

Figure MERCK SHARP & DOHME LIMITED Water, Electrolyte and Acid-base Balance Adjustment Drugs Sales() and Growth Rate (%)(2012-2017)



Figure MERCK SHARP & DOHME LIMITED Water, Electrolyte and Acid-base Balance Adjustment Drugs Sales Market Share (%) in Global (2012-2017)

Figure MERCK SHARP & DOHME LIMITED Water, Electrolyte and Acid-base Balance Adjustment Drugs Sales Revenue(Million USD) and Growth Rate (%)(2012-2017)

Figure MERCK SHARP & DOHME LIMITED Water, Electrolyte and Acid-base Balance Adjustment Drugs Revenue Market Share (%) in Global (2012-2017)

Table MSD PHARMA (SINGAPORE) PTE. LTD. Company Details and Competitors

Table NangKuang Pharmaceutical Co., Ltd. Company Details and Competitors

Table Niacet b.v. Company Details and Competitors

Table Purac Biochem BV Company Details and Competitors

Table Resolution Chemicals Limited Company Details and Competitors

Table Rottapharm Limited Company Details and Competitors

Table Wanbury Limited Company Details and Competitors

Table China Water, Electrolyte and Acid-base Balance Adjustment Drugs Sales () by Consumer (2012-2017)

Figure China Water, Electrolyte and Acid-base Balance Adjustment Drugs Sales Market Share by Consumer (2012-2017)

Figure China Water, Electrolyte and Acid-base Balance Adjustment Drugs Sales Market Share by Consumer in 2016

Table Global Water, Electrolyte and Acid-base Balance Adjustment Drugs Sales () by Consumer (2012-2017)

Figure Global Water, Electrolyte and Acid-base Balance Adjustment Drugs Sales Market Share by Consumer (2012-2017)

Figure Global Water, Electrolyte and Acid-base Balance Adjustment Drugs Sales Market Share by Consumer in 2016

Figure China Internal Medicine Water, Electrolyte and Acid-base Balance Adjustment Drugs Sales () and Growth Rate (2012-2017)

Figure Global Internal Medicine Water, Electrolyte and Acid-base Balance Adjustment Drugs Sales () and Growth Rate (2012-2017)

Figure China Digestive System Department Water, Electrolyte and Acid-base Balance Adjustment Drugs Sales () and Growth Rate (2012-2017)

Figure Global Digestive System Department Water, Electrolyte and Acid-base Balance Adjustment Drugs Sales () and Growth Rate (2012-2017)

Figure China Department of Emergency Medicine Water, Electrolyte and Acid-base Balance Adjustment Drugs Sales () and Growth Rate (2012-2017)

Figure Global Department of Emergency Medicine Water, Electrolyte and Acid-base Balance Adjustment Drugs Sales () and Growth Rate (2012-2017)

Figure China Infectious Disease Department Water, Electrolyte and Acid-base Balance Adjustment Drugs Sales () and Growth Rate (2012-2017)



Figure Global Infectious Disease Department Water, Electrolyte and Acid-base Balance Adjustment Drugs Sales () and Growth Rate (2012-2017)

Figure China Water, Electrolyte and Acid-base Balance Adjustment Drugs Sales () and Growth Rate (%) Forecast (2017-2022)

Figure China Water, Electrolyte and Acid-base Balance Adjustment Drugs Revenue (Million USD) and Growth Rate Forecast (2017-



I would like to order

Product name: Global and China Water, Electrolyte and Acid-base Balance Adjustment Drugs Industry

Professional Market Report 2017

Product link: https://marketpublishers.com/r/G4BF5152422EN.html

Price: US\$ 3,000.00 (Single User License / Electronic Delivery)

If you want to order Corporate License or Hard Copy, please, contact our Customer

Service:

info@marketpublishers.com

Payment

First name:

To pay by Credit Card (Visa, MasterCard, American Express, PayPal), please, click button on product page https://marketpublishers.com/r/G4BF5152422EN.html

To pay by Wire Transfer, please, fill in your contact details in the form below:

Last name:	
Email:	
Company:	
Address:	
City:	
Zip code:	
Country:	
Tel:	
Fax:	
Your message:	
	**All fields are required
	Custumer signature

Please, note that by ordering from marketpublishers.com you are agreeing to our Terms & Conditions at https://marketpublishers.com/docs/terms.html

To place an order via fax simply print this form, fill in the information below and fax the completed form to +44 20 7900 3970



