

Global Motorcycle Battery Sales Market Report 2018

https://marketpublishers.com/r/G8F06047FA4EN.html

Date: June 2018

Pages: 114

Price: US\$ 4,000.00 (Single User License)

ID: G8F06047FA4EN

Abstracts

This report studies the global Motorcycle Battery market status and forecast, categorizes the global Motorcycle Battery market size (value & volume) by key players, type, application, and region.

This report focuses on the top players in North America, Europe, China, Japan, Southeast Asia India and Other regions (Middle East & Africa, Central & South America).

Motorcycle battery market; it is made up of a plastic case containing several cells. Each cell is made up of a set of positive and negative plates immersed in a dilute sulfuric acid solution known as electrolyte.

The global average price of motorcycle battery is stable from 2012 to 2016. With the effect of global economy and raw material, prices will be in slowly decreasing trend in the following five years.

The classification of motorcycle battery includes SLI battery, AGM battery and Lithium Battery, and the proportion of SLI battery in 2016 is about 54.24%, and the proportion is in decrease trend from 2012 to 2016.

Motorcycle battery is widely used in Motorcycle, Scooter, Sport Bikes and Electric Drive Train. The most proportion of motorcycle battery is Motorcycle and in 2016 with 36.66% market share. The trend of electric drive train is increasing.

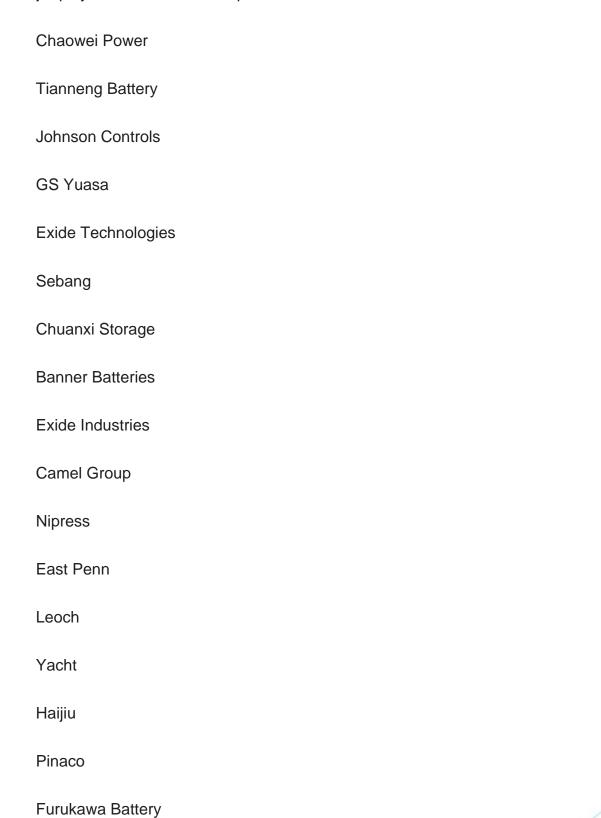
China is the largest consumption region of motorcycle battery, with a consumption market share nearly 60.61% in 2016. Asia (Ex China), especial in Southeast Asia, is the second largest consumption region of motorcycle battery, enjoying consumption volume market share nearly 35.65% in 2016.

Market competition is intense. Chaowei Power, Tianneng Battery, Johnson Controls, GS Yuasa, Exide Technologies, Sebang, Chuanxi Storage, Banner Batteries, Exide Industries, Camel Group, Nipress, East Penn and Leoch, Yacht are the leaders of the industry, and they hold key technologies and patents, with high-end customers; have been formed in the monopoly position in the industry.

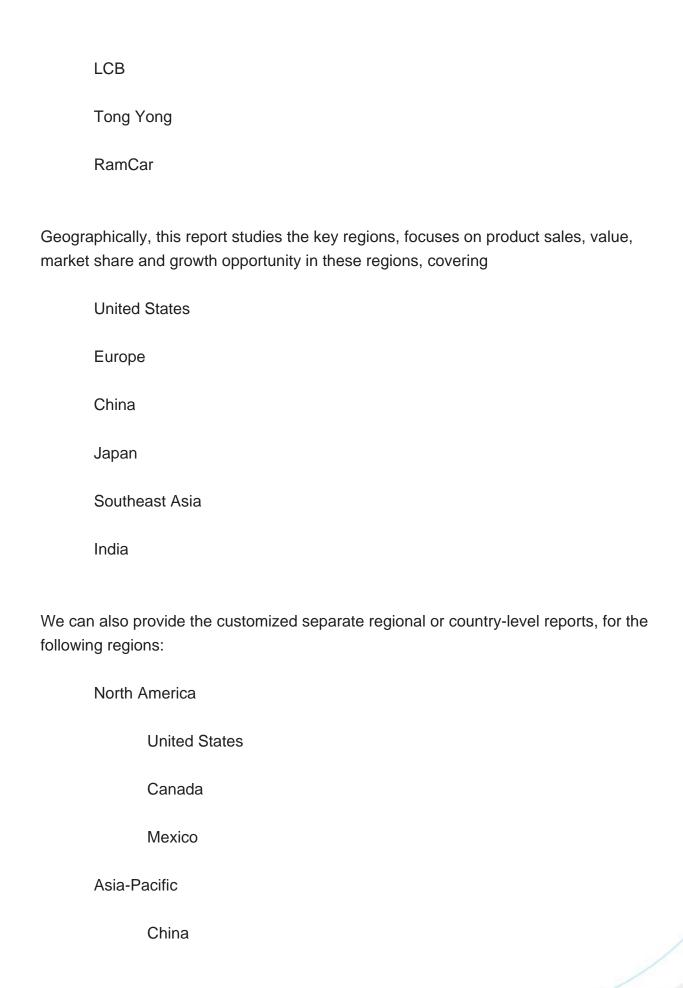


The global Motorcycle Battery market is valued at 7850 million US\$ in 2017 and will reach 8770 million US\$ by the end of 2025, growing at a CAGR of 1.4% during 2018-2025.

The major players covered in this report



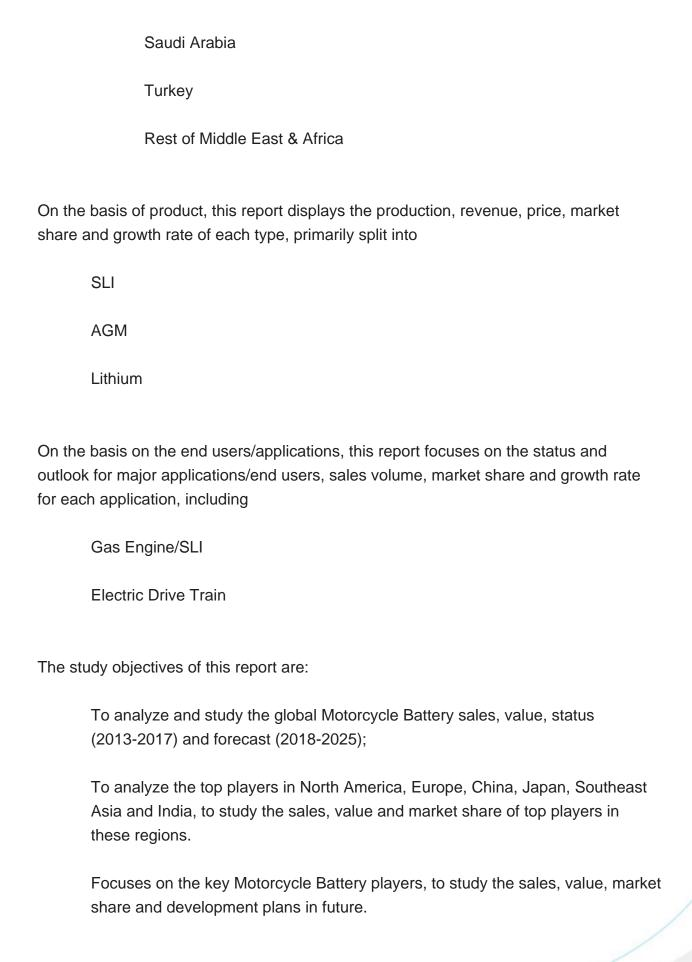






	India	
	Japan	
	South Korea	
	Australia	
	Indonesia	
	Singapore	
	Rest of Asia-Pacific	
Europe		
	Germany	
	France	
	UK	
	Italy	
	Spain	
	Russia	
	Rest of Europe	
Central & South America		
	Brazil	
	Argentina	
	Rest of South America	







Focuses on the global key manufacturers, to define, describe and analyze the market competition landscape, SWOT analysis.

To define, describe and forecast the market by type, application and region.

To analyze the global and key regions market potential and advantage, opportunity and challenge, restraints and risks.

To identify significant trends and factors driving or inhibiting the market growth.

To analyze the opportunities in the market for stakeholders by identifying the high growth segments.

To strategically analyze each submarket with respect to individual growth trend and their contribution to the market

To analyze competitive developments such as expansions, agreements, new product launches, and acquisitions in the market

To strategically profile the key players and comprehensively analyze their growth strategies.

In this study, the years considered to estimate the market size of Motorcycle Battery are as follows:

History Year: 2013-2017

Base Year: 2017

Estimated Year: 2018

Forecast Year 2018 to 2025

For the data information by region, company, type and application, 2017 is considered as the base year. Whenever data information was unavailable for the base year, the prior year has been considered.

Key Stakeholders



Motorcycle Battery Manufacturers

Motorcycle Battery Distributors/Traders/Wholesalers

Motorcycle Battery Subcomponent Manufacturers

Industry Association

Downstream Vendors

Available Customizations

With the given market data, QYResearch offers customizations according to the company's specific needs. The following customization options are available for the report:

Regional and country-level analysis of the Motorcycle Battery market, by end-use. Detailed analysis and profiles of additional market players.



Contents

Global Motorcycle Battery Sales Market Report 2018

1 MOTORCYCLE BATTERY MARKET OVERVIEW

- 1.1 Product Overview and Scope of Motorcycle Battery
- 1.2 Classification of Motorcycle Battery by Product Category
- 1.2.1 Global Motorcycle Battery Market Size (Sales) Comparison by Type (2013-2025)
- 1.2.2 Global Motorcycle Battery Market Size (Sales) Market Share by Type (Product Category) in 2017
 - 1.2.3 SLI
 - 1.2.4 AGM
 - 1.2.5 Lithium
- 1.3 Global Motorcycle Battery Market by Application/End Users
- 1.3.1 Global Motorcycle Battery Sales (Volume) and Market Share Comparison by Application (2013-2025)
 - 1.3.1 Gas Engine/SLI
 - 1.3.2 Electric Drive Train
- 1.4 Global Motorcycle Battery Market by Region
- 1.4.1 Global Motorcycle Battery Market Size (Value) Comparison by Region (2013-2025)
 - 1.4.2 United States Motorcycle Battery Status and Prospect (2013-2025)
 - 1.4.3 Europe Motorcycle Battery Status and Prospect (2013-2025)
- 1.4.4 China Motorcycle Battery Status and Prospect (2013-2025)
- 1.4.5 Japan Motorcycle Battery Status and Prospect (2013-2025)
- 1.4.6 Southeast Asia Motorcycle Battery Status and Prospect (2013-2025)
- 1.4.7 India Motorcycle Battery Status and Prospect (2013-2025)
- 1.5 Global Market Size (Value and Volume) of Motorcycle Battery (2013-2025)
 - 1.5.1 Global Motorcycle Battery Sales and Growth Rate (2013-2025)
 - 1.5.2 Global Motorcycle Battery Revenue and Growth Rate (2013-2025)

2 GLOBAL MOTORCYCLE BATTERY COMPETITION BY PLAYERS/SUPPLIERS, TYPE AND APPLICATION

- 2.1 Global Motorcycle Battery Market Competition by Players/Suppliers
- 2.1.1 Global Motorcycle Battery Sales and Market Share of Key Players/Suppliers (2013-2018)
- 2.1.2 Global Motorcycle Battery Revenue and Share by Players/Suppliers (2013-2018)



- 2.2 Global Motorcycle Battery (Volume and Value) by Type
 - 2.2.1 Global Motorcycle Battery Sales and Market Share by Type (2013-2018)
 - 2.2.2 Global Motorcycle Battery Revenue and Market Share by Type (2013-2018)
- 2.3 Global Motorcycle Battery (Volume and Value) by Region
- 2.3.1 Global Motorcycle Battery Sales and Market Share by Region (2013-2018)
- 2.3.2 Global Motorcycle Battery Revenue and Market Share by Region (2013-2018)
- 2.4 Global Motorcycle Battery (Volume) by Application

3 UNITED STATES MOTORCYCLE BATTERY (VOLUME, VALUE AND SALES PRICE)

- 3.1 United States Motorcycle Battery Sales and Value (2013-2018)
 - 3.1.1 United States Motorcycle Battery Sales and Growth Rate (2013-2018)
 - 3.1.2 United States Motorcycle Battery Revenue and Growth Rate (2013-2018)
- 3.1.3 United States Motorcycle Battery Sales Price Trend (2013-2018)
- 3.2 United States Motorcycle Battery Sales Volume and Market Share by Players (2013-2018)
- 3.3 United States Motorcycle Battery Sales Volume and Market Share by Type (2013-2018)
- 3.4 United States Motorcycle Battery Sales Volume and Market Share by Application (2013-2018)

4 EUROPE MOTORCYCLE BATTERY (VOLUME, VALUE AND SALES PRICE)

- 4.1 Europe Motorcycle Battery Sales and Value (2013-2018)
 - 4.1.1 Europe Motorcycle Battery Sales and Growth Rate (2013-2018)
- 4.1.2 Europe Motorcycle Battery Revenue and Growth Rate (2013-2018)
- 4.1.3 Europe Motorcycle Battery Sales Price Trend (2013-2018)
- 4.2 Europe Motorcycle Battery Sales Volume and Market Share by Players (2013-2018)
- 4.3 Europe Motorcycle Battery Sales Volume and Market Share by Type (2013-2018)
- 4.4 Europe Motorcycle Battery Sales Volume and Market Share by Application (2013-2018)

5 CHINA MOTORCYCLE BATTERY (VOLUME, VALUE AND SALES PRICE)

- 5.1 China Motorcycle Battery Sales and Value (2013-2018)
- 5.1.1 China Motorcycle Battery Sales and Growth Rate (2013-2018)
- 5.1.2 China Motorcycle Battery Revenue and Growth Rate (2013-2018)
- 5.1.3 China Motorcycle Battery Sales Price Trend (2013-2018)



- 5.2 China Motorcycle Battery Sales Volume and Market Share by Players (2013-2018)
- 5.3 China Motorcycle Battery Sales Volume and Market Share by Type (2013-2018)
- 5.4 China Motorcycle Battery Sales Volume and Market Share by Application (2013-2018)

6 JAPAN MOTORCYCLE BATTERY (VOLUME, VALUE AND SALES PRICE)

- 6.1 Japan Motorcycle Battery Sales and Value (2013-2018)
- 6.1.1 Japan Motorcycle Battery Sales and Growth Rate (2013-2018)
- 6.1.2 Japan Motorcycle Battery Revenue and Growth Rate (2013-2018)
- 6.1.3 Japan Motorcycle Battery Sales Price Trend (2013-2018)
- 6.2 Japan Motorcycle Battery Sales Volume and Market Share by Players (2013-2018)
- 6.3 Japan Motorcycle Battery Sales Volume and Market Share by Type (2013-2018)
- 6.4 Japan Motorcycle Battery Sales Volume and Market Share by Application (2013-2018)

7 SOUTHEAST ASIA MOTORCYCLE BATTERY (VOLUME, VALUE AND SALES PRICE)

- 7.1 Southeast Asia Motorcycle Battery Sales and Value (2013-2018)
 - 7.1.1 Southeast Asia Motorcycle Battery Sales and Growth Rate (2013-2018)
 - 7.1.2 Southeast Asia Motorcycle Battery Revenue and Growth Rate (2013-2018)
- 7.1.3 Southeast Asia Motorcycle Battery Sales Price Trend (2013-2018)
- 7.2 Southeast Asia Motorcycle Battery Sales Volume and Market Share by Players (2013-2018)
- 7.3 Southeast Asia Motorcycle Battery Sales Volume and Market Share by Type (2013-2018)
- 7.4 Southeast Asia Motorcycle Battery Sales Volume and Market Share by Application (2013-2018)

8 INDIA MOTORCYCLE BATTERY (VOLUME, VALUE AND SALES PRICE)

- 8.1 India Motorcycle Battery Sales and Value (2013-2018)
 - 8.1.1 India Motorcycle Battery Sales and Growth Rate (2013-2018)
 - 8.1.2 India Motorcycle Battery Revenue and Growth Rate (2013-2018)
 - 8.1.3 India Motorcycle Battery Sales Price Trend (2013-2018)
- 8.2 India Motorcycle Battery Sales Volume and Market Share by Players (2013-2018)
- 8.3 India Motorcycle Battery Sales Volume and Market Share by Type (2013-2018)
- 8.4 India Motorcycle Battery Sales Volume and Market Share by Application



(2013-2018)

9 GLOBAL MOTORCYCLE BATTERY PLAYERS/SUPPLIERS PROFILES AND SALES DATA

- 9.1 Chaowei Power
 - 9.1.1 Company Basic Information, Manufacturing Base and Competitors
 - 9.1.2 Motorcycle Battery Product Category, Application and Specification
 - 9.1.2.1 Product A
 - 9.1.2.2 Product B
- 9.1.3 Chaowei Power Motorcycle Battery Sales, Revenue, Price and Gross Margin (2013-2018)
- 9.1.4 Main Business/Business Overview
- 9.2 Tianneng Battery
 - 9.2.1 Company Basic Information, Manufacturing Base and Competitors
 - 9.2.2 Motorcycle Battery Product Category, Application and Specification
 - 9.2.2.1 Product A
 - 9.2.2.2 Product B
- 9.2.3 Tianneng Battery Motorcycle Battery Sales, Revenue, Price and Gross Margin (2013-2018)
- 9.2.4 Main Business/Business Overview
- 9.3 Johnson Controls
 - 9.3.1 Company Basic Information, Manufacturing Base and Competitors
 - 9.3.2 Motorcycle Battery Product Category, Application and Specification
 - 9.3.2.1 Product A
 - 9.3.2.2 Product B
- 9.3.3 Johnson Controls Motorcycle Battery Sales, Revenue, Price and Gross Margin (2013-2018)
 - 9.3.4 Main Business/Business Overview
- 9.4 GS Yuasa
 - 9.4.1 Company Basic Information, Manufacturing Base and Competitors
 - 9.4.2 Motorcycle Battery Product Category, Application and Specification
 - 9.4.2.1 Product A
 - 9.4.2.2 Product B
- 9.4.3 GS Yuasa Motorcycle Battery Sales, Revenue, Price and Gross Margin (2013-2018)
 - 9.4.4 Main Business/Business Overview
- 9.5 Exide Technologies
 - 9.5.1 Company Basic Information, Manufacturing Base and Competitors



- 9.5.2 Motorcycle Battery Product Category, Application and Specification
 - 9.5.2.1 Product A
 - 9.5.2.2 Product B
- 9.5.3 Exide Technologies Motorcycle Battery Sales, Revenue, Price and Gross Margin (2013-2018)
- 9.5.4 Main Business/Business Overview
- 9.6 Sebang
 - 9.6.1 Company Basic Information, Manufacturing Base and Competitors
 - 9.6.2 Motorcycle Battery Product Category, Application and Specification
 - 9.6.2.1 Product A
 - 9.6.2.2 Product B
- 9.6.3 Sebang Motorcycle Battery Sales, Revenue, Price and Gross Margin (2013-2018)
 - 9.6.4 Main Business/Business Overview
- 9.7 Chuanxi Storage
 - 9.7.1 Company Basic Information, Manufacturing Base and Competitors
 - 9.7.2 Motorcycle Battery Product Category, Application and Specification
 - 9.7.2.1 Product A
 - 9.7.2.2 Product B
- 9.7.3 Chuanxi Storage Motorcycle Battery Sales, Revenue, Price and Gross Margin (2013-2018)
 - 9.7.4 Main Business/Business Overview
- 9.8 Banner Batteries
 - 9.8.1 Company Basic Information, Manufacturing Base and Competitors
 - 9.8.2 Motorcycle Battery Product Category, Application and Specification
 - 9.8.2.1 Product A
 - 9.8.2.2 Product B
- 9.8.3 Banner Batteries Motorcycle Battery Sales, Revenue, Price and Gross Margin (2013-2018)
 - 9.8.4 Main Business/Business Overview
- 9.9 Exide Industries
 - 9.9.1 Company Basic Information, Manufacturing Base and Competitors
 - 9.9.2 Motorcycle Battery Product Category, Application and Specification
 - 9.9.2.1 Product A
 - 9.9.2.2 Product B
- 9.9.3 Exide Industries Motorcycle Battery Sales, Revenue, Price and Gross Margin (2013-2018)
 - 9.9.4 Main Business/Business Overview
- 9.10 Camel Group



- 9.10.1 Company Basic Information, Manufacturing Base and Competitors
- 9.10.2 Motorcycle Battery Product Category, Application and Specification
 - 9.10.2.1 Product A
 - 9.10.2.2 Product B
- 9.10.3 Camel Group Motorcycle Battery Sales, Revenue, Price and Gross Margin (2013-2018)
- 9.10.4 Main Business/Business Overview
- 9.11 Nipress
- 9.12 East Penn
- 9.13 Leoch
- 9.14 Yacht
- 9.15 Haijiu
- 9.16 Pinaco
- 9.17 Furukawa Battery
- 9.18 LCB
- 9.19 Tong Yong
- 9.20 RamCar

10 MOTORCYCLE BATTERY MAUFACTURING COST ANALYSIS

- 10.1 Motorcycle Battery Key Raw Materials Analysis
 - 10.1.1 Key Raw Materials
 - 10.1.2 Price Trend of Key Raw Materials
- 10.1.3 Key Suppliers of Raw Materials
- 10.1.4 Market Concentration Rate of Raw Materials
- 10.2 Proportion of Manufacturing Cost Structure
 - 10.2.1 Raw Materials
 - 10.2.2 Labor Cost
 - 10.2.3 Manufacturing Process Analysis of Motorcycle Battery
- 10.3 Manufacturing Process Analysis of Motorcycle Battery

11 INDUSTRIAL CHAIN, SOURCING STRATEGY AND DOWNSTREAM BUYERS

- 11.1 Motorcycle Battery Industrial Chain Analysis
- 11.2 Upstream Raw Materials Sourcing
- 11.3 Raw Materials Sources of Motorcycle Battery Major Manufacturers in 2017
- 11.4 Downstream Buyers

12 MARKETING STRATEGY ANALYSIS, DISTRIBUTORS/TRADERS



- 12.1 Marketing Channel
 - 12.1.1 Direct Marketing
 - 12.1.2 Indirect Marketing
 - 12.1.3 Marketing Channel Development Trend
- 12.2 Market Positioning
 - 12.2.1 Pricing Strategy
 - 12.2.2 Brand Strategy
 - 12.2.3 Target Client
- 12.3 Distributors/Traders List

13 MARKET EFFECT FACTORS ANALYSIS

- 13.1 Technology Progress/Risk
 - 13.1.1 Substitutes Threat
- 13.1.2 Technology Progress in Related Industry
- 13.2 Consumer Needs/Customer Preference Change
- 13.3 Economic/Political Environmental Change

14 GLOBAL MOTORCYCLE BATTERY MARKET FORECAST (2018-2025)

- 14.1 Global Motorcycle Battery Sales Volume, Revenue and Price Forecast (2018-2025)
- 14.1.1 Global Motorcycle Battery Sales Volume and Growth Rate Forecast (2018-2025)
 - 14.1.2 Global Motorcycle Battery Revenue and Growth Rate Forecast (2018-2025)
 - 14.1.3 Global Motorcycle Battery Price and Trend Forecast (2018-2025)
- 14.2 Global Motorcycle Battery Sales Volume, Revenue and Growth Rate Forecast by Region (2018-2025)
- 14.2.1 Global Motorcycle Battery Sales Volume and Growth Rate Forecast by Regions (2018-2025)
- 14.2.2 Global Motorcycle Battery Revenue and Growth Rate Forecast by Regions (2018-2025)
- 14.2.3 United States Motorcycle Battery Sales Volume, Revenue and Growth Rate Forecast (2018-2025)
- 14.2.4 Europe Motorcycle Battery Sales Volume, Revenue and Growth Rate Forecast (2018-2025)
- 14.2.5 China Motorcycle Battery Sales Volume, Revenue and Growth Rate Forecast (2018-2025)



- 14.2.6 Japan Motorcycle Battery Sales Volume, Revenue and Growth Rate Forecast (2018-2025)
- 14.2.7 Southeast Asia Motorcycle Battery Sales Volume, Revenue and Growth Rate Forecast (2018-2025)
- 14.2.8 India Motorcycle Battery Sales Volume, Revenue and Growth Rate Forecast (2018-2025)
- 14.3 Global Motorcycle Battery Sales Volume, Revenue and Price Forecast by Type (2018-2025)
 - 14.3.1 Global Motorcycle Battery Sales Forecast by Type (2018-2025)
 - 14.3.2 Global Motorcycle Battery Revenue Forecast by Type (2018-2025)
 - 14.3.3 Global Motorcycle Battery Price Forecast by Type (2018-2025)
- 14.4 Global Motorcycle Battery Sales Volume Forecast by Application (2018-2025)

15 RESEARCH FINDINGS AND CONCLUSION

16 APPENDIX

- 16.1 Methodology/Research Approach
 - 16.1.1 Research Programs/Design
 - 16.1.2 Market Size Estimation
 - 16.1.3 Market Breakdown and Data Triangulation
- 16.2 Data Source
 - 16.2.1 Secondary Sources
- 16.2.2 Primary Sources
- 16.3 Disclaimer

The report requires updating with new data and is sent in 2-3 business days after order is placed.



List Of Tables

LIST OF TABLES AND FIGURES

Figure Product Picture of Motorcycle Battery

Figure Global Motorcycle Battery Sales Volume Comparison (K Units) by Type (2013-2025)

Figure Global Motorcycle Battery Sales Volume Market Share by Type (Product Category) in 2017

Figure SLI Product Picture

Figure AGM Product Picture

Figure Lithium Product Picture

Figure Global Motorcycle Battery Sales Comparison (K Units) by Application (2013-2025)

Figure Global Sales Market Share of Motorcycle Battery by Application in 2017 Figure Gas Engine/SLI Examples

Table Key Downstream Customer in Gas Engine/SLI

Figure Electric Drive Train Examples

Table Key Downstream Customer in Electric Drive Train

Figure Global Motorcycle Battery Market Size (Million USD) by Regions (2013-2025)

Figure United States Motorcycle Battery Revenue (Million USD) and Growth Rate (2013-2025)

Figure Europe Motorcycle Battery Revenue (Million USD) and Growth Rate (2013-2025)

Figure China Motorcycle Battery Revenue (Million USD) and Growth Rate (2013-2025)

Figure Japan Motorcycle Battery Revenue (Million USD) and Growth Rate (2013-2025)

Figure Southeast Asia Motorcycle Battery Revenue (Million USD) and Growth Rate (2013-2025)

Figure India Motorcycle Battery Revenue (Million USD) and Growth Rate (2013-2025)

Figure Global Motorcycle Battery Sales Volume (K Units) and Growth Rate (2013-2025)

Figure Global Motorcycle Battery Revenue (Million USD) and Growth Rate (2013-2025)

Figure Global Market Major Players Motorcycle Battery Sales Volume (K Units) (2013-2018)

Table Global Motorcycle Battery Sales (K Units) of Key Players/Suppliers (2013-2018)

Table Global Motorcycle Battery Sales Share by Players/Suppliers (2013-2018)

Figure 2017 Motorcycle Battery Sales Share by Players/Suppliers

Figure 2017 Motorcycle Battery Sales Share by Players/Suppliers

Figure Global Motorcycle Battery Revenue (Million USD) by Players/Suppliers (2013-2018)

Table Global Motorcycle Battery Revenue (Million USD) by Players/Suppliers



(2013-2018)

Table Global Motorcycle Battery Revenue Share by Players/Suppliers (2013-2018)

Table 2017 Global Motorcycle Battery Revenue Share by Players

Table 2017 Global Motorcycle Battery Revenue Share by Players

Table Global Motorcycle Battery Sales (K Units) and Market Share by Type (2013-2018)

Table Global Motorcycle Battery Sales Share (K Units) by Type (2013-2018)

Figure Sales Market Share of Motorcycle Battery by Type (2013-2018)

Figure Global Motorcycle Battery Sales Growth Rate by Type (2013-2018)

Table Global Motorcycle Battery Revenue (Million USD) and Market Share by Type (2013-2018)

Table Global Motorcycle Battery Revenue Share by Type (2013-2018)

Figure Revenue Market Share of Motorcycle Battery by Type (2013-2018)

Figure Global Motorcycle Battery Revenue Growth Rate by Type (2013-2018)

Table Global Motorcycle Battery Sales Volume (K Units) and Market Share by Region (2013-2018)

Table Global Motorcycle Battery Sales Share by Region (2013-2018)

Figure Sales Market Share of Motorcycle Battery by Region (2013-2018)

Figure Global Motorcycle Battery Sales Growth Rate by Region in 2017

Table Global Motorcycle Battery Revenue (Million USD) and Market Share by Region (2013-2018)

Table Global Motorcycle Battery Revenue Share (%) by Region (2013-2018)

Figure Revenue Market Share of Motorcycle Battery by Region (2013-2018)

Figure Global Motorcycle Battery Revenue Growth Rate by Region in 2017

Table Global Motorcycle Battery Revenue (Million USD) and Market Share by Region (2013-2018)

Table Global Motorcycle Battery Revenue Share (%) by Region (2013-2018)

Figure Revenue Market Share of Motorcycle Battery by Region (2013-2018)

Figure Global Motorcycle Battery Revenue Market Share by Region in 2017

Table Global Motorcycle Battery Sales Volume (K Units) and Market Share by Application (2013-2018)

Table Global Motorcycle Battery Sales Share (%) by Application (2013-2018)

Figure Sales Market Share of Motorcycle Battery by Application (2013-2018)

Figure Global Motorcycle Battery Sales Market Share by Application (2013-2018)

Figure United States Motorcycle Battery Sales (K Units) and Growth Rate (2013-2018)

Figure United States Motorcycle Battery Revenue (Million USD) and Growth Rate (2013-2018)

Figure United States Motorcycle Battery Sales Price (USD/Unit) Trend (2013-2018)

Table United States Motorcycle Battery Sales Volume (K Units) by Players (2013-2018)

Table United States Motorcycle Battery Sales Volume Market Share by Players



(2013-2018)

(2013-2018)

Figure United States Motorcycle Battery Sales Volume Market Share by Players in 2017 Table United States Motorcycle Battery Sales Volume (K Units) by Type (2013-2018) Table United States Motorcycle Battery Sales Volume Market Share by Type (2013-2018)

Figure United States Motorcycle Battery Sales Volume Market Share by Type in 2017 Table United States Motorcycle Battery Sales Volume (K Units) by Application (2013-2018)

Table United States Motorcycle Battery Sales Volume Market Share by Application (2013-2018)

Figure United States Motorcycle Battery Sales Volume Market Share by Application in 2017

Figure Europe Motorcycle Battery Sales (K Units) and Growth Rate (2013-2018)
Figure Europe Motorcycle Battery Revenue (Million USD) and Growth Rate (2013-2018)
Figure Europe Motorcycle Battery Sales Price (USD/Unit) Trend (2013-2018)
Table Europe Motorcycle Battery Sales Volume (K Units) by Players (2013-2018)
Table Europe Motorcycle Battery Sales Volume Market Share by Players (2013-2018)
Figure Europe Motorcycle Battery Sales Volume Market Share by Players in 2017
Table Europe Motorcycle Battery Sales Volume (K Units) by Type (2013-2018)
Table Europe Motorcycle Battery Sales Volume Market Share by Type in 2017
Table Europe Motorcycle Battery Sales Volume Market Share by Type in 2017
Table Europe Motorcycle Battery Sales Volume (K Units) by Application (2013-2018)
Table Europe Motorcycle Battery Sales Volume Market Share by Application

Figure Europe Motorcycle Battery Sales Volume Market Share by Application in 2017
Figure China Motorcycle Battery Sales (K Units) and Growth Rate (2013-2018)
Figure China Motorcycle Battery Revenue (Million USD) and Growth Rate (2013-2018)
Figure China Motorcycle Battery Sales Price (USD/Unit) Trend (2013-2018)
Table China Motorcycle Battery Sales Volume (K Units) by Players (2013-2018)
Table China Motorcycle Battery Sales Volume Market Share by Players in 2017
Table China Motorcycle Battery Sales Volume (K Units) by Type (2013-2018)
Table China Motorcycle Battery Sales Volume (K Units) by Type (2013-2018)
Figure China Motorcycle Battery Sales Volume Market Share by Type in 2017
Table China Motorcycle Battery Sales Volume Market Share by Type in 2017
Table China Motorcycle Battery Sales Volume (K Units) by Application (2013-2018)
Table China Motorcycle Battery Sales Volume Market Share by Application (2013-2018)
Figure China Motorcycle Battery Sales Volume Market Share by Application in 2017
Figure Japan Motorcycle Battery Sales (K Units) and Growth Rate (2013-2018)
Figure Japan Motorcycle Battery Revenue (Million USD) and Growth Rate (2013-2018)



Figure Japan Motorcycle Battery Sales Price (USD/Unit) Trend (2013-2018)
Table Japan Motorcycle Battery Sales Volume (K Units) by Players (2013-2018)
Table Japan Motorcycle Battery Sales Volume Market Share by Players (2013-2018)
Figure Japan Motorcycle Battery Sales Volume Market Share by Players in 2017
Table Japan Motorcycle Battery Sales Volume (K Units) by Type (2013-2018)
Table Japan Motorcycle Battery Sales Volume Market Share by Type in 2017
Table Japan Motorcycle Battery Sales Volume Market Share by Type in 2017
Table Japan Motorcycle Battery Sales Volume (K Units) by Application (2013-2018)
Table Japan Motorcycle Battery Sales Volume Market Share by Application (2013-2018)

Figure Japan Motorcycle Battery Sales Volume Market Share by Application in 2017 Figure Southeast Asia Motorcycle Battery Sales (K Units) and Growth Rate (2013-2018) Figure Southeast Asia Motorcycle Battery Revenue (Million USD) and Growth Rate (2013-2018)

Figure Southeast Asia Motorcycle Battery Sales Price (USD/Unit) Trend (2013-2018) Table Southeast Asia Motorcycle Battery Sales Volume (K Units) by Players (2013-2018)

Table Southeast Asia Motorcycle Battery Sales Volume Market Share by Players (2013-2018)

Figure Southeast Asia Motorcycle Battery Sales Volume Market Share by Players in 2017

Table Southeast Asia Motorcycle Battery Sales Volume (K Units) by Type (2013-2018) Table Southeast Asia Motorcycle Battery Sales Volume Market Share by Type (2013-2018)

Figure Southeast Asia Motorcycle Battery Sales Volume Market Share by Type in 2017 Table Southeast Asia Motorcycle Battery Sales Volume (K Units) by Application (2013-2018)

Table Southeast Asia Motorcycle Battery Sales Volume Market Share by Application (2013-2018)

Figure Southeast Asia Motorcycle Battery Sales Volume Market Share by Application in 2017

Figure India Motorcycle Battery Sales (K Units) and Growth Rate (2013-2018)
Figure India Motorcycle Battery Revenue (Million USD) and Growth Rate (2013-2018)
Figure India Motorcycle Battery Sales Price (USD/Unit) Trend (2013-2018)
Table India Motorcycle Battery Sales Volume (K Units) by Players (2013-2018)
Table India Motorcycle Battery Sales Volume Market Share by Players (2013-2018)
Figure India Motorcycle Battery Sales Volume Market Share by Players in 2017
Table India Motorcycle Battery Sales Volume (K Units) by Type (2013-2018)
Table India Motorcycle Battery Sales Volume Market Share by Type (2013-2018)



Figure India Motorcycle Battery Sales Volume Market Share by Type in 2017

Table India Motorcycle Battery Sales Volume (K Units) by Application (2013-2018)

Table India Motorcycle Battery Sales Volume Market Share by Application (2013-2018)

Figure India Motorcycle Battery Sales Volume Market Share by Application in 2017

Table Chaowei Power Basic Information List

Table Chaowei Power Motorcycle Battery Sales (K Units), Revenue (Million USD), Price (USD/Unit) and Gross Margin (2013-2018)

Figure Chaowei Power Motorcycle Battery Sales Growth Rate (2013-2018)

Figure Chaowei Power Motorcycle Battery Sales Global Market Share (2013-2018)

Figure Chaowei Power Motorcycle Battery Revenue Global Market Share (2013-2018)

Table Tianneng Battery Basic Information List

Table Tianneng Battery Motorcycle Battery Sales (K Units), Revenue (Million USD),

Price (USD/Unit) and Gross Margin (2013-2018)

Figure Tianneng Battery Motorcycle Battery Sales Growth Rate (2013-2018)

Figure Tianneng Battery Motorcycle Battery Sales Global Market Share (2013-2018)

Figure Tianneng Battery Motorcycle Battery Revenue Global Market Share (2013-2018)

Table Johnson Controls Basic Information List

Table Johnson Controls Motorcycle Battery Sales (K Units), Revenue (Million USD),

Price (USD/Unit) and Gross Margin (2013-2018)

Figure Johnson Controls Motorcycle Battery Sales Growth Rate (2013-2018)

Figure Johnson Controls Motorcycle Battery Sales Global Market Share (2013-2018)

Figure Johnson Controls Motorcycle Battery Revenue Global Market Share (2013-2018)

Table GS Yuasa Basic Information List

Table GS Yuasa Motorcycle Battery Sales (K Units), Revenue (Million USD), Price (USD/Unit) and Gross Margin (2013-2018)

Figure GS Yuasa Motorcycle Battery Sales Growth Rate (2013-2018)

Figure GS Yuasa Motorcycle Battery Sales Global Market Share (2013-2018)

Figure GS Yuasa Motorcycle Battery Revenue Global Market Share (2013-2018)

Table Exide Technologies Basic Information List

Table Exide Technologies Motorcycle Battery Sales (K Units), Revenue (Million USD),

Price (USD/Unit) and Gross Margin (2013-2018)

Figure Exide Technologies Motorcycle Battery Sales Growth Rate (2013-2018)

Figure Exide Technologies Motorcycle Battery Sales Global Market Share (2013-2018)

Figure Exide Technologies Motorcycle Battery Revenue Global Market Share (2013-2018)

Table Sebang Basic Information List

Table Sebang Motorcycle Battery Sales (K Units), Revenue (Million USD), Price (USD/Unit) and Gross Margin (2013-2018)

Figure Sebang Motorcycle Battery Sales Growth Rate (2013-2018)



Figure Sebang Motorcycle Battery Sales Global Market Share (2013-2018

Figure Sebang Motorcycle Battery Revenue Global Market Share (2013-2018)

Table Chuanxi Storage Basic Information List

Table Chuanxi Storage Motorcycle Battery Sales (K Units), Revenue (Million USD),

Price (USD/Unit) and Gross Margin (2013-2018)

Figure Chuanxi Storage Motorcycle Battery Sales Growth Rate (2013-2018)

Figure Chuanxi Storage Motorcycle Battery Sales Global Market Share (2013-2018)

Figure Chuanxi Storage Motorcycle Battery Revenue Global Market Share (2013-2018)

Table Banner Batteries Basic Information List

Table Banner Batteries Motorcycle Battery Sales (K Units), Revenue (Million USD),

Price (USD/Unit) and Gross Margin (2013-2018)

Figure Banner Batteries Motorcycle Battery Sales Growth Rate (2013-2018)

Figure Banner Batteries Motorcycle Battery Sales Global Market Share (2013-2018

Figure Banner Batteries Motorcycle Battery Revenue Global Market Share (2013-2018)

Table Exide Industries Basic Information List

Table Exide Industries Motorcycle Battery Sales (K Units), Revenue (Million USD), Price (USD/Unit) and Gross Margin (2013-2018)

Figure Exide Industries Motorcycle Battery Sales Growth Rate (2013-2018)

Figure Exide Industries Motorcycle Battery Sales Global Market Share (2013-2018)

Figure Exide Industries Motorcycle Battery Revenue Global Market Share (2013-2018)

Table Camel Group Basic Information List

Table Camel Group Motorcycle Battery Sales (K Units), Revenue (Million USD), Price (USD/Unit) and Gross Margin (2013-2018)

Figure Camel Group Motorcycle Battery Sales Growth Rate (2013-2018)

Figure Camel Group Motorcycle Battery Sales Global Market Share (2013-2018)

Figure Camel Group Motorcycle Battery Revenue Global Market Share (2013-2018)

Table Nipress Basic Information List

Table East Penn Basic Information List

Table Leoch Basic Information List

Table Yacht Basic Information List

Table Haijiu Basic Information List

Table Pinaco Basic Information List

Table Furukawa Battery Basic Information List

Table LCB Basic Information List

Table Tong Yong Basic Information List

Table RamCar Basic Information List

Table Production Base and Market Concentration Rate of Raw Material

Figure Price Trend of Key Raw Materials

Table Key Suppliers of Raw Materials



Figure Manufacturing Cost Structure of Motorcycle Battery

Figure Manufacturing Process Analysis of Motorcycle Battery

Figure Motorcycle Battery Industrial Chain Analysis

Table Raw Materials Sources of Motorcycle Battery Major Players in 2017

Table Major Buyers of Motorcycle Battery

Table Distributors/Traders List

(2018-2025)

Figure Global Motorcycle Battery Sales Volume (K Units) and Growth Rate Forecast (2018-2025)

Figure Global Motorcycle Battery Revenue (Million USD) and Growth Rate Forecast (2018-2025)

Figure Global Motorcycle Battery Price (USD/Unit) and Trend Forecast (2018-2025) Table Global Motorcycle Battery Sales Volume (K Units) Forecast by Regions

Figure Global Motorcycle Battery Sales Volume Market Share Forecast by Regions (2018-2025)

Figure Global Motorcycle Battery Sales Volume Market Share Forecast by Regions in 2025

Table Global Motorcycle Battery Revenue (Million USD) Forecast by Regions (2018-2025)

Figure Global Motorcycle Battery Revenue Market Share Forecast by Regions (2018-2025)

Figure Global Motorcycle Battery Revenue Market Share Forecast by Regions in 2025 Figure United States Motorcycle Battery Sales Volume (K Units) and Growth Rate Forecast (2018-2025)

Figure United States Motorcycle Battery Revenue (Million USD) and Growth Rate Forecast (2018-2025)

Figure Europe Motorcycle Battery Sales Volume (K Units) and Growth Rate Forecast (2018-2025)

Figure Europe Motorcycle Battery Revenue and Growth Rate Forecast (2018-2025) Figure China Motorcycle Battery Sales Volume (K Units) and Growth Rate Forecast (2018-2025)

Figure China Motorcycle Battery Revenue (Million USD) and Growth Rate Forecast (2018-2025)

Figure Japan Motorcycle Battery Sales Volume (K Units) and Growth Rate Forecast (2018-2025)

Figure Japan Motorcycle Battery Revenue (Million USD) and Growth Rate Forecast (2018-2025)

Figure Southeast Asia Motorcycle Battery Sales Volume (K Units) and Growth Rate Forecast (2018-2025)



Figure Southeast Asia Motorcycle Battery Revenue (Million USD) and Growth Rate Forecast (2018-2025)

Figure India Motorcycle Battery Sales Volume (K Units) and Growth Rate Forecast (2018-2025)

Figure India Motorcycle Battery Revenue (Million USD) and Growth Rate Forecast (2018-2025)

Table Global Motorcycle Battery Sales (K Units) Forecast by Type (2018-2025) Figure Global Motorcycle Battery Sales Volume Market Share Forecast by Type (2018-2025)

Table Global Motorcycle Battery Revenue (Million USD) Forecast by Type (2018-2025) Figure Global Motorcycle Battery Revenue Market Share Forecast by Type (2018-2025) Table Global Motorcycle Battery Price (USD/Unit) Forecast by Type (2018-2025) Table Global Motorcycle Battery Sales (K Units) Forecast by Application (2018-2025) Figure Global Motorcycle Battery Sales Market Share Forecast by Application (2018-2025)

Table Research Programs/Design for This Report
Figure Bottom-up and Top-down Approaches for This Report
Figure Data Triangulation
Table Key Data Information from Secondary Sources
Table Key Data Information from Primary Sources



I would like to order

Product name: Global Motorcycle Battery Sales Market Report 2018

Product link: https://marketpublishers.com/r/G8F06047FA4EN.html

Price: US\$ 4,000.00 (Single User License / Electronic Delivery)

If you want to order Corporate License or Hard Copy, please, contact our Customer

Service:

info@marketpublishers.com

Payment

To pay by Credit Card (Visa, MasterCard, American Express, PayPal), please, click button on product page https://marketpublishers.com/r/G8F06047FA4EN.html

To pay by Wire Transfer, please, fill in your contact details in the form below:

First name:	
Last name:	
Email:	
Company:	
Address:	
City:	
Zip code:	
Country:	
Tel:	
Fax:	
Your message:	
	**All fields are required
	Custumer signature

Please, note that by ordering from marketpublishers.com you are agreeing to our Terms & Conditions at https://marketpublishers.com/docs/terms.html

To place an order via fax simply print this form, fill in the information below and fax the completed form to +44 20 7900 3970