

Global Motorcycle Apparel Sales Market Report 2018

https://marketpublishers.com/r/G49CD25D268EN.html

Date: June 2018

Pages: 118

Price: US\$ 4,000.00 (Single User License)

ID: G49CD25D268EN

Abstracts

This report studies the global Motorcycle Apparel market status and forecast, categorizes the global Motorcycle Apparel market size (value & volume) by key players, type, application, and region.

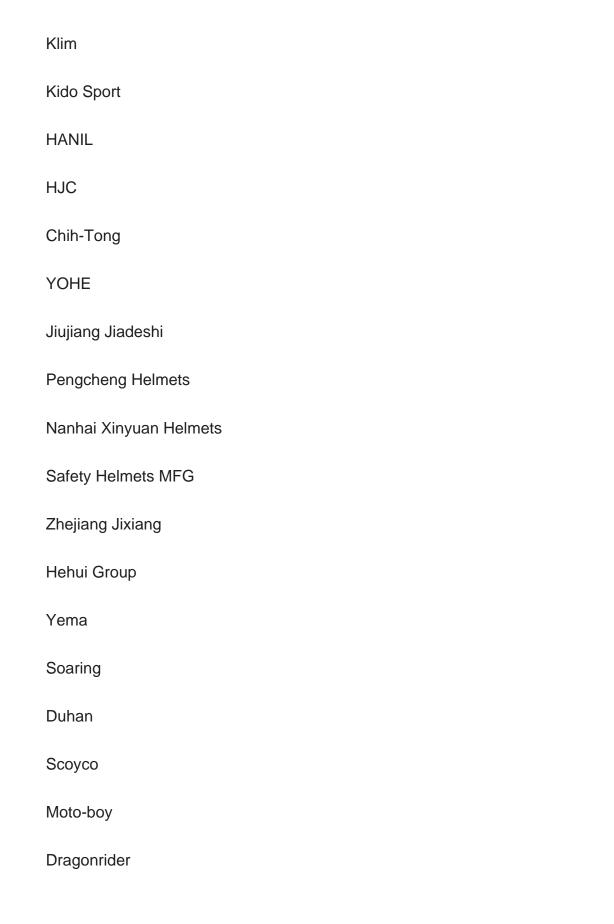
This report focuses on the top players in North America, Europe, China, Japan, Southeast Asia India and Other regions (Middle East & Africa, Central & South America).

Motorcycle apparel is clothing or accessories designed for people riding motorcycles. Generally, motorcycle apparel can be classified as Jacket, Glove, Pants, Protector, Shoes, Helmets, Base Layers, etc.

In Asia (Ex. Japan and India) market, the production of motorcycle apparel increases from 93189 K Units in 2011 to 82358 K Units in 2015, at a CAGR of lower than -3.04%. In 2015, the Asia (Ex. Japan and India) Motorcycle Apparel market is led by China, capturing about 50.06% of Asia (Ex. Japan and India) Motorcycle Apparel production. Indonesia is the second-largest region-wise market with 9.97% production share. At present, the major manufacturers of Motorcycle Apparel are concentrated in China. Motorcycle apparel is clothing or accessories designed for people riding motorcycles. Generally, motorcycle apparel can be classified as Jacket, Glove, Pants, Protector, Shoes, Helmets, Base Layers, etc. Helmets and Gloves are the main motorcycle apparel type, which takes market share of 23.60% and 24.97% in 2015, respectively. Motorcycle apparel is a highly-fragmented industry with a variety of manufacturers ranging from large multinational corporations to small privately owned companies. The top four producers account for just 6.13% of the market. Leading suppliers in this industry are Yohe, Pengcheng Helmets, Nanhai Xinyuan Helmets, Zhejiang Jixiang, etc.

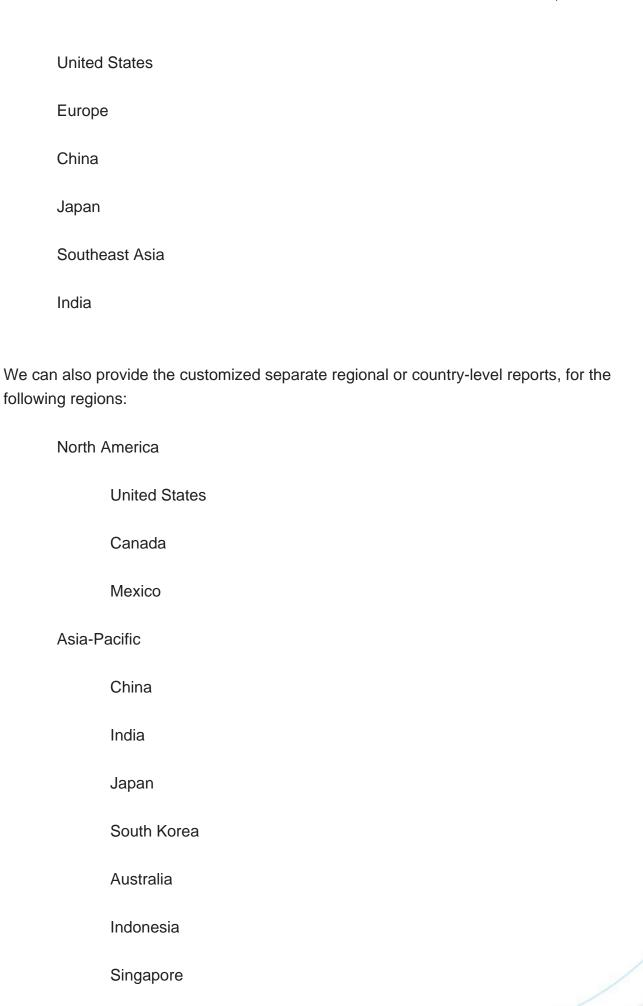
The global Motorcycle Apparel market is valued at xx million US\$ in 2017 and will reach xx million US\$ by the end of 2025, growing at a CAGR of xx% during 2018-2025. The major players covered in this report





Geographically, this report studies the key regions, focuses on product sales, value, market share and growth opportunity in these regions, covering



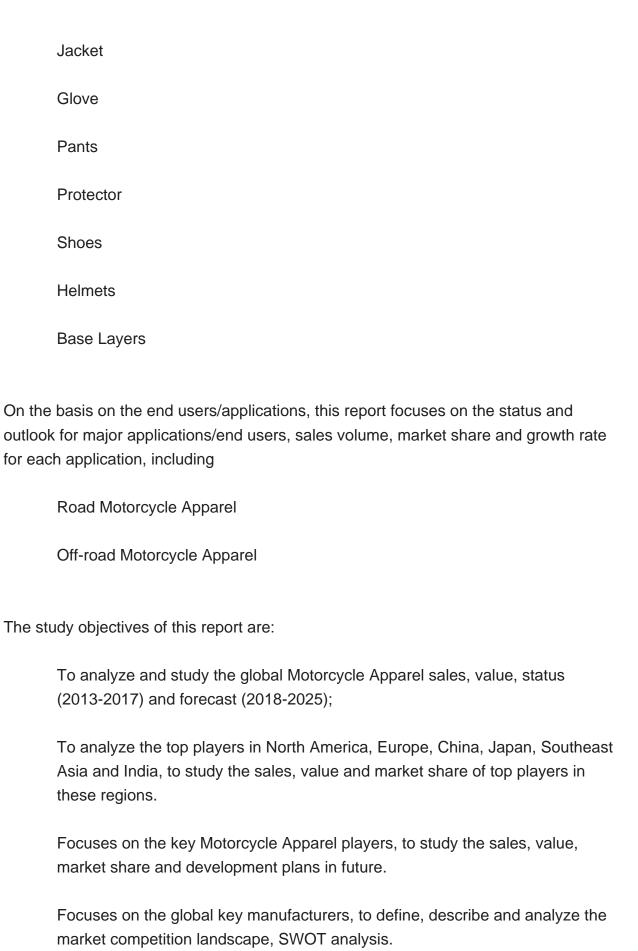




Rest of Asia-Pacific		
Europe		
Germany		
France		
UK		
Italy		
Spain		
Russia		
Rest of Europe		
Central & South America		
Brazil		
Argentina		
Rest of South America		
Middle East & Africa		
Saudi Arabia		
Turkey		
Rest of Middle East & Africa		

On the basis of product, this report displays the production, revenue, price, market share and growth rate of each type, primarily split into







To define, describe and forecast the market by type, application and region.

To analyze the global and key regions market potential and advantage, opportunity and challenge, restraints and risks.

To identify significant trends and factors driving or inhibiting the market growth.

To analyze the opportunities in the market for stakeholders by identifying the high growth segments.

To strategically analyze each submarket with respect to individual growth trend and their contribution to the market

To analyze competitive developments such as expansions, agreements, new product launches, and acquisitions in the market

To strategically profile the key players and comprehensively analyze their growth strategies.

In this study, the years considered to estimate the market size of Motorcycle Apparel are as follows:

History Year: 2013-2017

Base Year: 2017

Estimated Year: 2018

Forecast Year 2018 to 2025

For the data information by region, company, type and application, 2017 is considered as the base year. Whenever data information was unavailable for the base year, the prior year has been considered.

Key Stakeholders

Motorcycle Apparel Manufacturers

Motorcycle Apparel Distributors/Traders/Wholesalers

Motorcycle Apparel Subcomponent Manufacturers



Industry Association
Downstream Vendors
Available Customizations

With the given market data, QYResearch offers customizations according to the company's specific needs. The following customization options are available for the report:

Regional and country-level analysis of the Motorcycle Apparel market, by end-use. Detailed analysis and profiles of additional market players.



Contents

Global Motorcycle Apparel Sales Market Report 2018

1 MOTORCYCLE APPAREL MARKET OVERVIEW

- 1.1 Product Overview and Scope of Motorcycle Apparel
- 1.2 Classification of Motorcycle Apparel by Product Category
- 1.2.1 Global Motorcycle Apparel Market Size (Sales) Comparison by Type (2013-2025)
- 1.2.2 Global Motorcycle Apparel Market Size (Sales) Market Share by Type (Product Category) in 2017
 - 1.2.3 Jacket
 - 1.2.4 Glove
 - 1.2.5 Pants
 - 1.2.6 Protector
 - 1.2.7 Shoes
 - 1.2.8 Helmets
 - 1.2.9 Base Layers
- 1.3 Global Motorcycle Apparel Market by Application/End Users
- 1.3.1 Global Motorcycle Apparel Sales (Volume) and Market Share Comparison by Application (2013-2025)
 - 1.3.1 Road Motorcycle Apparel
 - 1.3.2 Off-road Motorcycle Apparel
- 1.4 Global Motorcycle Apparel Market by Region
- 1.4.1 Global Motorcycle Apparel Market Size (Value) Comparison by Region (2013-2025)
- 1.4.2 United States Motorcycle Apparel Status and Prospect (2013-2025)
- 1.4.3 Europe Motorcycle Apparel Status and Prospect (2013-2025)
- 1.4.4 China Motorcycle Apparel Status and Prospect (2013-2025)
- 1.4.5 Japan Motorcycle Apparel Status and Prospect (2013-2025)
- 1.4.6 Southeast Asia Motorcycle Apparel Status and Prospect (2013-2025)
- 1.4.7 India Motorcycle Apparel Status and Prospect (2013-2025)
- 1.5 Global Market Size (Value and Volume) of Motorcycle Apparel (2013-2025)
 - 1.5.1 Global Motorcycle Apparel Sales and Growth Rate (2013-2025)
 - 1.5.2 Global Motorcycle Apparel Revenue and Growth Rate (2013-2025)

2 GLOBAL MOTORCYCLE APPAREL COMPETITION BY PLAYERS/SUPPLIERS, TYPE AND APPLICATION



- 2.1 Global Motorcycle Apparel Market Competition by Players/Suppliers
- 2.1.1 Global Motorcycle Apparel Sales and Market Share of Key Players/Suppliers (2013-2018)
- 2.1.2 Global Motorcycle Apparel Revenue and Share by Players/Suppliers (2013-2018)
- 2.2 Global Motorcycle Apparel (Volume and Value) by Type
 - 2.2.1 Global Motorcycle Apparel Sales and Market Share by Type (2013-2018)
- 2.2.2 Global Motorcycle Apparel Revenue and Market Share by Type (2013-2018)
- 2.3 Global Motorcycle Apparel (Volume and Value) by Region
 - 2.3.1 Global Motorcycle Apparel Sales and Market Share by Region (2013-2018)
 - 2.3.2 Global Motorcycle Apparel Revenue and Market Share by Region (2013-2018)
- 2.4 Global Motorcycle Apparel (Volume) by Application

3 UNITED STATES MOTORCYCLE APPAREL (VOLUME, VALUE AND SALES PRICE)

- 3.1 United States Motorcycle Apparel Sales and Value (2013-2018)
 - 3.1.1 United States Motorcycle Apparel Sales and Growth Rate (2013-2018)
 - 3.1.2 United States Motorcycle Apparel Revenue and Growth Rate (2013-2018)
 - 3.1.3 United States Motorcycle Apparel Sales Price Trend (2013-2018)
- 3.2 United States Motorcycle Apparel Sales Volume and Market Share by Players (2013-2018)
- 3.3 United States Motorcycle Apparel Sales Volume and Market Share by Type (2013-2018)
- 3.4 United States Motorcycle Apparel Sales Volume and Market Share by Application (2013-2018)

4 EUROPE MOTORCYCLE APPAREL (VOLUME, VALUE AND SALES PRICE)

- 4.1 Europe Motorcycle Apparel Sales and Value (2013-2018)
- 4.1.1 Europe Motorcycle Apparel Sales and Growth Rate (2013-2018)
- 4.1.2 Europe Motorcycle Apparel Revenue and Growth Rate (2013-2018)
- 4.1.3 Europe Motorcycle Apparel Sales Price Trend (2013-2018)
- 4.2 Europe Motorcycle Apparel Sales Volume and Market Share by Players (2013-2018)
- 4.3 Europe Motorcycle Apparel Sales Volume and Market Share by Type (2013-2018)
- 4.4 Europe Motorcycle Apparel Sales Volume and Market Share by Application (2013-2018)



5 CHINA MOTORCYCLE APPAREL (VOLUME, VALUE AND SALES PRICE)

- 5.1 China Motorcycle Apparel Sales and Value (2013-2018)
- 5.1.1 China Motorcycle Apparel Sales and Growth Rate (2013-2018)
- 5.1.2 China Motorcycle Apparel Revenue and Growth Rate (2013-2018)
- 5.1.3 China Motorcycle Apparel Sales Price Trend (2013-2018)
- 5.2 China Motorcycle Apparel Sales Volume and Market Share by Players (2013-2018)
- 5.3 China Motorcycle Apparel Sales Volume and Market Share by Type (2013-2018)
- 5.4 China Motorcycle Apparel Sales Volume and Market Share by Application (2013-2018)

6 JAPAN MOTORCYCLE APPAREL (VOLUME, VALUE AND SALES PRICE)

- 6.1 Japan Motorcycle Apparel Sales and Value (2013-2018)
- 6.1.1 Japan Motorcycle Apparel Sales and Growth Rate (2013-2018)
- 6.1.2 Japan Motorcycle Apparel Revenue and Growth Rate (2013-2018)
- 6.1.3 Japan Motorcycle Apparel Sales Price Trend (2013-2018)
- 6.2 Japan Motorcycle Apparel Sales Volume and Market Share by Players (2013-2018)
- 6.3 Japan Motorcycle Apparel Sales Volume and Market Share by Type (2013-2018)
- 6.4 Japan Motorcycle Apparel Sales Volume and Market Share by Application (2013-2018)

7 SOUTHEAST ASIA MOTORCYCLE APPAREL (VOLUME, VALUE AND SALES PRICE)

- 7.1 Southeast Asia Motorcycle Apparel Sales and Value (2013-2018)
 - 7.1.1 Southeast Asia Motorcycle Apparel Sales and Growth Rate (2013-2018)
 - 7.1.2 Southeast Asia Motorcycle Apparel Revenue and Growth Rate (2013-2018)
- 7.1.3 Southeast Asia Motorcycle Apparel Sales Price Trend (2013-2018)
- 7.2 Southeast Asia Motorcycle Apparel Sales Volume and Market Share by Players (2013-2018)
- 7.3 Southeast Asia Motorcycle Apparel Sales Volume and Market Share by Type (2013-2018)
- 7.4 Southeast Asia Motorcycle Apparel Sales Volume and Market Share by Application (2013-2018)

8 INDIA MOTORCYCLE APPAREL (VOLUME, VALUE AND SALES PRICE)



- 8.1 India Motorcycle Apparel Sales and Value (2013-2018)
 - 8.1.1 India Motorcycle Apparel Sales and Growth Rate (2013-2018)
 - 8.1.2 India Motorcycle Apparel Revenue and Growth Rate (2013-2018)
 - 8.1.3 India Motorcycle Apparel Sales Price Trend (2013-2018)
- 8.2 India Motorcycle Apparel Sales Volume and Market Share by Players (2013-2018)
- 8.3 India Motorcycle Apparel Sales Volume and Market Share by Type (2013-2018)
- 8.4 India Motorcycle Apparel Sales Volume and Market Share by Application (2013-2018)

9 GLOBAL MOTORCYCLE APPAREL PLAYERS/SUPPLIERS PROFILES AND SALES DATA

- 9.1 Klim
 - 9.1.1 Company Basic Information, Manufacturing Base and Competitors
 - 9.1.2 Motorcycle Apparel Product Category, Application and Specification
 - 9.1.2.1 Product A
 - 9.1.2.2 Product B
 - 9.1.3 Klim Motorcycle Apparel Sales, Revenue, Price and Gross Margin (2013-2018)
 - 9.1.4 Main Business/Business Overview
- 9.2 Kido Sport
 - 9.2.1 Company Basic Information, Manufacturing Base and Competitors
 - 9.2.2 Motorcycle Apparel Product Category, Application and Specification
 - 9.2.2.1 Product A
 - 9.2.2.2 Product B
- 9.2.3 Kido Sport Motorcycle Apparel Sales, Revenue, Price and Gross Margin (2013-2018)
 - 9.2.4 Main Business/Business Overview
- 9.3 HANIL
 - 9.3.1 Company Basic Information, Manufacturing Base and Competitors
 - 9.3.2 Motorcycle Apparel Product Category, Application and Specification
 - 9.3.2.1 Product A
 - 9.3.2.2 Product B
 - 9.3.3 HANIL Motorcycle Apparel Sales, Revenue, Price and Gross Margin (2013-2018)
 - 9.3.4 Main Business/Business Overview
- 9.4 HJC
 - 9.4.1 Company Basic Information, Manufacturing Base and Competitors
 - 9.4.2 Motorcycle Apparel Product Category, Application and Specification
 - 9.4.2.1 Product A
 - 9.4.2.2 Product B



- 9.4.3 HJC Motorcycle Apparel Sales, Revenue, Price and Gross Margin (2013-2018)
- 9.4.4 Main Business/Business Overview
- 9.5 Chih-Tong
 - 9.5.1 Company Basic Information, Manufacturing Base and Competitors
 - 9.5.2 Motorcycle Apparel Product Category, Application and Specification
 - 9.5.2.1 Product A
 - 9.5.2.2 Product B
- 9.5.3 Chih-Tong Motorcycle Apparel Sales, Revenue, Price and Gross Margin (2013-2018)
 - 9.5.4 Main Business/Business Overview
- 9.6 YOHE
 - 9.6.1 Company Basic Information, Manufacturing Base and Competitors
 - 9.6.2 Motorcycle Apparel Product Category, Application and Specification
 - 9.6.2.1 Product A
 - 9.6.2.2 Product B
 - 9.6.3 YOHE Motorcycle Apparel Sales, Revenue, Price and Gross Margin (2013-2018)
 - 9.6.4 Main Business/Business Overview
- 9.7 Jiujiang Jiadeshi
 - 9.7.1 Company Basic Information, Manufacturing Base and Competitors
 - 9.7.2 Motorcycle Apparel Product Category, Application and Specification
 - 9.7.2.1 Product A
 - 9.7.2.2 Product B
- 9.7.3 Jiujiang Jiadeshi Motorcycle Apparel Sales, Revenue, Price and Gross Margin (2013-2018)
- 9.7.4 Main Business/Business Overview
- 9.8 Pengcheng Helmets
 - 9.8.1 Company Basic Information, Manufacturing Base and Competitors
 - 9.8.2 Motorcycle Apparel Product Category, Application and Specification
 - 9.8.2.1 Product A
 - 9.8.2.2 Product B
- 9.8.3 Pengcheng Helmets Motorcycle Apparel Sales, Revenue, Price and Gross Margin (2013-2018)
 - 9.8.4 Main Business/Business Overview
- 9.9 Nanhai Xinyuan Helmets
 - 9.9.1 Company Basic Information, Manufacturing Base and Competitors
 - 9.9.2 Motorcycle Apparel Product Category, Application and Specification
 - 9.9.2.1 Product A
 - 9.9.2.2 Product B
- 9.9.3 Nanhai Xinyuan Helmets Motorcycle Apparel Sales, Revenue, Price and Gross



Margin (2013-2018)

- 9.9.4 Main Business/Business Overview
- 9.10 Safety Helmets MFG
 - 9.10.1 Company Basic Information, Manufacturing Base and Competitors
 - 9.10.2 Motorcycle Apparel Product Category, Application and Specification
 - 9.10.2.1 Product A
 - 9.10.2.2 Product B
- 9.10.3 Safety Helmets MFG Motorcycle Apparel Sales, Revenue, Price and Gross Margin (2013-2018)
 - 9.10.4 Main Business/Business Overview
- 9.11 Zhejiang Jixiang
- 9.12 Hehui Group
- 9.13 Yema
- 9.14 Soaring
- 9.15 Duhan
- 9.16 Scoyco
- 9.17 Moto-boy
- 9.18 Dragonrider

10 MOTORCYCLE APPAREL MAUFACTURING COST ANALYSIS

- 10.1 Motorcycle Apparel Key Raw Materials Analysis
 - 10.1.1 Key Raw Materials
 - 10.1.2 Price Trend of Key Raw Materials
 - 10.1.3 Key Suppliers of Raw Materials
 - 10.1.4 Market Concentration Rate of Raw Materials
- 10.2 Proportion of Manufacturing Cost Structure
 - 10.2.1 Raw Materials
 - 10.2.2 Labor Cost
 - 10.2.3 Manufacturing Process Analysis of Motorcycle Apparel
- 10.3 Manufacturing Process Analysis of Motorcycle Apparel

11 INDUSTRIAL CHAIN, SOURCING STRATEGY AND DOWNSTREAM BUYERS

- 11.1 Motorcycle Apparel Industrial Chain Analysis
- 11.2 Upstream Raw Materials Sourcing
- 11.3 Raw Materials Sources of Motorcycle Apparel Major Manufacturers in 2017
- 11.4 Downstream Buyers



12 MARKETING STRATEGY ANALYSIS, DISTRIBUTORS/TRADERS

- 12.1 Marketing Channel
 - 12.1.1 Direct Marketing
 - 12.1.2 Indirect Marketing
 - 12.1.3 Marketing Channel Development Trend
- 12.2 Market Positioning
 - 12.2.1 Pricing Strategy
 - 12.2.2 Brand Strategy
 - 12.2.3 Target Client
- 12.3 Distributors/Traders List

13 MARKET EFFECT FACTORS ANALYSIS

- 13.1 Technology Progress/Risk
 - 13.1.1 Substitutes Threat
 - 13.1.2 Technology Progress in Related Industry
- 13.2 Consumer Needs/Customer Preference Change
- 13.3 Economic/Political Environmental Change

14 GLOBAL MOTORCYCLE APPAREL MARKET FORECAST (2018-2025)

- 14.1 Global Motorcycle Apparel Sales Volume, Revenue and Price Forecast (2018-2025)
- 14.1.1 Global Motorcycle Apparel Sales Volume and Growth Rate Forecast (2018-2025)
 - 14.1.2 Global Motorcycle Apparel Revenue and Growth Rate Forecast (2018-2025)
 - 14.1.3 Global Motorcycle Apparel Price and Trend Forecast (2018-2025)
- 14.2 Global Motorcycle Apparel Sales Volume, Revenue and Growth Rate Forecast by Region (2018-2025)
- 14.2.1 Global Motorcycle Apparel Sales Volume and Growth Rate Forecast by Regions (2018-2025)
- 14.2.2 Global Motorcycle Apparel Revenue and Growth Rate Forecast by Regions (2018-2025)
- 14.2.3 United States Motorcycle Apparel Sales Volume, Revenue and Growth Rate Forecast (2018-2025)
- 14.2.4 Europe Motorcycle Apparel Sales Volume, Revenue and Growth Rate Forecast (2018-2025)
 - 14.2.5 China Motorcycle Apparel Sales Volume, Revenue and Growth Rate Forecast



(2018-2025)

- 14.2.6 Japan Motorcycle Apparel Sales Volume, Revenue and Growth Rate Forecast (2018-2025)
- 14.2.7 Southeast Asia Motorcycle Apparel Sales Volume, Revenue and Growth Rate Forecast (2018-2025)
- 14.2.8 India Motorcycle Apparel Sales Volume, Revenue and Growth Rate Forecast (2018-2025)
- 14.3 Global Motorcycle Apparel Sales Volume, Revenue and Price Forecast by Type (2018-2025)
 - 14.3.1 Global Motorcycle Apparel Sales Forecast by Type (2018-2025)
 - 14.3.2 Global Motorcycle Apparel Revenue Forecast by Type (2018-2025)
 - 14.3.3 Global Motorcycle Apparel Price Forecast by Type (2018-2025)
- 14.4 Global Motorcycle Apparel Sales Volume Forecast by Application (2018-2025)

15 RESEARCH FINDINGS AND CONCLUSION

16 APPENDIX

- 16.1 Methodology/Research Approach
 - 16.1.1 Research Programs/Design
 - 16.1.2 Market Size Estimation
 - 16.1.3 Market Breakdown and Data Triangulation
- 16.2 Data Source
 - 16.2.1 Secondary Sources
 - 16.2.2 Primary Sources
- 16.3 Disclaimer

The report requires updating with new data and is sent in 2-3 business days after order is placed.



List Of Tables

LIST OF TABLES AND FIGURES

Figure Product Picture of Motorcycle Apparel

Figure Global Motorcycle Apparel Sales Volume Comparison (K Units) by Type (2013-2025)

Figure Global Motorcycle Apparel Sales Volume Market Share by Type (Product

Category) in 2017

Figure Jacket Product Picture

Figure Glove Product Picture

Figure Pants Product Picture

Figure Protector Product Picture

Figure Shoes Product Picture

Figure Helmets Product Picture

Figure Base Layers Product Picture

Figure Global Motorcycle Apparel Sales Comparison (K Units) by Application (2013-2025)

Figure Global Sales Market Share of Motorcycle Apparel by Application in 2017

Figure Road Motorcycle Apparel Examples

Table Key Downstream Customer in Road Motorcycle Apparel

Figure Off-road Motorcycle Apparel Examples

Table Key Downstream Customer in Off-road Motorcycle Apparel

Figure Global Motorcycle Apparel Market Size (Million USD) by Regions (2013-2025)

Figure United States Motorcycle Apparel Revenue (Million USD) and Growth Rate (2013-2025)

Figure Europe Motorcycle Apparel Revenue (Million USD) and Growth Rate (2013-2025)

Figure China Motorcycle Apparel Revenue (Million USD) and Growth Rate (2013-2025)

Figure Japan Motorcycle Apparel Revenue (Million USD) and Growth Rate (2013-2025)

Figure Southeast Asia Motorcycle Apparel Revenue (Million USD) and Growth Rate (2013-2025)

Figure India Motorcycle Apparel Revenue (Million USD) and Growth Rate (2013-2025) Figure Global Motorcycle Apparel Sales Volume (K Units) and Growth Rate

(2013-2025)

Figure Global Motorcycle Apparel Revenue (Million USD) and Growth Rate (2013-2025)

Figure Global Market Major Players Motorcycle Apparel Sales Volume (K Units)

(2013-2018)

Table Global Motorcycle Apparel Sales (K Units) of Key Players/Suppliers (2013-2018)



Table Global Motorcycle Apparel Sales Share by Players/Suppliers (2013-2018)

Figure 2017 Motorcycle Apparel Sales Share by Players/Suppliers

Figure 2017 Motorcycle Apparel Sales Share by Players/Suppliers

Figure Global Motorcycle Apparel Revenue (Million USD) by Players/Suppliers (2013-2018)

Table Global Motorcycle Apparel Revenue (Million USD) by Players/Suppliers (2013-2018)

Table Global Motorcycle Apparel Revenue Share by Players/Suppliers (2013-2018)

Table 2017 Global Motorcycle Apparel Revenue Share by Players

Table 2017 Global Motorcycle Apparel Revenue Share by Players

Table Global Motorcycle Apparel Sales (K Units) and Market Share by Type (2013-2018)

Table Global Motorcycle Apparel Sales Share (K Units) by Type (2013-2018)

Figure Sales Market Share of Motorcycle Apparel by Type (2013-2018)

Figure Global Motorcycle Apparel Sales Growth Rate by Type (2013-2018)

Table Global Motorcycle Apparel Revenue (Million USD) and Market Share by Type (2013-2018)

Table Global Motorcycle Apparel Revenue Share by Type (2013-2018)

Figure Revenue Market Share of Motorcycle Apparel by Type (2013-2018)

Figure Global Motorcycle Apparel Revenue Growth Rate by Type (2013-2018)

Table Global Motorcycle Apparel Sales Volume (K Units) and Market Share by Region (2013-2018)

Table Global Motorcycle Apparel Sales Share by Region (2013-2018)

Figure Sales Market Share of Motorcycle Apparel by Region (2013-2018)

Figure Global Motorcycle Apparel Sales Growth Rate by Region in 2017

Table Global Motorcycle Apparel Revenue (Million USD) and Market Share by Region (2013-2018)

Table Global Motorcycle Apparel Revenue Share (%) by Region (2013-2018)

Figure Revenue Market Share of Motorcycle Apparel by Region (2013-2018)

Figure Global Motorcycle Apparel Revenue Growth Rate by Region in 2017

Table Global Motorcycle Apparel Revenue (Million USD) and Market Share by Region (2013-2018)

Table Global Motorcycle Apparel Revenue Share (%) by Region (2013-2018)

Figure Revenue Market Share of Motorcycle Apparel by Region (2013-2018)

Figure Global Motorcycle Apparel Revenue Market Share by Region in 2017

Table Global Motorcycle Apparel Sales Volume (K Units) and Market Share by Application (2013-2018)

Table Global Motorcycle Apparel Sales Share (%) by Application (2013-2018)

Figure Sales Market Share of Motorcycle Apparel by Application (2013-2018)



Figure Global Motorcycle Apparel Sales Market Share by Application (2013-2018)
Figure United States Motorcycle Apparel Sales (K Units) and Growth Rate (2013-2018)
Figure United States Motorcycle Apparel Revenue (Million USD) and Growth Rate (2013-2018)

Figure United States Motorcycle Apparel Sales Price (USD/Unit) Trend (2013-2018)
Table United States Motorcycle Apparel Sales Volume (K Units) by Players (2013-2018)
Table United States Motorcycle Apparel Sales Volume Market Share by Players (2013-2018)

Figure United States Motorcycle Apparel Sales Volume Market Share by Players in 2017

Table United States Motorcycle Apparel Sales Volume (K Units) by Type (2013-2018) Table United States Motorcycle Apparel Sales Volume Market Share by Type (2013-2018)

Figure United States Motorcycle Apparel Sales Volume Market Share by Type in 2017 Table United States Motorcycle Apparel Sales Volume (K Units) by Application (2013-2018)

Table United States Motorcycle Apparel Sales Volume Market Share by Application (2013-2018)

Figure United States Motorcycle Apparel Sales Volume Market Share by Application in 2017

Figure Europe Motorcycle Apparel Sales (K Units) and Growth Rate (2013-2018) Figure Europe Motorcycle Apparel Revenue (Million USD) and Growth Rate (2013-2018)

Figure Europe Motorcycle Apparel Sales Price (USD/Unit) Trend (2013-2018)

Table Europe Motorcycle Apparel Sales Volume (K Units) by Players (2013-2018)

Table Europe Motorcycle Apparel Sales Volume Market Share by Players (2013-2018)

Figure Europe Motorcycle Apparel Sales Volume Market Share by Players in 2017

Table Europe Motorcycle Apparel Sales Volume (K Units) by Type (2013-2018)

Table Europe Motorcycle Apparel Sales Volume Market Share by Type (2013-2018)

Figure Europe Motorcycle Apparel Sales Volume Market Share by Type in 2017

Table Europe Motorcycle Apparel Sales Volume (K Units) by Application (2013-2018)

Table Europe Motorcycle Apparel Sales Volume Market Share by Application (2013-2018)

Figure Europe Motorcycle Apparel Sales Volume Market Share by Application in 2017
Figure China Motorcycle Apparel Sales (K Units) and Growth Rate (2013-2018)
Figure China Motorcycle Apparel Revenue (Million USD) and Growth Rate (2013-2018)
Figure China Motorcycle Apparel Sales Price (USD/Unit) Trend (2013-2018)
Table China Motorcycle Apparel Sales Volume (K Units) by Players (2013-2018)
Table China Motorcycle Apparel Sales Volume Market Share by Players (2013-2018)



Figure China Motorcycle Apparel Sales Volume Market Share by Players in 2017
Table China Motorcycle Apparel Sales Volume (K Units) by Type (2013-2018)
Table China Motorcycle Apparel Sales Volume Market Share by Type (2013-2018)
Figure China Motorcycle Apparel Sales Volume Market Share by Type in 2017
Table China Motorcycle Apparel Sales Volume (K Units) by Application (2013-2018)
Table China Motorcycle Apparel Sales Volume Market Share by Application (2013-2018)

Figure China Motorcycle Apparel Sales Volume Market Share by Application in 2017
Figure Japan Motorcycle Apparel Sales (K Units) and Growth Rate (2013-2018)
Figure Japan Motorcycle Apparel Revenue (Million USD) and Growth Rate (2013-2018)
Figure Japan Motorcycle Apparel Sales Price (USD/Unit) Trend (2013-2018)
Table Japan Motorcycle Apparel Sales Volume (K Units) by Players (2013-2018)
Table Japan Motorcycle Apparel Sales Volume Market Share by Players (2013-2018)
Figure Japan Motorcycle Apparel Sales Volume Market Share by Players in 2017
Table Japan Motorcycle Apparel Sales Volume (K Units) by Type (2013-2018)
Table Japan Motorcycle Apparel Sales Volume Market Share by Type in 2017
Table Japan Motorcycle Apparel Sales Volume Market Share by Type in 2017
Table Japan Motorcycle Apparel Sales Volume (K Units) by Application (2013-2018)
Table Japan Motorcycle Apparel Sales Volume Market Share by Application (2013-2018)

Figure Japan Motorcycle Apparel Sales Volume Market Share by Application in 2017 Figure Southeast Asia Motorcycle Apparel Sales (K Units) and Growth Rate (2013-2018)

Figure Southeast Asia Motorcycle Apparel Revenue (Million USD) and Growth Rate (2013-2018)

Figure Southeast Asia Motorcycle Apparel Sales Price (USD/Unit) Trend (2013-2018) Table Southeast Asia Motorcycle Apparel Sales Volume (K Units) by Players (2013-2018)

Table Southeast Asia Motorcycle Apparel Sales Volume Market Share by Players (2013-2018)

Figure Southeast Asia Motorcycle Apparel Sales Volume Market Share by Players in 2017

Table Southeast Asia Motorcycle Apparel Sales Volume (K Units) by Type (2013-2018) Table Southeast Asia Motorcycle Apparel Sales Volume Market Share by Type (2013-2018)

Figure Southeast Asia Motorcycle Apparel Sales Volume Market Share by Type in 2017 Table Southeast Asia Motorcycle Apparel Sales Volume (K Units) by Application (2013-2018)

Table Southeast Asia Motorcycle Apparel Sales Volume Market Share by Application



(2013-2018)

Figure Southeast Asia Motorcycle Apparel Sales Volume Market Share by Application in 2017

Figure India Motorcycle Apparel Sales (K Units) and Growth Rate (2013-2018)

Figure India Motorcycle Apparel Revenue (Million USD) and Growth Rate (2013-2018)

Figure India Motorcycle Apparel Sales Price (USD/Unit) Trend (2013-2018)

Table India Motorcycle Apparel Sales Volume (K Units) by Players (2013-2018)

Table India Motorcycle Apparel Sales Volume Market Share by Players (2013-2018)

Figure India Motorcycle Apparel Sales Volume Market Share by Players in 2017

Table India Motorcycle Apparel Sales Volume (K Units) by Type (2013-2018)

Table India Motorcycle Apparel Sales Volume Market Share by Type (2013-2018)

Figure India Motorcycle Apparel Sales Volume Market Share by Type in 2017

Table India Motorcycle Apparel Sales Volume (K Units) by Application (2013-2018)

Table India Motorcycle Apparel Sales Volume Market Share by Application (2013-2018)

Figure India Motorcycle Apparel Sales Volume Market Share by Application in 2017

Table Klim Basic Information List

Table Klim Motorcycle Apparel Sales (K Units), Revenue (Million USD), Price (USD/Unit) and Gross Margin (2013-2018)

Figure Klim Motorcycle Apparel Sales Growth Rate (2013-2018)

Figure Klim Motorcycle Apparel Sales Global Market Share (2013-2018)

Figure Klim Motorcycle Apparel Revenue Global Market Share (2013-2018)

Table Kido Sport Basic Information List

Table Kido Sport Motorcycle Apparel Sales (K Units), Revenue (Million USD), Price (USD/Unit) and Gross Margin (2013-2018)

Figure Kido Sport Motorcycle Apparel Sales Growth Rate (2013-2018)

Figure Kido Sport Motorcycle Apparel Sales Global Market Share (2013-2018)

Figure Kido Sport Motorcycle Apparel Revenue Global Market Share (2013-2018)

Table HANIL Basic Information List

Table HANIL Motorcycle Apparel Sales (K Units), Revenue (Million USD), Price (USD/Unit) and Gross Margin (2013-2018)

Figure HANIL Motorcycle Apparel Sales Growth Rate (2013-2018)

Figure HANIL Motorcycle Apparel Sales Global Market Share (2013-2018

Figure HANIL Motorcycle Apparel Revenue Global Market Share (2013-2018)

Table HJC Basic Information List

Table HJC Motorcycle Apparel Sales (K Units), Revenue (Million USD), Price (USD/Unit) and Gross Margin (2013-2018)

Figure HJC Motorcycle Apparel Sales Growth Rate (2013-2018)

Figure HJC Motorcycle Apparel Sales Global Market Share (2013-2018)

Figure HJC Motorcycle Apparel Revenue Global Market Share (2013-2018)



Table Chih-Tong Basic Information List

Table Chih-Tong Motorcycle Apparel Sales (K Units), Revenue (Million USD), Price (USD/Unit) and Gross Margin (2013-2018)

Figure Chih-Tong Motorcycle Apparel Sales Growth Rate (2013-2018)

Figure Chih-Tong Motorcycle Apparel Sales Global Market Share (2013-2018)

Figure Chih-Tong Motorcycle Apparel Revenue Global Market Share (2013-2018)

Table YOHE Basic Information List

Table YOHE Motorcycle Apparel Sales (K Units), Revenue (Million USD), Price (USD/Unit) and Gross Margin (2013-2018)

Figure YOHE Motorcycle Apparel Sales Growth Rate (2013-2018)

Figure YOHE Motorcycle Apparel Sales Global Market Share (2013-2018

Figure YOHE Motorcycle Apparel Revenue Global Market Share (2013-2018)

Table Jiujiang Jiadeshi Basic Information List

Table Jiujiang Jiadeshi Motorcycle Apparel Sales (K Units), Revenue (Million USD),

Price (USD/Unit) and Gross Margin (2013-2018)

Figure Jiujiang Jiadeshi Motorcycle Apparel Sales Growth Rate (2013-2018)

Figure Jiujiang Jiadeshi Motorcycle Apparel Sales Global Market Share (2013-2018)

Figure Jiujiang Jiadeshi Motorcycle Apparel Revenue Global Market Share (2013-2018)

Table Pengcheng Helmets Basic Information List

Table Pengcheng Helmets Motorcycle Apparel Sales (K Units), Revenue (Million USD), Price (USD/Unit) and Gross Margin (2013-2018)

Figure Pengcheng Helmets Motorcycle Apparel Sales Growth Rate (2013-2018)

Figure Pengcheng Helmets Motorcycle Apparel Sales Global Market Share (2013-2018

Figure Pengcheng Helmets Motorcycle Apparel Revenue Global Market Share (2013-2018)

Table Nanhai Xinyuan Helmets Basic Information List

Table Nanhai Xinyuan Helmets Motorcycle Apparel Sales (K Units), Revenue (Million USD), Price (USD/Unit) and Gross Margin (2013-2018)

Figure Nanhai Xinyuan Helmets Motorcycle Apparel Sales Growth Rate (2013-2018)

Figure Nanhai Xinyuan Helmets Motorcycle Apparel Sales Global Market Share (2013-2018)

Figure Nanhai Xinyuan Helmets Motorcycle Apparel Revenue Global Market Share (2013-2018)

Table Safety Helmets MFG Basic Information List

Table Safety Helmets MFG Motorcycle Apparel Sales (K Units), Revenue (Million USD),

Price (USD/Unit) and Gross Margin (2013-2018)

Figure Safety Helmets MFG Motorcycle Apparel Sales Growth Rate (2013-2018)

Figure Safety Helmets MFG Motorcycle Apparel Sales Global Market Share (2013-2018)



Figure Safety Helmets MFG Motorcycle Apparel Revenue Global Market Share (2013-2018)

Table Zhejiang Jixiang Basic Information List

Table Hehui Group Basic Information List

Table Yema Basic Information List

Table Soaring Basic Information List

Table Duhan Basic Information List

Table Scoyco Basic Information List

Table Moto-boy Basic Information List

Table Dragonrider Basic Information List

Table Production Base and Market Concentration Rate of Raw Material

Figure Price Trend of Key Raw Materials

Table Key Suppliers of Raw Materials

Figure Manufacturing Cost Structure of Motorcycle Apparel

Figure Manufacturing Process Analysis of Motorcycle Apparel

Figure Motorcycle Apparel Industrial Chain Analysis

Table Raw Materials Sources of Motorcycle Apparel Major Players in 2017

Table Major Buyers of Motorcycle Apparel

Table Distributors/Traders List

Figure Global Motorcycle Apparel Sales Volume (K Units) and Growth Rate Forecast (2018-2025)

Figure Global Motorcycle Apparel Revenue (Million USD) and Growth Rate Forecast (2018-2025)

Figure Global Motorcycle Apparel Price (USD/Unit) and Trend Forecast (2018-2025)

Table Global Motorcycle Apparel Sales Volume (K Units) Forecast by Regions (2018-2025)

Figure Global Motorcycle Apparel Sales Volume Market Share Forecast by Regions (2018-2025)

Figure Global Motorcycle Apparel Sales Volume Market Share Forecast by Regions in 2025

Table Global Motorcycle Apparel Revenue (Million USD) Forecast by Regions (2018-2025)

Figure Global Motorcycle Apparel Revenue Market Share Forecast by Regions (2018-2025)

Figure Global Motorcycle Apparel Revenue Market Share Forecast by Regions in 2025 Figure United States Motorcycle Apparel Sales Volume (K Units) and Growth Rate Forecast (2018-2025)

Figure United States Motorcycle Apparel Revenue (Million USD) and Growth Rate Forecast (2018-2025)



Figure Europe Motorcycle Apparel Sales Volume (K Units) and Growth Rate Forecast (2018-2025)

Figure Europe Motorcycle Apparel Revenue and Growth Rate Forecast (2018-2025) Figure China Motorcycle Apparel Sales Volume (K Units) and Growth Rate Forecast (2018-2025)

Figure China Motorcycle Apparel Revenue (Million USD) and Growth Rate Forecast (2018-2025)

Figure Japan Motorcycle Apparel Sales Volume (K Units) and Growth Rate Forecast (2018-2025)

Figure Japan Motorcycle Apparel Revenue (Million USD) and Growth Rate Forecast (2018-2025)

Figure Southeast Asia Motorcycle Apparel Sales Volume (K Units) and Growth Rate Forecast (2018-2025)

Figure Southeast Asia Motorcycle Apparel Revenue (Million USD) and Growth Rate Forecast (2018-2025)

Figure India Motorcycle Apparel Sales Volume (K Units) and Growth Rate Forecast (2018-2025)

Figure India Motorcycle Apparel Revenue (Million USD) and Growth Rate Forecast (2018-2025)

Table Global Motorcycle Apparel Sales (K Units) Forecast by Type (2018-2025) Figure Global Motorcycle Apparel Sales Volume Market Share Forecast by Type (2018-2025)

Table Global Motorcycle Apparel Revenue (Million USD) Forecast by Type (2018-2025) Figure Global Motorcycle Apparel Revenue Market Share Forecast by Type (2018-2025)

Table Global Motorcycle Apparel Price (USD/Unit) Forecast by Type (2018-2025)
Table Global Motorcycle Apparel Sales (K Units) Forecast by Application (2018-2025)
Figure Global Motorcycle Apparel Sales Market Share Forecast by Application (2018-2025)

Table Research Programs/Design for This Report

Figure Bottom-up and Top-down Approaches for This Report

Figure Data Triangulation

Table Key Data Information from Secondary Sources

Table Key Data Information from Primary Sources



I would like to order

Product name: Global Motorcycle Apparel Sales Market Report 2018

Product link: https://marketpublishers.com/r/G49CD25D268EN.html

Price: US\$ 4,000.00 (Single User License / Electronic Delivery)

If you want to order Corporate License or Hard Copy, please, contact our Customer

Service:

info@marketpublishers.com

Payment

To pay by Credit Card (Visa, MasterCard, American Express, PayPal), please, click button on product page https://marketpublishers.com/r/G49CD25D268EN.html

To pay by Wire Transfer, please, fill in your contact details in the form below:

First name:	
Last name:	
Email:	
Company:	
Address:	
City:	
Zip code:	
Country:	
Tel:	
Fax:	
Your message:	
	**All fields are required
	Custumer signature

Please, note that by ordering from marketpublishers.com you are agreeing to our Terms & Conditions at https://marketpublishers.com/docs/terms.html

To place an order via fax simply print this form, fill in the information below and fax the completed form to +44 20 7900 3970