

Global Mobile C-arms Sales Market Report 2021

https://marketpublishers.com/r/G5CB5CA6CFBEN.html

Date: July 2016


Pages: 127

Price: US\$ 4,000.00 (Single User License)

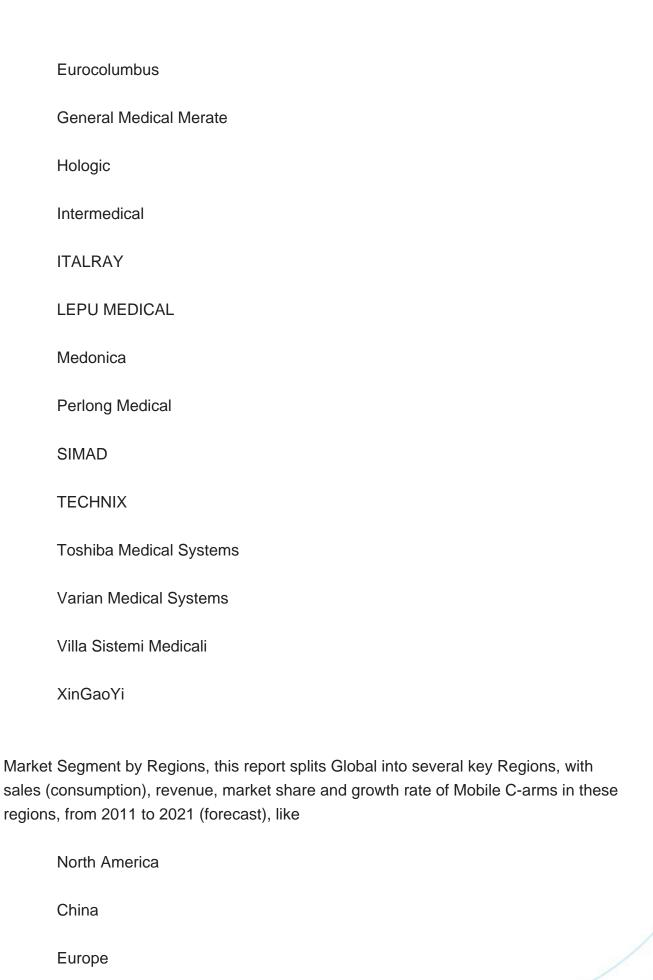
ID: G5CB5CA6CFBEN

Abstracts

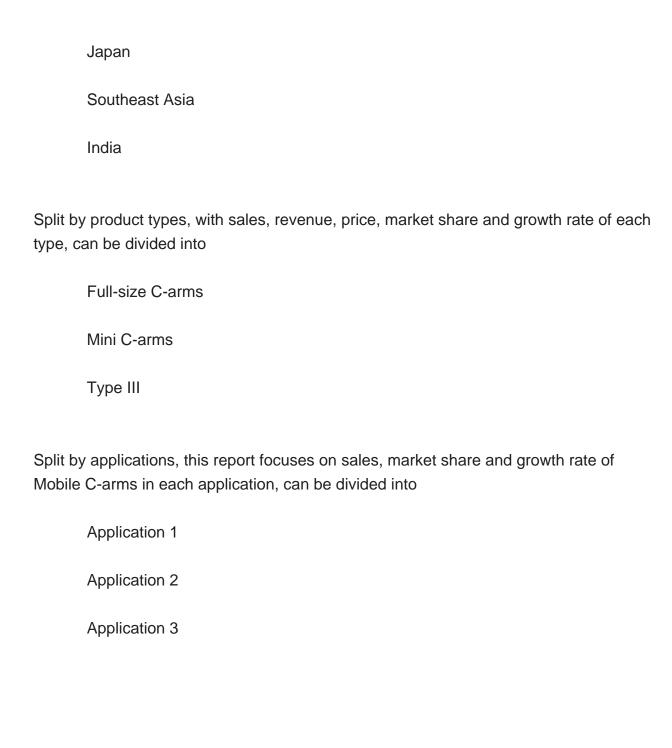
This report studies sales (consumption) of Mobile C-arms in Global market, especially in North America, Europe, China, Japan, Southeast Asia and India, focuses on top players in these regions/countries, with sales, price, revenue and market share for each player in these regions, covering













Contents

Global Mobile C-arms Sales Market Report 2021

1 MOBILE C-ARMS OVERVIEW

- 1.1 Product Overview and Scope of Mobile C-arms
- 1.2 Classification of Mobile C-arms
 - 1.2.1 Full-size C-arms
 - 1.2.2 Mini C-arms
 - 1.2.3 Type III
- 1.3 Applications of Mobile C-arms
 - 1.3.1 Application
 - 1.3.2 Application
 - 1.3.3 Application
- 1.4 Mobile C-arms Market by Regions
 - 1.4.1 North America Status and Prospect (2011-2021)
 - 1.4.2 China Status and Prospect (2011-2021)
 - 1.4.3 Europe Status and Prospect (2011-2021)
 - 1.4.4 Japan Status and Prospect (2011-2021)
 - 1.4.5 Southeast Asia Status and Prospect (2011-2021)
 - 1.4.6 India Status and Prospect (2011-2021)
- 1.5 Global Market Size (Value and Volume) of Mobile C-arms (2011-2021)
 - 1.5.1 Global Mobile C-arms Sales, Revenue and Price (2011-2021)
 - 1.5.2 Global Mobile C-arms Sales and Growth Rate (2011-2021)
 - 1.5.3 Global Mobile C-arms Revenue and Growth Rate (2011-2021)

2 GLOBAL MOBILE C-ARMS COMPETITION BY MANUFACTURERS, TYPE AND APPLICATION

- 2.1 Global Mobile C-arms Market Competition by Manufacturers
- 2.1.1 Global Mobile C-arms Sales and Market Share of Key Manufacturers (2015 and 2016)
- 2.1.2 Global Mobile C-arms Revenue and Share by Manufacturers (2015 and 2016)
- 2.2 Global Mobile C-arms (Volume and Value) by Type
 - 2.2.1 Global Mobile C-arms Sales and Market Share by Type (2011-2021)
 - 2.2.2 Global Mobile C-arms Revenue and Market Share by Type (2011-2021)
- 2.3 Global Mobile C-arms (Volume and Value) by Regions
 - 2.3.1 Global Mobile C-arms Sales and Market Share by Regions (2011-2021)



- 2.3.2 Global Mobile C-arms Revenue and Market Share by Regions (2011-2021)
- 2.4 Global Mobile C-arms (Volume) by Application

3 NORTH AMERICA MOBILE C-ARMS (VOLUME, VALUE AND SALES PRICE

- 3.1 North America Mobile C-arms Sales and Value (2011-2021)
 - 3.1.1 North America Mobile C-arms Sales and Growth Rate (2011-2021)
- 3.1.2 North America Mobile C-arms Revenue and Growth Rate (2011-2021)
- 3.1.3 North America Mobile C-arms Sales Price Trend (2011-2021)
- 3.2 North America Mobile C-arms Sales and Market Share by Manufacturers
- 3.3 North America Mobile C-arms Sales and Market Share by Type
- 3.4 North America Mobile C-arms Sales and Market Share by Applications

4 CHINA MOBILE C-ARMS (VOLUME, VALUE AND SALES PRICE

- 4.1 China Mobile C-arms Sales and Value (2011-2021)
 - 4.1.1 China Mobile C-arms Sales and Growth Rate (2011-2021)
 - 4.1.2 China Mobile C-arms Revenue and Growth Rate (2011-2021)
 - 4.1.3 China Mobile C-arms Sales Price Trend (2011-2021)
- 4.2 China Mobile C-arms Sales and Market Share by Manufacturers
- 4.3 China Mobile C-arms Sales and Market Share by Type
- 4.4 China Mobile C-arms Sales and Market Share by Applications

5 EUROPE MOBILE C-ARMS (VOLUME, VALUE AND SALES PRICE

- 5.1 Europe Mobile C-arms Sales and Value (2011-2021)
 - 5.1.1 Europe Mobile C-arms Sales and Growth Rate (2011-2021)
 - 5.1.2 Europe Mobile C-arms Revenue and Growth Rate (2011-2021)
 - 5.1.3 Europe Mobile C-arms Sales Price Trend (2011-2021)
- 5.2 Europe Mobile C-arms Sales and Market Share by Manufacturers
- 5.3 Europe Mobile C-arms Sales and Market Share by Type
- 5.4 Europe Mobile C-arms Sales and Market Share by Applications

6 JAPAN MOBILE C-ARMS (VOLUME, VALUE AND SALES PRICE

- 6.1 Japan Mobile C-arms Sales and Value (2011-2021)
 - 6.1.1 Japan Mobile C-arms Sales and Growth Rate (2011-2021)
 - 6.1.2 Japan Mobile C-arms Revenue and Growth Rate (2011-2021)
 - 6.1.3 Japan Mobile C-arms Sales Price Trend (2011-2021)



- 6.2 Japan Mobile C-arms Sales and Market Share by Manufacturers
- 6.3 Japan Mobile C-arms Sales and Market Share by Type
- 6.4 Japan Mobile C-arms Sales and Market Share by Applications

7 SOUTHEAST ASIA MOBILE C-ARMS (VOLUME, VALUE AND SALES PRICE

- 7.1 Southeast Asia Mobile C-arms Sales and Value (2011-2021)
 - 7.1.1 Southeast Asia Mobile C-arms Sales and Growth Rate (2011-2021)
 - 7.1.2 Southeast Asia Mobile C-arms Revenue and Growth Rate (2011-2021)
 - 7.1.3 Southeast Asia Mobile C-arms Sales Price Trend (2011-2021)
- 7.2 Southeast Asia Mobile C-arms Sales and Market Share by Manufacturers
- 7.3 Southeast Asia Mobile C-arms Sales and Market Share by Type
- 7.4 Southeast Asia Mobile C-arms Sales and Market Share by Applications

8 INDIA MOBILE C-ARMS (VOLUME, VALUE AND SALES PRICE

- 8.1 India Mobile C-arms Sales and Value (2011-2021)
 - 8.1.1 India Mobile C-arms Sales and Growth Rate (2011-2021)
 - 8.1.2 India Mobile C-arms Revenue and Growth Rate (2011-2021)
 - 8.1.3 India Mobile C-arms Sales Price Trend (2011-2021)
- 8.2 India Mobile C-arms Sales and Market Share by Manufacturers
- 8.3 India Mobile C-arms Sales and Market Share by Type
- 8.4 India Mobile C-arms Sales and Market Share by Applications

9 GLOBAL MOBILE C-ARMS MANUFACTURERS ANALYSIS

- 9.1 Aton
 - 9.1.1 Company Basic Information, Manufacturing Base and Competitors
 - 9.1.2 Mobile C-arms Product Type and Technology
 - 9.1.2.1 Full-size C-arms
 - 9.1.2.2 Mini C-arms
 - 9.1.3 Mobile C-arms Sales, Revenue, Price of Company One (2015 and 2016)
- 9.2 GE Healthcare
 - 9.2.1 Company Basic Information, Manufacturing Base and Competitors
 - 9.2.2 Mobile C-arms Product Type and Technology
 - 9.2.2.1 Full-size C-arms
 - 9.2.2.2 Mini C-arms
 - 9.2.3 Mobile C-arms Sales, Revenue, Price of Company One (2015 and 2016)
- 9.3 Philips Healthcare



- 9.3.1 Company Basic Information, Manufacturing Base and Competitors
- 9.3.2 Mobile C-arms Product Type and Technology
 - 9.3.2.1 Full-size C-arms
 - 9.3.2.2 Mini C-arms
- 9.3.3 Mobile C-arms Sales, Revenue, Price of Company One (2015 and 2016)
- 9.4 Shimadzu
 - 9.4.1 Company Basic Information, Manufacturing Base and Competitors
 - 9.4.2 Mobile C-arms Product Type and Technology
 - 9.4.2.1 Full-size C-arms
 - 9.4.2.2 Mini C-arms
 - 9.4.3 Mobile C-arms Sales, Revenue, Price of Company One (2015 and 2016)
- 9.5 Siemens Healthcare
 - 9.5.1 Company Basic Information, Manufacturing Base and Competitors
 - 9.5.2 Mobile C-arms Product Type and Technology
 - 9.5.2.1 Full-size C-arms
 - 9.5.2.2 Mini C-arms
 - 9.5.3 Mobile C-arms Sales, Revenue, Price of Company One (2015 and 2016)
- 9.6 Agfa Healthcare
 - 9.6.1 Company Basic Information, Manufacturing Base and Competitors
 - 9.6.2 Mobile C-arms Product Type and Technology
 - 9.6.2.1 Full-size C-arms
 - 9.6.2.2 Mini C-arms
 - 9.6.3 Mobile C-arms Sales, Revenue, Price of Company One (2015 and 2016)
- 9.7 Allengers Medical Systems
 - 9.7.1 Company Basic Information, Manufacturing Base and Competitors
 - 9.7.2 Mobile C-arms Product Type and Technology
 - 9.7.2.1 Type I
 - 9.7.2.2 Type II
 - 9.7.3 Mobile C-arms Sales, Revenue, Price of Company One (2015 and 2017)
- 9.8 BMI Biomedical International
 - 9.8.1 Company Basic Information, Manufacturing Base and Competitors
 - 9.8.2 Mobile C-arms Product Type and Technology
 - 9.8.2.1 Type I
 - 9.8.2.2 Type II
 - 9.8.3 Mobile C-arms Sales, Revenue, Price of Company One (2015 and 2018)
- 9.9 Canon
 - 9.9.1 Company Basic Information, Manufacturing Base and Competitors
 - 9.9.2 Mobile C-arms Product Type and Technology
 - 9.9.2.1 Type I



- 9.9.2.2 Type II
- 9.9.3 Mobile C-arms Sales, Revenue, Price of Company One (2015 and 2019)
- 9.10 DMS Group
 - 9.10.1 Company Basic Information, Manufacturing Base and Competitors
 - 9.10.2 Mobile C-arms Product Type and Technology
 - 9.10.2.1 Type I
 - 9.10.2.2 Type II
 - 9.10.3 Mobile C-arms Sales, Revenue, Price of Company One (2015 and 2021)
- 9.11 Ecoray
- 9.12 EMD Medical Technology
- 9.13 Eurocolumbus
- 9.14 General Medical Merate
- 9.15 Hologic
- 9.16 Intermedical
- 9.17 ITALRAY
- 9.18 LEPU MEDICAL
- 9.19 Medonica
- 9.20 Perlong Medical
- 9.21 SIMAD
- 9.22 TECHNIX
- 9.23 Toshiba Medical Systems
- 9.24 Varian Medical Systems
- 9.25 Villa Sistemi Medicali
- 9.26 XinGaoYi

10 MOBILE C-ARMS TECHNOLOGY AND DEVELOPMENT TREND

- 10.1 Mobile C-arms Technology Analysis
- 10.2 Mobile C-arms Technology Development Trend

11 RESEARCH FINDINGS AND CONCLUSION



List Of Tables

LIST OF TABLES AND FIGURES

Figure Picture of Mobile C-arms

Table Classification of Mobile C-arms

Figure Global Sales Market Share of Mobile C-arms by Type in 2015

Figure Full-size C-arms Picture

Figure Mini C-arms Picture

Table Applications of Mobile C-arms

Figure Global Sales Market Share of Mobile C-arms by Applications in 2015

Figure North America Mobile C-arms Revenue and Growth Rate (2011-2021)

Figure China Mobile C-arms Revenue and Growth Rate (2011-2021)

Figure Europe Mobile C-arms Revenue and Growth Rate (2011-2021)

Figure Japan Mobile C-arms Revenue and Growth Rate (2011-2021)

Figure Southeast Asia Mobile C-arms Revenue and Growth Rate (2011-2021)

Figure India Mobile C-arms Revenue and Growth Rate (2011-2021)

Table Global Mobile C-arms Sales, Revenue and Price (2011-2021)

Figure Global Mobile C-arms Sales and Growth Rate (2011-2021)

Figure Global Mobile C-arms Revenue and Growth Rate (2011-2021)

Table Global Mobile C-arms Sales of Key Manufacturers (2015 and 2016)

Table Global Mobile C-arms Sales Share by Manufacturers (2015 and 2016)

Figure 2015 Mobile C-arms Sales Share by Manufacturers

Figure 2016 Mobile C-arms Sales Share by Manufacturers

Table Global Mobile C-arms Revenue by Manufacturers (2015 and 2016)

Table Global Mobile C-arms Revenue Share by Manufacturers (2015 and 2016)

Table 2015 Global Mobile C-arms Revenue Share by Manufacturers

Table 2016 Global Mobile C-arms Revenue Share by Manufacturers

Table Global Mobile C-arms Sales and Market Share by Type (2011-2021)

Table Global Mobile C-arms Sales Share by Type (2011-2021)

Figure Sales Market Share of Mobile C-arms by Type (2011-2021)

Figure Global Mobile C-arms Sales Growth Rate by Type (2011-2021)

Table Global Mobile C-arms Revenue and Market Share by Type (2011-2021)

Table Global Mobile C-arms Revenue Share by Type (2011-2021)

Figure Revenue Market Share of Mobile C-arms by Type (2011-2021)

Figure Global Mobile C-arms Revenue Growth Rate by Type (2011-2021)

Table Global Mobile C-arms Sales and Market Share by Regions (2011-2021)

Table Global Mobile C-arms Sales Share by Regions (2011-2021)

Figure Sales Market Share of Mobile C-arms by Regions (2011-2021)



Figure Global Mobile C-arms Sales Growth Rate by Regions (2011-2021)

Table Global Mobile C-arms Revenue and Market Share by Regions (2011-2021)

Table Global Mobile C-arms Revenue Share by Regions (2011-2021)

Figure Revenue Market Share of Mobile C-arms by Regions (2011-2021)

Figure Global Mobile C-arms Revenue Growth Rate by Regions (2011-2021)

Table Global Mobile C-arms Sales and Market Share by Application (2011-2021)

Table Global Mobile C-arms Sales Share by Application (2011-2021)

Figure Sales Market Share of Mobile C-arms by Application (2011-2021)

Figure Global Mobile C-arms Sales Growth Rate by Application (2011-2021)

Figure North America Mobile C-arms Sales and Growth Rate (2011-2021)

Figure North America Mobile C-arms Revenue and Growth Rate (2011-2021)

Figure North America Mobile C-arms Sales Price Trend (2011-2021)

Table North America Mobile C-arms Sales by Manufacturers (2015 and 2016)

Table North America Mobile C-arms Market Share by Manufacturers (2015 and 2016)

Table North America Mobile C-arms Sales by Type (2015 and 2016)

Table North America Mobile C-arms Market Share by Type (2015 and 2016)

Table North America Mobile C-arms Sales by Applications (2015 and 2016)

Table North America Mobile C-arms Market Share by Applications (2015 and 2016)

Figure Europe Mobile C-arms Sales and Growth Rate (2011-2021)

Figure Europe Mobile C-arms Revenue and Growth Rate (2011-2021)

Figure Europe Mobile C-arms Sales Price Trend (2011-2021)

Table Europe Mobile C-arms Sales by Manufacturers (2015 and 2016)

Table Europe Mobile C-arms Market Share by Manufacturers (2015 and 2016)

Table Europe Mobile C-arms Sales by Type (2015 and 2016)

Table Europe Mobile C-arms Market Share by Type (2015 and 2016)

Table Europe Mobile C-arms Sales by Applications (2015 and 2016)

Table Europe Mobile C-arms Market Share by Applications (2015 and 2016)

Figure China Mobile C-arms Sales and Growth Rate (2011-2021)

Figure China Mobile C-arms Revenue and Growth Rate (2011-2021)

Figure China Mobile C-arms Sales Price Trend (2011-2021)

Table China Mobile C-arms Sales by Manufacturers (2015 and 2016)

Table China Mobile C-arms Market Share by Manufacturers (2015 and 2016)

Table China Mobile C-arms Sales by Type (2015 and 2016)

Table China Mobile C-arms Market Share by Type (2015 and 2016)

Table China Mobile C-arms Sales by Applications (2015 and 2016)

Table China Mobile C-arms Market Share by Applications (2015 and 2016)

Figure Japan Mobile C-arms Sales and Growth Rate (2011-2021)

Figure Japan Mobile C-arms Revenue and Growth Rate (2011-2021)

Figure Japan Mobile C-arms Sales Price Trend (2011-2021)



Table Japan Mobile C-arms Sales by Manufacturers (2015 and 2016)

Table Japan Mobile C-arms Market Share by Manufacturers (2015 and 2016)

Table Japan Mobile C-arms Sales by Type (2015 and 2016)

Table Japan Mobile C-arms Market Share by Type (2015 and 2016)

Table Japan Mobile C-arms Sales by Applications (2015 and 2016)

Table Japan Mobile C-arms Market Share by Applications (2015 and 2016)

Figure India Mobile C-arms Sales and Growth Rate (2011-2021)

Figure India Mobile C-arms Revenue and Growth Rate (2011-2021)

Figure India Mobile C-arms Sales Price Trend (2011-2021)

Table India Mobile C-arms Sales by Manufacturers (2015 and 2016)

Table India Mobile C-arms Market Share by Manufacturers (2015 and 2016)

Table India Mobile C-arms Sales by Type (2015 and 2016)

Table India Mobile C-arms Market Share by Type (2015 and 2016)

Table India Mobile C-arms Sales by Applications (2015 and 2016)

Table India Mobile C-arms Market Share by Applications (2015 and 2016)

Figure Southeast Asia Mobile C-arms Sales and Growth Rate (2011-2021)

Figure Southeast Asia Mobile C-arms Revenue and Growth Rate (2011-2021)

Figure Southeast Asia Mobile C-arms Sales Price Trend (2011-2021)

Table Southeast Asia Mobile C-arms Sales by Manufacturers (2015 and 2016)

Table Southeast Asia Mobile C-arms Market Share by Manufacturers (2015 and 2016)

Table Southeast Asia Mobile C-arms Sales by Type (2015 and 2016)

Table Southeast Asia Mobile C-arms Market Share by Type (2015 and 2016)

Table Southeast Asia Mobile C-arms Sales by Applications (2015 and 2016)

Table Southeast Asia Mobile C-arms Market Share by Applications (2015 and 2016)

Table Aton Basic Information List

Table Mobile C-arms Sales, Revenue, Price of Aton (2015 and 2016)

Table GE Healthcare Basic Information List

Table Mobile C-arms Sales, Revenue, Price of GE Healthcare (2015 and 2016)

Table Philips Healthcare Basic Information List

Table Mobile C-arms Sales, Revenue, Price of Philips Healthcare (2015 and 2016)

Table Shimadzu Basic Information List

Table Mobile C-arms Sales, Revenue, Price of Shimadzu (2015 and 2016)

Table Siemens Healthcare Basic Information List

Table Mobile C-arms Sales, Revenue, Price of Siemens Healthcare (2015 and 2016)

Table Agfa Healthcare Basic Information List

Table Mobile C-arms Sales, Revenue, Price of Agfa Healthcare (2015 and 2016)

Table Allengers Medical Systems Basic Information List

Table Mobile C-arms Sales, Revenue, Price of Allengers Medical Systems (2015 and 2016)



Table BMI Biomedical International Basic Information List

Table Mobile C-arms Sales, Revenue, Price of BMI Biomedical International (2015 and 2016)

Table Canon Basic Information List

Table Mobile C-arms Sales, Revenue, Price of Canon (2015 and 2016)

Table DMS Group Basic Information List

Table Mobile C-arms Sales, Revenue, Price of DMS Group (2015 and 2016)

Table Ecoray Basic Information List

Table Mobile C-arms Sales, Revenue, Price of Ecoray (2015 and 2016)

Table EMD Medical Technology Basic Information List

Table Mobile C-arms Sales, Revenue, Price of EMD Medical Technology (2015 and 2016)

Table Eurocolumbus Basic Information List

Table Mobile C-arms Sales, Revenue, Price of Eurocolumbus (2015 and 2016)

Table General Medical Merate Basic Information List

Table Mobile C-arms Sales, Revenue, Price of General Medical Merate (2015 and 2016)

Table Hologic Basic Information List

Table Mobile C-arms Sales, Revenue, Price of Hologic (2015 and 2016)

Table Intermedical Basic Information List

Table Mobile C-arms Sales, Revenue, Price of Intermedical (2015 and 2016)

Table ITALRAY Basic Information List

Table Mobile C-arms Sales, Revenue, Price of ITALRAY (2015 and 2016)

Table LEPU MEDICAL Basic Information List

Table Mobile C-arms Sales, Revenue, Price of LEPU MEDICAL (2015 and 2016)

Table Medonica Basic Information List

Table Mobile C-arms Sales, Revenue, Price of Medonica (2015 and 2016)

Table Perlong Medical Basic Information List

Table Mobile C-arms Sales, Revenue, Price of Perlong Medical (2015 and 2016)

Table SIMAD Basic Information List

Table Mobile C-arms Sales, Revenue, Price of SIMAD (2015 and 2016)

Table TECHNIX Basic Information List

Table Mobile C-arms Sales, Revenue, Price of TECHNIX (2015 and 2016)

Table Toshiba Medical Systems Basic Information List

Table Mobile C-arms Sales, Revenue, Price of Toshiba Medical Systems (2015 and 2016)

Table Varian Medical Systems Basic Information List

Table Mobile C-arms Sales, Revenue, Price of Varian Medical Systems (2015 and 2016)



Table Villa Sistemi Medicali Basic Information List
Table Mobile C-arms Sales, Revenue, Price of Villa Sistemi Medicali (2015 and 2016)
Table XinGaoYi Basic Information List
Table Mobile C-arms Sales, Revenue, Price of XinGaoYi (2015 and 2016)



I would like to order

Product name: Global Mobile C-arms Sales Market Report 2021

Product link: https://marketpublishers.com/r/G5CB5CA6CFBEN.html

Price: US\$ 4,000.00 (Single User License / Electronic Delivery)

If you want to order Corporate License or Hard Copy, please, contact our Customer

Service:

info@marketpublishers.com

Payment

To pay by Credit Card (Visa, MasterCard, American Express, PayPal), please, click button on product page https://marketpublishers.com/r/G5CB5CA6CFBEN.html

To pay by Wire Transfer, please, fill in your contact details in the form below:

First name:	
Last name:	
Email:	
Company:	
Address:	
City:	
Zip code:	
Country:	
Tel:	
Fax:	
Your message:	
	**All fields are required
	Custumer signature

Please, note that by ordering from marketpublishers.com you are agreeing to our Terms & Conditions at https://marketpublishers.com/docs/terms.html

To place an order via fax simply print this form, fill in the information below and fax the completed form to +44 20 7900 3970