

# Global Methyl Ethyl Ketone (MEK) Market Professional Survey Report 2018

https://marketpublishers.com/r/G31AFC62E96EN.html

Date: July 2018

Pages: 118

Price: US\$ 3,500.00 (Single User License)

ID: G31AFC62E96EN

#### **Abstracts**

This report studies the global Methyl Ethyl Ketone (MEK) market status and forecast, categorizes the global Methyl Ethyl Ketone (MEK) market size (value & volume) by manufacturers, type, application, and region. This report focuses on the top manufacturers in North America, Europe, Japan, China, India, Southeast Asia and other regions (Central & South America, and Middle East & Africa).

Methyl Ethyl Ketone (MEK), also called 2-Butanone, is a colorless fairly volatile liquid with a pleasant pungent odor, C4H8O. The primary use of methyl ethyl ketone (MEK) is as a solvent in processes involving gums, resins, cellulose acetate, and cellulose nitrate. Methyl Ethyl Ketone (MEK) is also used in the synthetic rubber industry, in the production of paraffin wax, and in household products such as lacquer and varnishes, paint remover, and glues.

The increasing demand from the paints and coatings for methyl ethyl ketone as a solvent is expected to drive the growth of the market during the forecast period. The ability of MEK to enhance the penetration of drugs and break down the structure of quaternary proteins is providing new opportunities to the market players to expand the presence in the pharmaceutical industry.

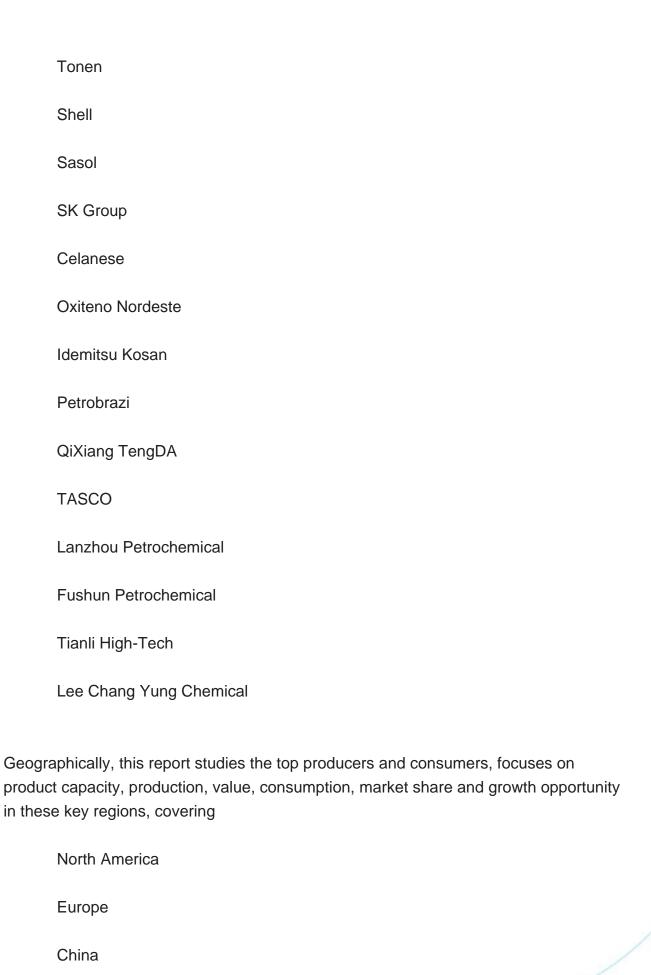
The global Methyl Ethyl Ketone (MEK) market is valued at xx million US\$ in 2017 and will reach xx million US\$ by the end of 2025, growing at a CAGR of 5.2% during 2018-2025.

The major manufacturers covered in this report

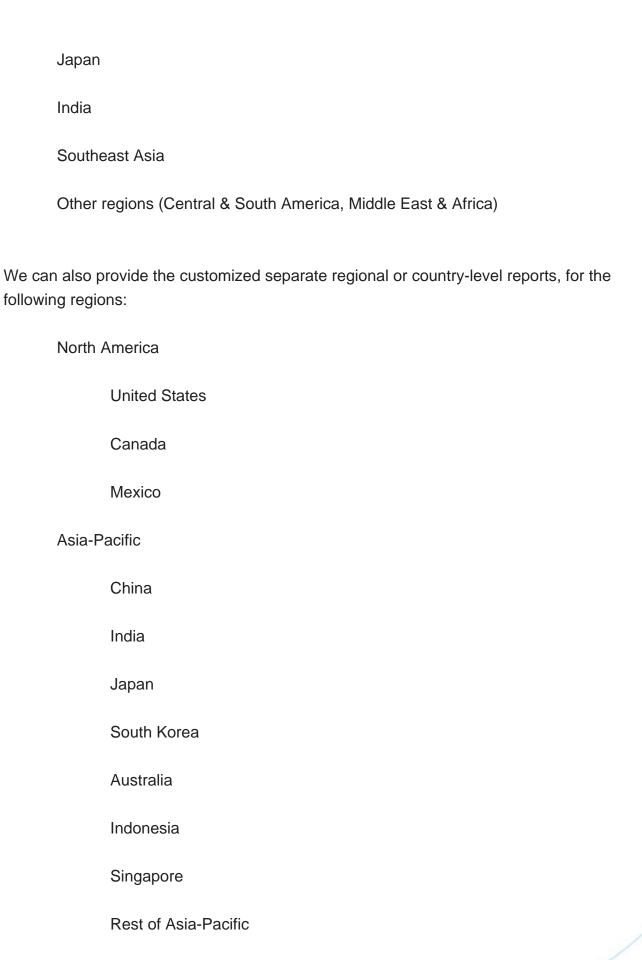
ExxonMobil

Maruzen Petrochemical

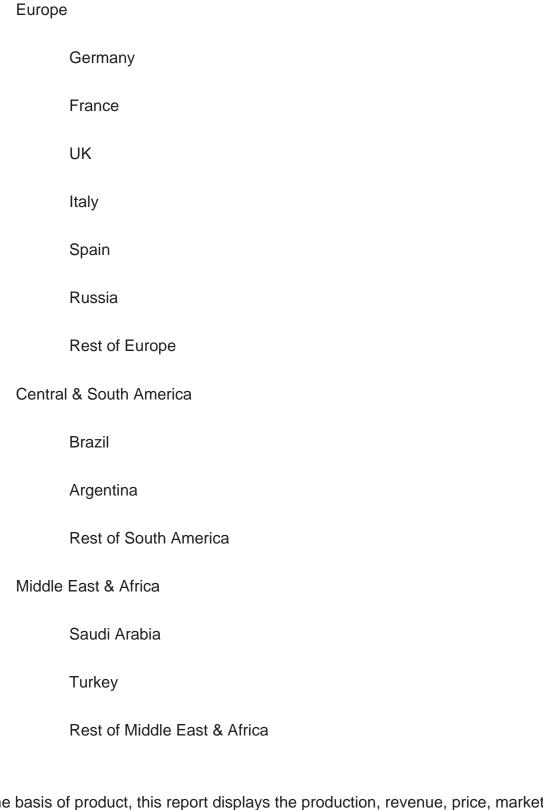












On the basis of product, this report displays the production, revenue, price, market share and growth rate of each type, primarily split into

General Grade

Ammonia Ester Grade



	Top Grade	
	Others	
Ву Арр	olication, the market can be split into	
	Coatings	
	Adhesives	
	Inks	
	Chemical Intermediates	
	Lubricants	
	Others	
The study objectives of this report are:		
	To analyze and study the global Methyl Ethyl Ketone (MEK) capacity, production, value, consumption, status (2013-2017) and forecast (2018-2025);	
	Focuses on the key Methyl Ethyl Ketone (MEK) manufacturers, to study the capacity, production, value, market share and development plans in future.	
	Focuses on the global key manufacturers, to define, describe and analyze the	

To define, describe and forecast the market by type, application and region.

To analyze the global and key regions market potential and advantage, opportunity and challenge, restraints and risks.

To identify significant trends and factors driving or inhibiting the market growth.

market competition landscape, SWOT analysis.



To analyze the opportunities in the market for stakeholders by identifying the high growth segments.

To strategically analyze each submarket with respect to individual growth trend and their contribution to the market.

To analyze competitive developments such as expansions, agreements, new product launches, and acquisitions in the market.

To strategically profile the key players and comprehensively analyze their growth strategies.

In this study, the years considered to estimate the market size of Methyl Ethyl Ketone (MEK) are as follows:

History Year: 2013-2017

Base Year: 2017

Estimated Year: 2018

Forecast Year 2018 to 2025

For the data information by region, company, type and application, 2017 is considered as the base year. Whenever data information was unavailable for the base year, the prior year has been considered.

Key Stakeholders
Methyl Ethyl Ketone (MEK) Manufacturers
Methyl Ethyl Ketone (MEK) Distributors/Traders/Wholesalers
Methyl Ethyl Ketone (MEK) Subcomponent Manufacturers
Industry Association
Downstream Vendors

**Available Customizations** 

With the given market data, QYResearch offers customizations according to the



company's specific needs. The following customization options are available for the report:

Regional and country-level analysis of the Methyl Ethyl Ketone (MEK) market, by end-use.

Detailed analysis and profiles of additional market players.



#### **Contents**

Global Methyl Ethyl Ketone (MEK) Market Professional Survey Report 2018

#### 1 INDUSTRY OVERVIEW OF METHYL ETHYL KETONE (MEK)

- 1.1 Definition and Specifications of Methyl Ethyl Ketone (MEK)
  - 1.1.1 Definition of Methyl Ethyl Ketone (MEK)
- 1.1.2 Specifications of Methyl Ethyl Ketone (MEK)
- 1.2 Classification of Methyl Ethyl Ketone (MEK)
  - 1.2.1 General Grade
  - 1.2.2 Ammonia Ester Grade
  - 1.2.3 Top Grade
  - 1.2.4 Others
- 1.3 Applications of Methyl Ethyl Ketone (MEK)
  - 1.3.1 Coatings
  - 1.3.2 Adhesives
  - 1.3.3 Inks
  - 1.3.4 Chemical Intermediates
  - 1.3.5 Lubricants
  - 1.3.6 Others
- 1.4 Market Segment by Regions
  - 1.4.1 North America
  - 1.4.2 Europe
  - 1.4.3 China
- 1.4.4 Japan
- 1.4.5 Southeast Asia
- 1.4.6 India

# 2 MANUFACTURING COST STRUCTURE ANALYSIS OF METHYL ETHYL KETONE (MEK)

- 2.1 Raw Material and Suppliers
- 2.2 Manufacturing Cost Structure Analysis of Methyl Ethyl Ketone (MEK)
- 2.3 Manufacturing Process Analysis of Methyl Ethyl Ketone (MEK)
- 2.4 Industry Chain Structure of Methyl Ethyl Ketone (MEK)

# 3 TECHNICAL DATA AND MANUFACTURING PLANTS ANALYSIS OF METHYL ETHYL KETONE (MEK)



- 3.1 Capacity and Commercial Production Date of Global Methyl Ethyl Ketone (MEK) Major Manufacturers in 2017
- 3.2 Manufacturing Plants Distribution of Global Methyl Ethyl Ketone (MEK) Major Manufacturers in 2017
- 3.3 R&D Status and Technology Source of Global Methyl Ethyl Ketone (MEK) Major Manufacturers in 2017
- 3.4 Raw Materials Sources Analysis of Global Methyl Ethyl Ketone (MEK) Major Manufacturers in 2017

#### 4 GLOBAL METHYL ETHYL KETONE (MEK) OVERALL MARKET OVERVIEW

- 4.1 2013-2018E Overall Market Analysis
- 4.2 Capacity Analysis
- 4.2.1 2013-2018E Global Methyl Ethyl Ketone (MEK) Capacity and Growth Rate Analysis
- 4.2.2 2017 Methyl Ethyl Ketone (MEK) Capacity Analysis (Company Segment)
- 4.3 Sales Analysis
  - 4.3.1 2013-2018E Global Methyl Ethyl Ketone (MEK) Sales and Growth Rate Analysis
  - 4.3.2 2017 Methyl Ethyl Ketone (MEK) Sales Analysis (Company Segment)
- 4.4 Sales Price Analysis
  - 4.4.1 2013-2018E Global Methyl Ethyl Ketone (MEK) Sales Price
  - 4.4.2 2017 Methyl Ethyl Ketone (MEK) Sales Price Analysis (Company Segment)

#### 5 METHYL ETHYL KETONE (MEK) REGIONAL MARKET ANALYSIS

- 5.1 North America Methyl Ethyl Ketone (MEK) Market Analysis
  - 5.1.1 North America Methyl Ethyl Ketone (MEK) Market Overview
- 5.1.2 North America 2013-2018E Methyl Ethyl Ketone (MEK) Local Supply, Import, Export, Local Consumption Analysis
- 5.1.3 North America 2013-2018E Methyl Ethyl Ketone (MEK) Sales Price Analysis
- 5.1.4 North America 2017 Methyl Ethyl Ketone (MEK) Market Share Analysis
- 5.2 Europe Methyl Ethyl Ketone (MEK) Market Analysis
  - 5.2.1 Europe Methyl Ethyl Ketone (MEK) Market Overview
- 5.2.2 Europe 2013-2018E Methyl Ethyl Ketone (MEK) Local Supply, Import, Export, Local Consumption Analysis
  - 5.2.3 Europe 2013-2018E Methyl Ethyl Ketone (MEK) Sales Price Analysis
- 5.2.4 Europe 2017 Methyl Ethyl Ketone (MEK) Market Share Analysis
- 5.3 China Methyl Ethyl Ketone (MEK) Market Analysis



- 5.3.1 China Methyl Ethyl Ketone (MEK) Market Overview
- 5.3.2 China 2013-2018E Methyl Ethyl Ketone (MEK) Local Supply, Import, Export, Local Consumption Analysis
  - 5.3.3 China 2013-2018E Methyl Ethyl Ketone (MEK) Sales Price Analysis
  - 5.3.4 China 2017 Methyl Ethyl Ketone (MEK) Market Share Analysis
- 5.4 Japan Methyl Ethyl Ketone (MEK) Market Analysis
  - 5.4.1 Japan Methyl Ethyl Ketone (MEK) Market Overview
- 5.4.2 Japan 2013-2018E Methyl Ethyl Ketone (MEK) Local Supply, Import, Export, Local Consumption Analysis
- 5.4.3 Japan 2013-2018E Methyl Ethyl Ketone (MEK) Sales Price Analysis
- 5.4.4 Japan 2017 Methyl Ethyl Ketone (MEK) Market Share Analysis
- 5.5 Southeast Asia Methyl Ethyl Ketone (MEK) Market Analysis
  - 5.5.1 Southeast Asia Methyl Ethyl Ketone (MEK) Market Overview
- 5.5.2 Southeast Asia 2013-2018E Methyl Ethyl Ketone (MEK) Local Supply, Import, Export, Local Consumption Analysis
- 5.5.3 Southeast Asia 2013-2018E Methyl Ethyl Ketone (MEK) Sales Price Analysis
- 5.5.4 Southeast Asia 2017 Methyl Ethyl Ketone (MEK) Market Share Analysis
- 5.6 India Methyl Ethyl Ketone (MEK) Market Analysis
  - 5.6.1 India Methyl Ethyl Ketone (MEK) Market Overview
- 5.6.2 India 2013-2018E Methyl Ethyl Ketone (MEK) Local Supply, Import, Export, Local Consumption Analysis
  - 5.6.3 India 2013-2018E Methyl Ethyl Ketone (MEK) Sales Price Analysis
  - 5.6.4 India 2017 Methyl Ethyl Ketone (MEK) Market Share Analysis

# 6 GLOBAL 2013-2018E METHYL ETHYL KETONE (MEK) SEGMENT MARKET ANALYSIS (BY TYPE)

- 6.1 Global 2013-2018E Methyl Ethyl Ketone (MEK) Sales by Type
- 6.2 Different Types of Methyl Ethyl Ketone (MEK) Product Interview Price Analysis
- 6.3 Different Types of Methyl Ethyl Ketone (MEK) Product Driving Factors Analysis
  - 6.3.1 General Grade Growth Driving Factor Analysis
  - 6.3.2 Ammonia Ester Grade Growth Driving Factor Analysis
  - 6.3.3 Top Grade Growth Driving Factor Analysis
  - 6.3.4 Others Growth Driving Factor Analysis

### 7 GLOBAL 2013-2018E METHYL ETHYL KETONE (MEK) SEGMENT MARKET ANALYSIS (BY APPLICATION)

7.1 Global 2013-2018E Methyl Ethyl Ketone (MEK) Consumption by Application



- 7.2 Different Application of Methyl Ethyl Ketone (MEK) Product Interview Price Analysis
- 7.3 Different Application of Methyl Ethyl Ketone (MEK) Product Driving Factors Analysis
  - 7.3.1 Coatings of Methyl Ethyl Ketone (MEK) Growth Driving Factor Analysis
- 7.3.2 Adhesives of Methyl Ethyl Ketone (MEK) Growth Driving Factor Analysis
- 7.3.3 Inks of Methyl Ethyl Ketone (MEK) Growth Driving Factor Analysis
- 7.3.4 Chemical Intermediates of Methyl Ethyl Ketone (MEK) Growth Driving Factor Analysis
  - 7.3.5 Lubricants of Methyl Ethyl Ketone (MEK) Growth Driving Factor Analysis
  - 7.3.6 Others of Methyl Ethyl Ketone (MEK) Growth Driving Factor Analysis

#### 8 MAJOR MANUFACTURERS ANALYSIS OF METHYL ETHYL KETONE (MEK)

- 8.1 ExxonMobil
  - 8.1.1 Company Profile
  - 8.1.2 Product Picture and Specifications
    - 8.1.2.1 Product A
    - 8.1.2.2 Product B
- 8.1.3 ExxonMobil 2017 Methyl Ethyl Ketone (MEK) Sales, Ex-factory Price, Revenue, Gross Margin Analysis
- 8.1.4 ExxonMobil 2017 Methyl Ethyl Ketone (MEK) Business Region Distribution Analysis
- 8.2 Maruzen Petrochemical
  - 8.2.1 Company Profile
  - 8.2.2 Product Picture and Specifications
    - 8.2.2.1 Product A
    - 8.2.2.2 Product B
- 8.2.3 Maruzen Petrochemical 2017 Methyl Ethyl Ketone (MEK) Sales, Ex-factory Price, Revenue, Gross Margin Analysis
- 8.2.4 Maruzen Petrochemical 2017 Methyl Ethyl Ketone (MEK) Business Region Distribution Analysis
- 8.3 Tonen
  - 8.3.1 Company Profile
  - 8.3.2 Product Picture and Specifications
    - 8.3.2.1 Product A
    - 8.3.2.2 Product B
- 8.3.3 Tonen 2017 Methyl Ethyl Ketone (MEK) Sales, Ex-factory Price, Revenue, Gross Margin Analysis
- 8.3.4 Tonen 2017 Methyl Ethyl Ketone (MEK) Business Region Distribution Analysis 8.4 Shell



- 8.4.1 Company Profile
- 8.4.2 Product Picture and Specifications
  - 8.4.2.1 Product A
  - 8.4.2.2 Product B
- 8.4.3 Shell 2017 Methyl Ethyl Ketone (MEK) Sales, Ex-factory Price, Revenue, Gross Margin Analysis
- 8.4.4 Shell 2017 Methyl Ethyl Ketone (MEK) Business Region Distribution Analysis 8.5 Sasol
  - 8.5.1 Company Profile
  - 8.5.2 Product Picture and Specifications
    - 8.5.2.1 Product A
    - 8.5.2.2 Product B
- 8.5.3 Sasol 2017 Methyl Ethyl Ketone (MEK) Sales, Ex-factory Price, Revenue, Gross Margin Analysis
- 8.5.4 Sasol 2017 Methyl Ethyl Ketone (MEK) Business Region Distribution Analysis 8.6 SK Group
  - 8.6.1 Company Profile
  - 8.6.2 Product Picture and Specifications
    - 8.6.2.1 Product A
    - 8.6.2.2 Product B
- 8.6.3 SK Group 2017 Methyl Ethyl Ketone (MEK) Sales, Ex-factory Price, Revenue, Gross Margin Analysis
- 8.6.4 SK Group 2017 Methyl Ethyl Ketone (MEK) Business Region Distribution Analysis
- 8.7 Celanese
  - 8.7.1 Company Profile
  - 8.7.2 Product Picture and Specifications
    - 8.7.2.1 Product A
    - 8.7.2.2 Product B
- 8.7.3 Celanese 2017 Methyl Ethyl Ketone (MEK) Sales, Ex-factory Price, Revenue, Gross Margin Analysis
- 8.7.4 Celanese 2017 Methyl Ethyl Ketone (MEK) Business Region Distribution Analysis
- 8.8 Oxiteno Nordeste
  - 8.8.1 Company Profile
  - 8.8.2 Product Picture and Specifications
    - 8.8.2.1 Product A
    - 8.8.2.2 Product B
  - 8.8.3 Oxiteno Nordeste 2017 Methyl Ethyl Ketone (MEK) Sales, Ex-factory Price,



#### Revenue, Gross Margin Analysis

- 8.8.4 Oxiteno Nordeste 2017 Methyl Ethyl Ketone (MEK) Business Region Distribution Analysis
- 8.9 Idemitsu Kosan
  - 8.9.1 Company Profile
  - 8.9.2 Product Picture and Specifications
    - 8.9.2.1 Product A
    - 8.9.2.2 Product B
- 8.9.3 Idemitsu Kosan 2017 Methyl Ethyl Ketone (MEK) Sales, Ex-factory Price, Revenue, Gross Margin Analysis
- 8.9.4 Idemitsu Kosan 2017 Methyl Ethyl Ketone (MEK) Business Region Distribution Analysis
- 8.10 Petrobrazi
  - 8.10.1 Company Profile
  - 8.10.2 Product Picture and Specifications
    - 8.10.2.1 Product A
    - 8.10.2.2 Product B
- 8.10.3 Petrobrazi 2017 Methyl Ethyl Ketone (MEK) Sales, Ex-factory Price, Revenue, Gross Margin Analysis
- 8.10.4 Petrobrazi 2017 Methyl Ethyl Ketone (MEK) Business Region Distribution Analysis
- 8.11 QiXiang TengDA
- **8.12 TASCO**
- 8.13 Lanzhou Petrochemical
- 8.14 Fushun Petrochemical
- 8.15 Tianli High-Tech
- 8.16 Lee Chang Yung Chemical

### 9 DEVELOPMENT TREND OF ANALYSIS OF METHYL ETHYL KETONE (MEK) MARKET

- 9.1 Global Methyl Ethyl Ketone (MEK) Market Trend Analysis
- 9.1.1 Global 2018-2025 Methyl Ethyl Ketone (MEK) Market Size (Volume and Value) Forecast
- 9.1.2 Global 2018-2025 Methyl Ethyl Ketone (MEK) Sales Price Forecast
- 9.2 Methyl Ethyl Ketone (MEK) Regional Market Trend
  - 9.2.1 North America 2018-2025 Methyl Ethyl Ketone (MEK) Consumption Forecast
  - 9.2.2 Europe 2018-2025 Methyl Ethyl Ketone (MEK) Consumption Forecast
  - 9.2.3 China 2018-2025 Methyl Ethyl Ketone (MEK) Consumption Forecast



- 9.2.4 Japan 2018-2025 Methyl Ethyl Ketone (MEK) Consumption Forecast
- 9.2.5 Southeast Asia 2018-2025 Methyl Ethyl Ketone (MEK) Consumption Forecast
- 9.2.6 India 2018-2025 Methyl Ethyl Ketone (MEK) Consumption Forecast
- 9.3 Methyl Ethyl Ketone (MEK) Market Trend (Product Type)
- 9.4 Methyl Ethyl Ketone (MEK) Market Trend (Application)

#### 10 METHYL ETHYL KETONE (MEK) MARKETING TYPE ANALYSIS

- 10.1 Methyl Ethyl Ketone (MEK) Regional Marketing Type Analysis
- 10.2 Methyl Ethyl Ketone (MEK) International Trade Type Analysis
- 10.3 Traders or Distributors with Contact Information of Methyl Ethyl Ketone (MEK) by Region
- 10.4 Methyl Ethyl Ketone (MEK) Supply Chain Analysis

#### 11 CONSUMERS ANALYSIS OF METHYL ETHYL KETONE (MEK)

- 11.1 Consumer 1 Analysis
- 11.2 Consumer 2 Analysis
- 11.3 Consumer 3 Analysis
- 11.4 Consumer 4 Analysis

### 12 CONCLUSION OF THE GLOBAL METHYL ETHYL KETONE (MEK) MARKET PROFESSIONAL SURVEY REPORT 2017

Methodology Analyst Introduction Data Source

The report requires updating with new data and is sent in 2-3 business days after order is placed.



#### **List Of Tables**

#### LIST OF TABLES AND FIGURES

Figure Picture of Methyl Ethyl Ketone (MEK)

Table Product Specifications of Methyl Ethyl Ketone (MEK)

Table Classification of Methyl Ethyl Ketone (MEK)

Figure Global Production Market Share of Methyl Ethyl Ketone (MEK) by Type in 2017

Figure General Grade Picture

Table Major Manufacturers of General Grade

Figure Ammonia Ester Grade Picture

Table Major Manufacturers of Ammonia Ester Grade

Figure Top Grade Picture

Table Major Manufacturers of Top Grade

Figure Others Picture

Table Major Manufacturers of Others

Table Applications of Methyl Ethyl Ketone (MEK)

Figure Global Consumption Volume Market Share of Methyl Ethyl Ketone (MEK) by

Application in 2017

Figure Coatings Examples

Table Major Consumers in Coatings

Figure Adhesives Examples

Table Major Consumers in Adhesives

Figure Inks Examples

Table Major Consumers in Inks

Figure Chemical Intermediates Examples

Table Major Consumers in Chemical Intermediates

Figure Lubricants Examples

Table Major Consumers in Lubricants

Figure Others Examples

Table Major Consumers in Others

Figure Market Share of Methyl Ethyl Ketone (MEK) by Regions

Figure North America Methyl Ethyl Ketone (MEK) Market Size (Million USD)

(2013-2025)

Figure Europe Methyl Ethyl Ketone (MEK) Market Size (Million USD) (2013-2025)

Figure China Methyl Ethyl Ketone (MEK) Market Size (Million USD) (2013-2025)

Figure Japan Methyl Ethyl Ketone (MEK) Market Size (Million USD) (2013-2025)

Figure Southeast Asia Methyl Ethyl Ketone (MEK) Market Size (Million USD) (2013-2025)



Figure India Methyl Ethyl Ketone (MEK) Market Size (Million USD) (2013-2025)

Table Methyl Ethyl Ketone (MEK) Raw Material and Suppliers

Table Manufacturing Cost Structure Analysis of Methyl Ethyl Ketone (MEK) in 2017

Figure Manufacturing Process Analysis of Methyl Ethyl Ketone (MEK)

Figure Industry Chain Structure of Methyl Ethyl Ketone (MEK)

Table Capacity and Commercial Production Date of Global Methyl Ethyl Ketone (MEK) Major Manufacturers in 2017

Table Manufacturing Plants Distribution of Global Methyl Ethyl Ketone (MEK) Major Manufacturers in 2017

Table R&D Status and Technology Source of Global Methyl Ethyl Ketone (MEK) Major Manufacturers in 2017

Table Raw Materials Sources Analysis of Global Methyl Ethyl Ketone (MEK) Major Manufacturers in 2017

Table Global Capacity, Sales, Price, Cost, Sales Revenue (M USD) and Gross Margin of Methyl Ethyl Ketone (MEK) 2013-2018E

Figure Global 2013-2018E Methyl Ethyl Ketone (MEK) Market Size (Volume) and Growth Rate

Figure Global 2013-2018E Methyl Ethyl Ketone (MEK) Market Size (Value) and Growth Rate

Table 2013-2018E Global Methyl Ethyl Ketone (MEK) Capacity and Growth Rate Table 2017 Global Methyl Ethyl Ketone (MEK) Capacity (K MT) List (Company Segment)

Table 2013-2018E Global Methyl Ethyl Ketone (MEK) Sales (K MT) and Growth Rate Table 2017 Global Methyl Ethyl Ketone (MEK) Sales (K MT) List (Company Segment)

Table 2013-2018E Global Methyl Ethyl Ketone (MEK) Sales Price (USD/MT)

Table 2017 Global Methyl Ethyl Ketone (MEK) Sales Price (USD/MT) List (Company Segment)

Figure North America Capacity Overview

Table North America Supply, Import, Export and Consumption (K MT) of Methyl Ethyl Ketone (MEK) 2013-2018E

Figure North America 2013-2018E Methyl Ethyl Ketone (MEK) Sales Price (USD/MT)

Figure North America 2017 Methyl Ethyl Ketone (MEK) Sales Market Share

Figure Europe Capacity Overview

Table Europe Supply, Import, Export and Consumption (K MT) of Methyl Ethyl Ketone (MEK) 2013-2018E

Figure Europe 2013-2018E Methyl Ethyl Ketone (MEK) Sales Price (USD/MT)

Figure Europe 2017 Methyl Ethyl Ketone (MEK) Sales Market Share

Figure China Capacity Overview

Table China Supply, Import, Export and Consumption (K MT) of Methyl Ethyl Ketone



(MEK) 2013-2018E

Figure China 2013-2018E Methyl Ethyl Ketone (MEK) Sales Price (USD/MT)

Figure China 2017 Methyl Ethyl Ketone (MEK) Sales Market Share

Figure Japan Capacity Overview

Table Japan Supply, Import, Export and Consumption (K MT) of Methyl Ethyl Ketone (MEK) 2013-2018E

Figure Japan 2013-2018E Methyl Ethyl Ketone (MEK) Sales Price (USD/MT)

Figure Japan 2017 Methyl Ethyl Ketone (MEK) Sales Market Share

Figure Southeast Asia Capacity Overview

Table Southeast Asia Supply, Import, Export and Consumption (K MT) of Methyl Ethyl Ketone (MEK) 2013-2018E

Figure Southeast Asia 2013-2018E Methyl Ethyl Ketone (MEK) Sales Price (USD/MT)

Figure Southeast Asia 2017 Methyl Ethyl Ketone (MEK) Sales Market Share

Figure India Capacity Overview

Table India Supply, Import, Export and Consumption (K MT) of Methyl Ethyl Ketone (MEK) 2013-2018E

Figure India 2013-2018E Methyl Ethyl Ketone (MEK) Sales Price (USD/MT)

Figure India 2017 Methyl Ethyl Ketone (MEK) Sales Market Share

Table Global 2013-2018E Methyl Ethyl Ketone (MEK) Sales (K MT) by Type

Table Different Types Methyl Ethyl Ketone (MEK) Product Interview Price

Table Global 2013-2018E Methyl Ethyl Ketone (MEK) Sales (K MT) by Application

Table Different Application Methyl Ethyl Ketone (MEK) Product Interview Price

Table ExxonMobil Information List

**Table Product Overview** 

Table 2017 ExxonMobil Methyl Ethyl Ketone (MEK) Revenue (Million USD), Sales (K MT), Ex-factory Price (USD/MT)

Figure 2017 ExxonMobil Methyl Ethyl Ketone (MEK) Business Region Distribution

Table Maruzen Petrochemical Information List

**Table Product Overview** 

Table 2017 Maruzen Petrochemical Methyl Ethyl Ketone (MEK) Revenue (Million USD), Sales (K MT), Ex-factory Price (USD/MT)

Figure 2017 Maruzen Petrochemical Methyl Ethyl Ketone (MEK) Business Region Distribution

**Table Tonen Information List** 

**Table Product Overview** 

Table 2017 Tonen Methyl Ethyl Ketone (MEK) Revenue (Million USD), Sales (K MT), Exfactory Price (USD/MT)

Figure 2017 Tonen Methyl Ethyl Ketone (MEK) Business Region Distribution

Table Shell Information List



**Table Product Overview** 

Table 2017 Shell Methyl Ethyl Ketone (MEK) Revenue (Million USD), Sales (K MT), Exfactory Price (USD/MT)

Figure 2017 Shell Methyl Ethyl Ketone (MEK) Business Region Distribution

**Table Sasol Information List** 

**Table Product Overview** 

Table 2017 Sasol Methyl Ethyl Ketone (MEK) Revenue (Million USD), Sales (K MT), Exfactory Price (USD/MT)

Figure 2017 Sasol Methyl Ethyl Ketone (MEK) Business Region Distribution

Table SK Group Information List

**Table Product Overview** 

Table 2017 SK Group Methyl Ethyl Ketone (MEK) Revenue (Million USD), Sales (K MT), Ex-factory Price (USD/MT)

Figure 2017 SK Group Methyl Ethyl Ketone (MEK) Business Region Distribution

Table Celanese Information List

**Table Product Overview** 

Table 2017 Celanese Methyl Ethyl Ketone (MEK) Revenue (Million USD), Sales (K MT), Ex-factory Price (USD/MT)

Figure 2017 Celanese Methyl Ethyl Ketone (MEK) Business Region Distribution

Table Oxiteno Nordeste Information List

**Table Product Overview** 

Table 2017 Oxiteno Nordeste Methyl Ethyl Ketone (MEK) Revenue (Million USD), Sales (K MT), Ex-factory Price (USD/MT)

Figure 2017 Oxiteno Nordeste Methyl Ethyl Ketone (MEK) Business Region Distribution Table Idemitsu Kosan Information List

**Table Product Overview** 

Table 2017 Idemitsu Kosan Methyl Ethyl Ketone (MEK) Revenue (Million USD), Sales (K MT), Ex-factory Price (USD/MT)

Figure 2017 Idemitsu Kosan Methyl Ethyl Ketone (MEK) Business Region Distribution Table Petrobrazi Information List

**Table Product Overview** 

Table 2017 Petrobrazi Methyl Ethyl Ketone (MEK) Revenue (Million USD), Sales (K MT), Ex-factory Price (USD/MT)

Figure 2017 Petrobrazi Methyl Ethyl Ketone (MEK) Business Region Distribution

Table QiXiang TengDA Information List

**Table TASCO Information List** 

Table Lanzhou Petrochemical Information List

Table Fushun Petrochemical Information List

Table Tianli High-Tech Information List



Table Lee Chang Yung Chemical Information List

Figure Global 2018-2025 Methyl Ethyl Ketone (MEK) Market Size (K MT) and Growth Rate Forecast

Figure Global 2018-2025 Methyl Ethyl Ketone (MEK) Market Size (Million USD) and Growth Rate Forecast

Figure Global 2018-2025 Methyl Ethyl Ketone (MEK) Sales Price (USD/MT) Forecast Figure North America 2018-2025 Methyl Ethyl Ketone (MEK) Consumption Volume (K MT) and Growth Rate Forecast

Figure China 2018-2025 Methyl Ethyl Ketone (MEK) Consumption Volume (K MT) and Growth Rate Forecast

Figure Europe 2018-2025 Methyl Ethyl Ketone (MEK) Consumption Volume (K MT) and Growth Rate Forecast

Figure Southeast Asia 2018-2025 Methyl Ethyl Ketone (MEK) Consumption Volume (K MT) and Growth Rate Forecast

Figure Japan 2018-2025 Methyl Ethyl Ketone (MEK) Consumption Volume (K MT) and Growth Rate Forecast

Figure India 2018-2025 Methyl Ethyl Ketone (MEK) Consumption Volume (K MT) and Growth Rate Forecast

Table Global Sales Volume (K MT) of Methyl Ethyl Ketone (MEK) by Type 2018-2025 Table Global Consumption Volume (K MT) of Methyl Ethyl Ketone (MEK) by Application 2018-2025

Table Traders or Distributors with Contact Information of Methyl Ethyl Ketone (MEK) by Region



#### I would like to order

Product name: Global Methyl Ethyl Ketone (MEK) Market Professional Survey Report 2018

Product link: https://marketpublishers.com/r/G31AFC62E96EN.html

Price: US\$ 3,500.00 (Single User License / Electronic Delivery)

If you want to order Corporate License or Hard Copy, please, contact our Customer

Service:

info@marketpublishers.com

#### **Payment**

To pay by Credit Card (Visa, MasterCard, American Express, PayPal), please, click button on product page <a href="https://marketpublishers.com/r/G31AFC62E96EN.html">https://marketpublishers.com/r/G31AFC62E96EN.html</a>

To pay by Wire Transfer, please, fill in your contact details in the form below:

First name:	
Last name:	
Email:	
Company:	
Address:	
City:	
Zip code:	
Country:	
Tel:	
Fax:	
Your message:	
	**All fields are required
	Custumer signature

Please, note that by ordering from marketpublishers.com you are agreeing to our Terms & Conditions at <a href="https://marketpublishers.com/docs/terms.html">https://marketpublishers.com/docs/terms.html</a>

To place an order via fax simply print this form, fill in the information below and fax the completed form to +44 20 7900 3970