

Global Metal Cutting Fluid Sales Market Report 2021

https://marketpublishers.com/r/G7ACD6587C3EN.html

Date: August 2016

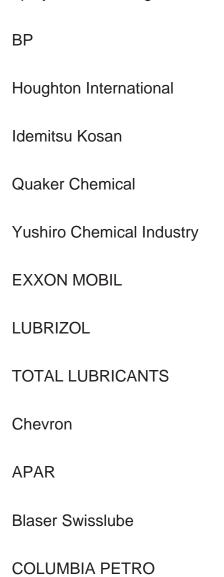
Pages: 125

Price: US\$ 4,000.00 (Single User License)

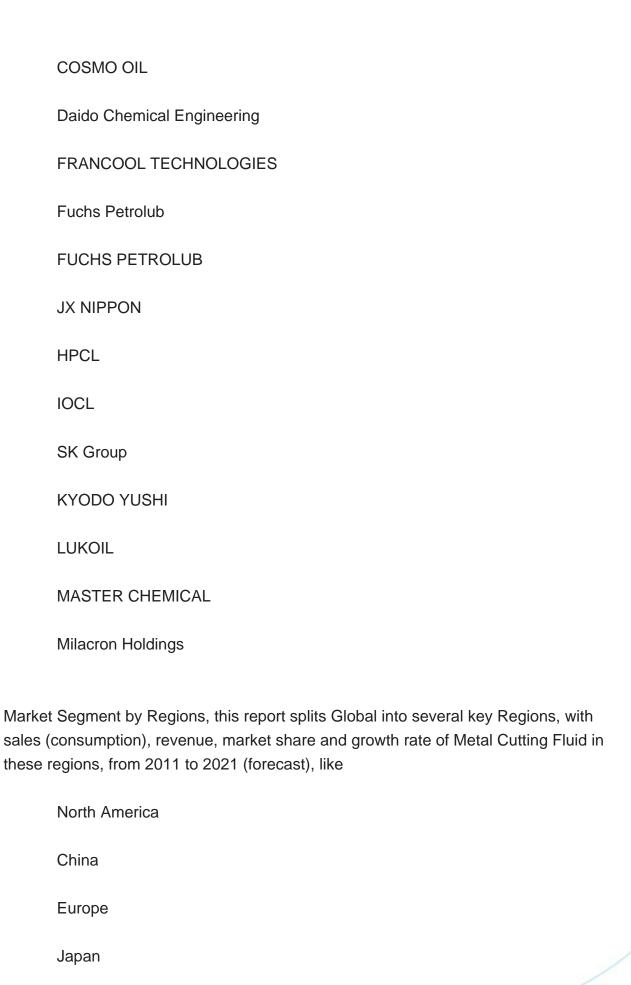
ID: G7ACD6587C3EN

Abstracts

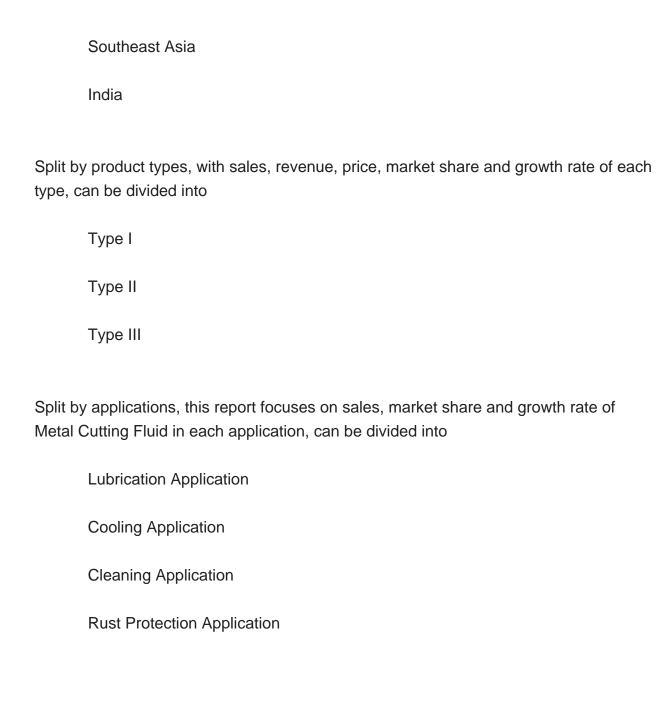
This report studies sales (consumption) of Metal Cutting Fluid in Global market, especially in North America, Europe, China, Japan, Southeast Asia and India, focuses on top players in these regions/countries, with sales, price, revenue and market share for each player in these regions, covering













Contents

Global Metal Cutting Fluid Sales Market Report 2021

1 METAL CUTTING FLUID OVERVIEW

- 1.1 Product Overview and Scope of Metal Cutting Fluid
- 1.2 Classification of Metal Cutting Fluid
 - 1.2.1 Type I
 - 1.2.2 Type II
 - 1.2.3 Type III
- 1.3 Applications of Metal Cutting Fluid
 - 1.3.1 Lubrication Application
- 1.3.2 Cooling Application
- 1.3.3 Cleaning Application
- 1.3.4 Rust Protection Application
- 1.4 Metal Cutting Fluid Market by Regions
- 1.4.1 North America Status and Prospect (2011-2021)
- 1.4.2 China Status and Prospect (2011-2021)
- 1.4.3 Europe Status and Prospect (2011-2021)
- 1.4.4 Japan Status and Prospect (2011-2021)
- 1.4.5 Southeast Asia Status and Prospect (2011-2021)
- 1.4.6 India Status and Prospect (2011-2021)
- 1.5 Global Market Size (Value and Volume) of Metal Cutting Fluid (2011-2021)
- 1.5.1 Global Metal Cutting Fluid Sales, Revenue and Price (2011-2021)
- 1.5.2 Global Metal Cutting Fluid Sales and Growth Rate (2011-2021)
- 1.5.3 Global Metal Cutting Fluid Revenue and Growth Rate (2011-2021)

2 GLOBAL METAL CUTTING FLUID COMPETITION BY MANUFACTURERS, TYPE AND APPLICATION

- 2.1 Global Metal Cutting Fluid Market Competition by Manufacturers
- 2.1.1 Global Metal Cutting Fluid Sales and Market Share of Key Manufacturers (2015 and 2016)
- 2.1.2 Global Metal Cutting Fluid Revenue and Share by Manufacturers (2015 and 2016)
- 2.2 Global Metal Cutting Fluid (Volume and Value) by Type
 - 2.2.1 Global Metal Cutting Fluid Sales and Market Share by Type (2011-2021)
 - 2.2.2 Global Metal Cutting Fluid Revenue and Market Share by Type (2011-2021)



- 2.3 Global Metal Cutting Fluid (Volume and Value) by Regions
- 2.3.1 Global Metal Cutting Fluid Sales and Market Share by Regions (2011-2021)
- 2.3.2 Global Metal Cutting Fluid Revenue and Market Share by Regions (2011-2021)
- 2.4 Global Metal Cutting Fluid (Volume) by Application

3 NORTH AMERICA METAL CUTTING FLUID (VOLUME, VALUE AND SALES PRICE

- 3.1 North America Metal Cutting Fluid Sales and Value (2011-2021)
 - 3.1.1 North America Metal Cutting Fluid Sales and Growth Rate (2011-2021)
 - 3.1.2 North America Metal Cutting Fluid Revenue and Growth Rate (2011-2021)
 - 3.1.3 North America Metal Cutting Fluid Sales Price Trend (2011-2021)
- 3.2 North America Metal Cutting Fluid Sales and Market Share by Manufacturers
- 3.3 North America Metal Cutting Fluid Sales and Market Share by Type
- 3.4 North America Metal Cutting Fluid Sales and Market Share by Applications

4 CHINA METAL CUTTING FLUID (VOLUME, VALUE AND SALES PRICE

- 4.1 China Metal Cutting Fluid Sales and Value (2011-2021)
- 4.1.1 China Metal Cutting Fluid Sales and Growth Rate (2011-2021)
- 4.1.2 China Metal Cutting Fluid Revenue and Growth Rate (2011-2021)
- 4.1.3 China Metal Cutting Fluid Sales Price Trend (2011-2021)
- 4.2 China Metal Cutting Fluid Sales and Market Share by Manufacturers
- 4.3 China Metal Cutting Fluid Sales and Market Share by Type
- 4.4 China Metal Cutting Fluid Sales and Market Share by Applications

5 EUROPE METAL CUTTING FLUID (VOLUME, VALUE AND SALES PRICE

- 5.1 Europe Metal Cutting Fluid Sales and Value (2011-2021)
 - 5.1.1 Europe Metal Cutting Fluid Sales and Growth Rate (2011-2021)
- 5.1.2 Europe Metal Cutting Fluid Revenue and Growth Rate (2011-2021)
- 5.1.3 Europe Metal Cutting Fluid Sales Price Trend (2011-2021)
- 5.2 Europe Metal Cutting Fluid Sales and Market Share by Manufacturers
- 5.3 Europe Metal Cutting Fluid Sales and Market Share by Type
- 5.4 Europe Metal Cutting Fluid Sales and Market Share by Applications

6 JAPAN METAL CUTTING FLUID (VOLUME, VALUE AND SALES PRICE

6.1 Japan Metal Cutting Fluid Sales and Value (2011-2021)



- 6.1.1 Japan Metal Cutting Fluid Sales and Growth Rate (2011-2021)
- 6.1.2 Japan Metal Cutting Fluid Revenue and Growth Rate (2011-2021)
- 6.1.3 Japan Metal Cutting Fluid Sales Price Trend (2011-2021)
- 6.2 Japan Metal Cutting Fluid Sales and Market Share by Manufacturers
- 6.3 Japan Metal Cutting Fluid Sales and Market Share by Type
- 6.4 Japan Metal Cutting Fluid Sales and Market Share by Applications

7 SOUTHEAST ASIA METAL CUTTING FLUID (VOLUME, VALUE AND SALES PRICE

- 7.1 Southeast Asia Metal Cutting Fluid Sales and Value (2011-2021)
 - 7.1.1 Southeast Asia Metal Cutting Fluid Sales and Growth Rate (2011-2021)
 - 7.1.2 Southeast Asia Metal Cutting Fluid Revenue and Growth Rate (2011-2021)
 - 7.1.3 Southeast Asia Metal Cutting Fluid Sales Price Trend (2011-2021)
- 7.2 Southeast Asia Metal Cutting Fluid Sales and Market Share by Manufacturers
- 7.3 Southeast Asia Metal Cutting Fluid Sales and Market Share by Type
- 7.4 Southeast Asia Metal Cutting Fluid Sales and Market Share by Applications

8 INDIA METAL CUTTING FLUID (VOLUME, VALUE AND SALES PRICE

- 8.1 India Metal Cutting Fluid Sales and Value (2011-2021)
 - 8.1.1 India Metal Cutting Fluid Sales and Growth Rate (2011-2021)
 - 8.1.2 India Metal Cutting Fluid Revenue and Growth Rate (2011-2021)
 - 8.1.3 India Metal Cutting Fluid Sales Price Trend (2011-2021)
- 8.2 India Metal Cutting Fluid Sales and Market Share by Manufacturers
- 8.3 India Metal Cutting Fluid Sales and Market Share by Type
- 8.4 India Metal Cutting Fluid Sales and Market Share by Applications

9 GLOBAL METAL CUTTING FLUID MANUFACTURERS ANALYSIS

- 9.1 BP
 - 9.1.1 Company Basic Information, Manufacturing Base and Competitors
 - 9.1.2 Metal Cutting Fluid Product Type and Technology
 - 9.1.2.1 Type I
 - 9.1.2.2 Type II
 - 9.1.3 Metal Cutting Fluid Sales, Revenue, Price of Company One (2015 and 2016)
- 9.2 Houghton International
 - 9.2.1 Company Basic Information, Manufacturing Base and Competitors
 - 9.2.2 Metal Cutting Fluid Product Type and Technology



- 9.2.2.1 Type I
- 9.2.2.2 Type II
- 9.2.3 Metal Cutting Fluid Sales, Revenue, Price of Company One (2015 and 2016)
- 9.3 Idemitsu Kosan
 - 9.3.1 Company Basic Information, Manufacturing Base and Competitors
 - 9.3.2 Metal Cutting Fluid Product Type and Technology
 - 9.3.2.1 Type I
 - 9.3.2.2 Type II
 - 9.3.3 Metal Cutting Fluid Sales, Revenue, Price of Company One (2015 and 2016)
- 9.4 Quaker Chemical
 - 9.4.1 Company Basic Information, Manufacturing Base and Competitors
 - 9.4.2 Metal Cutting Fluid Product Type and Technology
 - 9.4.2.1 Type I
 - 9.4.2.2 Type II
- 9.4.3 Metal Cutting Fluid Sales, Revenue, Price of Company One (2015 and 2016)
- 9.5 Yushiro Chemical Industry
 - 9.5.1 Company Basic Information, Manufacturing Base and Competitors
 - 9.5.2 Metal Cutting Fluid Product Type and Technology
 - 9.5.2.1 Type I
 - 9.5.2.2 Type II
- 9.5.3 Metal Cutting Fluid Sales, Revenue, Price of Company One (2015 and 2016)
- 9.6 EXXON MOBIL
 - 9.6.1 Company Basic Information, Manufacturing Base and Competitors
 - 9.6.2 Metal Cutting Fluid Product Type and Technology
 - 9.6.2.1 Type I
 - 9.6.2.2 Type II
 - 9.6.3 Metal Cutting Fluid Sales, Revenue, Price of Company One (2015 and 2016)
- 9.7 LUBRIZOL
 - 9.7.1 Company Basic Information, Manufacturing Base and Competitors
 - 9.7.2 Metal Cutting Fluid Product Type and Technology
 - 9.7.2.1 Type I
 - 9.7.2.2 Type II
 - 9.7.3 Metal Cutting Fluid Sales, Revenue, Price of Company One (2015 and 2017)
- 9.8 TOTAL LUBRICANTS
 - 9.8.1 Company Basic Information, Manufacturing Base and Competitors
 - 9.8.2 Metal Cutting Fluid Product Type and Technology
 - 9.8.2.1 Type I
 - 9.8.2.2 Type II
- 9.8.3 Metal Cutting Fluid Sales, Revenue, Price of Company One (2015 and 2018)



9.9 Chevron

- 9.9.1 Company Basic Information, Manufacturing Base and Competitors
- 9.9.2 Metal Cutting Fluid Product Type and Technology
 - 9.9.2.1 Type I
 - 9.9.2.2 Type II
- 9.9.3 Metal Cutting Fluid Sales, Revenue, Price of Company One (2015 and 2019)
- 9.10 APAR
 - 9.10.1 Company Basic Information, Manufacturing Base and Competitors
 - 9.10.2 Metal Cutting Fluid Product Type and Technology
 - 9.10.2.1 Type I
 - 9.10.2.2 Type II
 - 9.10.3 Metal Cutting Fluid Sales, Revenue, Price of Company One (2015 and 2021)
- 9.11 Blaser Swisslube
- 9.12 COLUMBIA PETRO
- 9.13 COSMO OIL
- 9.14 Daido Chemical Engineering
- 9.15 FRANCOOL TECHNOLOGIES
- 9.16 Fuchs Petrolub
- 9.17 FUCHS PETROLUB
- 9.18 JX NIPPON
- 9.19 HPCL
- 9.20 IOCL
- 9.21 SK Group
- 9.22 KYODO YUSHI
- 9.23 LUKOIL
- 9.24 MASTER CHEMICAL
- 9.25 Milacron Holdings

10 METAL CUTTING FLUID TECHNOLOGY AND DEVELOPMENT TREND

- 10.1 Metal Cutting Fluid Technology Analysis
- 10.2 Metal Cutting Fluid Technology Development Trend

11 RESEARCH FINDINGS AND CONCLUSION



List Of Tables

LIST OF TABLES AND FIGURES

Figure Picture of Metal Cutting Fluid

Table Classification of Metal Cutting Fluid

Figure Global Sales Market Share of Metal Cutting Fluid by Type in 2015

Table Applications of Metal Cutting Fluid

Figure Global Sales Market Share of Metal Cutting Fluid by Applications in 2015

Figure Lubrication Application Examples

Figure Cooling Application Examples

Figure Cleaning Application Examples

Figure Rust Protection Application Examples

Figure North America Metal Cutting Fluid Revenue and Growth Rate (2011-2021)

Figure China Metal Cutting Fluid Revenue and Growth Rate (2011-2021)

Figure Europe Metal Cutting Fluid Revenue and Growth Rate (2011-2021)

Figure Japan Metal Cutting Fluid Revenue and Growth Rate (2011-2021)

Figure Southeast Asia Metal Cutting Fluid Revenue and Growth Rate (2011-2021)

Figure India Metal Cutting Fluid Revenue and Growth Rate (2011-2021)

Table Global Metal Cutting Fluid Sales, Revenue and Price (2011-2021)

Figure Global Metal Cutting Fluid Sales and Growth Rate (2011-2021)

Figure Global Metal Cutting Fluid Revenue and Growth Rate (2011-2021)

Table Global Metal Cutting Fluid Sales of Key Manufacturers (2015 and 2016)

Table Global Metal Cutting Fluid Sales Share by Manufacturers (2015 and 2016)

Figure 2015 Metal Cutting Fluid Sales Share by Manufacturers

Figure 2016 Metal Cutting Fluid Sales Share by Manufacturers

Table Global Metal Cutting Fluid Revenue by Manufacturers (2015 and 2016)

Table Global Metal Cutting Fluid Revenue Share by Manufacturers (2015 and 2016)

Table 2015 Global Metal Cutting Fluid Revenue Share by Manufacturers

Table 2016 Global Metal Cutting Fluid Revenue Share by Manufacturers

Table Global Metal Cutting Fluid Sales and Market Share by Type (2011-2021)

Table Global Metal Cutting Fluid Sales Share by Type (2011-2021)

Figure Sales Market Share of Metal Cutting Fluid by Type (2011-2021)

Figure Global Metal Cutting Fluid Sales Growth Rate by Type (2011-2021)

Table Global Metal Cutting Fluid Revenue and Market Share by Type (2011-2021)

Table Global Metal Cutting Fluid Revenue Share by Type (2011-2021)

Figure Revenue Market Share of Metal Cutting Fluid by Type (2011-2021)

Figure Global Metal Cutting Fluid Revenue Growth Rate by Type (2011-2021)

Table Global Metal Cutting Fluid Sales and Market Share by Regions (2011-2021)



Table Global Metal Cutting Fluid Sales Share by Regions (2011-2021)

Figure Sales Market Share of Metal Cutting Fluid by Regions (2011-2021)

Figure Global Metal Cutting Fluid Sales Growth Rate by Regions (2011-2021)

Table Global Metal Cutting Fluid Revenue and Market Share by Regions (2011-2021)

Table Global Metal Cutting Fluid Revenue Share by Regions (2011-2021)

Figure Revenue Market Share of Metal Cutting Fluid by Regions (2011-2021)

Figure Global Metal Cutting Fluid Revenue Growth Rate by Regions (2011-2021)

Table Global Metal Cutting Fluid Sales and Market Share by Application (2011-2021)

Table Global Metal Cutting Fluid Sales Share by Application (2011-2021)

Figure Sales Market Share of Metal Cutting Fluid by Application (2011-2021)

Figure Global Metal Cutting Fluid Sales Growth Rate by Application (2011-2021)

Figure North America Metal Cutting Fluid Sales and Growth Rate (2011-2021)

Figure North America Metal Cutting Fluid Revenue and Growth Rate (2011-2021)

Figure North America Metal Cutting Fluid Sales Price Trend (2011-2021)

Table North America Metal Cutting Fluid Sales by Manufacturers (2015 and 2016)

Table North America Metal Cutting Fluid Market Share by Manufacturers (2015 and 2016)

Table North America Metal Cutting Fluid Sales by Type (2015 and 2016)

Table North America Metal Cutting Fluid Market Share by Type (2015 and 2016)

Table North America Metal Cutting Fluid Sales by Applications (2015 and 2016)

Table North America Metal Cutting Fluid Market Share by Applications (2015 and 2016)

Figure Europe Metal Cutting Fluid Sales and Growth Rate (2011-2021)

Figure Europe Metal Cutting Fluid Revenue and Growth Rate (2011-2021)

Figure Europe Metal Cutting Fluid Sales Price Trend (2011-2021)

Table Europe Metal Cutting Fluid Sales by Manufacturers (2015 and 2016)

Table Europe Metal Cutting Fluid Market Share by Manufacturers (2015 and 2016)

Table Europe Metal Cutting Fluid Sales by Type (2015 and 2016)

Table Europe Metal Cutting Fluid Market Share by Type (2015 and 2016)

Table Europe Metal Cutting Fluid Sales by Applications (2015 and 2016)

Table Europe Metal Cutting Fluid Market Share by Applications (2015 and 2016)

Figure China Metal Cutting Fluid Sales and Growth Rate (2011-2021)

Figure China Metal Cutting Fluid Revenue and Growth Rate (2011-2021)

Figure China Metal Cutting Fluid Sales Price Trend (2011-2021)

Table China Metal Cutting Fluid Sales by Manufacturers (2015 and 2016)

Table China Metal Cutting Fluid Market Share by Manufacturers (2015 and 2016)

Table China Metal Cutting Fluid Sales by Type (2015 and 2016)

Table China Metal Cutting Fluid Market Share by Type (2015 and 2016)

Table China Metal Cutting Fluid Sales by Applications (2015 and 2016)

Table China Metal Cutting Fluid Market Share by Applications (2015 and 2016)



Figure Japan Metal Cutting Fluid Sales and Growth Rate (2011-2021)

Figure Japan Metal Cutting Fluid Revenue and Growth Rate (2011-2021)

Figure Japan Metal Cutting Fluid Sales Price Trend (2011-2021)

Table Japan Metal Cutting Fluid Sales by Manufacturers (2015 and 2016)

Table Japan Metal Cutting Fluid Market Share by Manufacturers (2015 and 2016)

Table Japan Metal Cutting Fluid Sales by Type (2015 and 2016)

Table Japan Metal Cutting Fluid Market Share by Type (2015 and 2016)

Table Japan Metal Cutting Fluid Sales by Applications (2015 and 2016)

Table Japan Metal Cutting Fluid Market Share by Applications (2015 and 2016)

Figure India Metal Cutting Fluid Sales and Growth Rate (2011-2021)

Figure India Metal Cutting Fluid Revenue and Growth Rate (2011-2021)

Figure India Metal Cutting Fluid Sales Price Trend (2011-2021)

Table India Metal Cutting Fluid Sales by Manufacturers (2015 and 2016)

Table India Metal Cutting Fluid Market Share by Manufacturers (2015 and 2016)

Table India Metal Cutting Fluid Sales by Type (2015 and 2016)

Table India Metal Cutting Fluid Market Share by Type (2015 and 2016)

Table India Metal Cutting Fluid Sales by Applications (2015 and 2016)

Table India Metal Cutting Fluid Market Share by Applications (2015 and 2016)

Figure Southeast Asia Metal Cutting Fluid Sales and Growth Rate (2011-2021)

Figure Southeast Asia Metal Cutting Fluid Revenue and Growth Rate (2011-2021)

Figure Southeast Asia Metal Cutting Fluid Sales Price Trend (2011-2021)

Table Southeast Asia Metal Cutting Fluid Sales by Manufacturers (2015 and 2016)

Table Southeast Asia Metal Cutting Fluid Market Share by Manufacturers (2015 and 2016)

Table Southeast Asia Metal Cutting Fluid Sales by Type (2015 and 2016)

Table Southeast Asia Metal Cutting Fluid Market Share by Type (2015 and 2016)

Table Southeast Asia Metal Cutting Fluid Sales by Applications (2015 and 2016)

Table Southeast Asia Metal Cutting Fluid Market Share by Applications (2015 and 2016)

Table BP Basic Information List

Table Metal Cutting Fluid Sales, Revenue, Price of BP (2015 and 2016)

Table Houghton International Basic Information List

Table Metal Cutting Fluid Sales, Revenue, Price of Houghton International (2015 and 2016)

Table Idemitsu Kosan Basic Information List

Table Metal Cutting Fluid Sales, Revenue, Price of Idemitsu Kosan (2015 and 2016)

Table Quaker Chemical Basic Information List

Table Metal Cutting Fluid Sales, Revenue, Price of Quaker Chemical (2015 and 2016)

Table Yushiro Chemical Industry Basic Information List



Table Metal Cutting Fluid Sales, Revenue, Price of Yushiro Chemical Industry (2015 and 2016)

Table EXXON MOBIL Basic Information List

Table Metal Cutting Fluid Sales, Revenue, Price of EXXON MOBIL (2015 and 2016)

Table LUBRIZOL Basic Information List

Table Metal Cutting Fluid Sales, Revenue, Price of LUBRIZOL (2015 and 2016)

Table TOTAL LUBRICANTS Basic Information List

Table Metal Cutting Fluid Sales, Revenue, Price of TOTAL LUBRICANTS (2015 and 2016)

Table Chevron Basic Information List

Table Metal Cutting Fluid Sales, Revenue, Price of Chevron (2015 and 2016)

Table APAR Basic Information List

Table Metal Cutting Fluid Sales, Revenue, Price of APAR (2015 and 2016)

Table Blaser Swisslube Basic Information List

Table Metal Cutting Fluid Sales, Revenue, Price of Blaser Swisslube (2015 and 2016)

Table COLUMBIA PETRO Basic Information List

Table Metal Cutting Fluid Sales, Revenue, Price of COLUMBIA PETRO (2015 and 2016)

Table COSMO OIL Basic Information List

Table Metal Cutting Fluid Sales, Revenue, Price of COSMO OIL (2015 and 2016)

Table Daido Chemical Engineering Basic Information List

Table Metal Cutting Fluid Sales, Revenue, Price of Daido Chemical Engineering (2015 and 2016)

Table FRANCOOL TECHNOLOGIES Basic Information List

Table Metal Cutting Fluid Sales, Revenue, Price of FRANCOOL TECHNOLOGIES (2015 and 2016)

Table Fuchs Petrolub Basic Information List

Table Metal Cutting Fluid Sales, Revenue, Price of Fuchs Petrolub (2015 and 2016)

Table FUCHS PETROLUB Basic Information List

Table Metal Cutting Fluid Sales, Revenue, Price of FUCHS PETROLUB (2015 and 2016)

Table JX NIPPON Basic Information List

Table Metal Cutting Fluid Sales, Revenue, Price of JX NIPPON (2015 and 2016)

Table HPCL Basic Information List

Table Metal Cutting Fluid Sales, Revenue, Price of HPCL (2015 and 2016)

Table IOCL Basic Information List

Table Metal Cutting Fluid Sales, Revenue, Price of IOCL (2015 and 2016)

Table SK Group Basic Information List

Table Metal Cutting Fluid Sales, Revenue, Price of SK Group (2015 and 2016)



Table KYODO YUSHI Basic Information List

Table Metal Cutting Fluid Sales, Revenue, Price of KYODO YUSHI (2015 and 2016)

Table LUKOIL Basic Information List

Table Metal Cutting Fluid Sales, Revenue, Price of LUKOIL (2015 and 2016)

Table MASTER CHEMICAL Basic Information List

Table Metal Cutting Fluid Sales, Revenue, Price of MASTER CHEMICAL (2015 and 2016)

Table Milacron Holdings Basic Information List

Table Metal Cutting Fluid Sales, Revenue, Price of Milacron Holdings (2015 and 2016)



I would like to order

Product name: Global Metal Cutting Fluid Sales Market Report 2021

Product link: https://marketpublishers.com/r/G7ACD6587C3EN.html

Price: US\$ 4,000.00 (Single User License / Electronic Delivery)

If you want to order Corporate License or Hard Copy, please, contact our Customer

Service:

info@marketpublishers.com

Payment

First name: Last name:

To pay by Credit Card (Visa, MasterCard, American Express, PayPal), please, click button on product page https://marketpublishers.com/r/G7ACD6587C3EN.html

To pay by Wire Transfer, please, fill in your contact details in the form below:

| Email: | |
|---------------|---------------------------|
| Company: | |
| Address: | |
| City: | |
| Zip code: | |
| Country: | |
| Tel: | |
| Fax: | |
| Your message: | |
| | |
| | |
| | |
| | **All fields are required |
| | Custumer signature |
| | |

Please, note that by ordering from marketpublishers.com you are agreeing to our Terms & Conditions at https://marketpublishers.com/docs/terms.html

To place an order via fax simply print this form, fill in the information below and fax the completed form to +44 20 7900 3970