

Global Medical Ultrasound Probe Sales Market Report 2018

https://marketpublishers.com/r/G6771DDF7A5EN.html

Date: June 2018

Pages: 112

Price: US\$ 4,000.00 (Single User License)

ID: G6771DDF7A5EN

Abstracts

This report studies the global Medical Ultrasound Probe market status and forecast, categorizes the global Medical Ultrasound Probe market size (value & volume) by key players, type, application, and region.

This report focuses on the top players in North America, Europe, China, Japan, Southeast Asia India and Other regions (Middle East & Africa, Central & South America).

Ultrasound probe is an essential part of the ultrasonic diagnostic instrument, it can not only transform the electrical signal into ultrasonic signal, but also the ultrasonic signal into electrical signals, with ultrasonic transmission and reception of dual functions.

The global Medical Ultrasound Probe industry has a rather high concentration. The major manufacturers are concentrated in North America, Europe and Asia Pacific, such as GE, Siemens, Philips, SonoSite and Toshiba. At present, GE is the world leader, holding 15.77% sales market share in 2016.

The global consumption of Medical Ultrasound Probe increases from 703.46 K Units in 2012 to 935.66 K Units in 2016, at a CAGR of more than 7.39%. In 2016, the global Medical Ultrasound Probe consumption market is led by North America and North America is the largest region consumption market accounting for about 32.40% of global consumption of Medical Ultrasound Probe.

Medical Ultrasound Probe downstream is wide and recently Medical Ultrasound Probe has acquired increasing significance in various fields of Ophthalmology, Cardiology, Abdomen, Uterus and others. Globally, the Medical Ultrasound Probe market is mainly driven by growing demand for Abdomen. Abdomen accounts for nearly 58.70% of total downstream consumption of Medical Ultrasound Probe.

Medical Ultrasound Probe can be mainly divided into Linear Type, Convex Type,



Phased Array Type and Endocavitary Type which Convex Type captures about 49.12% of Medical Ultrasound Probe market in 2016. According to our research and analysis, manufacturers from North America are the major leaders in the international market of Medical Ultrasound Probe.

Global market is expected to witness significant growth on account of rising applications, so in the next few years, Medical Ultrasound Probe consumption will show a trend of steady growth. In 2023 the consumption of Medical Ultrasound Probe is estimated to be 1333.31 K Units. On product prices, the slow downward trend in recent years will maintain in the future.

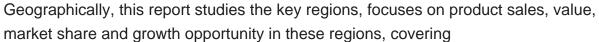
The global Medical Ultrasound Probe market is valued at 3180 million US\$ in 2017 and will reach 4150 million US\$ by the end of 2025, growing at a CAGR of 3.4% during 2018-2025.

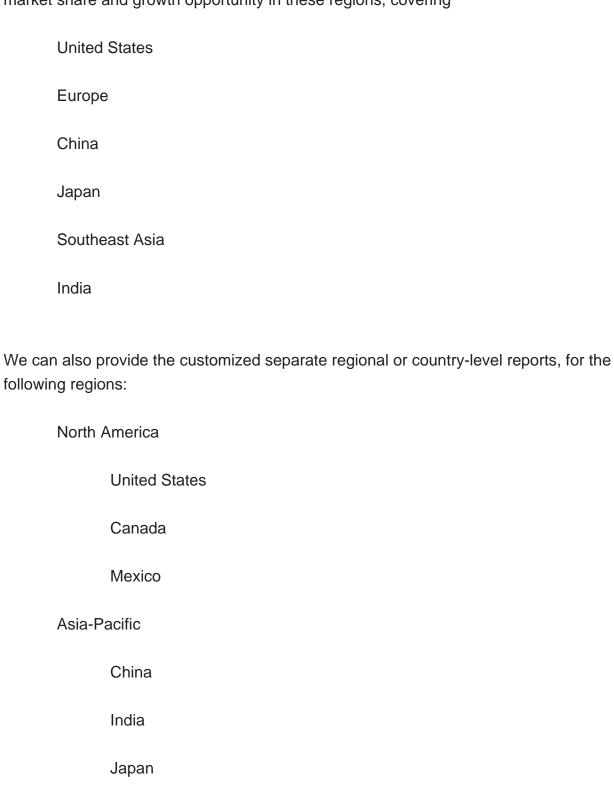
The major players covered in this report

| GE | |
|-----------------|--|
| Philips | |
| Siemens | |
| SonoSite | |
| Toshiba | |
| Samsung Medison | |
| Hitachi | |
| Esaote | |
| Mindray | |
| SIUI | |
| Shenzhen Ruqi | |
| SonoScape | |



Jiarui





South Korea

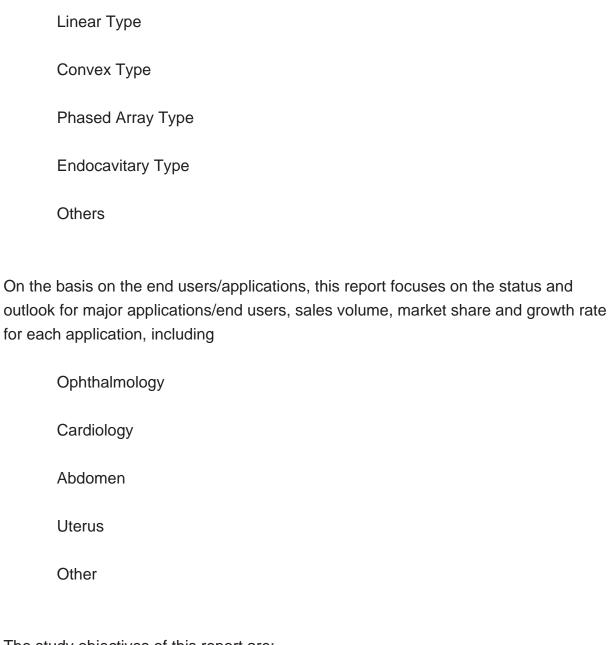


| A | Australia | |
|----------------------|-----------------------|--|
| lı | ndonesia | |
| S | Singapore | |
| F | Rest of Asia-Pacific | |
| Europe | | |
| C | Germany | |
| F | rance | |
| ι | JK | |
| It | taly | |
| S | Spain | |
| F | Russia | |
| F | Rest of Europe | |
| Central 8 | & South America | |
| E | Brazil | |
| A | Argentina | |
| F | Rest of South America | |
| Middle East & Africa | | |
| S | Saudi Arabia | |
| Т | urkey | |



Rest of Middle East & Africa

On the basis of product, this report displays the production, revenue, price, market share and growth rate of each type, primarily split into



The study objectives of this report are:

To analyze and study the global Medical Ultrasound Probe sales, value, status (2013-2017) and forecast (2018-2025);

To analyze the top players in North America, Europe, China, Japan, Southeast Asia and India, to study the sales, value and market share of top players in



these regions.

Focuses on the key Medical Ultrasound Probe players, to study the sales, value, market share and development plans in future.

Focuses on the global key manufacturers, to define, describe and analyze the market competition landscape, SWOT analysis.

To define, describe and forecast the market by type, application and region.

To analyze the global and key regions market potential and advantage, opportunity and challenge, restraints and risks.

To identify significant trends and factors driving or inhibiting the market growth.

To analyze the opportunities in the market for stakeholders by identifying the high growth segments.

To strategically analyze each submarket with respect to individual growth trend and their contribution to the market

To analyze competitive developments such as expansions, agreements, new product launches, and acquisitions in the market

To strategically profile the key players and comprehensively analyze their growth strategies.

In this study, the years considered to estimate the market size of Medical Ultrasound Probe are as follows:

History Year: 2013-2017

Base Year: 2017

Estimated Year: 2018

Forecast Year 2018 to 2025



For the data information by region, company, type and application, 2017 is considered as the base year. Whenever data information was unavailable for the base year, the prior year has been considered.

Key Stakeholders
Medical Ultrasound Probe Manufacturers
Medical Ultrasound Probe Distributors/Traders/Wholesalers
Medical Ultrasound Probe Subcomponent Manufacturers
Industry Association
Downstream Vendors
Available Customizations

With the given market data, QYResearch offers customizations according to the company's specific needs. The following customization options are available for the report:

Regional and country-level analysis of the Medical Ultrasound Probe market, by enduse.

Detailed analysis and profiles of additional market players.



Contents

Global Medical Ultrasound Probe Sales Market Report 2018

1 MEDICAL ULTRASOUND PROBE MARKET OVERVIEW

- 1.1 Product Overview and Scope of Medical Ultrasound Probe
- 1.2 Classification of Medical Ultrasound Probe by Product Category
- 1.2.1 Global Medical Ultrasound Probe Market Size (Sales) Comparison by Type (2013-2025)
- 1.2.2 Global Medical Ultrasound Probe Market Size (Sales) Market Share by Type (Product Category) in 2017
 - 1.2.3 Linear Type
- 1.2.4 Convex Type
- 1.2.5 Phased Array Type
- 1.2.6 Endocavitary Type
- 1.2.7 Others
- 1.3 Global Medical Ultrasound Probe Market by Application/End Users
- 1.3.1 Global Medical Ultrasound Probe Sales (Volume) and Market Share Comparison by Application (2013-2025)
 - 1.3.1 Ophthalmology
 - 1.3.2 Cardiology
 - 1.3.3 Abdomen
 - 1.3.4 Uterus
 - 1.3.5 Other
- 1.4 Global Medical Ultrasound Probe Market by Region
- 1.4.1 Global Medical Ultrasound Probe Market Size (Value) Comparison by Region (2013-2025)
 - 1.4.2 United States Medical Ultrasound Probe Status and Prospect (2013-2025)
- 1.4.3 Europe Medical Ultrasound Probe Status and Prospect (2013-2025)
- 1.4.4 China Medical Ultrasound Probe Status and Prospect (2013-2025)
- 1.4.5 Japan Medical Ultrasound Probe Status and Prospect (2013-2025)
- 1.4.6 Southeast Asia Medical Ultrasound Probe Status and Prospect (2013-2025)
- 1.4.7 India Medical Ultrasound Probe Status and Prospect (2013-2025)
- 1.5 Global Market Size (Value and Volume) of Medical Ultrasound Probe (2013-2025)
 - 1.5.1 Global Medical Ultrasound Probe Sales and Growth Rate (2013-2025)
 - 1.5.2 Global Medical Ultrasound Probe Revenue and Growth Rate (2013-2025)

2 GLOBAL MEDICAL ULTRASOUND PROBE COMPETITION BY



PLAYERS/SUPPLIERS, TYPE AND APPLICATION

- 2.1 Global Medical Ultrasound Probe Market Competition by Players/Suppliers
- 2.1.1 Global Medical Ultrasound Probe Sales and Market Share of Key Players/Suppliers (2013-2018)
- 2.1.2 Global Medical Ultrasound Probe Revenue and Share by Players/Suppliers (2013-2018)
- 2.2 Global Medical Ultrasound Probe (Volume and Value) by Type
 - 2.2.1 Global Medical Ultrasound Probe Sales and Market Share by Type (2013-2018)
- 2.2.2 Global Medical Ultrasound Probe Revenue and Market Share by Type (2013-2018)
- 2.3 Global Medical Ultrasound Probe (Volume and Value) by Region
- 2.3.1 Global Medical Ultrasound Probe Sales and Market Share by Region (2013-2018)
- 2.3.2 Global Medical Ultrasound Probe Revenue and Market Share by Region (2013-2018)
- 2.4 Global Medical Ultrasound Probe (Volume) by Application

3 UNITED STATES MEDICAL ULTRASOUND PROBE (VOLUME, VALUE AND SALES PRICE)

- 3.1 United States Medical Ultrasound Probe Sales and Value (2013-2018)
 - 3.1.1 United States Medical Ultrasound Probe Sales and Growth Rate (2013-2018)
 - 3.1.2 United States Medical Ultrasound Probe Revenue and Growth Rate (2013-2018)
 - 3.1.3 United States Medical Ultrasound Probe Sales Price Trend (2013-2018)
- 3.2 United States Medical Ultrasound Probe Sales Volume and Market Share by Players (2013-2018)
- 3.3 United States Medical Ultrasound Probe Sales Volume and Market Share by Type (2013-2018)
- 3.4 United States Medical Ultrasound Probe Sales Volume and Market Share by Application (2013-2018)

4 EUROPE MEDICAL ULTRASOUND PROBE (VOLUME, VALUE AND SALES PRICE)

- 4.1 Europe Medical Ultrasound Probe Sales and Value (2013-2018)
 - 4.1.1 Europe Medical Ultrasound Probe Sales and Growth Rate (2013-2018)
 - 4.1.2 Europe Medical Ultrasound Probe Revenue and Growth Rate (2013-2018)
 - 4.1.3 Europe Medical Ultrasound Probe Sales Price Trend (2013-2018)



- 4.2 Europe Medical Ultrasound Probe Sales Volume and Market Share by Players (2013-2018)
- 4.3 Europe Medical Ultrasound Probe Sales Volume and Market Share by Type (2013-2018)
- 4.4 Europe Medical Ultrasound Probe Sales Volume and Market Share by Application (2013-2018)

5 CHINA MEDICAL ULTRASOUND PROBE (VOLUME, VALUE AND SALES PRICE)

- 5.1 China Medical Ultrasound Probe Sales and Value (2013-2018)
 - 5.1.1 China Medical Ultrasound Probe Sales and Growth Rate (2013-2018)
 - 5.1.2 China Medical Ultrasound Probe Revenue and Growth Rate (2013-2018)
 - 5.1.3 China Medical Ultrasound Probe Sales Price Trend (2013-2018)
- 5.2 China Medical Ultrasound Probe Sales Volume and Market Share by Players (2013-2018)
- 5.3 China Medical Ultrasound Probe Sales Volume and Market Share by Type (2013-2018)
- 5.4 China Medical Ultrasound Probe Sales Volume and Market Share by Application (2013-2018)

6 JAPAN MEDICAL ULTRASOUND PROBE (VOLUME, VALUE AND SALES PRICE)

- 6.1 Japan Medical Ultrasound Probe Sales and Value (2013-2018)
- 6.1.1 Japan Medical Ultrasound Probe Sales and Growth Rate (2013-2018)
- 6.1.2 Japan Medical Ultrasound Probe Revenue and Growth Rate (2013-2018)
- 6.1.3 Japan Medical Ultrasound Probe Sales Price Trend (2013-2018)
- 6.2 Japan Medical Ultrasound Probe Sales Volume and Market Share by Players (2013-2018)
- 6.3 Japan Medical Ultrasound Probe Sales Volume and Market Share by Type (2013-2018)
- 6.4 Japan Medical Ultrasound Probe Sales Volume and Market Share by Application (2013-2018)

7 SOUTHEAST ASIA MEDICAL ULTRASOUND PROBE (VOLUME, VALUE AND SALES PRICE)

- 7.1 Southeast Asia Medical Ultrasound Probe Sales and Value (2013-2018)
- 7.1.1 Southeast Asia Medical Ultrasound Probe Sales and Growth Rate (2013-2018)
- 7.1.2 Southeast Asia Medical Ultrasound Probe Revenue and Growth Rate



(2013-2018)

- 7.1.3 Southeast Asia Medical Ultrasound Probe Sales Price Trend (2013-2018)
- 7.2 Southeast Asia Medical Ultrasound Probe Sales Volume and Market Share by Players (2013-2018)
- 7.3 Southeast Asia Medical Ultrasound Probe Sales Volume and Market Share by Type (2013-2018)
- 7.4 Southeast Asia Medical Ultrasound Probe Sales Volume and Market Share by Application (2013-2018)

8 INDIA MEDICAL ULTRASOUND PROBE (VOLUME, VALUE AND SALES PRICE)

- 8.1 India Medical Ultrasound Probe Sales and Value (2013-2018)
 - 8.1.1 India Medical Ultrasound Probe Sales and Growth Rate (2013-2018)
 - 8.1.2 India Medical Ultrasound Probe Revenue and Growth Rate (2013-2018)
 - 8.1.3 India Medical Ultrasound Probe Sales Price Trend (2013-2018)
- 8.2 India Medical Ultrasound Probe Sales Volume and Market Share by Players (2013-2018)
- 8.3 India Medical Ultrasound Probe Sales Volume and Market Share by Type (2013-2018)
- 8.4 India Medical Ultrasound Probe Sales Volume and Market Share by Application (2013-2018)

9 GLOBAL MEDICAL ULTRASOUND PROBE PLAYERS/SUPPLIERS PROFILES AND SALES DATA

- 9.1 GE
 - 9.1.1 Company Basic Information, Manufacturing Base and Competitors
 - 9.1.2 Medical Ultrasound Probe Product Category, Application and Specification
 - 9.1.2.1 Product A
 - 9.1.2.2 Product B
- 9.1.3 GE Medical Ultrasound Probe Sales, Revenue, Price and Gross Margin (2013-2018)
- 9.1.4 Main Business/Business Overview
- 9.2 Philips
 - 9.2.1 Company Basic Information, Manufacturing Base and Competitors
 - 9.2.2 Medical Ultrasound Probe Product Category, Application and Specification
 - 9.2.2.1 Product A
 - 9.2.2.2 Product B
- 9.2.3 Philips Medical Ultrasound Probe Sales, Revenue, Price and Gross Margin



(2013-2018)

- 9.2.4 Main Business/Business Overview
- 9.3 Siemens
 - 9.3.1 Company Basic Information, Manufacturing Base and Competitors
 - 9.3.2 Medical Ultrasound Probe Product Category, Application and Specification
 - 9.3.2.1 Product A
 - 9.3.2.2 Product B
- 9.3.3 Siemens Medical Ultrasound Probe Sales, Revenue, Price and Gross Margin (2013-2018)
- 9.3.4 Main Business/Business Overview
- 9.4 SonoSite
 - 9.4.1 Company Basic Information, Manufacturing Base and Competitors
 - 9.4.2 Medical Ultrasound Probe Product Category, Application and Specification
 - 9.4.2.1 Product A
 - 9.4.2.2 Product B
- 9.4.3 SonoSite Medical Ultrasound Probe Sales, Revenue, Price and Gross Margin (2013-2018)
 - 9.4.4 Main Business/Business Overview
- 9.5 Toshiba
 - 9.5.1 Company Basic Information, Manufacturing Base and Competitors
 - 9.5.2 Medical Ultrasound Probe Product Category, Application and Specification
 - 9.5.2.1 Product A
 - 9.5.2.2 Product B
- 9.5.3 Toshiba Medical Ultrasound Probe Sales, Revenue, Price and Gross Margin (2013-2018)
 - 9.5.4 Main Business/Business Overview
- 9.6 Samsung Medison
 - 9.6.1 Company Basic Information, Manufacturing Base and Competitors
 - 9.6.2 Medical Ultrasound Probe Product Category, Application and Specification
 - 9.6.2.1 Product A
 - 9.6.2.2 Product B
- 9.6.3 Samsung Medison Medical Ultrasound Probe Sales, Revenue, Price and Gross Margin (2013-2018)
 - 9.6.4 Main Business/Business Overview
- 9.7 Hitachi
 - 9.7.1 Company Basic Information, Manufacturing Base and Competitors
 - 9.7.2 Medical Ultrasound Probe Product Category, Application and Specification
 - 9.7.2.1 Product A
 - 9.7.2.2 Product B



- 9.7.3 Hitachi Medical Ultrasound Probe Sales, Revenue, Price and Gross Margin (2013-2018)
- 9.7.4 Main Business/Business Overview
- 9.8 Esaote
 - 9.8.1 Company Basic Information, Manufacturing Base and Competitors
 - 9.8.2 Medical Ultrasound Probe Product Category, Application and Specification
 - 9.8.2.1 Product A
 - 9.8.2.2 Product B
- 9.8.3 Esaote Medical Ultrasound Probe Sales, Revenue, Price and Gross Margin (2013-2018)
- 9.8.4 Main Business/Business Overview
- 9.9 Mindray
 - 9.9.1 Company Basic Information, Manufacturing Base and Competitors
 - 9.9.2 Medical Ultrasound Probe Product Category, Application and Specification
 - 9.9.2.1 Product A
 - 9.9.2.2 Product B
- 9.9.3 Mindray Medical Ultrasound Probe Sales, Revenue, Price and Gross Margin (2013-2018)
 - 9.9.4 Main Business/Business Overview
- 9.10 SIUI
 - 9.10.1 Company Basic Information, Manufacturing Base and Competitors
 - 9.10.2 Medical Ultrasound Probe Product Category, Application and Specification
 - 9.10.2.1 Product A
 - 9.10.2.2 Product B
- 9.10.3 SIUI Medical Ultrasound Probe Sales, Revenue, Price and Gross Margin (2013-2018)
 - 9.10.4 Main Business/Business Overview
- 9.11 Shenzhen Rugi
- 9.12 SonoScape
- 9.13 Jiarui

10 MEDICAL ULTRASOUND PROBE MAUFACTURING COST ANALYSIS

- 10.1 Medical Ultrasound Probe Key Raw Materials Analysis
 - 10.1.1 Key Raw Materials
 - 10.1.2 Price Trend of Key Raw Materials
 - 10.1.3 Key Suppliers of Raw Materials
 - 10.1.4 Market Concentration Rate of Raw Materials
- 10.2 Proportion of Manufacturing Cost Structure



- 10.2.1 Raw Materials
- 10.2.2 Labor Cost
- 10.2.3 Manufacturing Process Analysis of Medical Ultrasound Probe
- 10.3 Manufacturing Process Analysis of Medical Ultrasound Probe

11 INDUSTRIAL CHAIN, SOURCING STRATEGY AND DOWNSTREAM BUYERS

- 11.1 Medical Ultrasound Probe Industrial Chain Analysis
- 11.2 Upstream Raw Materials Sourcing
- 11.3 Raw Materials Sources of Medical Ultrasound Probe Major Manufacturers in 2017
- 11.4 Downstream Buyers

12 MARKETING STRATEGY ANALYSIS, DISTRIBUTORS/TRADERS

- 12.1 Marketing Channel
 - 12.1.1 Direct Marketing
 - 12.1.2 Indirect Marketing
 - 12.1.3 Marketing Channel Development Trend
- 12.2 Market Positioning
 - 12.2.1 Pricing Strategy
 - 12.2.2 Brand Strategy
 - 12.2.3 Target Client
- 12.3 Distributors/Traders List

13 MARKET EFFECT FACTORS ANALYSIS

- 13.1 Technology Progress/Risk
 - 13.1.1 Substitutes Threat
 - 13.1.2 Technology Progress in Related Industry
- 13.2 Consumer Needs/Customer Preference Change
- 13.3 Economic/Political Environmental Change

14 GLOBAL MEDICAL ULTRASOUND PROBE MARKET FORECAST (2018-2025)

- 14.1 Global Medical Ultrasound Probe Sales Volume, Revenue and Price Forecast (2018-2025)
- 14.1.1 Global Medical Ultrasound Probe Sales Volume and Growth Rate Forecast (2018-2025)
 - 14.1.2 Global Medical Ultrasound Probe Revenue and Growth Rate Forecast



(2018-2025)

- 14.1.3 Global Medical Ultrasound Probe Price and Trend Forecast (2018-2025)
- 14.2 Global Medical Ultrasound Probe Sales Volume, Revenue and Growth Rate Forecast by Region (2018-2025)
- 14.2.1 Global Medical Ultrasound Probe Sales Volume and Growth Rate Forecast by Regions (2018-2025)
- 14.2.2 Global Medical Ultrasound Probe Revenue and Growth Rate Forecast by Regions (2018-2025)
- 14.2.3 United States Medical Ultrasound Probe Sales Volume, Revenue and Growth Rate Forecast (2018-2025)
- 14.2.4 Europe Medical Ultrasound Probe Sales Volume, Revenue and Growth Rate Forecast (2018-2025)
- 14.2.5 China Medical Ultrasound Probe Sales Volume, Revenue and Growth Rate Forecast (2018-2025)
- 14.2.6 Japan Medical Ultrasound Probe Sales Volume, Revenue and Growth Rate Forecast (2018-2025)
- 14.2.7 Southeast Asia Medical Ultrasound Probe Sales Volume, Revenue and Growth Rate Forecast (2018-2025)
- 14.2.8 India Medical Ultrasound Probe Sales Volume, Revenue and Growth Rate Forecast (2018-2025)
- 14.3 Global Medical Ultrasound Probe Sales Volume, Revenue and Price Forecast by Type (2018-2025)
 - 14.3.1 Global Medical Ultrasound Probe Sales Forecast by Type (2018-2025)
 - 14.3.2 Global Medical Ultrasound Probe Revenue Forecast by Type (2018-2025)
 - 14.3.3 Global Medical Ultrasound Probe Price Forecast by Type (2018-2025)
- 14.4 Global Medical Ultrasound Probe Sales Volume Forecast by Application (2018-2025)

15 RESEARCH FINDINGS AND CONCLUSION

16 APPENDIX

- 16.1 Methodology/Research Approach
 - 16.1.1 Research Programs/Design
 - 16.1.2 Market Size Estimation
 - 16.1.3 Market Breakdown and Data Triangulation
- 16.2 Data Source
 - 16.2.1 Secondary Sources
 - 16.2.2 Primary Sources



16.3 Disclaimer

The report requires updating with new data and is sent in 2-3 business days after order is placed.



List Of Tables

LIST OF TABLES AND FIGURES

Figure Product Picture of Medical Ultrasound Probe

Figure Global Medical Ultrasound Probe Sales Volume Comparison (K Units) by Type (2013-2025)

Figure Global Medical Ultrasound Probe Sales Volume Market Share by Type (Product Category) in 2017

Figure Linear Type Product Picture

Figure Convex Type Product Picture

Figure Phased Array Type Product Picture

Figure Endocavitary Type Product Picture

Figure Others Product Picture

Figure Global Medical Ultrasound Probe Sales Comparison (K Units) by Application (2013-2025)

Figure Global Sales Market Share of Medical Ultrasound Probe by Application in 2017 Figure Ophthalmology Examples

Table Key Downstream Customer in Ophthalmology

Figure Cardiology Examples

Table Key Downstream Customer in Cardiology

Figure Abdomen Examples

Table Key Downstream Customer in Abdomen

Figure Uterus Examples

Table Key Downstream Customer in Uterus

Figure Other Examples

Table Key Downstream Customer in Other

Figure Global Medical Ultrasound Probe Market Size (Million USD) by Regions (2013-2025)

Figure United States Medical Ultrasound Probe Revenue (Million USD) and Growth Rate (2013-2025)

Figure Europe Medical Ultrasound Probe Revenue (Million USD) and Growth Rate (2013-2025)

Figure China Medical Ultrasound Probe Revenue (Million USD) and Growth Rate (2013-2025)

Figure Japan Medical Ultrasound Probe Revenue (Million USD) and Growth Rate (2013-2025)

Figure Southeast Asia Medical Ultrasound Probe Revenue (Million USD) and Growth Rate (2013-2025)



Figure India Medical Ultrasound Probe Revenue (Million USD) and Growth Rate (2013-2025)

Figure Global Medical Ultrasound Probe Sales Volume (K Units) and Growth Rate (2013-2025)

Figure Global Medical Ultrasound Probe Revenue (Million USD) and Growth Rate (2013-2025)

Figure Global Market Major Players Medical Ultrasound Probe Sales Volume (K Units) (2013-2018)

Table Global Medical Ultrasound Probe Sales (K Units) of Key Players/Suppliers (2013-2018)

Table Global Medical Ultrasound Probe Sales Share by Players/Suppliers (2013-2018)

Figure 2017 Medical Ultrasound Probe Sales Share by Players/Suppliers

Figure 2017 Medical Ultrasound Probe Sales Share by Players/Suppliers

Figure Global Medical Ultrasound Probe Revenue (Million USD) by Players/Suppliers (2013-2018)

Table Global Medical Ultrasound Probe Revenue (Million USD) by Players/Suppliers (2013-2018)

Table Global Medical Ultrasound Probe Revenue Share by Players/Suppliers (2013-2018)

Table 2017 Global Medical Ultrasound Probe Revenue Share by Players

Table 2017 Global Medical Ultrasound Probe Revenue Share by Players

Table Global Medical Ultrasound Probe Sales (K Units) and Market Share by Type (2013-2018)

Table Global Medical Ultrasound Probe Sales Share (K Units) by Type (2013-2018)

Figure Sales Market Share of Medical Ultrasound Probe by Type (2013-2018)

Figure Global Medical Ultrasound Probe Sales Growth Rate by Type (2013-2018)

Table Global Medical Ultrasound Probe Revenue (Million USD) and Market Share by Type (2013-2018)

Table Global Medical Ultrasound Probe Revenue Share by Type (2013-2018)

Figure Revenue Market Share of Medical Ultrasound Probe by Type (2013-2018)

Figure Global Medical Ultrasound Probe Revenue Growth Rate by Type (2013-2018)

Table Global Medical Ultrasound Probe Sales Volume (K Units) and Market Share by Region (2013-2018)

Table Global Medical Ultrasound Probe Sales Share by Region (2013-2018)

Figure Sales Market Share of Medical Ultrasound Probe by Region (2013-2018)

Figure Global Medical Ultrasound Probe Sales Growth Rate by Region in 2017

Table Global Medical Ultrasound Probe Revenue (Million USD) and Market Share by Region (2013-2018)

Table Global Medical Ultrasound Probe Revenue Share (%) by Region (2013-2018)



Figure Revenue Market Share of Medical Ultrasound Probe by Region (2013-2018) Figure Global Medical Ultrasound Probe Revenue Growth Rate by Region in 2017 Table Global Medical Ultrasound Probe Revenue (Million USD) and Market Share by Region (2013-2018)

Table Global Medical Ultrasound Probe Revenue Share (%) by Region (2013-2018) Figure Revenue Market Share of Medical Ultrasound Probe by Region (2013-2018) Figure Global Medical Ultrasound Probe Revenue Market Share by Region in 2017 Table Global Medical Ultrasound Probe Sales Volume (K Units) and Market Share by Application (2013-2018)

Table Global Medical Ultrasound Probe Sales Share (%) by Application (2013-2018) Figure Sales Market Share of Medical Ultrasound Probe by Application (2013-2018) Figure Global Medical Ultrasound Probe Sales Market Share by Application (2013-2018)

Figure United States Medical Ultrasound Probe Sales (K Units) and Growth Rate (2013-2018)

Figure United States Medical Ultrasound Probe Revenue (Million USD) and Growth Rate (2013-2018)

Figure United States Medical Ultrasound Probe Sales Price (USD/Unit) Trend (2013-2018)

Table United States Medical Ultrasound Probe Sales Volume (K Units) by Players (2013-2018)

Table United States Medical Ultrasound Probe Sales Volume Market Share by Players (2013-2018)

Figure United States Medical Ultrasound Probe Sales Volume Market Share by Players in 2017

Table United States Medical Ultrasound Probe Sales Volume (K Units) by Type (2013-2018)

Table United States Medical Ultrasound Probe Sales Volume Market Share by Type (2013-2018)

Figure United States Medical Ultrasound Probe Sales Volume Market Share by Type in 2017

Table United States Medical Ultrasound Probe Sales Volume (K Units) by Application (2013-2018)

Table United States Medical Ultrasound Probe Sales Volume Market Share by Application (2013-2018)

Figure United States Medical Ultrasound Probe Sales Volume Market Share by Application in 2017

Figure Europe Medical Ultrasound Probe Sales (K Units) and Growth Rate (2013-2018) Figure Europe Medical Ultrasound Probe Revenue (Million USD) and Growth Rate



(2013-2018)

Figure Europe Medical Ultrasound Probe Sales Price (USD/Unit) Trend (2013-2018) Table Europe Medical Ultrasound Probe Sales Volume (K Units) by Players (2013-2018)

Table Europe Medical Ultrasound Probe Sales Volume Market Share by Players (2013-2018)

Figure Europe Medical Ultrasound Probe Sales Volume Market Share by Players in 2017

Table Europe Medical Ultrasound Probe Sales Volume (K Units) by Type (2013-2018) Table Europe Medical Ultrasound Probe Sales Volume Market Share by Type (2013-2018)

Figure Europe Medical Ultrasound Probe Sales Volume Market Share by Type in 2017 Table Europe Medical Ultrasound Probe Sales Volume (K Units) by Application (2013-2018)

Table Europe Medical Ultrasound Probe Sales Volume Market Share by Application (2013-2018)

Figure Europe Medical Ultrasound Probe Sales Volume Market Share by Application in 2017

Figure China Medical Ultrasound Probe Sales (K Units) and Growth Rate (2013-2018) Figure China Medical Ultrasound Probe Revenue (Million USD) and Growth Rate (2013-2018)

Figure China Medical Ultrasound Probe Sales Price (USD/Unit) Trend (2013-2018)
Table China Medical Ultrasound Probe Sales Volume (K Units) by Players (2013-2018)
Table China Medical Ultrasound Probe Sales Volume Market Share by Players (2013-2018)

Figure China Medical Ultrasound Probe Sales Volume Market Share by Players in 2017 Table China Medical Ultrasound Probe Sales Volume (K Units) by Type (2013-2018) Table China Medical Ultrasound Probe Sales Volume Market Share by Type (2013-2018)

Figure China Medical Ultrasound Probe Sales Volume Market Share by Type in 2017 Table China Medical Ultrasound Probe Sales Volume (K Units) by Application (2013-2018)

Table China Medical Ultrasound Probe Sales Volume Market Share by Application (2013-2018)

Figure China Medical Ultrasound Probe Sales Volume Market Share by Application in 2017

Figure Japan Medical Ultrasound Probe Sales (K Units) and Growth Rate (2013-2018) Figure Japan Medical Ultrasound Probe Revenue (Million USD) and Growth Rate (2013-2018)



Figure Japan Medical Ultrasound Probe Sales Price (USD/Unit) Trend (2013-2018)
Table Japan Medical Ultrasound Probe Sales Volume (K Units) by Players (2013-2018)
Table Japan Medical Ultrasound Probe Sales Volume Market Share by Players (2013-2018)

Figure Japan Medical Ultrasound Probe Sales Volume Market Share by Players in 2017 Table Japan Medical Ultrasound Probe Sales Volume (K Units) by Type (2013-2018) Table Japan Medical Ultrasound Probe Sales Volume Market Share by Type (2013-2018)

Figure Japan Medical Ultrasound Probe Sales Volume Market Share by Type in 2017 Table Japan Medical Ultrasound Probe Sales Volume (K Units) by Application (2013-2018)

Table Japan Medical Ultrasound Probe Sales Volume Market Share by Application (2013-2018)

Figure Japan Medical Ultrasound Probe Sales Volume Market Share by Application in 2017

Figure Southeast Asia Medical Ultrasound Probe Sales (K Units) and Growth Rate (2013-2018)

Figure Southeast Asia Medical Ultrasound Probe Revenue (Million USD) and Growth Rate (2013-2018)

Figure Southeast Asia Medical Ultrasound Probe Sales Price (USD/Unit) Trend (2013-2018)

Table Southeast Asia Medical Ultrasound Probe Sales Volume (K Units) by Players (2013-2018)

Table Southeast Asia Medical Ultrasound Probe Sales Volume Market Share by Players (2013-2018)

Figure Southeast Asia Medical Ultrasound Probe Sales Volume Market Share by Players in 2017

Table Southeast Asia Medical Ultrasound Probe Sales Volume (K Units) by Type (2013-2018)

Table Southeast Asia Medical Ultrasound Probe Sales Volume Market Share by Type (2013-2018)

Figure Southeast Asia Medical Ultrasound Probe Sales Volume Market Share by Type in 2017

Table Southeast Asia Medical Ultrasound Probe Sales Volume (K Units) by Application (2013-2018)

Table Southeast Asia Medical Ultrasound Probe Sales Volume Market Share by Application (2013-2018)

Figure Southeast Asia Medical Ultrasound Probe Sales Volume Market Share by Application in 2017



Figure India Medical Ultrasound Probe Sales (K Units) and Growth Rate (2013-2018) Figure India Medical Ultrasound Probe Revenue (Million USD) and Growth Rate (2013-2018)

Figure India Medical Ultrasound Probe Sales Price (USD/Unit) Trend (2013-2018)
Table India Medical Ultrasound Probe Sales Volume (K Units) by Players (2013-2018)
Table India Medical Ultrasound Probe Sales Volume Market Share by Players (2013-2018)

Figure India Medical Ultrasound Probe Sales Volume Market Share by Players in 2017 Table India Medical Ultrasound Probe Sales Volume (K Units) by Type (2013-2018) Table India Medical Ultrasound Probe Sales Volume Market Share by Type (2013-2018)

Figure India Medical Ultrasound Probe Sales Volume Market Share by Type in 2017 Table India Medical Ultrasound Probe Sales Volume (K Units) by Application (2013-2018)

Table India Medical Ultrasound Probe Sales Volume Market Share by Application (2013-2018)

Figure India Medical Ultrasound Probe Sales Volume Market Share by Application in 2017

Table GE Basic Information List

Table GE Medical Ultrasound Probe Sales (K Units), Revenue (Million USD), Price (USD/Unit) and Gross Margin (2013-2018)

Figure GE Medical Ultrasound Probe Sales Growth Rate (2013-2018)

Figure GE Medical Ultrasound Probe Sales Global Market Share (2013-2018)

Figure GE Medical Ultrasound Probe Revenue Global Market Share (2013-2018)

Table Philips Basic Information List

Table Philips Medical Ultrasound Probe Sales (K Units), Revenue (Million USD), Price (USD/Unit) and Gross Margin (2013-2018)

Figure Philips Medical Ultrasound Probe Sales Growth Rate (2013-2018)

Figure Philips Medical Ultrasound Probe Sales Global Market Share (2013-2018)

Figure Philips Medical Ultrasound Probe Revenue Global Market Share (2013-2018)

Table Siemens Basic Information List

Table Siemens Medical Ultrasound Probe Sales (K Units), Revenue (Million USD), Price (USD/Unit) and Gross Margin (2013-2018)

Figure Siemens Medical Ultrasound Probe Sales Growth Rate (2013-2018)

Figure Siemens Medical Ultrasound Probe Sales Global Market Share (2013-2018

Figure Siemens Medical Ultrasound Probe Revenue Global Market Share (2013-2018)

Table SonoSite Basic Information List

Table SonoSite Medical Ultrasound Probe Sales (K Units), Revenue (Million USD), Price (USD/Unit) and Gross Margin (2013-2018)



Figure SonoSite Medical Ultrasound Probe Sales Growth Rate (2013-2018)

Figure SonoSite Medical Ultrasound Probe Sales Global Market Share (2013-2018)

Figure SonoSite Medical Ultrasound Probe Revenue Global Market Share (2013-2018)

Table Toshiba Basic Information List

Table Toshiba Medical Ultrasound Probe Sales (K Units), Revenue (Million USD), Price (USD/Unit) and Gross Margin (2013-2018)

Figure Toshiba Medical Ultrasound Probe Sales Growth Rate (2013-2018)

Figure Toshiba Medical Ultrasound Probe Sales Global Market Share (2013-2018)

Figure Toshiba Medical Ultrasound Probe Revenue Global Market Share (2013-2018)

Table Samsung Medison Basic Information List

Table Samsung Medison Medical Ultrasound Probe Sales (K Units), Revenue (Million USD), Price (USD/Unit) and Gross Margin (2013-2018)

Figure Samsung Medison Medical Ultrasound Probe Sales Growth Rate (2013-2018)

Figure Samsung Medison Medical Ultrasound Probe Sales Global Market Share (2013-2018

Figure Samsung Medison Medical Ultrasound Probe Revenue Global Market Share (2013-2018)

Table Hitachi Basic Information List

Table Hitachi Medical Ultrasound Probe Sales (K Units), Revenue (Million USD), Price (USD/Unit) and Gross Margin (2013-2018)

Figure Hitachi Medical Ultrasound Probe Sales Growth Rate (2013-2018)

Figure Hitachi Medical Ultrasound Probe Sales Global Market Share (2013-2018)

Figure Hitachi Medical Ultrasound Probe Revenue Global Market Share (2013-2018)

Table Esaote Basic Information List

Table Esaote Medical Ultrasound Probe Sales (K Units), Revenue (Million USD), Price (USD/Unit) and Gross Margin (2013-2018)

Figure Esaote Medical Ultrasound Probe Sales Growth Rate (2013-2018)

Figure Esaote Medical Ultrasound Probe Sales Global Market Share (2013-2018

Figure Esaote Medical Ultrasound Probe Revenue Global Market Share (2013-2018)

Table Mindray Basic Information List

Table Mindray Medical Ultrasound Probe Sales (K Units), Revenue (Million USD), Price (USD/Unit) and Gross Margin (2013-2018)

Figure Mindray Medical Ultrasound Probe Sales Growth Rate (2013-2018)

Figure Mindray Medical Ultrasound Probe Sales Global Market Share (2013-2018)

Figure Mindray Medical Ultrasound Probe Revenue Global Market Share (2013-2018)

Table SIUI Basic Information List

Table SIUI Medical Ultrasound Probe Sales (K Units), Revenue (Million USD), Price (USD/Unit) and Gross Margin (2013-2018)

Figure SIUI Medical Ultrasound Probe Sales Growth Rate (2013-2018)



Figure SIUI Medical Ultrasound Probe Sales Global Market Share (2013-2018)

Figure SIUI Medical Ultrasound Probe Revenue Global Market Share (2013-2018)

Table Shenzhen Ruqi Basic Information List

Table SonoScape Basic Information List

Table Jiarui Basic Information List

Table Production Base and Market Concentration Rate of Raw Material

Figure Price Trend of Key Raw Materials

Table Key Suppliers of Raw Materials

Figure Manufacturing Cost Structure of Medical Ultrasound Probe

Figure Manufacturing Process Analysis of Medical Ultrasound Probe

Figure Medical Ultrasound Probe Industrial Chain Analysis

Table Raw Materials Sources of Medical Ultrasound Probe Major Players in 2017

Table Major Buyers of Medical Ultrasound Probe

Table Distributors/Traders List

Figure Global Medical Ultrasound Probe Sales Volume (K Units) and Growth Rate Forecast (2018-2025)

Figure Global Medical Ultrasound Probe Revenue (Million USD) and Growth Rate Forecast (2018-2025)

Figure Global Medical Ultrasound Probe Price (USD/Unit) and Trend Forecast (2018-2025)

Table Global Medical Ultrasound Probe Sales Volume (K Units) Forecast by Regions (2018-2025)

Figure Global Medical Ultrasound Probe Sales Volume Market Share Forecast by Regions (2018-2025)

Figure Global Medical Ultrasound Probe Sales Volume Market Share Forecast by Regions in 2025

Table Global Medical Ultrasound Probe Revenue (Million USD) Forecast by Regions (2018-2025)

Figure Global Medical Ultrasound Probe Revenue Market Share Forecast by Regions (2018-2025)

Figure Global Medical Ultrasound Probe Revenue Market Share Forecast by Regions in 2025

Figure United States Medical Ultrasound Probe Sales Volume (K Units) and Growth Rate Forecast (2018-2025)

Figure United States Medical Ultrasound Probe Revenue (Million USD) and Growth Rate Forecast (2018-2025)

Figure Europe Medical Ultrasound Probe Sales Volume (K Units) and Growth Rate Forecast (2018-2025)

Figure Europe Medical Ultrasound Probe Revenue and Growth Rate Forecast



(2018-2025)

Figure China Medical Ultrasound Probe Sales Volume (K Units) and Growth Rate Forecast (2018-2025)

Figure China Medical Ultrasound Probe Revenue (Million USD) and Growth Rate Forecast (2018-2025)

Figure Japan Medical Ultrasound Probe Sales Volume (K Units) and Growth Rate Forecast (2018-2025)

Figure Japan Medical Ultrasound Probe Revenue (Million USD) and Growth Rate Forecast (2018-2025)

Figure Southeast Asia Medical Ultrasound Probe Sales Volume (K Units) and Growth Rate Forecast (2018-2025)

Figure Southeast Asia Medical Ultrasound Probe Revenue (Million USD) and Growth Rate Forecast (2018-2025)

Figure India Medical Ultrasound Probe Sales Volume (K Units) and Growth Rate Forecast (2018-2025)

Figure India Medical Ultrasound Probe Revenue (Million USD) and Growth Rate Forecast (2018-2025)

Table Global Medical Ultrasound Probe Sales (K Units) Forecast by Type (2018-2025) Figure Global Medical Ultrasound Probe Sales Volume Market Share Forecast by Type (2018-2025)

Table Global Medical Ultrasound Probe Revenue (Million USD) Forecast by Type (2018-2025)

Figure Global Medical Ultrasound Probe Revenue Market Share Forecast by Type (2018-2025)

Table Global Medical Ultrasound Probe Price (USD/Unit) Forecast by Type (2018-2025) Table Global Medical Ultrasound Probe Sales (K Units) Forecast by Application (2018-2025)

Figure Global Medical Ultrasound Probe Sales Market Share Forecast by Application (2018-2025)

Table Research Programs/Design for This Report

Figure Bottom-up and Top-down Approaches for This Report

Figure Data Triangulation

Table Key Data Information from Secondary Sources

Table Key Data Information from Primary Sources



I would like to order

Product name: Global Medical Ultrasound Probe Sales Market Report 2018

Product link: https://marketpublishers.com/r/G6771DDF7A5EN.html

Price: US\$ 4,000.00 (Single User License / Electronic Delivery)

If you want to order Corporate License or Hard Copy, please, contact our Customer

Service:

info@marketpublishers.com

Payment

First name:

To pay by Credit Card (Visa, MasterCard, American Express, PayPal), please, click button on product page https://marketpublishers.com/r/G6771DDF7A5EN.html

To pay by Wire Transfer, please, fill in your contact details in the form below:

| Last name: | |
|---------------|---------------------------|
| Email: | |
| Company: | |
| Address: | |
| City: | |
| Zip code: | |
| Country: | |
| Tel: | |
| Fax: | |
| Your message: | |
| | |
| | |
| | |
| | **All fields are required |
| | Custumer signature |
| | |
| | |

& Conditions at https://marketpublishers.com/docs/terms.html

and fax the completed form to +44 20 7900 3970

To place an order via fax simply print this form, fill in the information below

Please, note that by ordering from marketpublishers.com you are agreeing to our Terms

Global Medical Ultrasound Probe Sales Market Report 2018