

Global Medical Sensing Electrode Sales Market Report 2018

https://marketpublishers.com/r/GB847937B28EN.html

Date: June 2018

Pages: 119

Price: US\$ 4,000.00 (Single User License)

ID: GB847937B28EN

Abstracts

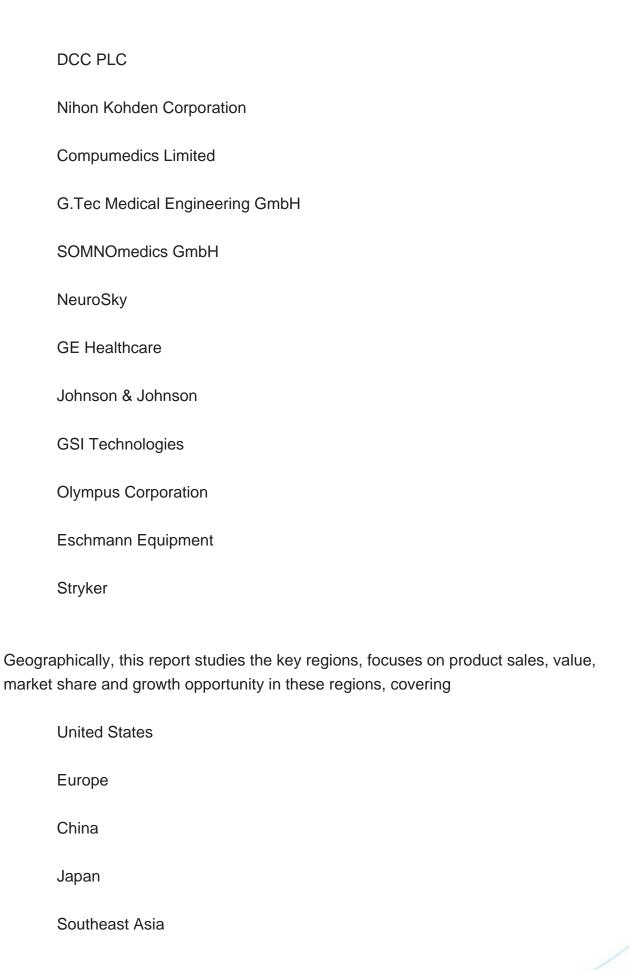
This report studies the global Medical Sensing Electrode market status and forecast, categorizes the global Medical Sensing Electrode market size (value & volume) by key players, type, application, and region.

This report focuses on the top players in North America, Europe, China, Japan, Southeast Asia India and Other regions (Middle East & Africa, Central & South America).

The global Medical Sensing Electrode market is valued at million US\$ in 2017 and will reach million US\$ by the end of 2025, growing at a CAGR of during 2018-2025. The major players covered in this report

Medtronic
Koninklijke Philips N.V.
Ambu
Cognionics, Inc.
Natus Medical Incorporated
3M
Conmed Corporation
Rhythmlink International, LLC

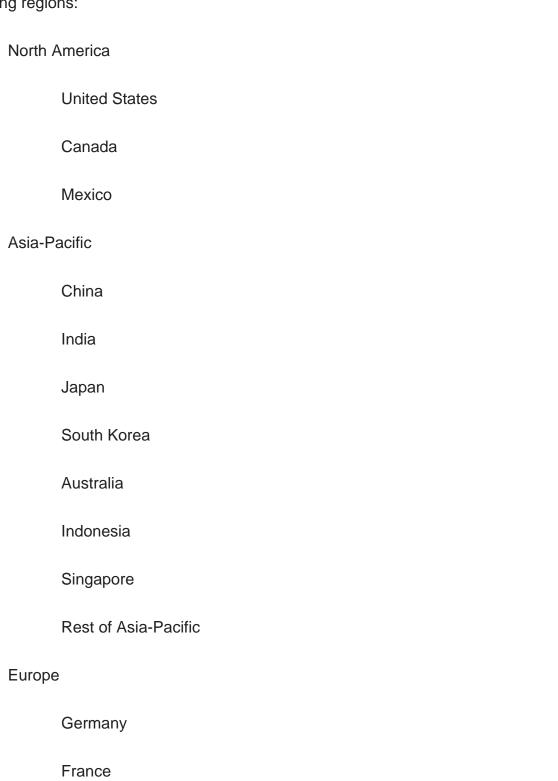






India

We can also provide the customized separate regional or country-level reports, for the following regions:

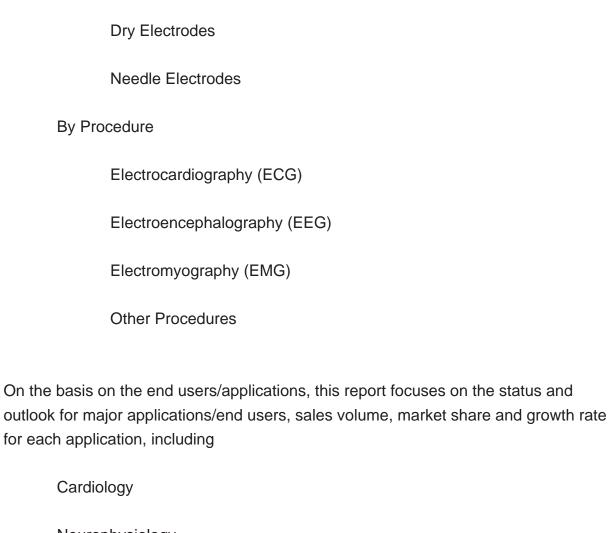


UK









Neurophysiology

Sleep Disorders

Intraoperative monitoring

Other

The study objectives of this report are:

To analyze and study the global Medical Sensing Electrode sales, value, status (2013-2017) and forecast (2018-2025);

To analyze the top players in North America, Europe, China, Japan, Southeast Asia and India, to study the sales, value and market share of top players in these regions.

+44 20 8123 2220 info@marketpublishers.com

Market Publishers

Focuses on the key Medical Sensing Electrode players, to study the sales, value, market share and development plans in future.

Focuses on the global key manufacturers, to define, describe and analyze the market competition landscape, SWOT analysis.

To define, describe and forecast the market by type, application and region.

To analyze the global and key regions market potential and advantage, opportunity and challenge, restraints and risks.

To identify significant trends and factors driving or inhibiting the market growth.

To analyze the opportunities in the market for stakeholders by identifying the high growth segments.

To strategically analyze each submarket with respect to individual growth trend and their contribution to the market

To analyze competitive developments such as expansions, agreements, new product launches, and acquisitions in the market

To strategically profile the key players and comprehensively analyze their growth strategies.

In this study, the years considered to estimate the market size of Medical Sensing Electrode are as follows:

History Year: 2013-2017

Base Year: 2017

Estimated Year: 2018

Forecast Year 2018 to 2025

For the data information by region, company, type and application, 2017 is considered



as the base year. Whenever data information was unavailable for the base year, the prior year has been considered.

Key Stakeholders

Medical Sensing Electrode Manufacturers

Medical Sensing Electrode Distributors/Traders/Wholesalers

Medical Sensing Electrode Subcomponent Manufacturers

Industry Association

Downstream Vendors

Available Customizations

With the given market data, QYResearch offers customizations according to the company's specific needs. The following customization options are available for the report:

Regional and country-level analysis of the Medical Sensing Electrode market, by end-use.

Detailed analysis and profiles of additional market players.



Contents

Global Medical Sensing Electrode Sales Market Report 2018

1 MEDICAL SENSING ELECTRODE MARKET OVERVIEW

- 1.1 Product Overview and Scope of Medical Sensing Electrode
- 1.2 Classification of Medical Sensing Electrode by Product Category
- 1.2.1 Global Medical Sensing Electrode Market Size (Sales) Comparison by Type (2013-2025)
- 1.2.2 Global Medical Sensing Electrode Market Size (Sales) Market Share by Type (Product Category) in 2017
 - 1.2.3 Disposable Electrodes
 - 1.2.4 Reusable Electrodes
- 1.3 Global Medical Sensing Electrode Market by Application/End Users
- 1.3.1 Global Medical Sensing Electrode Sales (Volume) and Market Share Comparison by Application (2013-2025)
 - 1.3.1 Cardiology
 - 1.3.2 Neurophysiology
 - 1.3.3 Sleep Disorders
 - 1.3.4 Intraoperative monitoring
 - 1.3.5 Other
- 1.4 Global Medical Sensing Electrode Market by Region
- 1.4.1 Global Medical Sensing Electrode Market Size (Value) Comparison by Region (2013-2025)
 - 1.4.2 United States Medical Sensing Electrode Status and Prospect (2013-2025)
 - 1.4.3 Europe Medical Sensing Electrode Status and Prospect (2013-2025)
 - 1.4.4 China Medical Sensing Electrode Status and Prospect (2013-2025)
 - 1.4.5 Japan Medical Sensing Electrode Status and Prospect (2013-2025)
 - 1.4.6 Southeast Asia Medical Sensing Electrode Status and Prospect (2013-2025)
 - 1.4.7 India Medical Sensing Electrode Status and Prospect (2013-2025)
- 1.5 Global Market Size (Value and Volume) of Medical Sensing Electrode (2013-2025)
- 1.5.1 Global Medical Sensing Electrode Sales and Growth Rate (2013-2025)
- 1.5.2 Global Medical Sensing Electrode Revenue and Growth Rate (2013-2025)

2 GLOBAL MEDICAL SENSING ELECTRODE COMPETITION BY PLAYERS/SUPPLIERS, TYPE AND APPLICATION

2.1 Global Medical Sensing Electrode Market Competition by Players/Suppliers



- 2.1.1 Global Medical Sensing Electrode Sales and Market Share of Key Players/Suppliers (2013-2018)
- 2.1.2 Global Medical Sensing Electrode Revenue and Share by Players/Suppliers (2013-2018)
- 2.2 Global Medical Sensing Electrode (Volume and Value) by Type
- 2.2.1 Global Medical Sensing Electrode Sales and Market Share by Type (2013-2018)
- 2.2.2 Global Medical Sensing Electrode Revenue and Market Share by Type (2013-2018)
- 2.3 Global Medical Sensing Electrode (Volume and Value) by Region
- 2.3.1 Global Medical Sensing Electrode Sales and Market Share by Region (2013-2018)
- 2.3.2 Global Medical Sensing Electrode Revenue and Market Share by Region (2013-2018)
- 2.4 Global Medical Sensing Electrode (Volume) by Application

3 UNITED STATES MEDICAL SENSING ELECTRODE (VOLUME, VALUE AND SALES PRICE)

- 3.1 United States Medical Sensing Electrode Sales and Value (2013-2018)
 - 3.1.1 United States Medical Sensing Electrode Sales and Growth Rate (2013-2018)
- 3.1.2 United States Medical Sensing Electrode Revenue and Growth Rate (2013-2018)
- 3.1.3 United States Medical Sensing Electrode Sales Price Trend (2013-2018)
- 3.2 United States Medical Sensing Electrode Sales Volume and Market Share by Players (2013-2018)
- 3.3 United States Medical Sensing Electrode Sales Volume and Market Share by Type (2013-2018)
- 3.4 United States Medical Sensing Electrode Sales Volume and Market Share by Application (2013-2018)

4 EUROPE MEDICAL SENSING ELECTRODE (VOLUME, VALUE AND SALES PRICE)

- 4.1 Europe Medical Sensing Electrode Sales and Value (2013-2018)
 - 4.1.1 Europe Medical Sensing Electrode Sales and Growth Rate (2013-2018)
 - 4.1.2 Europe Medical Sensing Electrode Revenue and Growth Rate (2013-2018)
 - 4.1.3 Europe Medical Sensing Electrode Sales Price Trend (2013-2018)
- 4.2 Europe Medical Sensing Electrode Sales Volume and Market Share by Players (2013-2018)



- 4.3 Europe Medical Sensing Electrode Sales Volume and Market Share by Type (2013-2018)
- 4.4 Europe Medical Sensing Electrode Sales Volume and Market Share by Application (2013-2018)

5 CHINA MEDICAL SENSING ELECTRODE (VOLUME, VALUE AND SALES PRICE)

- 5.1 China Medical Sensing Electrode Sales and Value (2013-2018)
- 5.1.1 China Medical Sensing Electrode Sales and Growth Rate (2013-2018)
- 5.1.2 China Medical Sensing Electrode Revenue and Growth Rate (2013-2018)
- 5.1.3 China Medical Sensing Electrode Sales Price Trend (2013-2018)
- 5.2 China Medical Sensing Electrode Sales Volume and Market Share by Players (2013-2018)
- 5.3 China Medical Sensing Electrode Sales Volume and Market Share by Type (2013-2018)
- 5.4 China Medical Sensing Electrode Sales Volume and Market Share by Application (2013-2018)

6 JAPAN MEDICAL SENSING ELECTRODE (VOLUME, VALUE AND SALES PRICE)

- 6.1 Japan Medical Sensing Electrode Sales and Value (2013-2018)
 - 6.1.1 Japan Medical Sensing Electrode Sales and Growth Rate (2013-2018)
 - 6.1.2 Japan Medical Sensing Electrode Revenue and Growth Rate (2013-2018)
 - 6.1.3 Japan Medical Sensing Electrode Sales Price Trend (2013-2018)
- 6.2 Japan Medical Sensing Electrode Sales Volume and Market Share by Players (2013-2018)
- 6.3 Japan Medical Sensing Electrode Sales Volume and Market Share by Type (2013-2018)
- 6.4 Japan Medical Sensing Electrode Sales Volume and Market Share by Application (2013-2018)

7 SOUTHEAST ASIA MEDICAL SENSING ELECTRODE (VOLUME, VALUE AND SALES PRICE)

- 7.1 Southeast Asia Medical Sensing Electrode Sales and Value (2013-2018)
 - 7.1.1 Southeast Asia Medical Sensing Electrode Sales and Growth Rate (2013-2018)
- 7.1.2 Southeast Asia Medical Sensing Electrode Revenue and Growth Rate (2013-2018)
- 7.1.3 Southeast Asia Medical Sensing Electrode Sales Price Trend (2013-2018)



- 7.2 Southeast Asia Medical Sensing Electrode Sales Volume and Market Share by Players (2013-2018)
- 7.3 Southeast Asia Medical Sensing Electrode Sales Volume and Market Share by Type (2013-2018)
- 7.4 Southeast Asia Medical Sensing Electrode Sales Volume and Market Share by Application (2013-2018)

8 INDIA MEDICAL SENSING ELECTRODE (VOLUME, VALUE AND SALES PRICE)

- 8.1 India Medical Sensing Electrode Sales and Value (2013-2018)
 - 8.1.1 India Medical Sensing Electrode Sales and Growth Rate (2013-2018)
 - 8.1.2 India Medical Sensing Electrode Revenue and Growth Rate (2013-2018)
 - 8.1.3 India Medical Sensing Electrode Sales Price Trend (2013-2018)
- 8.2 India Medical Sensing Electrode Sales Volume and Market Share by Players (2013-2018)
- 8.3 India Medical Sensing Electrode Sales Volume and Market Share by Type (2013-2018)
- 8.4 India Medical Sensing Electrode Sales Volume and Market Share by Application (2013-2018)

9 GLOBAL MEDICAL SENSING ELECTRODE PLAYERS/SUPPLIERS PROFILES AND SALES DATA

- 9.1 Medtronic
 - 9.1.1 Company Basic Information, Manufacturing Base and Competitors
 - 9.1.2 Medical Sensing Electrode Product Category, Application and Specification
 - 9.1.2.1 Product A
 - 9.1.2.2 Product B
- 9.1.3 Medtronic Medical Sensing Electrode Sales, Revenue, Price and Gross Margin (2013-2018)
 - 9.1.4 Main Business/Business Overview
- 9.2 Koninklijke Philips N.V.
 - 9.2.1 Company Basic Information, Manufacturing Base and Competitors
 - 9.2.2 Medical Sensing Electrode Product Category, Application and Specification
 - 9.2.2.1 Product A
 - 9.2.2.2 Product B
- 9.2.3 Koninklijke Philips N.V. Medical Sensing Electrode Sales, Revenue, Price and Gross Margin (2013-2018)
 - 9.2.4 Main Business/Business Overview



- 9.3 Ambu
 - 9.3.1 Company Basic Information, Manufacturing Base and Competitors
 - 9.3.2 Medical Sensing Electrode Product Category, Application and Specification
 - 9.3.2.1 Product A
 - 9.3.2.2 Product B
- 9.3.3 Ambu Medical Sensing Electrode Sales, Revenue, Price and Gross Margin (2013-2018)
 - 9.3.4 Main Business/Business Overview
- 9.4 Cognionics, Inc.
 - 9.4.1 Company Basic Information, Manufacturing Base and Competitors
 - 9.4.2 Medical Sensing Electrode Product Category, Application and Specification
 - 9.4.2.1 Product A
 - 9.4.2.2 Product B
- 9.4.3 Cognionics, Inc. Medical Sensing Electrode Sales, Revenue, Price and Gross Margin (2013-2018)
 - 9.4.4 Main Business/Business Overview
- 9.5 Natus Medical Incorporated
 - 9.5.1 Company Basic Information, Manufacturing Base and Competitors
 - 9.5.2 Medical Sensing Electrode Product Category, Application and Specification
 - 9.5.2.1 Product A
 - 9.5.2.2 Product B
- 9.5.3 Natus Medical Incorporated Medical Sensing Electrode Sales, Revenue, Price and Gross Margin (2013-2018)
 - 9.5.4 Main Business/Business Overview
- 9.6 3M
 - 9.6.1 Company Basic Information, Manufacturing Base and Competitors
 - 9.6.2 Medical Sensing Electrode Product Category, Application and Specification
 - 9.6.2.1 Product A
 - 9.6.2.2 Product B
- 9.6.3 3M Medical Sensing Electrode Sales, Revenue, Price and Gross Margin (2013-2018)
 - 9.6.4 Main Business/Business Overview
- 9.7 Conmed Corporation
- 9.7.1 Company Basic Information, Manufacturing Base and Competitors
- 9.7.2 Medical Sensing Electrode Product Category, Application and Specification
 - 9.7.2.1 Product A
 - 9.7.2.2 Product B
- 9.7.3 Conmed Corporation Medical Sensing Electrode Sales, Revenue, Price and Gross Margin (2013-2018)



- 9.7.4 Main Business/Business Overview
- 9.8 Rhythmlink International, LLC
 - 9.8.1 Company Basic Information, Manufacturing Base and Competitors
 - 9.8.2 Medical Sensing Electrode Product Category, Application and Specification
 - 9.8.2.1 Product A
 - 9.8.2.2 Product B
- 9.8.3 Rhythmlink International, LLC Medical Sensing Electrode Sales, Revenue, Price and Gross Margin (2013-2018)
 - 9.8.4 Main Business/Business Overview
- 9.9 DCC PLC
 - 9.9.1 Company Basic Information, Manufacturing Base and Competitors
 - 9.9.2 Medical Sensing Electrode Product Category, Application and Specification
 - 9.9.2.1 Product A
 - 9.9.2.2 Product B
- 9.9.3 DCC PLC Medical Sensing Electrode Sales, Revenue, Price and Gross Margin (2013-2018)
 - 9.9.4 Main Business/Business Overview
- 9.10 Nihon Kohden Corporation
 - 9.10.1 Company Basic Information, Manufacturing Base and Competitors
 - 9.10.2 Medical Sensing Electrode Product Category, Application and Specification
 - 9.10.2.1 Product A
 - 9.10.2.2 Product B
- 9.10.3 Nihon Kohden Corporation Medical Sensing Electrode Sales, Revenue, Price and Gross Margin (2013-2018)
 - 9.10.4 Main Business/Business Overview
- 9.11 Compumedics Limited
- 9.12 G.Tec Medical Engineering GmbH
- 9.13 SOMNOmedics GmbH
- 9.14 NeuroSky
- 9.15 GE Healthcare
- 9.16 Johnson & Johnson
- 9.17 GSI Technologies
- 9.18 Olympus Corporation
- 9.19 Eschmann Equipment
- 9.20 Stryker

10 MEDICAL SENSING ELECTRODE MAUFACTURING COST ANALYSIS

10.1 Medical Sensing Electrode Key Raw Materials Analysis



- 10.1.1 Key Raw Materials
- 10.1.2 Price Trend of Key Raw Materials
- 10.1.3 Key Suppliers of Raw Materials
- 10.1.4 Market Concentration Rate of Raw Materials
- 10.2 Proportion of Manufacturing Cost Structure
 - 10.2.1 Raw Materials
 - 10.2.2 Labor Cost
- 10.2.3 Manufacturing Process Analysis of Medical Sensing Electrode
- 10.3 Manufacturing Process Analysis of Medical Sensing Electrode

11 INDUSTRIAL CHAIN, SOURCING STRATEGY AND DOWNSTREAM BUYERS

- 11.1 Medical Sensing Electrode Industrial Chain Analysis
- 11.2 Upstream Raw Materials Sourcing
- 11.3 Raw Materials Sources of Medical Sensing Electrode Major Manufacturers in 2017
- 11.4 Downstream Buyers

12 MARKETING STRATEGY ANALYSIS, DISTRIBUTORS/TRADERS

- 12.1 Marketing Channel
 - 12.1.1 Direct Marketing
 - 12.1.2 Indirect Marketing
 - 12.1.3 Marketing Channel Development Trend
- 12.2 Market Positioning
 - 12.2.1 Pricing Strategy
 - 12.2.2 Brand Strategy
 - 12.2.3 Target Client
- 12.3 Distributors/Traders List

13 MARKET EFFECT FACTORS ANALYSIS

- 13.1 Technology Progress/Risk
 - 13.1.1 Substitutes Threat
 - 13.1.2 Technology Progress in Related Industry
- 13.2 Consumer Needs/Customer Preference Change
- 13.3 Economic/Political Environmental Change

14 GLOBAL MEDICAL SENSING ELECTRODE MARKET FORECAST (2018-2025)



- 14.1 Global Medical Sensing Electrode Sales Volume, Revenue and Price Forecast (2018-2025)
- 14.1.1 Global Medical Sensing Electrode Sales Volume and Growth Rate Forecast (2018-2025)
- 14.1.2 Global Medical Sensing Electrode Revenue and Growth Rate Forecast (2018-2025)
- 14.1.3 Global Medical Sensing Electrode Price and Trend Forecast (2018-2025)
- 14.2 Global Medical Sensing Electrode Sales Volume, Revenue and Growth Rate Forecast by Region (2018-2025)
- 14.2.1 Global Medical Sensing Electrode Sales Volume and Growth Rate Forecast by Regions (2018-2025)
- 14.2.2 Global Medical Sensing Electrode Revenue and Growth Rate Forecast by Regions (2018-2025)
- 14.2.3 United States Medical Sensing Electrode Sales Volume, Revenue and Growth Rate Forecast (2018-2025)
- 14.2.4 Europe Medical Sensing Electrode Sales Volume, Revenue and Growth Rate Forecast (2018-2025)
- 14.2.5 China Medical Sensing Electrode Sales Volume, Revenue and Growth Rate Forecast (2018-2025)
- 14.2.6 Japan Medical Sensing Electrode Sales Volume, Revenue and Growth Rate Forecast (2018-2025)
- 14.2.7 Southeast Asia Medical Sensing Electrode Sales Volume, Revenue and Growth Rate Forecast (2018-2025)
- 14.2.8 India Medical Sensing Electrode Sales Volume, Revenue and Growth Rate Forecast (2018-2025)
- 14.3 Global Medical Sensing Electrode Sales Volume, Revenue and Price Forecast by Type (2018-2025)
 - 14.3.1 Global Medical Sensing Electrode Sales Forecast by Type (2018-2025)
 - 14.3.2 Global Medical Sensing Electrode Revenue Forecast by Type (2018-2025)
 - 14.3.3 Global Medical Sensing Electrode Price Forecast by Type (2018-2025)
- 14.4 Global Medical Sensing Electrode Sales Volume Forecast by Application (2018-2025)

15 RESEARCH FINDINGS AND CONCLUSION

16 APPENDIX

- 16.1 Methodology/Research Approach
 - 16.1.1 Research Programs/Design



- 16.1.2 Market Size Estimation
- 16.1.3 Market Breakdown and Data Triangulation
- 16.2 Data Source
 - 16.2.1 Secondary Sources
 - 16.2.2 Primary Sources
- 16.3 Disclaimer

The report requires updating with new data and is sent in 2-3 business days after order is placed.



List Of Tables

LIST OF TABLES AND FIGURES

Figure Product Picture of Medical Sensing Electrode

Figure Global Medical Sensing Electrode Sales Volume Comparison (K Units) by Type (2013-2025)

Figure Global Medical Sensing Electrode Sales Volume Market Share by Type (Product Category) in 2017

Figure Disposable Electrodes Product Picture

Figure Reusable Electrodes Product Picture

Figure Global Medical Sensing Electrode Sales Comparison (K Units) by Application (2013-2025)

Figure Global Sales Market Share of Medical Sensing Electrode by Application in 2017 Figure Cardiology Examples

Table Key Downstream Customer in Cardiology

Figure Neurophysiology Examples

Table Key Downstream Customer in Neurophysiology

Figure Sleep Disorders Examples

Table Key Downstream Customer in Sleep Disorders

Figure Intraoperative monitoring Examples

Table Key Downstream Customer in Intraoperative monitoring

Figure Other Examples

Table Key Downstream Customer in Other

Figure Global Medical Sensing Electrode Market Size (Million USD) by Regions (2013-2025)

Figure United States Medical Sensing Electrode Revenue (Million USD) and Growth Rate (2013-2025)

Figure Europe Medical Sensing Electrode Revenue (Million USD) and Growth Rate (2013-2025)

Figure China Medical Sensing Electrode Revenue (Million USD) and Growth Rate (2013-2025)

Figure Japan Medical Sensing Electrode Revenue (Million USD) and Growth Rate (2013-2025)

Figure Southeast Asia Medical Sensing Electrode Revenue (Million USD) and Growth Rate (2013-2025)

Figure India Medical Sensing Electrode Revenue (Million USD) and Growth Rate (2013-2025)

Figure Global Medical Sensing Electrode Sales Volume (K Units) and Growth Rate



(2013-2025)

Figure Global Medical Sensing Electrode Revenue (Million USD) and Growth Rate (2013-2025)

Figure Global Market Major Players Medical Sensing Electrode Sales Volume (K Units) (2013-2018)

Table Global Medical Sensing Electrode Sales (K Units) of Key Players/Suppliers (2013-2018)

Table Global Medical Sensing Electrode Sales Share by Players/Suppliers (2013-2018)

Figure 2017 Medical Sensing Electrode Sales Share by Players/Suppliers

Figure 2017 Medical Sensing Electrode Sales Share by Players/Suppliers

Figure Global Medical Sensing Electrode Revenue (Million USD) by Players/Suppliers (2013-2018)

Table Global Medical Sensing Electrode Revenue (Million USD) by Players/Suppliers (2013-2018)

Table Global Medical Sensing Electrode Revenue Share by Players/Suppliers (2013-2018)

Table 2017 Global Medical Sensing Electrode Revenue Share by Players
Table 2017 Global Medical Sensing Electrode Revenue Share by Players
Table Global Medical Sensing Electrode Sales (K Units) and Market Share by Type
(2013-2018)

Table Global Medical Sensing Electrode Sales Share (K Units) by Type (2013-2018) Figure Sales Market Share of Medical Sensing Electrode by Type (2013-2018) Figure Global Medical Sensing Electrode Sales Growth Rate by Type (2013-2018) Table Global Medical Sensing Electrode Revenue (Million USD) and Market Share by Type (2013-2018)

Table Global Medical Sensing Electrode Revenue Share by Type (2013-2018)
Figure Revenue Market Share of Medical Sensing Electrode by Type (2013-2018)
Figure Global Medical Sensing Electrode Revenue Growth Rate by Type (2013-2018)
Table Global Medical Sensing Electrode Sales Volume (K Units) and Market Share by Region (2013-2018)

Table Global Medical Sensing Electrode Sales Share by Region (2013-2018)
Figure Sales Market Share of Medical Sensing Electrode by Region (2013-2018)
Figure Global Medical Sensing Electrode Sales Growth Rate by Region in 2017
Table Global Medical Sensing Electrode Revenue (Million USD) and Market Share by Region (2013-2018)

Table Global Medical Sensing Electrode Revenue Share (%) by Region (2013-2018) Figure Revenue Market Share of Medical Sensing Electrode by Region (2013-2018) Figure Global Medical Sensing Electrode Revenue Growth Rate by Region in 2017 Table Global Medical Sensing Electrode Revenue (Million USD) and Market Share by



Region (2013-2018)

Table Global Medical Sensing Electrode Revenue Share (%) by Region (2013-2018) Figure Revenue Market Share of Medical Sensing Electrode by Region (2013-2018) Figure Global Medical Sensing Electrode Revenue Market Share by Region in 2017 Table Global Medical Sensing Electrode Sales Volume (K Units) and Market Share by Application (2013-2018)

Table Global Medical Sensing Electrode Sales Share (%) by Application (2013-2018) Figure Sales Market Share of Medical Sensing Electrode by Application (2013-2018) Figure Global Medical Sensing Electrode Sales Market Share by Application (2013-2018)

Figure United States Medical Sensing Electrode Sales (K Units) and Growth Rate (2013-2018)

Figure United States Medical Sensing Electrode Revenue (Million USD) and Growth Rate (2013-2018)

Figure United States Medical Sensing Electrode Sales Price (USD/Unit) Trend (2013-2018)

Table United States Medical Sensing Electrode Sales Volume (K Units) by Players (2013-2018)

Table United States Medical Sensing Electrode Sales Volume Market Share by Players (2013-2018)

Figure United States Medical Sensing Electrode Sales Volume Market Share by Players in 2017

Table United States Medical Sensing Electrode Sales Volume (K Units) by Type (2013-2018)

Table United States Medical Sensing Electrode Sales Volume Market Share by Type (2013-2018)

Figure United States Medical Sensing Electrode Sales Volume Market Share by Type in 2017

Table United States Medical Sensing Electrode Sales Volume (K Units) by Application (2013-2018)

Table United States Medical Sensing Electrode Sales Volume Market Share by Application (2013-2018)

Figure United States Medical Sensing Electrode Sales Volume Market Share by Application in 2017

Figure Europe Medical Sensing Electrode Sales (K Units) and Growth Rate (2013-2018) Figure Europe Medical Sensing Electrode Revenue (Million USD) and Growth Rate (2013-2018)

Figure Europe Medical Sensing Electrode Sales Price (USD/Unit) Trend (2013-2018) Table Europe Medical Sensing Electrode Sales Volume (K Units) by Players



(2013-2018)

Table Europe Medical Sensing Electrode Sales Volume Market Share by Players (2013-2018)

Figure Europe Medical Sensing Electrode Sales Volume Market Share by Players in 2017

Table Europe Medical Sensing Electrode Sales Volume (K Units) by Type (2013-2018) Table Europe Medical Sensing Electrode Sales Volume Market Share by Type (2013-2018)

Figure Europe Medical Sensing Electrode Sales Volume Market Share by Type in 2017 Table Europe Medical Sensing Electrode Sales Volume (K Units) by Application (2013-2018)

Table Europe Medical Sensing Electrode Sales Volume Market Share by Application (2013-2018)

Figure Europe Medical Sensing Electrode Sales Volume Market Share by Application in 2017

Figure China Medical Sensing Electrode Sales (K Units) and Growth Rate (2013-2018) Figure China Medical Sensing Electrode Revenue (Million USD) and Growth Rate (2013-2018)

Figure China Medical Sensing Electrode Sales Price (USD/Unit) Trend (2013-2018)
Table China Medical Sensing Electrode Sales Volume (K Units) by Players (2013-2018)
Table China Medical Sensing Electrode Sales Volume Market Share by Players (2013-2018)

Figure China Medical Sensing Electrode Sales Volume Market Share by Players in 2017

Table China Medical Sensing Electrode Sales Volume (K Units) by Type (2013-2018) Table China Medical Sensing Electrode Sales Volume Market Share by Type (2013-2018)

Figure China Medical Sensing Electrode Sales Volume Market Share by Type in 2017 Table China Medical Sensing Electrode Sales Volume (K Units) by Application (2013-2018)

Table China Medical Sensing Electrode Sales Volume Market Share by Application (2013-2018)

Figure China Medical Sensing Electrode Sales Volume Market Share by Application in 2017

Figure Japan Medical Sensing Electrode Sales (K Units) and Growth Rate (2013-2018) Figure Japan Medical Sensing Electrode Revenue (Million USD) and Growth Rate (2013-2018)

Figure Japan Medical Sensing Electrode Sales Price (USD/Unit) Trend (2013-2018)
Table Japan Medical Sensing Electrode Sales Volume (K Units) by Players (2013-2018)



Table Japan Medical Sensing Electrode Sales Volume Market Share by Players (2013-2018)

Figure Japan Medical Sensing Electrode Sales Volume Market Share by Players in 2017

Table Japan Medical Sensing Electrode Sales Volume (K Units) by Type (2013-2018) Table Japan Medical Sensing Electrode Sales Volume Market Share by Type (2013-2018)

Figure Japan Medical Sensing Electrode Sales Volume Market Share by Type in 2017 Table Japan Medical Sensing Electrode Sales Volume (K Units) by Application (2013-2018)

Table Japan Medical Sensing Electrode Sales Volume Market Share by Application (2013-2018)

Figure Japan Medical Sensing Electrode Sales Volume Market Share by Application in 2017

Figure Southeast Asia Medical Sensing Electrode Sales (K Units) and Growth Rate (2013-2018)

Figure Southeast Asia Medical Sensing Electrode Revenue (Million USD) and Growth Rate (2013-2018)

Figure Southeast Asia Medical Sensing Electrode Sales Price (USD/Unit) Trend (2013-2018)

Table Southeast Asia Medical Sensing Electrode Sales Volume (K Units) by Players (2013-2018)

Table Southeast Asia Medical Sensing Electrode Sales Volume Market Share by Players (2013-2018)

Figure Southeast Asia Medical Sensing Electrode Sales Volume Market Share by Players in 2017

Table Southeast Asia Medical Sensing Electrode Sales Volume (K Units) by Type (2013-2018)

Table Southeast Asia Medical Sensing Electrode Sales Volume Market Share by Type (2013-2018)

Figure Southeast Asia Medical Sensing Electrode Sales Volume Market Share by Type in 2017

Table Southeast Asia Medical Sensing Electrode Sales Volume (K Units) by Application (2013-2018)

Table Southeast Asia Medical Sensing Electrode Sales Volume Market Share by Application (2013-2018)

Figure Southeast Asia Medical Sensing Electrode Sales Volume Market Share by Application in 2017

Figure India Medical Sensing Electrode Sales (K Units) and Growth Rate (2013-2018)



Figure India Medical Sensing Electrode Revenue (Million USD) and Growth Rate (2013-2018)

Figure India Medical Sensing Electrode Sales Price (USD/Unit) Trend (2013-2018)
Table India Medical Sensing Electrode Sales Volume (K Units) by Players (2013-2018)
Table India Medical Sensing Electrode Sales Volume Market Share by Players (2013-2018)

Figure India Medical Sensing Electrode Sales Volume Market Share by Players in 2017 Table India Medical Sensing Electrode Sales Volume (K Units) by Type (2013-2018) Table India Medical Sensing Electrode Sales Volume Market Share by Type (2013-2018)

Figure India Medical Sensing Electrode Sales Volume Market Share by Type in 2017 Table India Medical Sensing Electrode Sales Volume (K Units) by Application (2013-2018)

Table India Medical Sensing Electrode Sales Volume Market Share by Application (2013-2018)

Figure India Medical Sensing Electrode Sales Volume Market Share by Application in 2017

Table Medtronic Basic Information List

Table Medtronic Medical Sensing Electrode Sales (K Units), Revenue (Million USD), Price (USD/Unit) and Gross Margin (2013-2018)

Figure Medtronic Medical Sensing Electrode Sales Growth Rate (2013-2018)

Figure Medtronic Medical Sensing Electrode Sales Global Market Share (2013-2018)

Figure Medtronic Medical Sensing Electrode Revenue Global Market Share (2013-2018)

Table Koninklijke Philips N.V. Basic Information List

Table Koninklijke Philips N.V. Medical Sensing Electrode Sales (K Units), Revenue (Million USD), Price (USD/Unit) and Gross Margin (2013-2018)

Figure Koninklijke Philips N.V. Medical Sensing Electrode Sales Growth Rate (2013-2018)

Figure Koninklijke Philips N.V. Medical Sensing Electrode Sales Global Market Share (2013-2018)

Figure Koninklijke Philips N.V. Medical Sensing Electrode Revenue Global Market Share (2013-2018)

Table Ambu Basic Information List

Table Ambu Medical Sensing Electrode Sales (K Units), Revenue (Million USD), Price (USD/Unit) and Gross Margin (2013-2018)

Figure Ambu Medical Sensing Electrode Sales Growth Rate (2013-2018)

Figure Ambu Medical Sensing Electrode Sales Global Market Share (2013-2018)

Figure Ambu Medical Sensing Electrode Revenue Global Market Share (2013-2018)



Table Cognionics, Inc. Basic Information List

Table Cognionics, Inc. Medical Sensing Electrode Sales (K Units), Revenue (Million USD), Price (USD/Unit) and Gross Margin (2013-2018)

Figure Cognionics, Inc. Medical Sensing Electrode Sales Growth Rate (2013-2018)

Figure Cognionics, Inc. Medical Sensing Electrode Sales Global Market Share (2013-2018)

Figure Cognionics, Inc. Medical Sensing Electrode Revenue Global Market Share (2013-2018)

Table Natus Medical Incorporated Basic Information List

Table Natus Medical Incorporated Medical Sensing Electrode Sales (K Units), Revenue (Million USD), Price (USD/Unit) and Gross Margin (2013-2018)

Figure Natus Medical Incorporated Medical Sensing Electrode Sales Growth Rate (2013-2018)

Figure Natus Medical Incorporated Medical Sensing Electrode Sales Global Market Share (2013-2018)

Figure Natus Medical Incorporated Medical Sensing Electrode Revenue Global Market Share (2013-2018)

Table 3M Basic Information List

Table 3M Medical Sensing Electrode Sales (K Units), Revenue (Million USD), Price (USD/Unit) and Gross Margin (2013-2018)

Figure 3M Medical Sensing Electrode Sales Growth Rate (2013-2018)

Figure 3M Medical Sensing Electrode Sales Global Market Share (2013-2018

Figure 3M Medical Sensing Electrode Revenue Global Market Share (2013-2018)

Table Conmed Corporation Basic Information List

Table Conmed Corporation Medical Sensing Electrode Sales (K Units), Revenue (Million USD), Price (USD/Unit) and Gross Margin (2013-2018)

Figure Conmed Corporation Medical Sensing Electrode Sales Growth Rate (2013-2018)

Figure Conmed Corporation Medical Sensing Electrode Sales Global Market Share (2013-2018)

Figure Conmed Corporation Medical Sensing Electrode Revenue Global Market Share (2013-2018)

Table Rhythmlink International, LLC Basic Information List

Table Rhythmlink International, LLC Medical Sensing Electrode Sales (K Units),

Revenue (Million USD), Price (USD/Unit) and Gross Margin (2013-2018)

Figure Rhythmlink International, LLC Medical Sensing Electrode Sales Growth Rate (2013-2018)

Figure Rhythmlink International, LLC Medical Sensing Electrode Sales Global Market Share (2013-2018

Figure Rhythmlink International, LLC Medical Sensing Electrode Revenue Global



Market Share (2013-2018)

Table DCC PLC Basic Information List

Table DCC PLC Medical Sensing Electrode Sales (K Units), Revenue (Million USD),

Price (USD/Unit) and Gross Margin (2013-2018)

Figure DCC PLC Medical Sensing Electrode Sales Growth Rate (2013-2018)

Figure DCC PLC Medical Sensing Electrode Sales Global Market Share (2013-2018)

Figure DCC PLC Medical Sensing Electrode Revenue Global Market Share (2013-2018)

Table Nihon Kohden Corporation Basic Information List

Table Nihon Kohden Corporation Medical Sensing Electrode Sales (K Units), Revenue (Million USD), Price (USD/Unit) and Gross Margin (2013-2018)

Figure Nihon Kohden Corporation Medical Sensing Electrode Sales Growth Rate (2013-2018)

Figure Nihon Kohden Corporation Medical Sensing Electrode Sales Global Market Share (2013-2018)

Figure Nihon Kohden Corporation Medical Sensing Electrode Revenue Global Market Share (2013-2018)

Table Compumedics Limited Basic Information List

Table G.Tec Medical Engineering GmbH Basic Information List

Table SOMNOmedics GmbH Basic Information List

Table NeuroSky Basic Information List

Table GE Healthcare Basic Information List

Table Johnson & Johnson Basic Information List

Table GSI Technologies Basic Information List

Table Olympus Corporation Basic Information List

Table Eschmann Equipment Basic Information List

Table Stryker Basic Information List

Table Production Base and Market Concentration Rate of Raw Material

Figure Price Trend of Key Raw Materials

Table Key Suppliers of Raw Materials

Figure Manufacturing Cost Structure of Medical Sensing Electrode

Figure Manufacturing Process Analysis of Medical Sensing Electrode

Figure Medical Sensing Electrode Industrial Chain Analysis

Table Raw Materials Sources of Medical Sensing Electrode Major Players in 2017

Table Major Buyers of Medical Sensing Electrode

Table Distributors/Traders List

Figure Global Medical Sensing Electrode Sales Volume (K Units) and Growth Rate Forecast (2018-2025)

Figure Global Medical Sensing Electrode Revenue (Million USD) and Growth Rate



Forecast (2018-2025)

Figure Global Medical Sensing Electrode Price (USD/Unit) and Trend Forecast (2018-2025)

Table Global Medical Sensing Electrode Sales Volume (K Units) Forecast by Regions (2018-2025)

Figure Global Medical Sensing Electrode Sales Volume Market Share Forecast by Regions (2018-2025)

Figure Global Medical Sensing Electrode Sales Volume Market Share Forecast by Regions in 2025

Table Global Medical Sensing Electrode Revenue (Million USD) Forecast by Regions (2018-2025)

Figure Global Medical Sensing Electrode Revenue Market Share Forecast by Regions (2018-2025)

Figure Global Medical Sensing Electrode Revenue Market Share Forecast by Regions in 2025

Figure United States Medical Sensing Electrode Sales Volume (K Units) and Growth Rate Forecast (2018-2025)

Figure United States Medical Sensing Electrode Revenue (Million USD) and Growth Rate Forecast (2018-2025)

Figure Europe Medical Sensing Electrode Sales Volume (K Units) and Growth Rate Forecast (2018-2025)

Figure Europe Medical Sensing Electrode Revenue and Growth Rate Forecast (2018-2025)

Figure China Medical Sensing Electrode Sales Volume (K Units) and Growth Rate Forecast (2018-2025)

Figure China Medical Sensing Electrode Revenue (Million USD) and Growth Rate Forecast (2018-2025)

Figure Japan Medical Sensing Electrode Sales Volume (K Units) and Growth Rate Forecast (2018-2025)

Figure Japan Medical Sensing Electrode Revenue (Million USD) and Growth Rate Forecast (2018-2025)

Figure Southeast Asia Medical Sensing Electrode Sales Volume (K Units) and Growth Rate Forecast (2018-2025)

Figure Southeast Asia Medical Sensing Electrode Revenue (Million USD) and Growth Rate Forecast (2018-2025)

Figure India Medical Sensing Electrode Sales Volume (K Units) and Growth Rate Forecast (2018-2025)

Figure India Medical Sensing Electrode Revenue (Million USD) and Growth Rate Forecast (2018-2025)



Table Global Medical Sensing Electrode Sales (K Units) Forecast by Type (2018-2025) Figure Global Medical Sensing Electrode Sales Volume Market Share Forecast by Type (2018-2025)

Table Global Medical Sensing Electrode Revenue (Million USD) Forecast by Type (2018-2025)

Figure Global Medical Sensing Electrode Revenue Market Share Forecast by Type (2018-2025)

Table Global Medical Sensing Electrode Price (USD/Unit) Forecast by Type (2018-2025)

Table Global Medical Sensing Electrode Sales (K Units) Forecast by Application (2018-2025)

Figure Global Medical Sensing Electrode Sales Market Share Forecast by Application (2018-2025)

Table Research Programs/Design for This Report

Figure Bottom-up and Top-down Approaches for This Report

Figure Data Triangulation

Table Key Data Information from Secondary Sources

Table Key Data Information from Primary Sources



I would like to order

Product name: Global Medical Sensing Electrode Sales Market Report 2018

Product link: https://marketpublishers.com/r/GB847937B28EN.html

Price: US\$ 4,000.00 (Single User License / Electronic Delivery)

If you want to order Corporate License or Hard Copy, please, contact our Customer

Service:

info@marketpublishers.com

Payment

To pay by Credit Card (Visa, MasterCard, American Express, PayPal), please, click button on product page https://marketpublishers.com/r/GB847937B28EN.html

To pay by Wire Transfer, please, fill in your contact details in the form below:

First name:	
Last name:	
Email:	
Company:	
Address:	
City:	
Zip code:	
Country:	
Tel:	
Fax:	
Your message:	
	**All fields are required
	Custumer signature

Please, note that by ordering from marketpublishers.com you are agreeing to our Terms & Conditions at https://marketpublishers.com/docs/terms.html

To place an order via fax simply print this form, fill in the information below and fax the completed form to +44 20 7900 3970