

Global Lectis(Carbohydrate Binding Proteins) Market Research Report 2018

https://marketpublishers.com/r/G777FDA121EEN.html

Date: January 2018

Pages: 119


Price: US\$ 2,900.00 (Single User License)

ID: G777FDA121EEN

Abstracts

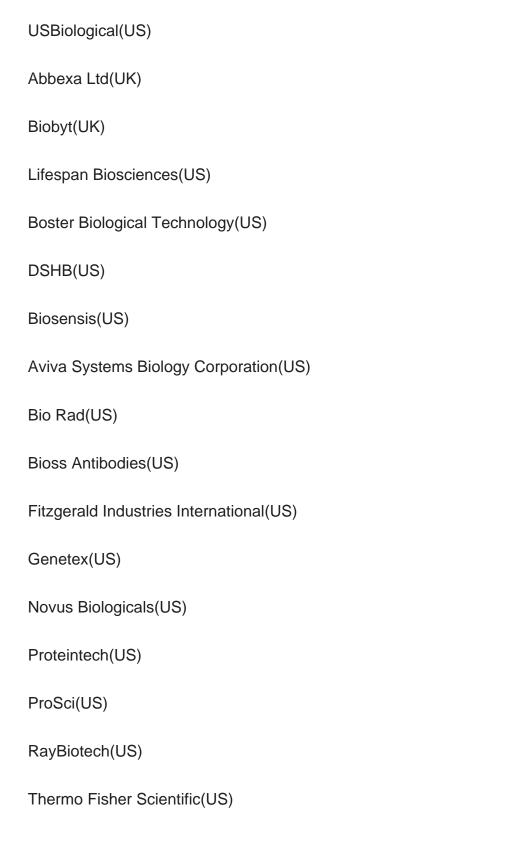
In this report, the global Lectis(Carbohydrate Binding Proteins) market is valued at USD XX million in 2017 and is expected to reach USD XX million by the end of 2025, growing at a CAGR of XX% between 2017 and 2025.

Geographically, this report is segmented into several key Regions, with production, consumption, revenue (million USD), market share and growth rate of Lectis(Carbohydrate Binding Proteins) in these regions, from 2013 to 2025 (forecast), covering



Global Lectis(Carbohydrate Binding Proteins) market competition by top manufacturers, with production, price, revenue (value) and market share for each manufacturer; the top players including

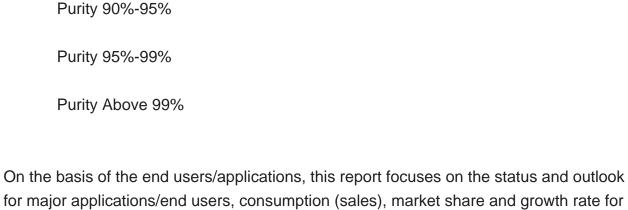




On the basis of product, this report displays the production, revenue, price, market share and growth rate of each type, primarily split into

Purity Below 90%





Biopharmaceutical Companies

Hospitals

each application, including

Bioscience Research Institutions

Others

If you have any special requirements, please let us know and we will offer you the report as you want.



Contents

Global Lectis(Carbohydrate Binding Proteins) Market Research Report 2018

1 LECTIS(CARBOHYDRATE BINDING PROTEINS) MARKET OVERVIEW

- 1.1 Product Overview and Scope of Lectis(Carbohydrate Binding Proteins)
- 1.2 Lectis(Carbohydrate Binding Proteins) Segment by Type (Product Category)
- 1.2.1 Global Lectis(Carbohydrate Binding Proteins) Production and CAGR (%) Comparison by Type (Product Category)(2013-2025)
- 1.2.2 Global Lectis(Carbohydrate Binding Proteins) Production Market Share by Type (Product Category) in 2017
 - 1.2.3 Purity Below 90%
 - 1.2.4 Purity 90%-95%
- 1.2.5 Purity 95%-99%
- 1.2.6 Purity Above 99%
- 1.3 Global Lectis(Carbohydrate Binding Proteins) Segment by Application
- 1.3.1 Lectis(Carbohydrate Binding Proteins) Consumption (Sales) Comparison by Application (2013-2025)
 - 1.3.2 Biopharmaceutical Companies
 - 1.3.3 Hospitals
 - 1.3.4 Bioscience Research Institutions
 - 1.3.5 Others
- 1.4 Global Lectis(Carbohydrate Binding Proteins) Market by Region (2013-2025)
- 1.4.1 Global Lectis(Carbohydrate Binding Proteins) Market Size (Value) and CAGR(%) Comparison by Region (2013-2025)
 - 1.4.2 North America Status and Prospect (2013-2025)
 - 1.4.3 Europe Status and Prospect (2013-2025)
 - 1.4.4 China Status and Prospect (2013-2025)
 - 1.4.5 Japan Status and Prospect (2013-2025)
 - 1.4.6 Southeast Asia Status and Prospect (2013-2025)
 - 1.4.7 India Status and Prospect (2013-2025)
- 1.5 Global Market Size (Value) of Lectis(Carbohydrate Binding Proteins) (2013-2025)
- 1.5.1 Global Lectis(Carbohydrate Binding Proteins) Revenue Status and Outlook (2013-2025)
- 1.5.2 Global Lectis(Carbohydrate Binding Proteins) Capacity, Production Status and Outlook (2013-2025)

2 GLOBAL LECTIS(CARBOHYDRATE BINDING PROTEINS) MARKET



COMPETITION BY MANUFACTURERS

- 2.1 Global Lectis(Carbohydrate Binding Proteins) Capacity, Production and Share by Manufacturers (2013-2018)
- 2.1.1 Global Lectis(Carbohydrate Binding Proteins) Capacity and Share by Manufacturers (2013-2018)
- 2.1.2 Global Lectis(Carbohydrate Binding Proteins) Production and Share by Manufacturers (2013-2018)
- 2.2 Global Lectis(Carbohydrate Binding Proteins) Revenue and Share by Manufacturers (2013-2018)
- 2.3 Global Lectis(Carbohydrate Binding Proteins) Average Price by Manufacturers (2013-2018)
- 2.4 Manufacturers Lectis(Carbohydrate Binding Proteins) Manufacturing Base Distribution, Sales Area and Product Type
- 2.5 Lectis(Carbohydrate Binding Proteins) Market Competitive Situation and Trends
 - 2.5.1 Lectis(Carbohydrate Binding Proteins) Market Concentration Rate
- 2.5.2 Lectis(Carbohydrate Binding Proteins) Market Share of Top 3 and Top 5 Manufacturers
 - 2.5.3 Mergers & Acquisitions, Expansion

3 GLOBAL LECTIS(CARBOHYDRATE BINDING PROTEINS) CAPACITY, PRODUCTION, REVENUE (VALUE) BY REGION (2013-2018)

- 3.1 Global Lectis(Carbohydrate Binding Proteins) Capacity and Market Share by Region (2013-2018)
- 3.2 Global Lectis(Carbohydrate Binding Proteins) Production and Market Share by Region (2013-2018)
- 3.3 Global Lectis(Carbohydrate Binding Proteins) Revenue (Value) and Market Share by Region (2013-2018)
- 3.4 Global Lectis(Carbohydrate Binding Proteins) Capacity, Production, Revenue, Price and Gross Margin (2013-2018)
- 3.5 North America Lectis(Carbohydrate Binding Proteins) Capacity, Production, Revenue, Price and Gross Margin (2013-2018)
- 3.6 Europe Lectis(Carbohydrate Binding Proteins) Capacity, Production, Revenue, Price and Gross Margin (2013-2018)
- 3.7 China Lectis(Carbohydrate Binding Proteins) Capacity, Production, Revenue, Price and Gross Margin (2013-2018)
- 3.8 Japan Lectis(Carbohydrate Binding Proteins) Capacity, Production, Revenue, Price and Gross Margin (2013-2018)



- 3.9 Southeast Asia Lectis(Carbohydrate Binding Proteins) Capacity, Production, Revenue, Price and Gross Margin (2013-2018)
- 3.10 India Lectis(Carbohydrate Binding Proteins) Capacity, Production, Revenue, Price and Gross Margin (2013-2018)

4 GLOBAL LECTIS(CARBOHYDRATE BINDING PROTEINS) SUPPLY (PRODUCTION), CONSUMPTION, EXPORT, IMPORT BY REGION (2013-2018)

- 4.1 Global Lectis(Carbohydrate Binding Proteins) Consumption by Region (2013-2018)
- 4.2 North America Lectis(Carbohydrate Binding Proteins) Production, Consumption, Export, Import (2013-2018)
- 4.3 Europe Lectis(Carbohydrate Binding Proteins) Production, Consumption, Export, Import (2013-2018)
- 4.4 China Lectis(Carbohydrate Binding Proteins) Production, Consumption, Export, Import (2013-2018)
- 4.5 Japan Lectis(Carbohydrate Binding Proteins) Production, Consumption, Export, Import (2013-2018)
- 4.6 Southeast Asia Lectis(Carbohydrate Binding Proteins) Production, Consumption, Export, Import (2013-2018)
- 4.7 India Lectis(Carbohydrate Binding Proteins) Production, Consumption, Export, Import (2013-2018)

5 GLOBAL LECTIS(CARBOHYDRATE BINDING PROTEINS) PRODUCTION, REVENUE (VALUE), PRICE TREND BY TYPE

- 5.1 Global Lectis(Carbohydrate Binding Proteins) Production and Market Share by Type (2013-2018)
- 5.2 Global Lectis(Carbohydrate Binding Proteins) Revenue and Market Share by Type (2013-2018)
- 5.3 Global Lectis(Carbohydrate Binding Proteins) Price by Type (2013-2018)
- 5.4 Global Lectis(Carbohydrate Binding Proteins) Production Growth by Type
 (2013-2018)

6 GLOBAL LECTIS(CARBOHYDRATE BINDING PROTEINS) MARKET ANALYSIS BY APPLICATION

- 6.1 Global Lectis(Carbohydrate Binding Proteins) Consumption and Market Share by Application (2013-2018)
- 6.2 Global Lectis(Carbohydrate Binding Proteins) Consumption Growth Rate by



Application (2013-2018)

- 6.3 Market Drivers and Opportunities
 - 6.3.1 Potential Applications
 - 6.3.2 Emerging Markets/Countries

7 GLOBAL LECTIS(CARBOHYDRATE BINDING PROTEINS) MANUFACTURERS PROFILES/ANALYSIS

- 7.1 USBiological(US)
- 7.1.1 Company Basic Information, Manufacturing Base, Sales Area and Its Competitors
- 7.1.2 Lectis(Carbohydrate Binding Proteins) Product Category, Application and Specification
 - 7.1.2.1 Product A
 - 7.1.2.2 Product B
- 7.1.3 USBiological(US) Lectis(Carbohydrate Binding Proteins) Capacity, Production, Revenue, Price and Gross Margin (2013-2018)
- 7.1.4 Main Business/Business Overview
- 7.2 Abbexa Ltd(UK)
- 7.2.1 Company Basic Information, Manufacturing Base, Sales Area and Its Competitors
- 7.2.2 Lectis(Carbohydrate Binding Proteins) Product Category, Application and Specification
 - 7.2.2.1 Product A
 - 7.2.2.2 Product B
- 7.2.3 Abbexa Ltd(UK) Lectis(Carbohydrate Binding Proteins) Capacity, Production, Revenue, Price and Gross Margin (2013-2018)
 - 7.2.4 Main Business/Business Overview
- 7.3 Biobyt(UK)
- 7.3.1 Company Basic Information, Manufacturing Base, Sales Area and Its Competitors
- 7.3.2 Lectis(Carbohydrate Binding Proteins) Product Category, Application and Specification
 - 7.3.2.1 Product A
 - 7.3.2.2 Product B
- 7.3.3 Biobyt(UK) Lectis(Carbohydrate Binding Proteins) Capacity, Production, Revenue, Price and Gross Margin (2013-2018)
 - 7.3.4 Main Business/Business Overview
- 7.4 Lifespan Biosciences(US)



- 7.4.1 Company Basic Information, Manufacturing Base, Sales Area and Its Competitors
- 7.4.2 Lectis(Carbohydrate Binding Proteins) Product Category, Application and Specification
 - 7.4.2.1 Product A
 - 7.4.2.2 Product B
- 7.4.3 Lifespan Biosciences(US) Lectis(Carbohydrate Binding Proteins) Capacity, Production, Revenue, Price and Gross Margin (2013-2018)
 - 7.4.4 Main Business/Business Overview
- 7.5 Boster Biological Technology(US)
- 7.5.1 Company Basic Information, Manufacturing Base, Sales Area and Its Competitors
- 7.5.2 Lectis(Carbohydrate Binding Proteins) Product Category, Application and Specification
 - 7.5.2.1 Product A
 - 7.5.2.2 Product B
- 7.5.3 Boster Biological Technology(US) Lectis(Carbohydrate Binding Proteins) Capacity, Production, Revenue, Price and Gross Margin (2013-2018)
 - 7.5.4 Main Business/Business Overview
- 7.6 DSHB(US)
- 7.6.1 Company Basic Information, Manufacturing Base, Sales Area and Its Competitors
- 7.6.2 Lectis(Carbohydrate Binding Proteins) Product Category, Application and Specification
 - 7.6.2.1 Product A
 - 7.6.2.2 Product B
- 7.6.3 DSHB(US) Lectis(Carbohydrate Binding Proteins) Capacity, Production, Revenue, Price and Gross Margin (2013-2018)
 - 7.6.4 Main Business/Business Overview
- 7.7 Biosensis(US)
- 7.7.1 Company Basic Information, Manufacturing Base, Sales Area and Its Competitors
- 7.7.2 Lectis(Carbohydrate Binding Proteins) Product Category, Application and Specification
 - 7.7.2.1 Product A
 - 7.7.2.2 Product B
- 7.7.3 Biosensis(US) Lectis(Carbohydrate Binding Proteins) Capacity, Production, Revenue, Price and Gross Margin (2013-2018)
 - 7.7.4 Main Business/Business Overview



- 7.8 Aviva Systems Biology Corporation(US)
- 7.8.1 Company Basic Information, Manufacturing Base, Sales Area and Its Competitors
- 7.8.2 Lectis(Carbohydrate Binding Proteins) Product Category, Application and Specification
 - 7.8.2.1 Product A
 - 7.8.2.2 Product B
- 7.8.3 Aviva Systems Biology Corporation(US) Lectis(Carbohydrate Binding Proteins) Capacity, Production, Revenue, Price and Gross Margin (2013-2018)
 - 7.8.4 Main Business/Business Overview
- 7.9 Bio Rad(US)
- 7.9.1 Company Basic Information, Manufacturing Base, Sales Area and Its Competitors
- 7.9.2 Lectis(Carbohydrate Binding Proteins) Product Category, Application and Specification
 - 7.9.2.1 Product A
 - 7.9.2.2 Product B
- 7.9.3 Bio Rad(US) Lectis(Carbohydrate Binding Proteins) Capacity, Production, Revenue, Price and Gross Margin (2013-2018)
 - 7.9.4 Main Business/Business Overview
- 7.10 Bioss Antibodies(US)
- 7.10.1 Company Basic Information, Manufacturing Base, Sales Area and Its Competitors
- 7.10.2 Lectis(Carbohydrate Binding Proteins) Product Category, Application and Specification
 - 7.10.2.1 Product A
 - 7.10.2.2 Product B
 - 7.10.3 Bioss Antibodies(US) Lectis(Carbohydrate Binding Proteins) Capacity,
- Production, Revenue, Price and Gross Margin (2013-2018)
- 7.10.4 Main Business/Business Overview
- 7.11 Fitzgerald Industries International(US)
- 7.12 Genetex(US)
- 7.13 Novus Biologicals(US)
- 7.14 Proteintech(US)
- 7.15 ProSci(US)
- 7.16 RayBiotech(US)
- 7.17 Thermo Fisher Scientific(US)

8 LECTIS(CARBOHYDRATE BINDING PROTEINS) MANUFACTURING COST



ANALYSIS

- 8.1 Lectis(Carbohydrate Binding Proteins) Key Raw Materials Analysis
 - 8.1.1 Key Raw Materials
 - 8.1.2 Price Trend of Key Raw Materials
 - 8.1.3 Key Suppliers of Raw Materials
 - 8.1.4 Market Concentration Rate of Raw Materials
- 8.2 Proportion of Manufacturing Cost Structure
 - 8.2.1 Raw Materials
 - 8.2.2 Labor Cost
 - 8.2.3 Manufacturing Expenses
- 8.3 Manufacturing Process Analysis of Lectis(Carbohydrate Binding Proteins)

9 INDUSTRIAL CHAIN, SOURCING STRATEGY AND DOWNSTREAM BUYERS

- 9.1 Lectis(Carbohydrate Binding Proteins) Industrial Chain Analysis
- 9.2 Upstream Raw Materials Sourcing
- 9.3 Raw Materials Sources of Lectis(Carbohydrate Binding Proteins) Major Manufacturers in 2017
- 9.4 Downstream Buyers

10 MARKETING STRATEGY ANALYSIS, DISTRIBUTORS/TRADERS

- 10.1 Marketing Channel
 - 10.1.1 Direct Marketing
 - 10.1.2 Indirect Marketing
 - 10.1.3 Marketing Channel Development Trend
- 10.2 Market Positioning
 - 10.2.1 Pricing Strategy
 - 10.2.2 Brand Strategy
 - 10.2.3 Target Client
- 10.3 Distributors/Traders List

11 MARKET EFFECT FACTORS ANALYSIS

- 11.1 Technology Progress/Risk
 - 11.1.1 Substitutes Threat
 - 11.1.2 Technology Progress in Related Industry
- 11.2 Consumer Needs/Customer Preference Change



11.3 Economic/Political Environmental Change

12 GLOBAL LECTIS(CARBOHYDRATE BINDING PROTEINS) MARKET FORECAST (2018-2025)

- 12.1 Global Lectis(Carbohydrate Binding Proteins) Capacity, Production, Revenue Forecast (2018-2025)
- 12.1.1 Global Lectis(Carbohydrate Binding Proteins) Capacity, Production and Growth Rate Forecast (2018-2025)
- 12.1.2 Global Lectis(Carbohydrate Binding Proteins) Revenue and Growth Rate Forecast (2018-2025)
- 12.1.3 Global Lectis(Carbohydrate Binding Proteins) Price and Trend Forecast (2018-2025)
- 12.2 Global Lectis(Carbohydrate Binding Proteins) Production, Consumption, Import and Export Forecast by Region (2018-2025)
- 12.2.1 North America Lectis(Carbohydrate Binding Proteins) Production, Revenue, Consumption, Export and Import Forecast (2018-2025)
- 12.2.2 Europe Lectis(Carbohydrate Binding Proteins) Production, Revenue, Consumption, Export and Import Forecast (2018-2025)
- 12.2.3 China Lectis(Carbohydrate Binding Proteins) Production, Revenue,

Consumption, Export and Import Forecast (2018-2025)

- 12.2.4 Japan Lectis(Carbohydrate Binding Proteins) Production, Revenue,
- Consumption, Export and Import Forecast (2018-2025)
- 12.2.5 Southeast Asia Lectis(Carbohydrate Binding Proteins) Production, Revenue, Consumption, Export and Import Forecast (2018-2025)
- 12.2.6 India Lectis(Carbohydrate Binding Proteins) Production, Revenue, Consumption, Export and Import Forecast (2018-2025)
- 12.3 Global Lectis(Carbohydrate Binding Proteins) Production, Revenue and Price Forecast by Type (2018-2025)
- 12.4 Global Lectis(Carbohydrate Binding Proteins) Consumption Forecast by Application (2018-2025)

13 RESEARCH FINDINGS AND CONCLUSION

14 APPENDIX

- 14.1 Methodology/Research Approach
 - 14.1.1 Research Programs/Design
 - 14.1.2 Market Size Estimation



- 14.1.3 Market Breakdown and Data Triangulation
- 14.2 Data Source
 - 14.2.1 Secondary Sources
 - 14.2.2 Primary Sources
- 14.3 Disclaimer

The report requires updating with new data and is sent in 2-3 business days after order is placed.



List Of Tables

LIST OF TABLES AND FIGURES

Figure Picture of Lectis(Carbohydrate Binding Proteins)

Figure Global Lectis(Carbohydrate Binding Proteins) Production (K Units) and CAGR (%) Comparison by Types (Product Category) (2013-2025)

Figure Global Lectis(Carbohydrate Binding Proteins) Production Market Share by Types (Product Category) in 2017

Figure Product Picture of Purity Below 90%

Table Major Manufacturers of Purity Below 90%

Figure Product Picture of Purity 90%-95%

Table Major Manufacturers of Purity 90%-95%

Figure Product Picture of Purity 95%-99%

Table Major Manufacturers of Purity 95%-99%

Figure Product Picture of Purity Above 99%

Table Major Manufacturers of Purity Above 99%

Figure Global Lectis(Carbohydrate Binding Proteins) Consumption (K Units) by Applications (2013-2025)

Figure Global Lectis(Carbohydrate Binding Proteins) Consumption Market Share by Applications in 2017

Figure Biopharmaceutical Companies Examples

Table Key Downstream Customer in Biopharmaceutical Companies

Figure Hospitals Examples

Table Key Downstream Customer in Hospitals

Figure Bioscience Research Institutions Examples

Table Key Downstream Customer in Bioscience Research Institutions

Figure Others Examples

Table Key Downstream Customer in Others

Figure Global Lectis(Carbohydrate Binding Proteins) Market Size (Million USD),

Comparison (K Units) and CAGR (%) by Regions (2013-2025)

Figure North America Lectis(Carbohydrate Binding Proteins) Revenue (Million USD) and Growth Rate (2013-2025)

Figure Europe Lectis(Carbohydrate Binding Proteins) Revenue (Million USD) and Growth Rate (2013-2025)

Figure China Lectis(Carbohydrate Binding Proteins) Revenue (Million USD) and Growth Rate (2013-2025)

Figure Japan Lectis(Carbohydrate Binding Proteins) Revenue (Million USD) and Growth Rate (2013-2025)



Figure Southeast Asia Lectis(Carbohydrate Binding Proteins) Revenue (Million USD) and Growth Rate (2013-2025)

Figure India Lectis(Carbohydrate Binding Proteins) Revenue (Million USD) and Growth Rate (2013-2025)

Figure Global Lectis(Carbohydrate Binding Proteins) Revenue (Million USD) Status and Outlook (2013-2025)

Figure Global Lectis(Carbohydrate Binding Proteins) Capacity, Production (K Units) Status and Outlook (2013-2025)

Figure Global Lectis(Carbohydrate Binding Proteins) Major Players Product Capacity (K Units) (2013-2018)

Table Global Lectis(Carbohydrate Binding Proteins) Capacity (K Units) of Key Manufacturers (2013-2018)

Table Global Lectis(Carbohydrate Binding Proteins) Capacity Market Share of Key Manufacturers (2013-2018)

Figure Global Lectis(Carbohydrate Binding Proteins) Capacity (K Units) of Key Manufacturers in 2017

Figure Global Lectis(Carbohydrate Binding Proteins) Capacity (K Units) of Key Manufacturers in 2018

Figure Global Lectis(Carbohydrate Binding Proteins) Major Players Product Production (K Units) (2013-2018)

Table Global Lectis(Carbohydrate Binding Proteins) Production (K Units) of Key Manufacturers (2013-2018)

Table Global Lectis(Carbohydrate Binding Proteins) Production Share by Manufacturers (2013-2018)

Figure 2017 Lectis(Carbohydrate Binding Proteins) Production Share by Manufacturers Figure 2017 Lectis(Carbohydrate Binding Proteins) Production Share by Manufacturers Figure Global Lectis(Carbohydrate Binding Proteins) Major Players Product Revenue (Million USD) (2013-2018)

Table Global Lectis(Carbohydrate Binding Proteins) Revenue (Million USD) by Manufacturers (2013-2018)

Table Global Lectis(Carbohydrate Binding Proteins) Revenue Share by Manufacturers (2013-2018)

Table 2017 Global Lectis(Carbohydrate Binding Proteins) Revenue Share by Manufacturers

Table 2018 Global Lectis(Carbohydrate Binding Proteins) Revenue Share by Manufacturers

Table Global Market Lectis(Carbohydrate Binding Proteins) Average Price (USD/Unit) of Key Manufacturers (2013-2018)

Figure Global Market Lectis(Carbohydrate Binding Proteins) Average Price (USD/Unit)



of Key Manufacturers in 2017

Table Manufacturers Lectis(Carbohydrate Binding Proteins) Manufacturing Base Distribution and Sales Area

Table Manufacturers Lectis(Carbohydrate Binding Proteins) Product Category Figure Lectis(Carbohydrate Binding Proteins) Market Share of Top 3 Manufacturers Figure Lectis(Carbohydrate Binding Proteins) Market Share of Top 5 Manufacturers Table Global Lectis(Carbohydrate Binding Proteins) Capacity (K Units) by Region (2013-2018)

Figure Global Lectis(Carbohydrate Binding Proteins) Capacity Market Share by Region (2013-2018)

Figure Global Lectis(Carbohydrate Binding Proteins) Capacity Market Share by Region (2013-2018)

Figure 2017 Global Lectis(Carbohydrate Binding Proteins) Capacity Market Share by Region

Table Global Lectis(Carbohydrate Binding Proteins) Production by Region (2013-2018) Figure Global Lectis(Carbohydrate Binding Proteins) Production (K Units) by Region (2013-2018)

Figure Global Lectis(Carbohydrate Binding Proteins) Production Market Share by Region (2013-2018)

Figure 2017 Global Lectis(Carbohydrate Binding Proteins) Production Market Share by Region

Table Global Lectis(Carbohydrate Binding Proteins) Revenue (Million USD) by Region (2013-2018)

Table Global Lectis(Carbohydrate Binding Proteins) Revenue Market Share by Region (2013-2018)

Figure Global Lectis(Carbohydrate Binding Proteins) Revenue Market Share by Region (2013-2018)

Table 2017 Global Lectis(Carbohydrate Binding Proteins) Revenue Market Share by Region

Figure Global Lectis(Carbohydrate Binding Proteins) Capacity, Production (K Units) and Growth Rate (2013-2018)

Table Global Lectis(Carbohydrate Binding Proteins) Capacity, Production (K Units), Revenue (Million USD), Price (USD/Unit) and Gross Margin (2013-2018)

Table North America Lectis(Carbohydrate Binding Proteins) Capacity, Production (K Units), Revenue (Million USD), Price (USD/Unit) and Gross Margin (2013-2018)

Table Europe Lectis(Carbohydrate Binding Proteins) Capacity, Production (K Units),

Revenue (Million USD), Price (USD/Unit) and Gross Margin (2013-2018)

Table China Lectis(Carbohydrate Binding Proteins) Capacity, Production (K Units), Revenue (Million USD), Price (USD/Unit) and Gross Margin (2013-2018)



Table Japan Lectis(Carbohydrate Binding Proteins) Capacity, Production (K Units), Revenue (Million USD), Price (USD/Unit) and Gross Margin (2013-2018)

Table Southeast Asia Lectis(Carbohydrate Binding Proteins) Capacity, Production (K Units), Revenue (Million USD), Price (USD/Unit) and Gross Margin (2013-2018)

Table India Lectis(Carbohydrate Binding Proteins) Capacity, Production (K Units),

Revenue (Million USD), Price (USD/Unit) and Gross Margin (2013-2018)

Table Global Lectis(Carbohydrate Binding Proteins) Consumption (K Units) Market by Region (2013-2018)

Table Global Lectis(Carbohydrate Binding Proteins) Consumption Market Share by Region (2013-2018)

Figure Global Lectis(Carbohydrate Binding Proteins) Consumption Market Share by Region (2013-2018)

Figure 2017 Global Lectis(Carbohydrate Binding Proteins) Consumption (K Units) Market Share by Region

Table North America Lectis(Carbohydrate Binding Proteins) Production, Consumption, Import & Export (K Units) (2013-2018)

Table Europe Lectis(Carbohydrate Binding Proteins) Production, Consumption, Import & Export (K Units) (2013-2018)

Table China Lectis(Carbohydrate Binding Proteins) Production, Consumption, Import & Export (K Units) (2013-2018)

Table Japan Lectis(Carbohydrate Binding Proteins) Production, Consumption, Import & Export (K Units) (2013-2018)

Table Southeast Asia Lectis(Carbohydrate Binding Proteins) Production, Consumption, Import & Export (K Units) (2013-2018)

Table India Lectis(Carbohydrate Binding Proteins) Production, Consumption, Import & Export (K Units) (2013-2018)

Table Global Lectis(Carbohydrate Binding Proteins) Production (K Units) by Type (2013-2018)

Table Global Lectis(Carbohydrate Binding Proteins) Production Share by Type (2013-2018)

Figure Production Market Share of Lectis(Carbohydrate Binding Proteins) by Type (2013-2018)

Figure 2017 Production Market Share of Lectis(Carbohydrate Binding Proteins) by Type Table Global Lectis(Carbohydrate Binding Proteins) Revenue (Million USD) by Type (2013-2018)

Table Global Lectis(Carbohydrate Binding Proteins) Revenue Share by Type (2013-2018)

Figure Production Revenue Share of Lectis(Carbohydrate Binding Proteins) by Type (2013-2018)



Figure 2017 Revenue Market Share of Lectis(Carbohydrate Binding Proteins) by Type Table Global Lectis(Carbohydrate Binding Proteins) Price (USD/Unit) by Type (2013-2018)

Figure Global Lectis(Carbohydrate Binding Proteins) Production Growth by Type (2013-2018)

Table Global Lectis(Carbohydrate Binding Proteins) Consumption (K Units) by Application (2013-2018)

Table Global Lectis(Carbohydrate Binding Proteins) Consumption Market Share by Application (2013-2018)

Figure Global Lectis(Carbohydrate Binding Proteins) Consumption Market Share by Applications (2013-2018)

Figure Global Lectis(Carbohydrate Binding Proteins) Consumption Market Share by Application in 2017

Table Global Lectis(Carbohydrate Binding Proteins) Consumption Growth Rate by Application (2013-2018)

Figure Global Lectis(Carbohydrate Binding Proteins) Consumption Growth Rate by Application (2013-2018)

Table USBiological(US) Basic Information, Manufacturing Base, Sales Area and Its Competitors

Table USBiological(US) Lectis(Carbohydrate Binding Proteins) Capacity, Production (K Units), Revenue (Million USD), Price (USD/Unit) and Gross Margin (2013-2018) Figure USBiological(US) Lectis(Carbohydrate Binding Proteins) Production Growth Rate (2013-2018)

Figure USBiological(US) Lectis(Carbohydrate Binding Proteins) Production Market Share (2013-2018)

Figure USBiological(US) Lectis(Carbohydrate Binding Proteins) Revenue Market Share (2013-2018)

Table Abbexa Ltd(UK) Basic Information, Manufacturing Base, Sales Area and Its Competitors

Table Abbexa Ltd(UK) Lectis(Carbohydrate Binding Proteins) Capacity, Production (K Units), Revenue (Million USD), Price (USD/Unit) and Gross Margin (2013-2018) Figure Abbexa Ltd(UK) Lectis(Carbohydrate Binding Proteins) Production Growth Rate (2013-2018)

Figure Abbexa Ltd(UK) Lectis(Carbohydrate Binding Proteins) Production Market Share (2013-2018)

Figure Abbexa Ltd(UK) Lectis(Carbohydrate Binding Proteins) Revenue Market Share (2013-2018)

Table Biobyt(UK) Basic Information, Manufacturing Base, Sales Area and Its Competitors



Table Biobyt(UK) Lectis(Carbohydrate Binding Proteins) Capacity, Production (K Units), Revenue (Million USD), Price (USD/Unit) and Gross Margin (2013-2018)

Figure Biobyt(UK) Lectis(Carbohydrate Binding Proteins) Production Growth Rate (2013-2018)

Figure Biobyt(UK) Lectis(Carbohydrate Binding Proteins) Production Market Share (2013-2018)

Figure Biobyt(UK) Lectis(Carbohydrate Binding Proteins) Revenue Market Share (2013-2018)

Table Lifespan Biosciences(US) Basic Information, Manufacturing Base, Sales Area and Its Competitors

Table Lifespan Biosciences(US) Lectis(Carbohydrate Binding Proteins) Capacity, Production (K Units), Revenue (Million USD), Price (USD/Unit) and Gross Margin (2013-2018)

Figure Lifespan Biosciences(US) Lectis(Carbohydrate Binding Proteins) Production Growth Rate (2013-2018)

Figure Lifespan Biosciences(US) Lectis(Carbohydrate Binding Proteins) Production Market Share (2013-2018)

Figure Lifespan Biosciences(US) Lectis(Carbohydrate Binding Proteins) Revenue Market Share (2013-2018)

Table Boster Biological Technology(US) Basic Information, Manufacturing Base, Sales Area and Its Competitors

Table Boster Biological Technology(US) Lectis(Carbohydrate Binding Proteins) Capacity, Production (K Units), Revenue (Million USD), Price (USD/Unit) and Gross Margin (2013-2018)

Figure Boster Biological Technology(US) Lectis(Carbohydrate Binding Proteins) Production Growth Rate (2013-2018)

Figure Boster Biological Technology(US) Lectis(Carbohydrate Binding Proteins) Production Market Share (2013-2018)

Figure Boster Biological Technology(US) Lectis(Carbohydrate Binding Proteins) Revenue Market Share (2013-2018)

Table DSHB(US) Basic Information, Manufacturing Base, Sales Area and Its Competitors

Table DSHB(US) Lectis(Carbohydrate Binding Proteins) Capacity, Production (K Units), Revenue (Million USD), Price (USD/Unit) and Gross Margin (2013-2018)

Figure DSHB(US) Lectis(Carbohydrate Binding Proteins) Production Growth Rate (2013-2018)

Figure DSHB(US) Lectis(Carbohydrate Binding Proteins) Production Market Share (2013-2018)

Figure DSHB(US) Lectis(Carbohydrate Binding Proteins) Revenue Market Share



(2013-2018)

Table Biosensis(US) Basic Information, Manufacturing Base, Sales Area and Its Competitors

Table Biosensis(US) Lectis(Carbohydrate Binding Proteins) Capacity, Production (K Units), Revenue (Million USD), Price (USD/Unit) and Gross Margin (2013-2018) Figure Biosensis(US) Lectis(Carbohydrate Binding Proteins) Production Growth Rate (2013-2018)

Figure Biosensis(US) Lectis(Carbohydrate Binding Proteins) Production Market Share (2013-2018)

Figure Biosensis(US) Lectis(Carbohydrate Binding Proteins) Revenue Market Share (2013-2018)

Table Aviva Systems Biology Corporation(US) Basic Information, Manufacturing Base, Sales Area and Its Competitors

Table Aviva Systems Biology Corporation(US) Lectis(Carbohydrate Binding Proteins) Capacity, Production (K Units), Revenue (Million USD), Price (USD/Unit) and Gross Margin (2013-2018)

Figure Aviva Systems Biology Corporation(US) Lectis(Carbohydrate Binding Proteins) Production Growth Rate (2013-2018)

Figure Aviva Systems Biology Corporation(US) Lectis(Carbohydrate Binding Proteins) Production Market Share (2013-2018)

Figure Aviva Systems Biology Corporation(US) Lectis(Carbohydrate Binding Proteins) Revenue Market Share (2013-2018)

Table Bio Rad(US) Basic Information, Manufacturing Base, Sales Area and Its Competitors

Table Bio Rad(US) Lectis(Carbohydrate Binding Proteins) Capacity, Production (K Units), Revenue (Million USD), Price (USD/Unit) and Gross Margin (2013-2018) Figure Bio Rad(US) Lectis(Carbohydrate Binding Proteins) Production Growth Rate (2013-2018)

Figure Bio Rad(US) Lectis(Carbohydrate Binding Proteins) Production Market Share (2013-2018)

Figure Bio Rad(US) Lectis(Carbohydrate Binding Proteins) Revenue Market Share (2013-2018)

Table Bioss Antibodies(US) Basic Information, Manufacturing Base, Sales Area and Its Competitors

Table Bioss Antibodies(US) Lectis(Carbohydrate Binding Proteins) Capacity, Production (K Units), Revenue (Million USD), Price (USD/Unit) and Gross Margin (2013-2018) Figure Bioss Antibodies(US) Lectis(Carbohydrate Binding Proteins) Production Growth Rate (2013-2018)

Figure Bioss Antibodies(US) Lectis(Carbohydrate Binding Proteins) Production Market



Share (2013-2018)

Figure Bioss Antibodies(US) Lectis(Carbohydrate Binding Proteins) Revenue Market Share (2013-2018)

Table Production Base and Market Concentration Rate of Raw Material

Figure Price Trend of Key Raw Materials

Table Key Suppliers of Raw Materials

Figure Manufacturing Cost Structure of Lectis(Carbohydrate Binding Proteins)

Figure Manufacturing Process Analysis of Lectis(Carbohydrate Binding Proteins)

Figure Lectis(Carbohydrate Binding Proteins) Industrial Chain Analysis

Table Raw Materials Sources of Lectis(Carbohydrate Binding Proteins) Major Manufacturers in 2017

Table Major Buyers of Lectis(Carbohydrate Binding Proteins)

Table Distributors/Traders List

Figure Global Lectis(Carbohydrate Binding Proteins) Capacity, Production (K Units) and Growth Rate Forecast (2018-2025)

Figure Global Lectis(Carbohydrate Binding Proteins) Revenue (Million USD) and Growth Rate Forecast (2018-2025)

Figure Global Lectis(Carbohydrate Binding Proteins) Price (Million USD) and Trend Forecast (2018-2025)

Table Global Lectis(Carbohydrate Binding Proteins) Production (K Units) Forecast by Region (2018-2025)

Figure Global Lectis(Carbohydrate Binding Proteins) Production Market Share Forecast by Region (2018-2025)

Table Global Lectis(Carbohydrate Binding Proteins) Consumption (K Units) Forecast by Region (2018-2025)

Figure Global Lectis(Carbohydrate Binding Proteins) Consumption Market Share Forecast by Region (2018-2025)

Figure North America Lectis(Carbohydrate Binding Proteins) Production (K Units) and Growth Rate Forecast (2018-2025)

Figure North America Lectis(Carbohydrate Binding Proteins) Revenue (Million USD) and Growth Rate Forecast (2018-2025)

Table North America Lectis(Carbohydrate Binding Proteins) Production, Consumption, Export and Import (K Units) Forecast (2018-2025)

Figure Europe Lectis(Carbohydrate Binding Proteins) Production (K Units) and Growth Rate Forecast (2018-2025)

Figure Europe Lectis(Carbohydrate Binding Proteins) Revenue (Million USD) and Growth Rate Forecast (2018-2025)

Table Europe Lectis(Carbohydrate Binding Proteins) Production, Consumption, Export and Import (K Units) Forecast (2018-2025)



Figure China Lectis(Carbohydrate Binding Proteins) Production (K Units) and Growth Rate Forecast (2018-2025)

Figure China Lectis(Carbohydrate Binding Proteins) Revenue (Million USD) and Growth Rate Forecast (2018-2025)

Table China Lectis(Carbohydrate Binding Proteins) Production, Consumption, Export and Import (K Units) Forecast (2018-2025)

Figure Japan Lectis(Carbohydrate Binding Proteins) Production (K Units) and Growth Rate Forecast (2018-2025)

Figure Japan Lectis(Carbohydrate Binding Proteins) Revenue (Million USD) and Growth Rate Forecast (2018-2025)

Table Japan Lectis(Carbohydrate Binding Proteins) Production, Consumption, Export and Import (K Units) Forecast (2018-2025)

Figure Southeast Asia Lectis(Carbohydrate Binding Proteins) Production (K Units) and Growth Rate Forecast (2018-2025)

Figure Southeast Asia Lectis(Carbohydrate Binding Proteins) Revenue (Million USD) and Growth Rate Forecast (2018-2025)

Table Southeast Asia Lectis(Carbohydrate Binding Proteins) Production, Consumption, Export and Import (K Units) Forecast (2018-2025)

Figure India Lectis(Carbohydrate Binding Proteins) Production (K Units) and Growth Rate Forecast (2018-2025)

Figure India Lectis(Carbohydrate Binding Proteins) Revenue (Million USD) and Growth Rate Forecast (2018-2025)

Table India Lectis(Carbohydrate Binding Proteins) Production, Consumption, Export and Import (K Units) Forecast (2018-2025)

Table Global Lectis(Carbohydrate Binding Proteins) Production (K Units) Forecast by Type (2018-2025)

Figure Global Lectis(Carbohydrate Binding Proteins) Production (K Units) Forecast by Type (2018-2025)

Table Global Lectis(Carbohydrate Binding Proteins) Revenue (Million USD) Forecast by Type (2018-2025)

Figure Global Lectis(Carbohydrate Binding Proteins) Revenue Market Share Forecast by Type (2018-2025)

Table Global Lectis(Carbohydrate Binding Proteins) Price Forecast by Type (2018-2025)

Table Global Lectis(Carbohydrate Binding Proteins) Consumption (K Units) Forecast by Application (2018-2025)

Figure Global Lectis(Carbohydrate Binding Proteins) Consumption (K Units) Forecast by Application (2018-2025)

Table Research Programs/Design for This Report



Figure Bottom-up and Top-down Approaches for This Report Figure Data Triangulation Table Key Data Information from Secondary Sources Table Key Data Information from Primary Source



I would like to order

Product name: Global Lectis(Carbohydrate Binding Proteins) Market Research Report 2018

Product link: https://marketpublishers.com/r/G777FDA121EEN.html

Price: US\$ 2,900.00 (Single User License / Electronic Delivery)

If you want to order Corporate License or Hard Copy, please, contact our Customer

Service:

info@marketpublishers.com

Payment

To pay by Credit Card (Visa, MasterCard, American Express, PayPal), please, click button on product page https://marketpublishers.com/r/G777FDA121EEN.html

To pay by Wire Transfer, please, fill in your contact details in the form below:

First name:	
Last name:	
Email:	
Company:	
Address:	
City:	
Zip code:	
Country:	
Tel:	
Fax:	
Your message:	
	**All fields are required
	Custumer signature

Please, note that by ordering from marketpublishers.com you are agreeing to our Terms & Conditions at https://marketpublishers.com/docs/terms.html

To place an order via fax simply print this form, fill in the information below and fax the completed form to +44 20 7900 3970