

# **Global Laptop Sleeves Market Research Report 2016**

https://marketpublishers.com/r/GFBAA835B83EN.html

Date: January 2017

Pages: 137

Price: US\$ 2,955.00 (Single User License)

ID: GFBAA835B83EN

# **Abstracts**

This report studies Laptop Sleeves in Global market, especially in North America, Europe, China, South Asia, Taiwan and India, focuses on top manufacturers in global market, with capacity, production, price, revenue and market share for each manufacturer, covering

acturer, covering
Tucano
HP
RedK
Case Logic
Samsonite
Belkin
Timbuk2
Targus
Fujitsu Siemens
Incase
Toshiba

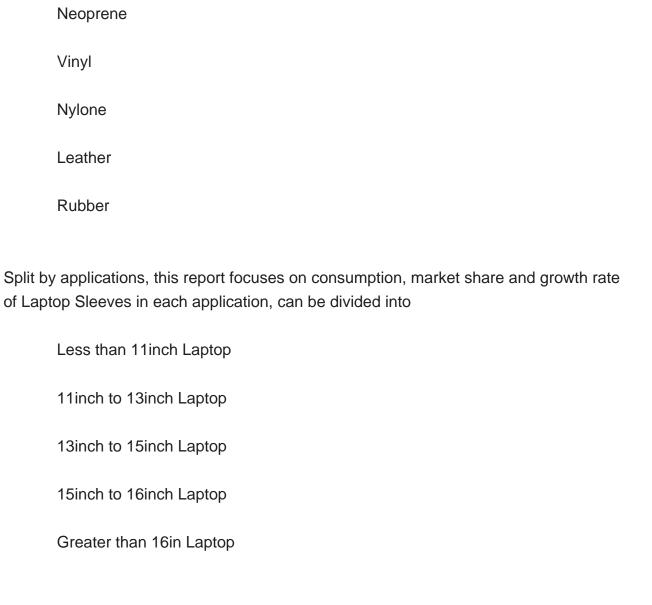
Hadaki



	Lowepro
	IDOO
	Mosiso
	GMYLE
	Swiss Gear
	Icasso
	MCover
	Wenger
product	Segment by Regions, this report splits Global into several key Regions, with tion, consumption, revenue, market share and growth rate of Laptop Sleeves in egions, from 2011 to 2021 (forecast), like
	North America
	China
	Europe
	South Asia
	Taiwan
	India
	Row

Split by Product Types, with production, revenue, price, market share and growth rate of each type, can be divided into







### **Contents**

Global Laptop Sleeves Market Research Report 2016

#### 1 LAPTOP SLEEVES MARKET OVERVIEW

- 1.1 Product Overview and Scope of Laptop Sleeves
- 1.2 Laptop Sleeves Segment by Types
  - 1.2.1 Global Production Market Share of Laptop Sleeves by Types in 2015
  - 1.2.2 Neoprene
  - 1.2.3 Vinyl
  - 1.2.4 Nylone
  - 1.2.5 Leather
  - 1.2.6 Rubber
- 1.3 Laptop Sleeves Segment by Applications
  - 1.3.1 Laptop Sleeves Consumption Market Share by Applications in 2015
  - 1.3.2 Less than 11inch Laptop
  - 1.3.3 11inch to 13inch Laptop
  - 1.3.4 13inch to 15inch Laptop
  - 1.3.5 15inch to 16inch Laptop
  - 1.3.6 Greater than 16in Laptop
- 1.4 Laptop Sleeves Market by Regions
- 1.4.1North America Status and Prospect (2011-2021)
- 1.4.2 China Status and Prospect (2011-2021)
- 1.4.3 Europe Status and Prospect (2011-2021)
- 1.4.4 South Asia Status and Prospect (2011-2021)
- 1.4.5 Taiwan Status and Prospect (2011-2021)
- 1.4.6 India Status and Prospect (2011-2021)
- 1.4.7 Row Status and Prospect (2011-2021)
- 1.5 Global Market Size (Value) of Laptop Sleeves (2011-2021)

#### 2 GLOBAL LAPTOP SLEEVES MARKET COMPETITION BY MANUFACTURERS

- 2.1 Global Laptop Sleeves Capacity, Production and Share by Manufacturers (2015 and 2016)
- 2.2 Global Laptop Sleeves Revenue and Share by Manufacturers (2015 and 2016)
- 2.3 Global Laptop Sleeves Average Price by Manufacturers (2015 and 2016)
- 2.4 Manufacturers Laptop Sleeves Manufacturing Base Distribution, Sales Area, Product Types



- 2.5 Laptop Sleeves Market Competitive Situation and Trends
  - 2.5.1 Laptop Sleeves Market Concentration Rate
  - 2.5.2 Laptop Sleeves Market Share of Top 3 and Top 5 Manufacturers
  - 2.5.3 Mergers & Acquisitions, Expansion

# 3 GLOBAL LAPTOP SLEEVES CAPACITY, PRODUCTION, REVENUE (VALUE) BY REGIONS (2011-2016)

- 3.1 Global Laptop Sleeves Capacity and Market Share by Regions (2011-2016)
- 3.2 Global Laptop Sleeves Production and Market Share by Regions (2011-2016)
- 3.3 Global Laptop Sleeves Revenue (Value) and Market Share by Regions (2011-2016)
- 3.4 Global Laptop Sleeves Capacity, Production, Revenue, Price and Gross Margin (2011-2016)
- 3.5North America Laptop Sleeves Capacity, Production, Revenue, Price and Gross Margin (2011-2016)
- 3.6 Europe Laptop Sleeves Capacity, Production, Revenue, Price and Gross Margin (2011-2016)
- 3.7 China Laptop Sleeves Capacity, Production, Revenue, Price and Gross Margin (2011-2016)
- 3.8 South Asia Laptop Sleeves Capacity, Production, Revenue, Price and Gross Margin (2011-2016)
- 3.9 Taiwan Laptop Sleeves Capacity, Production, Revenue, Price and Gross Margin (2011-2016)
- 3.10 India Laptop Sleeves Capacity, Production, Revenue, Price and Gross Margin (2011-2016)
- 3.11 Row Laptop Sleeves Capacity, Production, Revenue, Price and Gross Margin (2011-2016)

# 4 GLOBAL LAPTOP SLEEVES SUPPLY (PRODUCTION), CONSUMPTION, EXPORT, IMPORT BY REGIONS (2011-2016)

- 4.1 Global Laptop Sleeves Consumption by Regions (2011-2016)
- 4.2North America Laptop Sleeves Production, Consumption, Export, Import by Regions (2011-2016)
- 4.3 Europe Laptop Sleeves Production, Consumption, Export, Import by Regions (2011-2016)
- 4.4 China Laptop Sleeves Production, Consumption, Export, Import by Regions (2011-2016)
- 4.5 South Asia Laptop Sleeves Production, Consumption, Export, Import by Regions



(2011-2016)

- 4.6 Taiwan Laptop Sleeves Production, Consumption, Export, Import by Regions (2011-2016)
- 4.7 India Laptop Sleeves Production, Consumption, Export, Import by Regions (2011-2016)
- 4.8 Row Laptop Sleeves Production, Consumption, Export, Import by Regions (2011-2016)

# 5 GLOBAL LAPTOP SLEEVES PRODUCTION, REVENUE (VALUE), PRICE TREND BY TYPES

- 5.1 Global Laptop Sleeves Production and Market Share by Types (2011-2016)
- 5.2 Global Laptop Sleeves Revenue and Market Share by Types (2011-2016)
- 5.3 Global Laptop Sleeves Price by Type (2011-2016)
- 5.4 Global Laptop Sleeves Production Growth by Type (2011-2016)

#### 6 GLOBAL LAPTOP SLEEVES MARKET ANALYSIS BY APPLICATIONS

- 6.1 Global Laptop Sleeves Consumption and Market Share by Applications (2011-2016)
- 6.2 Global Laptop Sleeves Consumption Growth Rate by Applications (2011-2016)
- 6.3 Market Drivers and Opportunities
  - 6.3.1 Potential Applications
  - 6.3.2 Emerging Markets/Countries

#### 7 GLOBAL LAPTOP SLEEVES MANUFACTURERS PROFILES/ANALYSIS

- 7.1 Tucano
- 7.1.1 Company Basic Information, Manufacturing Base, Sales Area and Its Competitors
  - 7.1.2 Laptop Sleeves Product Types, Application and Specification
  - 7.1.2.1 Type one
  - 7.1.2.2 Type two
- 7.1.3 Tucano Laptop Sleeves Capacity, Production, Revenue, Price and Gross Margin (2015 and 2016)
- 7.2 HP
- 7.2.1 Company Basic Information, Manufacturing Base, Sales Area and Its Competitors
- 7.2.2 Laptop Sleeves Product Types, Application and Specification
  - 7.2.2.1 Type one



7.2.2.2 Type two

7.2.3 HP Laptop Sleeves Capacity, Production, Revenue, Price and Gross Margin (2015 and 2016)

7.3 RedK

7.3.1 Company Basic Information, Manufacturing Base, Sales Area and Its Competitors

7.3.2 Laptop Sleeves Product Types, Application and Specification

7.3.2.1 Type one

7.3.2.2 Type two

7.3.3 RedK Laptop Sleeves Capacity, Production, Revenue, Price and Gross Margin (2015 and 2016)

7.4 Case Logic

7.4.1 Company Basic Information, Manufacturing Base, Sales Area and Its Competitors

7.4.2 Laptop Sleeves Product Types, Application and Specification

7.4.2.1 Type one

7.4.2.2 Type two

7.4.3 Case Logic Laptop Sleeves Capacity, Production, Revenue, Price and Gross Margin (2015 and 2016)

7.5 Samsonite

7.5.1 Company Basic Information, Manufacturing Base, Sales Area and Its Competitors

7.5.2 Laptop Sleeves Product Types, Application and Specification

7.5.2.1 Type one

7.5.2.2 Type two

7.5.3 Samsonite Laptop Sleeves Capacity, Production, Revenue, Price and Gross Margin (2015 and 2016)

7.6 Belkin

7.6.1 Company Basic Information, Manufacturing Base, Sales Area and Its Competitors

7.6.2 Laptop Sleeves Product Types, Application and Specification

7.6.2.1 Type one

7.6.2.2 Type two

7.6.3 Belkin Laptop Sleeves Capacity, Production, Revenue, Price and Gross Margin (2015 and 2016)

7.7 Timbuk2

7.7.1 Company Basic Information, Manufacturing Base, Sales Area and Its Competitors

7.7.2 Laptop Sleeves Product Types, Application and Specification



- 7.7.2.1 Type one
- 7.7.2.2 Type two
- 7.7.3 Timbuk2 Laptop Sleeves Capacity, Production, Revenue, Price and Gross Margin (2015 and 2016)
- 7.8 Targus
- 7.8.1 Company Basic Information, Manufacturing Base, Sales Area and Its Competitors
  - 7.8.2 Laptop Sleeves Product Types, Application and Specification
    - 7.8.2.1 Type one
    - 7.8.2.2 Type two
- 7.8.3 Targus Laptop Sleeves Capacity, Production, Revenue, Price and Gross Margin (2015 and 2016)
- 7.9 Fujitsu Siemens
- 7.9.1 Company Basic Information, Manufacturing Base, Sales Area and Its Competitors
  - 7.9.2 Laptop Sleeves Product Types, Application and Specification
  - 7.9.2.1 Type one
  - 7.9.2.2 Type two
- 7.9.3 Fujitsu Siemens Laptop Sleeves Capacity, Production, Revenue, Price and Gross Margin (2015 and 2016)
- 7.10 Incase
- 7.10.1 Company Basic Information, Manufacturing Base, Sales Area and Its Competitors
  - 7.10.2 Laptop Sleeves Product Types, Application and Specification
    - 7.10.2.1 Type one
    - 7.10.2.2 Type two
- 7.10.3 Incase Laptop Sleeves Capacity, Production, Revenue, Price and Gross Margin (2015 and 2016)
- 7.11 Toshiba
- 7.12 Hadaki
- 7.13 Lowepro
- 7.14 IDOO
- 7.15 Mosiso
- **7.16 GMYLE**
- 7.17 Swiss Gear
- 7.18 Icasso
- 7.19 MCover
- 7.20 Wenger



#### **8 LAPTOP SLEEVES MANUFACTURING COST ANALYSIS**

- 8.1 Laptop Sleeves Key Raw Materials Analysis
  - 8.1.1 Key Raw Materials
  - 8.1.2 Price Trend of Key Raw Materials
  - 8.1.3 Key Suppliers of Raw Materials
  - 8.1.4 Market Concentration Rate of Raw Materials
- 8.2 Proportion of Manufacturing Cost Structure
  - 8.2.1 Raw Materials
  - 8.2.2 Labor Cost
  - 8.2.3 Manufacturing Expenses
- 8.3 Manufacturing Process Analysis of Laptop Sleeves

# 9 11INCH TO 13INCH LAPTOP CHAIN, SOURCING STRATEGY AND DOWNSTREAM BUYERS

- 9.1 Laptop Sleeves 11inch to 13inch Laptop Chain Analysis
- 9.2 Upstream Raw Materials Sourcing
- 9.3 Raw Materials Sources of Laptop Sleeves Major Manufacturers in 2015
- 9.4 Downstream Buyers

### 10 MARKETING STRATEGY ANALYSIS, DISTRIBUTORS/TRADERS

- 10.1 Marketing Channel
  - 10.1.1 Direct Marketing
  - 10.1.2 Indirect Marketing
  - 10.1.3 Marketing Channel Development Trend
- 10.2 Market Positioning
  - 10.2.1 Pricing Strategy
  - 10.2.2 Brand Strategy
  - 10.2.3 Target Client
- 10.3 Distributors/Traders List

#### 11 MARKET EFFECT FACTORS ANALYSIS

- 11.1 Technology Progress/Risk
  - 11.1.1 Substitutes Threat
  - 11.1.2 Technology Progress in Related Industry
- 11.2 Consumer Needs/Customer Preference Change



### 11.3 Economic/Political Environmental Change

### 12 GLOBAL LAPTOP SLEEVES MARKET FORECAST (2016-2021)

- 12.1 Global Laptop Sleeves Capacity, Production, Revenue Forecast (2016-2021)
- 12.2 Global Laptop Sleeves Production, Consumption Forecast by Regions (2016-2021)
- 12.3 Global Laptop Sleeves Production Forecast by Type (2016-2021)
- 12.4 Global Laptop Sleeves Consumption Forecast by Application (2016-2021)
- 12.5 Laptop Sleeves Price Forecast (2016-2021)

#### 13 RESEARCH FINDINGS AND CONCLUSION

#### 14 APPENDIX

Author List
Disclosure Section
Research Methodology
Data Source
Disclaimer

The report requires updating with new data and is sent in 2-3 business days after order is placed.



## **List Of Tables**

#### LIST OF TABLES AND FIGURES

Figure Picture of Laptop Sleeves

Figure Global Production Market Share of Laptop Sleeves by Types in 2015

Table Classification of Laptop Sleeves

Figure Product Picture of Neoprene

Table Major Manufacturers of Neoprene

Figure Product Picture of Vinyl

Table Major Manufacturers of Vinyl

Figure Product Picture of Nylone

Table Major Manufacturers of Nylone

Figure Product Picture of Leather

Table Major Manufacturers of Leather

Figure Product Picture of Rubber

Table Major Manufacturers of Rubber

Table Laptop Sleeves Consumption Market Share by Applications in 2015

Table Applications of Laptop Sleeves

Figure Less than 11inch Laptop Examples

Figure 11inch to 13inch Laptop Examples

Figure 13inch to 15inch Laptop Examples

Figure 15inch to 16inch Laptop Examples

Figure Greater than 16in Laptop Examples

Figure North America Laptop Sleeves Revenue (Million USD) and Growth Rate (2011-2021)

Figure China Laptop Sleeves Revenue (Million USD) and Growth Rate (2011-2021)

Figure Europe Laptop Sleeves Revenue (Million USD) and Growth Rate (2011-2021)

Figure South Asia Laptop Sleeves Revenue (Million USD) and Growth Rate (2011-2021)

Figure Taiwan Laptop Sleeves Revenue (Million USD) and Growth Rate (2011-2021)

Figure India Laptop Sleeves Revenue (Million USD) and Growth Rate (2011-2021)

Figure Row Laptop Sleeves Revenue (Million USD) and Growth Rate (2011-2021)

Figure Global Laptop Sleeves Revenue (Million USD) and Growth Rate (2011-2021)

Table Global Laptop Sleeves Capacity of Key Manufacturers (2015 and 2016)

Table Global Laptop Sleeves Capacity Market Share of Key Manufacturers (2015 and 2016)

Figure Global Laptop Sleeves Capacity of Key Manufacturers in 2015

Figure Global Laptop Sleeves Capacity of Key Manufacturers in 2016



Table Global Laptop Sleeves Production of Key Manufacturers (2015 and 2016)

Table Global Laptop Sleeves Production Share by Manufacturers (2015 and 2016)

Figure 2015 Laptop Sleeves Production Share by Manufacturers

Figure 2016 Laptop Sleeves Production Share by Manufacturers

Table Global Laptop Sleeves Revenue (Million USD) by Manufacturers (2015 and 2016)

Table Global Laptop Sleeves Revenue Share by Manufacturers (2015 and 2016)

Table 2015 Global Laptop Sleeves Revenue Share by Manufacturers

Table 2016 Global Laptop Sleeves Revenue Share by Manufacturers

Table Global Market Laptop Sleeves Average Price of Key Manufacturers (2015 and 2016)

Figure Global Market Laptop Sleeves Average Price of Key Manufacturers in 2015

Table Manufacturers Laptop Sleeves Manufacturing Base Distribution and Sales Area

Table Manufacturers Laptop Sleeves Product Types

Figure Laptop Sleeves Market Share of Top 3 Manufacturers

Figure Laptop Sleeves Market Share of Top 5 Manufacturers

Table Global Laptop Sleeves Capacity by Regions (2011-2016)

Figure Global Laptop Sleeves Capacity Market Share by Regions (2011-2016)

Figure Global Laptop Sleeves Capacity Market Share by Regions (2011-2016)

Figure 2015 Global Laptop Sleeves Capacity Market Share by Regions

Table Global Laptop Sleeves Production by Regions (2011-2016)

Figure Global Laptop Sleeves Production and Market Share by Regions (2011-2016)

Figure Global Laptop Sleeves Production Market Share by Regions (2011-2016)

Figure 2015 Global Laptop Sleeves Production Market Share by Regions

Table Global Laptop Sleeves Revenue by Regions (2011-2016)

Table Global Laptop Sleeves Revenue Market Share by Regions (2011-2016)

Table 2015 Global Laptop Sleeves Revenue Market Share by Regions

Table Global Laptop Sleeves Capacity, Production, Revenue, Price and Gross Margin (2011-2016)

Table North America Laptop Sleeves Capacity, Production, Revenue, Price and Gross Margin (2011-2016)

Table Europe Laptop Sleeves Capacity, Production, Revenue, Price and Gross Margin (2011-2016)

Table China Laptop Sleeves Capacity, Production, Revenue, Price and Gross Margin (2011-2016)

Table South Asia Laptop Sleeves Capacity, Production, Revenue, Price and Gross Margin (2011-2016)

Table Taiwan Laptop Sleeves Capacity, Production, Revenue, Price and Gross Margin (2011-2016)

Table India Laptop Sleeves Capacity, Production, Revenue, Price and Gross Margin



(2011-2016)

Table Row Laptop Sleeves Capacity, Production, Revenue, Price and Gross Margin (2011-2016)

Table Global Laptop Sleeves Consumption Market by Regions (2011-2016)

Table Global Laptop Sleeves Consumption Market Share by Regions (2011-2016)

Figure Global Laptop Sleeves Consumption Market Share by Regions (2011-2016)

Figure 2015 Global Laptop Sleeves Consumption Market Share by Regions

Table North America Laptop Sleeves Production, Consumption, Import & Export (2011-2016)

Table Europe Laptop Sleeves Production, Consumption, Import & Export (2011-2016)

Table China Laptop Sleeves Production, Consumption, Import & Export (2011-2016)

Table South Asia Laptop Sleeves Production, Consumption, Import & Export (2011-2016)

Table Taiwan Laptop Sleeves Production, Consumption, Import & Export (2011-2016)

Table India Laptop Sleeves Production, Consumption, Import & Export (2011-2016)

Table Row Laptop Sleeves Production, Consumption, Import & Export (2011-2016)

Table Global Laptop Sleeves Production by Types (2011-2016)

Table Global Laptop Sleeves Production Share by Types (2011-2016)

Figure Production Market Share of Laptop Sleeves by Types (2011-2016)

Figure 2015 Production Market Share of Laptop Sleeves by Types

Table Global Laptop Sleeves Revenue by Types (2011-2016)

Table Global Laptop Sleeves Revenue Share by Types (2011-2016)

Figure Production Revenue Share of Laptop Sleeves by Types (2011-2016)

Figure 2015 Revenue Market Share of Laptop Sleeves by Types

Table Global Laptop Sleeves Price by Types (2011-2016)

Figure Global Laptop Sleeves Production Growth by Type (2011-2016)

Table Global Laptop Sleeves Consumption by Applications (2011-2016)

Table Global Laptop Sleeves Consumption Market Share by Applications (2011-2016)

Figure Global Laptop Sleeves Consumption Market Share by Applications in 2015

Table Global Laptop Sleeves Consumption Growth Rate by Applications (2011-2016)

Figure Global Laptop Sleeves Consumption Growth Rate by Applications (2011-2016)

Table Tucano Basic Information, Manufacturing Base, Sales Area and Its Competitors

Table Tucano Laptop Sleeves Capacity, Production, Revenue, Price and Gross Margin (2015 and 2016)

Figure Tucano Laptop Sleeves Market Share (2015 and 2016)

Table HP Basic Information, Manufacturing Base, Sales Area and Its Competitors Table HP Laptop Sleeves Capacity, Production, Revenue, Price and Gross Margin (2011-2016)

Figure HP Laptop Sleeves Market Share (2015 and 2016)



Table RedK Basic Information, Manufacturing Base, Sales Area and Its Competitors Table RedK Laptop Sleeves Capacity, Production, Revenue, Price and Gross Margin (2011-2016)

Figure RedKLaptop Sleeves Market Share (2015 and 2016)

Table Case Logic Basic Information, Manufacturing Base, Sales Area and Its Competitors

Table Case Logic Laptop Sleeves Capacity, Production, Revenue, Price and Gross Margin (2011-2016)

Figure Case Logic Laptop Sleeves Market Share (2015 and 2016)

Table Samsonite Basic Information, Manufacturing Base, Sales Area and Its Competitors

Table Samsonite Laptop Sleeves Capacity, Production, Revenue, Price and Gross Margin (2011-2016)

Figure Samsonite Laptop Sleeves Market Share (2015 and 2016)

Table Belkin Basic Information, Manufacturing Base, Sales Area and Its Competitors Table Belkin Laptop Sleeves Capacity, Production, Revenue, Price and Gross Margin (2015 and 2016)

Figure Belkin Laptop Sleeves Market Share (2015 and 2016)

Table Timbuk2 Basic Information, Manufacturing Base, Sales Area and Its Competitors Table Timbuk2 Laptop Sleeves Capacity, Production, Revenue, Price and Gross Margin (2015 and 2016)

Figure Timbuk2 Laptop Sleeves Market Share (2015 and 2016)

Table Targus Basic Information, Manufacturing Base, Sales Area and Its Competitors Table Targus Laptop Sleeves Capacity, Production, Revenue, Price and Gross Margin (2011-2016)

Figure Targus Laptop Sleeves Market Share (2015 and 2016)

Table Fujitsu Siemens Basic Information, Manufacturing Base, Sales Area and Its Competitors

Table Fujitsu Siemens Laptop Sleeves Capacity, Production, Revenue, Price and Gross Margin (2015 and 2016)

Figure Fujitsu Siemens Laptop Sleeves Market Share (2015 and 2016)

Table Incase Basic Information, Manufacturing Base, Sales Area and Its Competitors Table Incase Laptop Sleeves Capacity, Production, Revenue, Price and Gross Margin (2011-2016)

Figure Incase Laptop Sleeves Market Share (2015 and 2016)

Table Production Base and Market Concentration Rate of Raw Material

Figure Price Trend of Key Raw Materials

Table Key Suppliers of Raw Materials

Figure Manufacturing Cost Structure of Laptop Sleeves



Figure Manufacturing Process Analysis of Laptop Sleeves

Figure Laptop Sleeves 11inch to 13inch Laptop Chain Analysis

Table Raw Materials Sources of Laptop Sleeves Major Manufacturers in 2015

Table Major Buyers of Laptop Sleeves

Table Distributors/Traders List

Figure Global Laptop Sleeves Capacity, Production and Growth Rate Forecast (2016-2021)

Figure Global Laptop Sleeves Revenue and Growth Rate Forecast (2016-2021)

Table Global Laptop Sleeves Production Forecast by Regions (2016-2021)

Table Global Laptop Sleeves Consumption Forecast by Regions (2016-2021)

Table Global Laptop Sleeves Production Forecast by Type (2016-2021)

Table Global Laptop Sleeves Consumption Forecast by Application (2016-2021)

1 Laptop Sleeves Market Overview

1.1 Product Overview and Scope of Laptop Sleeves

The computer sleeve can protect the computer against damage, such as scratches, water, dirt and will provide safety padding in case in falls. Sleeves are available in a variety of sizes, materials, colors, and styles.

Figure Picture of Laptop Sleeves

Source: QYR Materials Research Center, Jan. 2017

1.2 Laptop Sleeves Segment by Types

1.2.1 Global Production Market Share of Laptop Sleeves by Types in 2015

Figure Global Production Market Share of Laptop Sleeves by Types in 2015

Source: QYR Materials Research Center, Jan. 2017

Table Classification of Laptop Sleeves

**Types** 

Feature

Description

1

2

3

Source: QYR Materials Research Center, Jan. 2017

1.2.2 Neoprene

Figure Product Picture of Neoprene

Source: QYR Materials Research Center, Jan. 2017

Table Major Manufacturers of Neoprene

Manufacturers

Location of Manufacturing Bases/Factories

1

2



```
3
Source: Above Companies; QYR Materials Research Center, Jan. 2017
 1.2.3 Vinyl
Figure Product Picture of Vinyl
Source: QYR Materials Research Center, Jan. 2017
Table Major Manufacturers of Vinyl
Manufacturers
Location of Manufacturing Bases/Factories
1
2
3
Source: Above Companies; QYR Materials Research Center, Jan. 2017
 1.2.4 Nylone
Figure Product Picture of Nylone
Source: QYR Materials Research Center, Jan. 2017
Table Major Manufacturers of Nylone
Manufacturers
Location of Manufacturing Bases/Factories
1
2
3
Source: Above Companies; QYR Materials Research Center, Jan. 2017
 1.2.5 Leather
Figure Product Picture of Leather
Source: QYR Materials Research Center, Jan. 2017
Table Major Manufacturers of Leather
Manufacturers
Location of Manufacturing Bases/Factories
1
2
3
?
Source: Above Companies; QYR Materials Research Center, Jan. 2017
 1.2.6 Rubber
Figure Product Picture of Rubber
Source: QYR Materials Research Center, Jan. 2017
```



Table Major Manufacturers of Rubber Manufacturers Location of Manufacturing Bases/Factories 2 3 Source: Above Companies; QYR Materials Research Center, Jan. 2017 1.3 Laptop Sleeves Segment by Applications 1.3.1 Laptop Sleeves Consumption Market Share by Applications in 2015 Table Laptop Sleeves Consumption Market Share by Applications in 2015 Source: QYR Materials Research Center, Jan. 2017 Table Applications of Laptop Sleeves **Applications** Feature Description 1 2 3 Source: QYR Materials Research Center, Jan. 2017 1.3.2 Less than 11inch Laptop Less than 11inch Laptop Figure Less than 11inch Laptop Examples Source: QYR Materials Research Center, Jan. 2017 1.3.3 11inch to 13inch Laptop 11inch to 13inch Laptop Figure 11inch to 13inch Laptop Examples Source: QYR Materials Research Center, Jan. 2017 1.3.4 13inch to 15inch Laptop 13inch to 15inch Laptop Figure 13inch to 15inch Laptop Examples Source: QYR Materials Research Center, Jan. 2017 1.3.5 15inch to 16inch Laptop 15inch to 16inch Laptop Figure 15inch to 16inch Laptop Examples Source: QYR Materials Research Center, Jan. 2017 1.3.6 Greater than 16in Laptop Greater than 16in Laptop

Figure Greater than 16in Laptop Examples



Source: QYR Materials Research Center, Jan. 2017

1.4 Laptop Sleeves Market by Regions

1.4.1North America Status and Prospect (2011-2021)

Figure North America Laptop Sleeves Revenue (Million USD) and Growth Rate (2011-2021)

Source: QYR Materials Research Center, Jan. 2017

1.4.2 China Status and Prospect (2011-2021)

Figure China Laptop Sleeves Revenue (Million USD) and Growth Rate (2011-2021)

Source: QYR Materials Research Center, Jan. 2017

1.4.3 Europe Status and Prospect (2011-2021)

Figure Europe Laptop Sleeves Revenue (Million USD) and Growth Rate (2011-2021)

Source: QYR Materials Research Center, Jan. 2017

1.4.4 South Asia Status and Prospect (2011-2021)

Figure South Asia Laptop Sleeves Revenue (Million USD) and Growth Rate (2011-2021)

Source: QYR Materials Research Center, Jan. 2017

1.4.5 Taiwan Status and Prospect (2011-2021)

Figure Taiwan Laptop Sleeves Revenue (Million USD) and Growth Rate (2011-2021)

Source: QYR Materials Research Center, Jan. 2017

1.4.6 India Status and Prospect (2011-2021)

Figure India Laptop Sleeves Revenue (Million USD) and Growth Rate (2011-2021)

Source: QYR Materials Research Center, Jan. 2017

1.4.7 Row Status and Prospect (2011-2021)

Figure Row Laptop Sleeves Revenue (Million USD) and Growth Rate (2011-2021)

Source: QYR Materials Research Center, Jan. 2017

1.5 Global Market Size (Value) of Laptop Sleeves (2011-2021)

Figure Global Laptop Sleeves Revenue (Million USD) and Growth Rate (2011-2021)

Source: QYR Materials Research Center, Jan. 2017

2 Global Laptop Sleeves Market Competition by Manufacturers

2.1 Global Laptop Sleeves Capacity, Production and Share by Manufacturers (2015 and 2016)

Table Global Laptop Sleeves Capacity of Key Manufacturers (2015 and 2016)

Capacity?

2015

2016

Tucano

?

?

HP



?
?
RedK
?
?
Case Logic
?
?
Samsonite
?
?
??
?
Total
?
?
Source: Above companies; QYR Materials Research Center, Jan. 2017
Table Global Laptop Sleeves Capacity Market Share of Key Manufacturers (2015 and
2016)
Capacity?
2015
2016
Tucano
?
?
HP
?
?
RedK
?
?
Case Logic
?
?
Samsonite
?
?
??



```
Total
?
Source: Above companies; QYR Materials Research Center, Jan. 2017
Figure Global Laptop Sleeves Capacity of Key Manufacturers in 2015
Source: Above companies; QYR Materials Research Center, Jan. 2017
Figure Global Laptop Sleeves Capacity of Key Manufacturers in 2016
Source: Above companies; QYR Materials Research Center, Jan. 2017
Table Global Laptop Sleeves Production of Key Manufacturers (2015 and 2016)
Production?
2015
2016
Tucano
?
?
HP
?
?
RedK
?
?
Case Logic
?
?
Samsonite
?
?
??
?
Total
?
Source: Above companies; QYR Materials Research Center, Jan. 2017
Table Global Laptop Sleeves Production Share by Manufacturers (2015 and 2016)
Production Share
2015
2016
Tucano
```

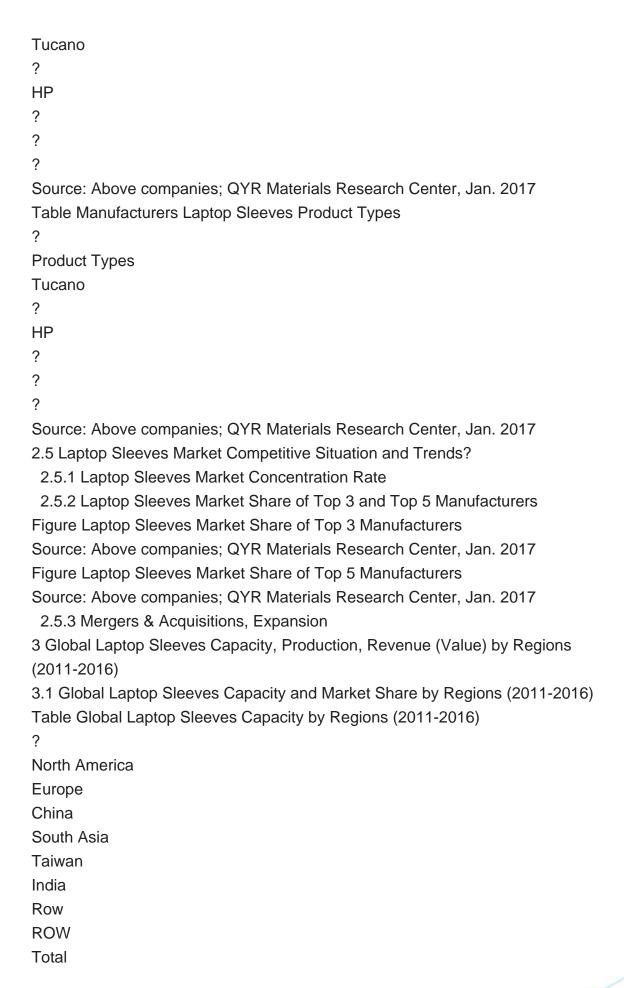


```
?
HP
?
?
??
?
Total
?
?
Source: Above companies; QYR Materials Research Center, Jan. 2017
Figure 2015 Laptop Sleeves Production Share by Manufacturers
Source: Above companies; QYR Materials Research Center, Jan. 2017
Figure 2016 Laptop Sleeves Production Share by Manufacturers
Source: Above companies; QYR Materials Research Center, Jan. 2017
2.2 Global Laptop Sleeves Revenue and Share by Manufacturers (2015 and 2016)
Table Global Laptop Sleeves Revenue (Million USD) by Manufacturers (2015 and 2016)
Revenue?
2015
2016
Tucano
?
HP
?
?
??
Total
?
?
Source: Above companies; QYR Materials Research Center, Jan. 2017
Table Global Laptop Sleeves Revenue Share by Manufacturers (2015 and 2016)
Revenue Share?
2015
2016
Tucano
?
?
HP
```



```
?
?
??
?
Total
?
Source: Above companies; QYR Materials Research Center, Jan. 2017
Table 2015 Global Laptop Sleeves Revenue Share by Manufacturers
Source: Above companies; QYR Materials Research Center, Jan. 2017
Table 2016 Global Laptop Sleeves Revenue Share by Manufacturers
Source: Above companies; QYR Materials Research Center, Jan. 2017
2.3 Global Laptop Sleeves Average Price by Manufacturers (2015 and 2016)
Table Global Market Laptop Sleeves Average Price of Key Manufacturers (2015 and
2016)
?
2015
2016
Tucano
?
?
HP
?
?
?
?
Total
?
?
Source: Above companies; QYR Materials Research Center, Jan. 2017
Figure Global Market Laptop Sleeves Average Price of Key Manufacturers in 2015
Source: Above companies; QYR Materials Research Center, Jan. 2017
2.4 Manufacturers Laptop Sleeves Manufacturing Base Distribution, Sales Area,
Product Types
Table Manufacturers Laptop Sleeves Manufacturing Base Distribution and Sales Area
?
Manufacturing Base Distribution
Sales Area
```

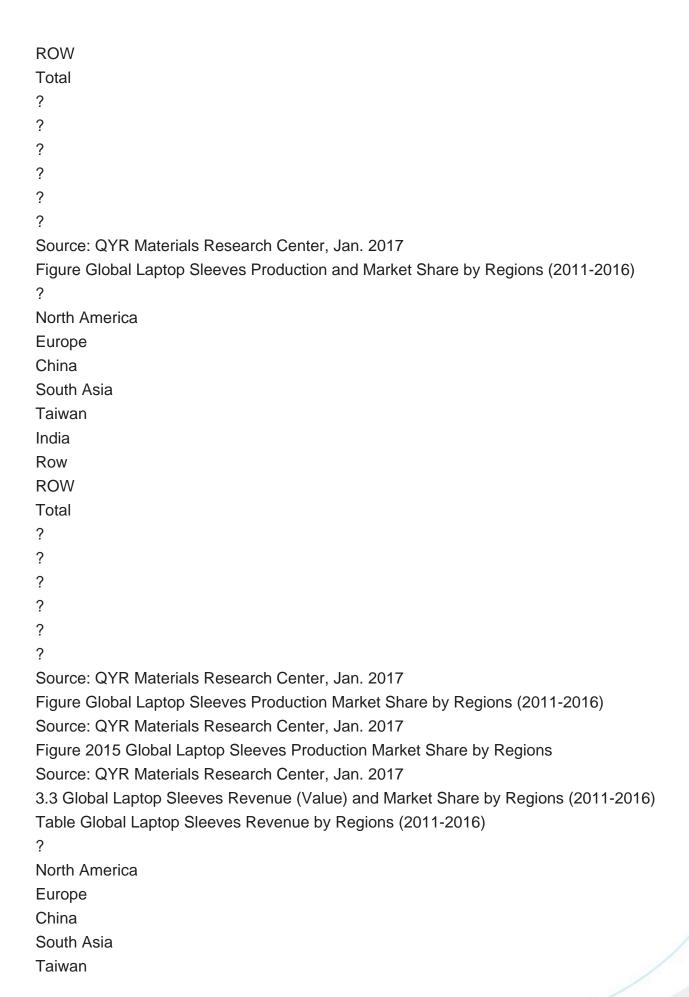






```
?
?
?
?
?
?
Source: QYR Materials Research Center, Jan. 2017
Figure Global Laptop Sleeves Capacity Market Share by Regions (2011-2016)
North America
Europe
China
South Asia
Taiwan
India
Row
ROW
Total
?
?
?
?
?
?
Source: QYR Materials Research Center, Jan. 2017
Figure Global Laptop Sleeves Capacity Market Share by Regions (2011-2016)
Source: QYR Materials Research Center, Jan. 2017
Figure 2015 Global Laptop Sleeves Capacity Market Share by Regions
Source: QYR Materials Research Center, Jan. 2017
3.2 Global Laptop Sleeves Production and Market Share by Regions (2011-2016)
Table Global Laptop Sleeves Production by Regions (2011-2016)
?
North America
Europe
China
South Asia
Taiwan
India
Row
```







```
India
Row
ROW
Total
?
?
?
?
?
?
Source: QYR Materials Research Center, Jan. 2017
Table Global Laptop Sleeves Revenue Market Share by Regions (2011-2016)
North America
Europe
China
South Asia
Taiwan
India
Row
ROW
Total
?
?
?
?
?
Source: QYR Materials Research Center, Jan. 2017
Table 2015 Global Laptop Sleeves Revenue Market Share by Regions
Source: QYR Materials Research Center, Jan. 2017
3.4 Global Laptop Sleeves Capacity, Production, Revenue, Price and Gross Margin
(2011-2016)
Table Global Laptop Sleeves Capacity, Production, Revenue, Price and Gross Margin
(2011-2016)
?
Capacity
?
?
```



?
?
?
?
Production
?
?
?
?
?
?
Capacity Utilization Rate
?
?
?
?
?
?
Revenue
?
?
?
?
?
?
Price
?
?
?
?
?
?
Gross Profit
?
?
?
?
?
?



Cost
?
?
?
?
?
?
Gross Margin
?
?
?
?
?
?
Source: QYR Materials Research Center, Jan. 2017
3.5North America Laptop Sleeves Capacity, Production, Revenue, Price and Gross
Margin (2011-2016)
Table North America Laptop Sleeves Capacity, Production, Revenue, Price and Gross
Margin (2011-2016)
?
Capacity
?
?
?
?
?
?
Production
?
?
?
?
?
?
Capacity Utilization Rate
?
?
?
?



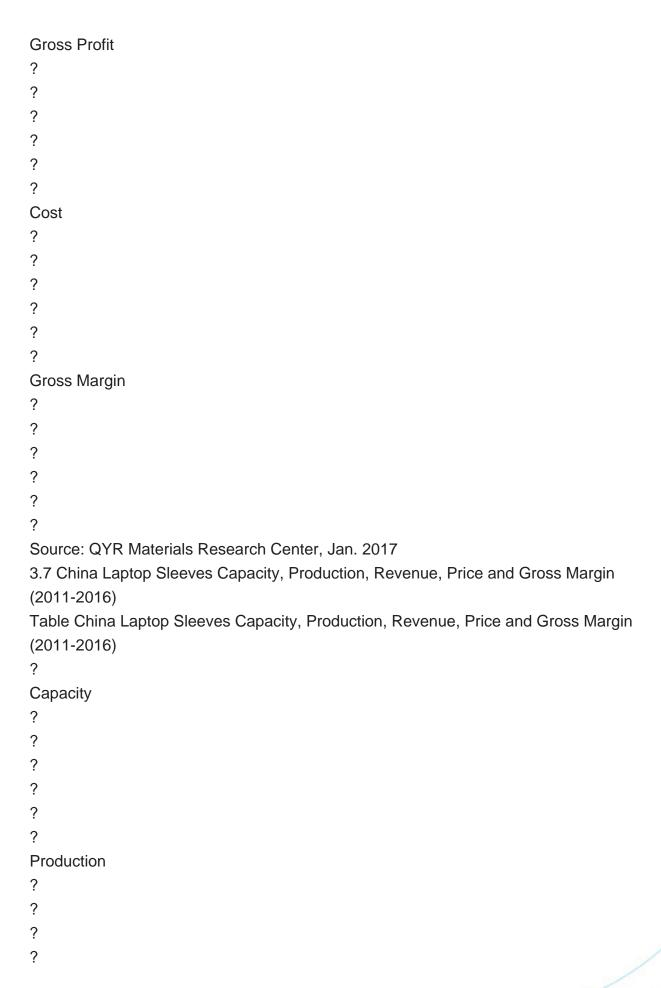
?
?
Revenue
?
?
?
?
?
?
Price
?
?
?
?
?
?
Gross Profit
?
?
?
?
?
?
Cost
?
?
?
?
?
?
Gross Margin
?
?
?
?
?
?
Source: QYR Materials Research Center, Jan. 2017
3.6 Europe Laptop Sleeves Capacity, Production, Revenue, Price and Gross Margin



(2011-2016)Table Europe Laptop Sleeves Capacity, Production, Revenue, Price and Gross Margin (2011-2016) ? Capacity ? ? ? ? ? ? Production ? ? ? ? ? ? Capacity Utilization Rate ? ? ? ? ? ? Revenue ? ? ? ? ? ? Price ? ? ? ? ?

?







?
?
Capacity Utilization Rate
?
?
?
?
?
?
Revenue
?
?
?
?
?
?
Price
?
?
?
?
?
?
Gross Profit
?
?
?
? ? ?
?
?
Cost
?
?
?
?
? ? ? ?
?
Gross Margin
?



?
?
?
?
?
Source: QYR Materials Research Center, Jan. 2017
3.8 South Asia Laptop Sleeves Capacity, Production, Revenue, Price and Gross Margin
(2011-2016)
Table South Asia Laptop Sleeves Capacity, Production, Revenue, Price and Gross
Margin (2011-2016)
?
Capacity
?
?
?
?
?
?
Production
?
?
?
?
?
?
Capacity Utilization Rate
?
?
?
?
?
?
Revenue
?
?
?
?
?
?



Price
?
?
?
?
?
?
Gross Profit
?
?
?
?
?
?
Cost
?
?
?
?
?
?
Gross Margin
?
?
?
?
?
?
Source: QYR Materials Research Center, Jan. 2017
3.9 Taiwan Laptop Sleeves Capacity, Production, Revenue, Price and Gross Margin
(2011-2016)
Table Taiwan Laptop Sleeves Capacity, Production, Revenue, Price and Gross Margin
(2011-2016)
?
Capacity
?
?
?
3



?
?
Production
?
?
?
?
?
? ? ? ? ?
Capacity Utilization Rate
?
?
? ? ? ? ?
?
?
?
Revenue
?
? ? ?
?
?
?
Price
?
?
?
? ? ? ?
?
Gross Profit
?
? ? ? ? ?
?
?
?
Cost
?



?
?
?
?
?
Gross Margin
?
?
?
?
?
?
Source: QYR Materials Research Center, Jan. 2017
3.10 India Laptop Sleeves Capacity, Production, Revenue, Price and Gross Margin
(2011-2016)
Table India Laptop Sleeves Capacity, Production, Revenue, Price and Gross Margin
(2011-2016)
?
Capacity
?
?
?
?
?
?
Production
?
?
?
?
?
?
Capacity Utilization Rate
?
?
?
?
?
?



## Revenue ? ? ? ? ? Price ? ? ? ? ? ? **Gross Profit** ? ? ? ? ? ? Cost ? ? ? ? ? **Gross Margin** ? ? ? ? ? ? Source: QYR Materials Research Center, Jan. 2017 3.11 Row Laptop Sleeves Capacity, Production, Revenue, Price and Gross Margin

Table Row Laptop Sleeves Capacity, Production, Revenue, Price and Gross Margin

(2011-2016)



(2011-2016)
?
Capacity
?
?
?
?
?
?
Production
?
?
?
?
?
?
Capacity Utilization Rate
?
?
?
?
?
?
Revenue
?
?
?
?
?
?
Price
?
?
?
?
?
?
Gross Profit
?
:



?
?
?
?
?
Cost
?
?
?
?
?
?
Gross Margin
?
?
?
?
?
?
Source: QYR Materials Research Center, Jan. 2017
4 Global Laptop Sleeves Supply (Production), Consumption, Export, Import by Regions
(2011-2016)
4.1 Global Laptop Sleeves Consumption by Regions (2011-2016)
Table Global Laptop Sleeves Consumption Market by Regions (2011-2016)
?
North America
Europe
China
South Asia
Taiwan
India
Row
ROW
Total
?
?
?
?
?



```
?
Source: QYR Materials Research Center, Jan. 2017
Table Global Laptop Sleeves Consumption Market Share by Regions (2011-2016)
?
North America
Europe
China
South Asia
Taiwan
India
Row
ROW
Total
?
?
?
?
?
?
Source: QYR Materials Research Center, Jan. 2017
Figure Global Laptop Sleeves Consumption Market Share by Regions (2011-2016)
Source: QYR Materials Research Center, Jan. 2017
Figure 2015 Global Laptop Sleeves Consumption Market Share by Regions
Source: QYR Materials Research Center, Jan. 2017
4.2North America Laptop Sleeves Production, Consumption, Export, Import by Regions
(2011-2016)
Table North America Laptop Sleeves Production, Consumption, Import & Export
(2011-2016)
Production
?
?
?
?
?
?
Import
?
?
```



?
?
?
?
Export
?
?
?
?
?
?
Consumption
?
?
?
?
?
?
Source: QYR Materials Research Center, Jan. 2017
4.3 Europe Laptop Sleeves Production, Consumption, Export, Import by Regions
(2011-2016)
Table Europe Laptop Sleeves Production, Consumption, Import & Export (2011-2016)
?
Production
?
?
?
?
?
?
Import
?
?
?
?
?
?
Export



?
?
?
?
?
Consumption
?
?
?
?
?
?
Source: QYR Materials Research Center, Jan. 2017
4.4 China Laptop Sleeves Production, Consumption, Export, Import by Regions
(2011-2016)
Table China Laptop Sleeves Production, Consumption, Import & Export (2011-2016)
?
Production
?
?
?
?
?
?
Import
?
?
?
?
?
?
Export
?
?
?
?
?
?
Consumption



?
?
?
?
?
?
Source: QYR Materials Research Center, Jan. 2017
4.5 South Asia Laptop Sleeves Production, Consumption, Export, Import by Regions
(2011-2016)
Table South Asia Laptop Sleeves Production, Consumption, Import & Export
(2011-2016)
?
Production
?
?
?
?
?
?
Import
?
?
?
?
?
?
Export
?
?
?
?
?
?
Consumption
?
?
?
?
3



```
?
Source: QYR Materials Research Center, Jan. 2017
4.6 Taiwan Laptop Sleeves Production, Consumption, Export, Import by Regions
(2011-2016)
Table Taiwan Laptop Sleeves Production, Consumption, Import & Export (2011-2016)
?
Production
?
?
?
?
?
?
Import
?
?
?
?
?
?
Export
?
?
?
?
?
Consumption
?
?
?
?
?
Source: QYR Materials Research Center, Jan. 2017
4.7 India Laptop Sleeves Production, Consumption, Export, Import by Regions
(2011-2016)
Table India Laptop Sleeves Production, Consumption, Import & Export (2011-2016)
```



Production
?
?
?
?
?
?
Import
?
?
?
?
?
?
Export
?
?
?
?
?
?
Consumption
?
?
?
?
?
?
Source: QYR Materials Research Center, Jan. 2017
4.8 Row Laptop Sleeves Production, Consumption, Export, Import by Regions
(2011-2016)
Table Row Laptop Sleeves Production, Consumption, Import & Export (2011-2016)
?
Production
?
?
?
?
2



```
?
Import
?
?
?
?
?
?
Export
?
?
?
?
?
?
Consumption
?
?
?
?
?
Source: QYR Materials Research Center, Jan. 2017
5 Global Laptop Sleeves Production, Revenue (Value), Price Trend by Types
5.1 Global Laptop Sleeves Production and Market Share by Types (2011-2016)
Table Global Laptop Sleeves Production by Types (2011-2016)
?
Neoprene
Vinyl
?
Total
Source: QYR Materials Research Center, Jan. 2017
Table Global Laptop Sleeves Production Share by Types (2011-2016)
Neoprene
Vinyl
?
Total
```



```
?
?
?
?
?
Source: QYR Materials Research Center, Jan. 2017
Figure Production Market Share of Laptop Sleeves by Types (2011-2016)
Source: QYR Materials Research Center, Jan. 2017
Figure 2015 Production Market Share of Laptop Sleeves by Types
Source: QYR Materials Research Center, Jan. 2017
5.2 Global Laptop Sleeves Revenue and Market Share by Types (2011-2016)
Table Global Laptop Sleeves Revenue by Types (2011-2016)
?
Neoprene
Vinyl
?
Total
?
?
?
?
?
?
Source: QYR Materials Research Center, Jan. 2017
Table Global Laptop Sleeves Revenue Share by Types (2011-2016)
?
Neoprene
Vinyl
?
Total
?
?
?
?
?
?
Source: QYR Materials Research Center, Jan. 2017
Figure Production Revenue Share of Laptop Sleeves by Types (2011-2016)
Source: QYR Materials Research Center, Jan. 2017
```



```
Figure 2015 Revenue Market Share of Laptop Sleeves by Types
Source: QYR Materials Research Center, Jan. 2017
5.3 Global Laptop Sleeves Price by Type (2011-2016)
Table Global Laptop Sleeves Price by Types (2011-2016)
?
Neoprene
Vinyl
?
Total
Source: QYR Materials Research Center, Jan. 2017
5.4 Global Laptop Sleeves Production Growth by Type (2011-2016)
Figure Global Laptop Sleeves Production Growth by Type (2011-2016)
Source: QYR Materials Research Center, Jan. 2017
6 Global Laptop Sleeves Market Analysis by Applications
6.1 Global Laptop Sleeves Consumption and Market Share by Applications (2011-2016)
Table Global Laptop Sleeves Consumption by Applications (2011-2016)
Less than 11inch Laptop
?
?
?
?
?
11inch to 13inch Laptop
?
?
?
?
?
?
??
?
?
?
?
?
Total
```

?



```
?
?
?
?
?
Source: QYR Materials Research Center, Jan. 2017
Table Global Laptop Sleeves Consumption Market Share by Applications (2011-2016)
Less than 11inch Laptop
?
?
?
?
?
11inch to 13inch Laptop
?
?
?
?
?
?
??
?
?
?
?
?
Total
?
?
?
?
?
?
Source: QYR Materials Research Center, Jan. 2017
```

Figure Global Laptop Sleeves Consumption Market Share by Applications in 2015 Source: QYR Materials Research Center, Jan. 2017

6.2 Global Laptop Sleeves Consumption Growth Rate by Applications (2011-2016)



Table Global Laptop Sleeves Consumption Growth Rate by Applications (2011-2016)
?
Less than 11inch Laptop
?
?
?
?
?
?
11inch to 13inch Laptop
?
?
?
?
?
?
??
?
?
?
?
?
Source: QYR Materials Research Center, Jan. 2017
Figure Global Laptop Sleeves Consumption Growth Rate by Applications (2011-2016)
Source: QYR Materials Research Center, Jan. 2017
6.3 Market Drivers and Opportunities
6.3.1 Potential Applications
6.3.2 Emerging Markets/Countries
7 Global Laptop Sleeves Manufacturers Profiles/Analysis
7.1 Tucano
7.1.1 Company Basic Information, Manufacturing Base, Sales Area and Its
Competitors
Table Tucano Basic Information, Manufacturing Base, Sales Area and Its Competitors
#
Item
Description
1
Company Name
2



```
Website
Commercial Production Date of Laptop Sleeves
Manufacturing Locations of Laptop Sleeves
5
Laptop Sleeves Sales Area
Main Business/Business Overview
7
Contact Information
Source: Tucano; QYR Materials Research Center, Jan. 2017
 7.1.2 Laptop Sleeves Product Types, Application and Specification
  7.1.2.1 Type one
  7.1.2.2 Type two
 7.1.3 Tucano Laptop Sleeves Capacity, Production, Revenue, Price and Gross Margin
(2015 and 2016)
Table Tucano Laptop Sleeves Capacity, Production, Revenue, Price and Gross Margin
(2015 and 2016)
?
2015
2016
Capacity
?
?
Production
?
Capacity Utilization Rate
?
Revenue
?
?
Price
Gross Profit
```



```
?
Cost
?
Gross Margin
?
Source: Tucano; QYR Materials Research Center, Jan. 2017
Figure Tucano Laptop Sleeves Market Share (2015 and 2016)
Source: Tucano; QYR Materials Research Center, Jan. 2017
7.2 HP
 7.2.1 Company Basic Information, Manufacturing Base, Sales Area and Its
Competitors
Table HP Basic Information, Manufacturing Base, Sales Area and Its Competitors
#
Item
Description
1
Company Name
2
Website
Commercial Production Date of Laptop Sleeves
Manufacturing Locations of Laptop Sleeves
Laptop Sleeves Sales Area
6
Main Business/Business Overview
7
Contact Information
Source: HP; QYR Materials Research Center, Jan. 2017
 7.2.2 Laptop Sleeves Product Types, Application and Specification
  7.2.2.1 Type one
  7.2.2.2 Type two
 7.2.3 HP Laptop S
```



## I would like to order

Product name: Global Laptop Sleeves Market Research Report 2016
Product link: <a href="https://marketpublishers.com/r/GFBAA835B83EN.html">https://marketpublishers.com/r/GFBAA835B83EN.html</a>

Price: US\$ 2,955.00 (Single User License / Electronic Delivery)

If you want to order Corporate License or Hard Copy, please, contact our Customer

Service:

info@marketpublishers.com

## **Payment**

To pay by Credit Card (Visa, MasterCard, American Express, PayPal), please, click button on product page <a href="https://marketpublishers.com/r/GFBAA835B83EN.html">https://marketpublishers.com/r/GFBAA835B83EN.html</a>

To pay by Wire Transfer, please, fill in your contact details in the form below:

First name:	
Last name:	
Email:	
Company:	
Address:	
City:	
Zip code:	
Country:	
Tel:	
Fax:	
Your message:	
	**All fields are required
	Custumer signature

Please, note that by ordering from marketpublishers.com you are agreeing to our Terms & Conditions at <a href="https://marketpublishers.com/docs/terms.html">https://marketpublishers.com/docs/terms.html</a>

To place an order via fax simply print this form, fill in the information below and fax the completed form to +44 20 7900 3970