

Global IR Gas Analyzers Market Research Report 2021

https://marketpublishers.com/r/G91980C8A12EN.html

Date: July 2016


Pages: 131

Price: US\$ 2,900.00 (Single User License)

ID: G91980C8A12EN

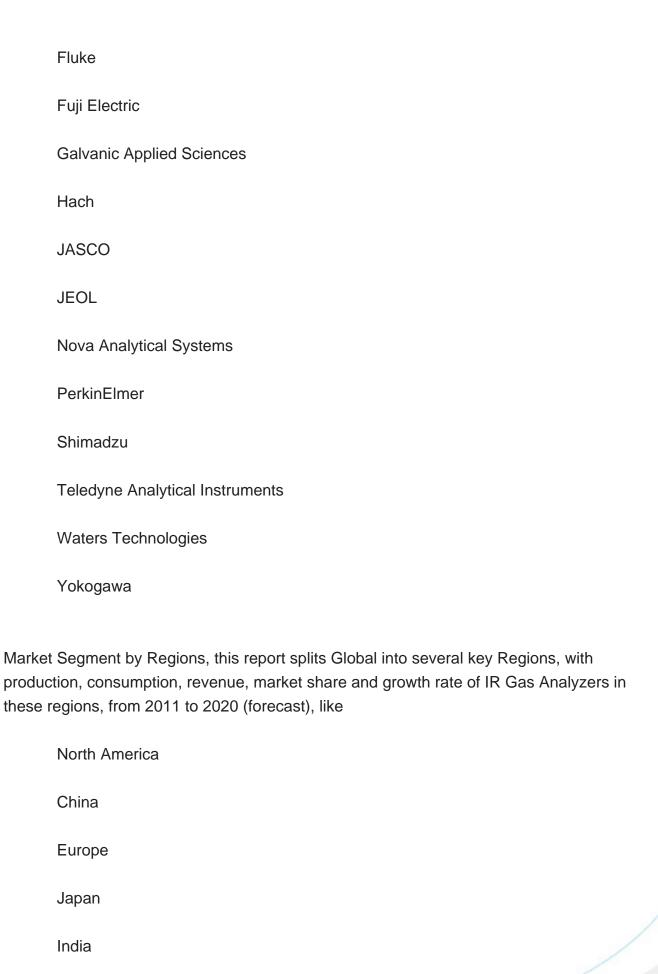
Abstracts

This report studies IR Gas Analyzers in Global market, especially in North America, Europe, China, Japan, Southeast Asia and India, focuses on top manufacturers in global market, with sales, price, revenue and market share for each manufacturer, covering



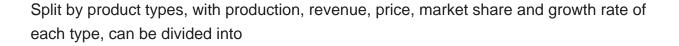
Endress+Hauser







Southeast Asia



Type 1

Type 2

Type 3

Split by applications, this report focuses on consumption, market share and growth rate of IR Gas Analyzers in each application, can be divided into

Oil and Gas

Chemical

Food and Beverage

Pharmaceutical



Contents

Global IR Gas Analyzers Market Research Report 2021

1 IR GAS ANALYZERS OVERVIEW

- 1.1 Product Overview and Scope of IR Gas Analyzers
- 1.2 IR Gas Analyzers Segment by Types
 - 1.2.1 Global Production Market Share of IR Gas Analyzers by Types in 2015
 - 1.2.2 Type 1 Overview and Price
 - 1.2.2.1 Type 1 Overview
 - 1.2.2.2 Type 1 Price List in 2015 and 2016
 - 1.2.3 Type
 - 1.2.3.1 Type 1 Overview
 - 1.2.3.2 Type 1 Price List in 2015 and 2016
 - 1.2.4 Type
 - 1.2.4.1 Type 1 Overview
 - 1.2.4.2 Type 1 Price List in 2015 and 2016
- 1.3 IR Gas Analyzers Segment by Applications
 - 1.3.1 IR Gas Analyzers Consumption Market Share by Applications in 2015
 - 1.3.2 Oil and Gas and Major Clients (Buyers) List
 - 1.3.3 Chemical and Major Clients (Buyers) List
 - 1.3.4 Food and Beverage and Major Clients (Buyers) List
 - 1.3.5 Pharmaceutical and Major Clients (Buyers) List
- 1.4 IR Gas Analyzers Market by Regions
 - 1.4.1 North America Status and Prospect (2011-2020)
 - 1.4.2 China Status and Prospect (2011-2020)
 - 1.4.3 Europe Status and Prospect (2011-2020)
 - 1.4.4 Japan Status and Prospect (2011-2020)
 - 1.4.5 India Status and Prospect (2011-2020)
 - 1.4.6 Southeast Asia Status and Prospect (2011-2020)
- 1.5 Global Market Size (Value and Volume) of IR Gas Analyzers (2011-2020)
 - 1.5.1 Global IR Gas Analyzers Sales and Revenue (2011-2020)
 - 1.5.2 Global IR Gas Analyzers Sales and Growth Rate (2011-2020)
 - 1.5.3 Global IR Gas Analyzers Revenue and Growth Rate (2011-2020)

2 GLOBAL IR GAS ANALYZERS MARKET COMPETITION BY MANUFACTURERS

2.1 Global IR Gas Analyzers Production and Share by Manufacturers (2015 and 2016)



- 2.2 Global IR Gas Analyzers Revenue and Share by Manufacturers (2015 and 2016)
- 2.3 Global IR Gas Analyzers Average Price by Manufacturers (2015 and 2016)
- 2.4 Manufacturers IR Gas Analyzers Manufacturing Base Distribution and Product Types
- 2.5 Competitive Situation and Trends
 - 2.5.1 Expansions
 - 2.5.2 New Product Launches
 - 2.5.3 Acquisitions
 - 2.5.4 Other Developments

3 GLOBAL IR GAS ANALYZERS ANALYSIS BY REGIONS

- 3.1 Global IR Gas Analyzers Production, Revenue and Market Share by Regions (2011-2020)
 - 3.1.1 Global IR Gas Analyzers Production Market Share by Regions (2011-2020)
- 3.1.2 Global IR Gas Analyzers Revenue Market Share by Regions (2011-2020)
- 3.2 Global IR Gas Analyzers Consumption by Regions (2011-2020)
- 3.3 North America
 - 3.3.1 North America IR Gas Analyzers Production, Revenue and Price (2011-2020)
- 3.3.2 North America IR Gas Analyzers Production, Revenue and Growth Rate (2011-2020)
- 3.4 Europe
 - 3.4.1 Europe IR Gas Analyzers Production, Revenue and Price (2011-2020)
- 3.4.2 Europe IR Gas Analyzers Production, Revenue and Growth Rate (2011-2020)
- 3.5 China
 - 3.5.1 China IR Gas Analyzers Production, Revenue and Price (2011-2020)
- 3.5.2 China IR Gas Analyzers Production, Revenue and Growth Rate (2011-2020)
- 3.6 Japan
 - 3.6.1 Japan IR Gas Analyzers Production, Revenue and Price (2011-2020)
 - 3.6.2 Japan IR Gas Analyzers Production, Revenue and Growth Rate (2011-2020)
- 3.7 India
 - 3.7.1 India IR Gas Analyzers Production, Revenue and Price (2011-2020)
 - 3.7.2 India IR Gas Analyzers Production, Revenue and Growth Rate (2011-2020)
- 3.8 Southeast Asia
 - 3.8.1 Southeast Asia IR Gas Analyzers Production, Revenue and Price (2011-2020)
- 3.8.2 Southeast Asia IR Gas Analyzers Production, Revenue and Growth Rate (2011-2020)

4 GLOBAL IR GAS ANALYZERS ANALYSIS BY TYPES



- 4.1 Global IR Gas Analyzers Production, Revenue, Market Share and Growth Rate by Types (2011-2020)
 - 4.1.1 Global IR Gas Analyzers Production and Market Share by Types (2011-2020)
- 4.1.2 Global IR Gas Analyzers Revenue, Market Share and Growth Rate by Types (2011-2020)
- 4.2 Type 1 Production, Revenue, Price and Growth (2011-2020)
- 4.3 Type 2 Production, Revenue, Price and Growth (2011-2020)
- 4.4 Type 3 Production, Revenue, Price and Growth (2011-2020)

5 GLOBAL IR GAS ANALYZERS MARKET ANALYSIS BY APPLICATIONS

- 5.1 Global IR Gas Analyzers Consumption and Market Share by Applications 2011-2020
- 5.2 Major Regions IR Gas Analyzers Consumption by Applications in 2015 and 2016
 - 5.2.1 North America IR Gas Analyzers Consumption by Applications
 - 5.2.2 Europe IR Gas Analyzers Consumption by Applications
 - 5.2.3 China IR Gas Analyzers Consumption by Applications
 - 5.2.4 Japan IR Gas Analyzers Consumption by Applications
 - 5.2.5 India IR Gas Analyzers Consumption by Applications
- 5.2.6 Southeast Asia IR Gas Analyzers Consumption by Applications
- 5.3 Global IR Gas Analyzers Consumption Growth Rate by Applications (2011-2020)
- 5.4 Market Drivers and Opportunities
 - 5.4.1 Potential Applications
 - 5.4.2 Emerging Markets/Countries

6 GLOBAL IR GAS ANALYZERS MANUFACTURERS ANALYSIS

- 6.1 ABB
 - 6.1.1 Company Basic Information, Manufacturing Base and Competitors
 - 6.1.2 IR Gas Analyzers Product Types and Technology
 - 6.1.2.1 Type
 - 6.1.2.2 Type
 - 6.1.2.3 Type
- 6.1.3 Machinery & Equipment Production, Revenue, Price of IR Gas Analyzers (2015 and 2016)
- 6.2 Emerson Electric
 - 6.2.1 Company Basic Information, Manufacturing Base and Competitors
 - 6.2.2 IR Gas Analyzers Product Types and Technology



- 6.2.2.1 Type
- 6.2.2.2 Type
- 6.2.2.3 Type
- 6.2.3 Emerson Electric Production, Revenue, Price of IR Gas Analyzers (2015 and 2016)
- 6.3 General Electric
 - 6.3.1 Company Basic Information, Manufacturing Base and Competitors
 - 6.3.2 IR Gas Analyzers Product Types and Technology
 - 6.3.2.1 Type
 - 6.3.2.2 Type
 - 6.3.2.3 Type
- 6.3.3 General Electric Production, Revenue, Price of IR Gas Analyzers (2015 and 2016)
- 6.4 Siemens
 - 6.4.1 Company Basic Information, Manufacturing Base and Competitors
 - 6.4.2 IR Gas Analyzers Product Types and Technology
 - 6.4.2.1 Type
 - 6.4.2.2 Type
 - 6.4.3 Siemens Production, Revenue, Price of IR Gas Analyzers (2015 and 2016)
- 6.5 Thermo Fisher Scientific
 - 6.5.1 Company Basic Information, Manufacturing Base and Competitors
 - 6.5.2 IR Gas Analyzers Product Types and Technology
 - 6.5.2.1 Type
 - 6.5.2.2 Type
- 6.5.3 Thermo Fisher Scientific Production, Revenue, Price of IR Gas Analyzers (2015 and 2016)
- 6.6 AD Instruments
 - 6.6.1 Company Basic Information, Manufacturing Base and Competitors
 - 6.6.2 IR Gas Analyzers Product Types and Technology
 - 6.6.2.1 Type
 - 6.6.2.2 Type
- 6.6.3 AD Instruments Production, Revenue, Price of IR Gas Analyzers (2015 and 2016)
- 6.7 Agilent Technologies
 - 6.7.1 Company Basic Information, Manufacturing Base and Competitors
 - 6.7.2 IR Gas Analyzers Product Types and Technology
 - 6.7.2.1 Type
 - 6.7.2.2 Type
- 6.7.3 Agilent Technologies Production, Revenue, Price of IR Gas Analyzers (2015 and



2016)

- 6.8 Ametek
 - 6.8.1 Company Basic Information, Manufacturing Base and Competitors
 - 6.8.2 IR Gas Analyzers Product Types and Technology
 - 6.8.2.1 Type
 - 6.8.2.2 Type
- 6.8.3 Ametek Production, Revenue, Price of IR Gas Analyzers (2015 and 2016)
- 6.9 Aneolia
 - 6.9.1 Company Basic Information, Manufacturing Base and Competitors
 - 6.9.2 IR Gas Analyzers Product Types and Technology
 - 6.9.2.1 Type
 - 6.9.2.2 Type
 - 6.9.3 Aneolia Production, Revenue, Price of IR Gas Analyzers (2015 and 2016)
- 6.10 Bruker
 - 6.10.1 Company Basic Information, Manufacturing Base and Competitors
 - 6.10.2 IR Gas Analyzers Product Types and Technology
 - 6.10.2.1 Type
 - 6.10.2.2 Type
 - 6.10.3 Bruker Production, Revenue, Price of IR Gas Analyzers (2015 and 2016)
- 6.11 Dionex
- 6.12 Endress+Hauser
- 6.13 Fluke
- 6.14 Fuji Electric
- 6.15 Galvanic Applied Sciences
- 6.16 Hach
- **6.17 JASCO**
- 6.18 JEOL
- 6.19 Nova Analytical Systems
- 6.20 PerkinElmer
- 6.21 Shimadzu
- 6.22 Teledyne Analytical Instruments
- 6.23 Waters Technologies
- 6.24 Yokogawa

7 IR GAS ANALYZERS TECHNOLOGY AND DEVELOPMENT TREND

- 7.1 IR Gas Analyzers Technology Analysis
- 7.2 IR Gas Analyzers Technology Development Trend



8 RESEARCH FINDINGS AND CONCLUSION



List Of Tables

LIST OF TABLES AND FIGURES

Figure Picture of IR Gas Analyzers

Figure Global Production Market Share of IR Gas Analyzers by Types in 2015

Table IR Gas Analyzers Product Types of by Manufacturers

Figure Product Picture of Type

Table Type 1 Price List in 2015 and 2016

Figure Product Picture of Type

Table Type 2 Price List in 2015 and 2016

Figure Product Picture of Type

Table Type 3 Price List in 2015 and 2016

Table IR Gas Analyzers Consumption Market Share by Applications in 2015 and 2016

Table IR Gas Analyzers Major Clients (Buyers) List in Oil and Gas

Table IR Gas Analyzers Major Clients (Buyers) List in Chemical

Table IR Gas Analyzers Major Clients (Buyers) List in Food and Beverage

Table IR Gas Analyzers Major Clients (Buyers) List in Pharmaceutical

Figure North America IR Gas Analyzers Production and Growth Rate (2011-2020)

Figure North America IR Gas Analyzers Consumption and Growth Rate (2011-2020)

Figure China IR Gas Analyzers Production and Growth Rate (2011-2020)

Figure China IR Gas Analyzers Consumption and Growth Rate (2011-2020)

Figure Europe IR Gas Analyzers Production and Growth Rate (2011-2020)

Figure Europe IR Gas Analyzers Consumption and Growth Rate (2011-2020)

Figure Japan IR Gas Analyzers Production and Growth Rate (2011-2020)

Figure Japan IR Gas Analyzers Consumption and Growth Rate (2011-2020)

Figure India IR Gas Analyzers Production and Growth Rate (2011-2020)

Figure India IR Gas Analyzers Consumption and Growth Rate (2011-2020)

Figure Southeast Asia IR Gas Analyzers Production and Growth Rate (2011-2020)

Figure Southeast Asia IR Gas Analyzers Consumption and Growth Rate (2011-2020)

Table Global IR Gas Analyzers Production and Revenue (2011-2020)

Figure Global IR Gas Analyzers Production and Growth Rate (2011-2020)

Figure Global IR Gas Analyzers Revenue and Growth Rate (2011-2020)

Table Global IR Gas Analyzers Production of Key Manufacturers (2015 and 2016)

Table Global IR Gas Analyzers Production Share by Manufacturers (2015 and 2016)

Figure 2015 IR Gas Analyzers Production Share by Manufacturers

Figure 2016 IR Gas Analyzers Production Share by Manufacturers

Table Global IR Gas Analyzers Revenue by Manufacturers (2015 and 2016)

Table Global IR Gas Analyzers Revenue Share by Manufacturers (2015 and 2016)



Table 2015 Global IR Gas Analyzers Revenue Share by Manufacturers

Table 2016 Global IR Gas Analyzers Revenue Share by Manufacturers

Table Clabal Market IR Cos Analyzers Average Price of Key Manufacturers (2015)

Table Global Market IR Gas Analyzers Average Price of Key Manufacturers (2015 and 2016)

Table Manufacturers IR Gas Analyzers Manufacturing Base Distribution and Product Types

Table Global IR Gas Analyzers Production Market by Regions (2011-2020)

Figure Global IR Gas Analyzers Production Market by Regions (2011-2020)

Figure Global IR Gas Analyzers Production Market Share by Regions (2011-2020)

Table Global IR Gas Analyzers Revenue Market by Regions (2011-2020)

Table Global IR Gas Analyzers Revenue Market Share by Regions (2011-2020)

Table Global IR Gas Analyzers Consumption Market by Regions (2011-2020)

Table Global IR Gas Analyzers Consumption Market Share by Regions (2011-2020)

Figure Global IR Gas Analyzers Consumption Market Share by Regions (2011-2020)

Table North America IR Gas Analyzers Production, Revenue and Price (2011-2020)

Figure North America IR Gas Analyzers Production, Revenue and Growth Rate (2011-2020)

Table Europe IR Gas Analyzers Production, Revenue and Price (2011-2020)

Figure Europe IR Gas Analyzers Production, Revenue and Growth Rate (2011-2020)

Table China IR Gas Analyzers Production, Revenue and Price (2011-2020)

Figure China IR Gas Analyzers Production, Revenue and Growth Rate (2011-2020)

Table Japan IR Gas Analyzers Production, Revenue and Price (2011-2020)

Figure Japan IR Gas Analyzers Production, Revenue and Growth Rate (2011-2020)

Table India IR Gas Analyzers Production, Revenue and Price (2011-2020)

Figure India IR Gas Analyzers Production, Revenue and Growth Rate (2011-2020)

Table Southeast Asia IR Gas Analyzers Production, Revenue and Price (2011-2020)

Figure Southeast Asia IR Gas Analyzers Production, Revenue and Growth Rate (2011-2020)

Table Global IR Gas Analyzers Production by Types (2011-2020)

Table Global IR Gas Analyzers Production Share by Types (2011-2020)

Figure Production Market Share of IR Gas Analyzers by Types (2011-2020)

Figure Global IR Gas Analyzers Production Growth Rate by Types (2011-2020)

Table Global IR Gas Analyzers Revenue by Types (2011-2020)

Table Global IR Gas Analyzers Revenue Share by Types (2011-2020)

Figure Global IR Gas Analyzers Revenue Growth Rate by Types (2011-2020)

Figure Type 1 Production, Revenue and Growth (2011-2020)

Figure Type 1 Price Trend (2011-2020)

Figure Type 2 Production, Revenue and Growth (2011-2020)

Figure Type 2 Price Trend (2011-2020)



Figure Type 3 Production, Revenue and Growth (2011-2020)

Figure Type 3 Price Trend (2011-2020)

Table Global IR Gas Analyzers Consumption by Applications 2011-2020

Table Global IR Gas Analyzers Consumption Market Share by Applications 2011-2020

Figure Global IR Gas Analyzers Consumption Market Share by Applications in 2016

Figure Global IR Gas Analyzers Consumption Market Share by Applications in 2020

Table North America IR Gas Analyzers Consumption by Applications (2015 and 2016)

Table Europe IR Gas Analyzers Consumption by Applications (2015 and 2016)

Table China IR Gas Analyzers Consumption by Applications (2015 and 2016)

Table Japan IR Gas Analyzers Consumption by Applications (2015 and 2016)

Table India IR Gas Analyzers Consumption by Applications (2015 and 2016)

Table Southeast Asia IR Gas Analyzers Consumption by Applications (2015 and 2016)

Table Global IR Gas Analyzers Consumption Growth Rate by Applications 2011-2020

Figure Global IR Gas Analyzers Consumption Growth Rate by Applications 2011-2020

Table ABB Basic Information List

Table IR Gas Analyzers Production, Revenue, Price of ABB (2015 and 2016)

Table Emerson Electric Basic Information List

Table IR Gas Analyzers Production, Revenue, Price of Emerson Electric (2015 and 2016)

Table General Electric Basic Information List

Table IR Gas Analyzers Production, Revenue, Price of General Electric (2015 and 2016)

Table Siemens Basic Information List

Table IR Gas Analyzers Production, Revenue, Price of Siemens (2015 and 2016)

Table Thermo Fisher Scientific Basic Information List

Table IR Gas Analyzers Production, Revenue, Price of Thermo Fisher Scientific (2015 and 2016)

Table AD Instruments Basic Information List

Table IR Gas Analyzers Production, Revenue, Price of AD Instruments (2015 and 2016)

Table Agilent Technologies Basic Information List

Table IR Gas Analyzers Production, Revenue, Price of Agilent Technologies (2015 and 2016)

Table Ametek Basic Information List

Table IR Gas Analyzers Production, Revenue, Price of Ametek (2015 and 2016)

Table Aneolia Basic Information List

Table IR Gas Analyzers Production, Revenue, Price of Aneolia (2015 and 2016)

Table Bruker Basic Information List

Table IR Gas Analyzers Production, Revenue, Price of Bruker (2015 and 2016)

Table Dionex Basic Information List



Table IR Gas Analyzers Production, Revenue, Price of Dionex (2015 and 2016)

Table Endress+Hauser Basic Information List

Table IR Gas Analyzers Production, Revenue, Price of Endress+Hauser (2015 and 2016)

Table Fluke Basic Information List

Table IR Gas Analyzers Production, Revenue, Price of Fluke (2015 and 2016)

Table Fuji Electric Basic Information List

Table IR Gas Analyzers Production, Revenue, Price of Fuji Electric (2015 and 2016)

Table Galvanic Applied Sciences Basic Information List

Table IR Gas Analyzers Production, Revenue, Price of Galvanic Applied Sciences (2015 and 2016)

Table Hach Basic Information List

Table IR Gas Analyzers Production, Revenue, Price of Hach (2015 and 2016)

Table JASCO Basic Information List

Table IR Gas Analyzers Production, Revenue, Price of JASCO (2015 and 2016)

Table JEOL Basic Information List

Table IR Gas Analyzers Production, Revenue, Price of JEOL (2015 and 2016)

Table Nova Analytical Systems Basic Information List

Table IR Gas Analyzers Production, Revenue, Price of Nova Analytical Systems (2015 and 2016)

Table PerkinElmer Basic Information List

Table IR Gas Analyzers Production, Revenue, Price of PerkinElmer (2015 and 2016)

Table Shimadzu Basic Information List

Table IR Gas Analyzers Production, Revenue, Price of Shimadzu (2015 and 2016)

Table Teledyne Analytical Instruments Basic Information List

Table IR Gas Analyzers Production, Revenue, Price of Teledyne Analytical Instruments (2015 and 2016)

Table Waters Technologies Basic Information List

Table IR Gas Analyzers Production, Revenue, Price of Waters Technologies (2015 and 2016)

Table Yokogawa Basic Information List

Table IR Gas Analyzers Production, Revenue, Price of Yokogawa (2015 and 2016)



I would like to order

Product name: Global IR Gas Analyzers Market Research Report 2021
Product link: https://marketpublishers.com/r/G91980C8A12EN.html

Price: US\$ 2,900.00 (Single User License / Electronic Delivery)

If you want to order Corporate License or Hard Copy, please, contact our Customer

Service:

info@marketpublishers.com

Payment

To pay by Credit Card (Visa, MasterCard, American Express, PayPal), please, click button on product page https://marketpublishers.com/r/G91980C8A12EN.html

To pay by Wire Transfer, please, fill in your contact details in the form below:

First name:	
Last name:	
Email:	
Company:	
Address:	
City:	
Zip code:	
Country:	
Tel:	
Fax:	
Your message:	
	**All fields are required
	Custumer signature

Please, note that by ordering from marketpublishers.com you are agreeing to our Terms & Conditions at https://marketpublishers.com/docs/terms.html

To place an order via fax simply print this form, fill in the information below and fax the completed form to +44 20 7900 3970