

# Global Industrial Tire (IC) Market Research Report 2018

https://marketpublishers.com/r/GE007E6F778EN.html

Date: June 2018

Pages: 107

Price: US\$ 2,900.00 (Single User License)

ID: GE007E6F778EN

# **Abstracts**

This report studies the global Industrial Tire (IC) market status and forecast, categorizes the global Industrial Tire (IC) market size (value & volume) by manufacturers, type, application, and region.

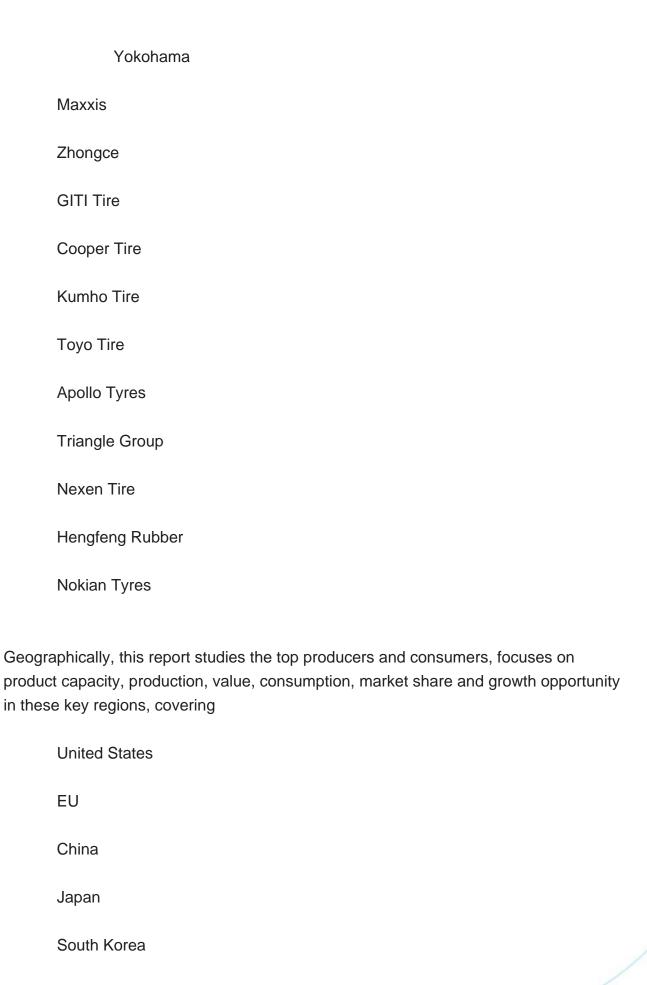
This report focuses on the top manufacturers in North America, Europe, China, Japan, South Korea, India and other regions (Southeast Asia, Central & South America, and Middle East & Africa)

The global Industrial Tire (IC) market is valued at million US\$ in 2017 and will reach million US\$ by the end of 2025, growing at a CAGR of during 2018-2025.

The major manufacturers covered in this report

Bridgestone
Michelin
Goodyear
Continental
Pirelli
Hankook
Sumitomo

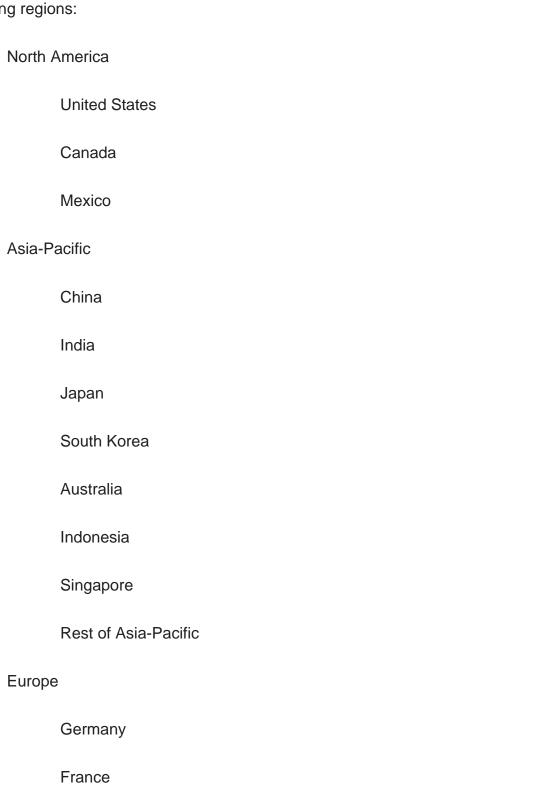






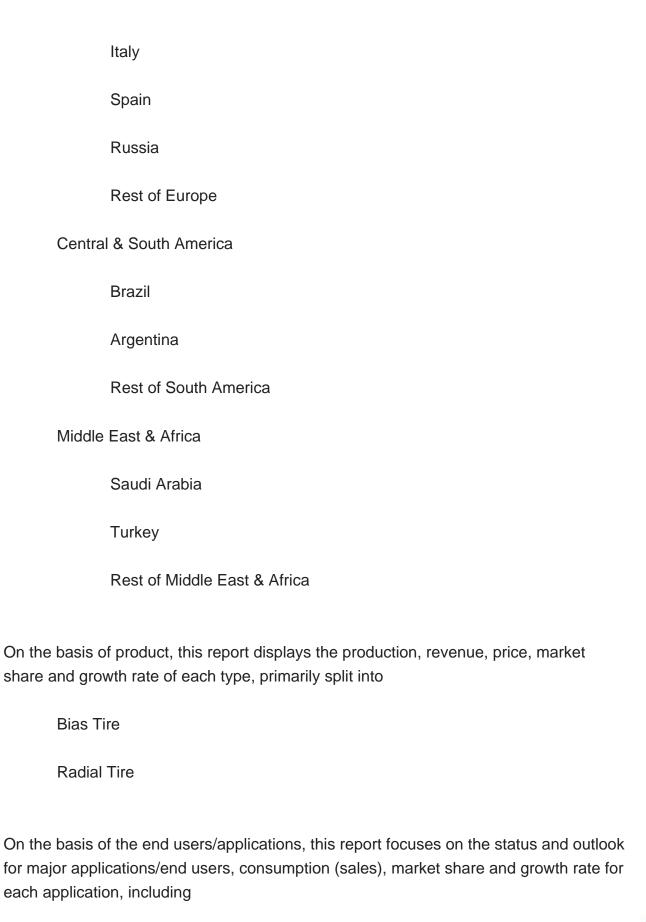
India

We can also provide the customized separate regional or country-level reports, for the following regions:



UK





Truck Tire



**Bus Tire** 

The study objectives of this report are:

To analyze and study the global Industrial Tire (IC) capacity, production, value, consumption, status (2013-2017) and forecast (2018-2025);

Focuses on the key Industrial Tire (IC) manufacturers, to study the capacity, production, value, market share and development plans in future.

Focuses on the global key manufacturers, to define, describe and analyze the market competition landscape, SWOT analysis.

To define, describe and forecast the market by type, application and region.

To analyze the global and key regions market potential and advantage, opportunity and challenge, restraints and risks.

To identify significant trends and factors driving or inhibiting the market growth.

To analyze the opportunities in the market for stakeholders by identifying the high growth segments.

To strategically analyze each submarket with respect to individual growth trend and their contribution to the market

To analyze competitive developments such as expansions, agreements, new product launches, and acquisitions in the market

To strategically profile the key players and comprehensively analyze their growth strategies.

In this study, the years considered to estimate the market size of Industrial Tire (IC) are as follows:

History Year: 2013-2017



Base Year: 2017

Estimated Year: 2018

Forecast Year 2018 to 2025

For the data information by region, company, type and application, 2017 is considered as the base year. Whenever data information was unavailable for the base year, the prior year has been considered.

Key Stakeholders

Industrial Tire (IC) Manufacturers

Industrial Tire (IC) Distributors/Traders/Wholesalers

Industrial Tire (IC) Subcomponent Manufacturers

**Industry Association** 

Downstream Vendors

**Available Customizations** 

With the given market data, QYResearch offers customizations according to the company's specific needs. The following customization options are available for the report:

Regional and country-level analysis of the Industrial Tire (IC) market, by end-use. Detailed analysis and profiles of additional market players.



### **Contents**

Global Industrial Tire (IC) Market Research Report 2018

#### 1 INDUSTRIAL TIRE (IC) MARKET OVERVIEW

- 1.1 Product Overview and Scope of Industrial Tire (IC)
- 1.2 Industrial Tire (IC) Segment by Type (Product Category)
- 1.2.1 Global Industrial Tire (IC) Production and CAGR (%) Comparison by Type (Product Category)(2013-2025)
- 1.2.2 Global Industrial Tire (IC) Production Market Share by Type (Product Category) in 2017
  - 1.2.3 Bias Tire
  - 1.2.4 Radial Tire
- 1.3 Global Industrial Tire (IC) Segment by Application
- 1.3.1 Industrial Tire (IC) Consumption (Sales) Comparison by Application (2013-2025)
- 1.3.2 Truck Tire
- 1.3.3 Bus Tire
- 1.4 Global Industrial Tire (IC) Market by Region (2013-2025)
- 1.4.1 Global Industrial Tire (IC) Market Size (Value) and CAGR (%) Comparison by Region (2013-2025)
  - 1.4.2 United States Status and Prospect (2013-2025)
  - 1.4.3 EU Status and Prospect (2013-2025)
  - 1.4.4 China Status and Prospect (2013-2025)
  - 1.4.5 Japan Status and Prospect (2013-2025)
  - 1.4.6 South Korea Status and Prospect (2013-2025)
  - 1.4.7 India Status and Prospect (2013-2025)
- 1.5 Global Market Size (Value) of Industrial Tire (IC) (2013-2025)
  - 1.5.1 Global Industrial Tire (IC) Revenue Status and Outlook (2013-2025)
  - 1.5.2 Global Industrial Tire (IC) Capacity, Production Status and Outlook (2013-2025)

#### 2 GLOBAL INDUSTRIAL TIRE (IC) MARKET COMPETITION BY MANUFACTURERS

- 2.1 Global Industrial Tire (IC) Capacity, Production and Share by Manufacturers (2013-2018)
  - 2.1.1 Global Industrial Tire (IC) Capacity and Share by Manufacturers (2013-2018)
  - 2.1.2 Global Industrial Tire (IC) Production and Share by Manufacturers (2013-2018)
- 2.2 Global Industrial Tire (IC) Revenue and Share by Manufacturers (2013-2018)
- 2.3 Global Industrial Tire (IC) Average Price by Manufacturers (2013-2018)



- 2.4 Manufacturers Industrial Tire (IC) Manufacturing Base Distribution, Sales Area and Product Type
- 2.5 Industrial Tire (IC) Market Competitive Situation and Trends
  - 2.5.1 Industrial Tire (IC) Market Concentration Rate
  - 2.5.2 Industrial Tire (IC) Market Share of Top 3 and Top 5 Manufacturers
  - 2.5.3 Mergers & Acquisitions, Expansion

# 3 GLOBAL INDUSTRIAL TIRE (IC) CAPACITY, PRODUCTION, REVENUE (VALUE) BY REGION (2013-2018)

- 3.1 Global Industrial Tire (IC) Capacity and Market Share by Region (2013-2018)
- 3.2 Global Industrial Tire (IC) Production and Market Share by Region (2013-2018)
- 3.3 Global Industrial Tire (IC) Revenue (Value) and Market Share by Region (2013-2018)
- 3.4 Global Industrial Tire (IC) Capacity, Production, Revenue, Price and Gross Margin (2013-2018)
- 3.5 United States Industrial Tire (IC) Capacity, Production, Revenue, Price and Gross Margin (2013-2018)
- 3.6 EU Industrial Tire (IC) Capacity, Production, Revenue, Price and Gross Margin (2013-2018)
- 3.7 China Industrial Tire (IC) Capacity, Production, Revenue, Price and Gross Margin (2013-2018)
- 3.8 Japan Industrial Tire (IC) Capacity, Production, Revenue, Price and Gross Margin (2013-2018)
- 3.9 South Korea Industrial Tire (IC) Capacity, Production, Revenue, Price and Gross Margin (2013-2018)
- 3.10 India Industrial Tire (IC) Capacity, Production, Revenue, Price and Gross Margin (2013-2018)

# 4 GLOBAL INDUSTRIAL TIRE (IC) SUPPLY (PRODUCTION), CONSUMPTION, EXPORT, IMPORT BY REGION (2013-2018)

- 4.1 Global Industrial Tire (IC) Consumption by Region (2013-2018)
- 4.2 United States Industrial Tire (IC) Production, Consumption, Export, Import (2013-2018)
- 4.3 EU Industrial Tire (IC) Production, Consumption, Export, Import (2013-2018)
- 4.4 China Industrial Tire (IC) Production, Consumption, Export, Import (2013-2018)
- 4.5 Japan Industrial Tire (IC) Production, Consumption, Export, Import (2013-2018)
- 4.6 South Korea Industrial Tire (IC) Production, Consumption, Export, Import



(2013-2018)

4.7 India Industrial Tire (IC) Production, Consumption, Export, Import (2013-2018)

# 5 GLOBAL INDUSTRIAL TIRE (IC) PRODUCTION, REVENUE (VALUE), PRICE TREND BY TYPE

- 5.1 Global Industrial Tire (IC) Production and Market Share by Type (2013-2018)
- 5.2 Global Industrial Tire (IC) Revenue and Market Share by Type (2013-2018)
- 5.3 Global Industrial Tire (IC) Price by Type (2013-2018)
- 5.4 Global Industrial Tire (IC) Production Growth by Type (2013-2018)

# 6 GLOBAL INDUSTRIAL TIRE (IC) MARKET ANALYSIS BY APPLICATION

- 6.1 Global Industrial Tire (IC) Consumption and Market Share by Application (2013-2018)
- 6.2 Global Industrial Tire (IC) Consumption Growth Rate by Application (2013-2018)
- 6.3 Market Drivers and Opportunities
  - 6.3.1 Potential Applications
  - 6.3.2 Emerging Markets/Countries

#### 7 GLOBAL INDUSTRIAL TIRE (IC) MANUFACTURERS PROFILES/ANALYSIS

- 7.1 Bridgestone
- 7.1.1 Company Basic Information, Manufacturing Base, Sales Area and Its Competitors
  - 7.1.2 Industrial Tire (IC) Product Category, Application and Specification
    - 7.1.2.1 Product A
  - 7.1.2.2 Product B
- 7.1.3 Bridgestone Industrial Tire (IC) Capacity, Production, Revenue, Price and Gross Margin (2013-2018)
  - 7.1.4 Main Business/Business Overview
- 7.2 Michelin
- 7.2.1 Company Basic Information, Manufacturing Base, Sales Area and Its Competitors
  - 7.2.2 Industrial Tire (IC) Product Category, Application and Specification
  - 7.2.2.1 Product A
  - 7.2.2.2 Product B
- 7.2.3 Michelin Industrial Tire (IC) Capacity, Production, Revenue, Price and Gross Margin (2013-2018)



- 7.2.4 Main Business/Business Overview
- 7.3 Goodyear
- 7.3.1 Company Basic Information, Manufacturing Base, Sales Area and Its Competitors
  - 7.3.2 Industrial Tire (IC) Product Category, Application and Specification
    - 7.3.2.1 Product A
    - 7.3.2.2 Product B
- 7.3.3 Goodyear Industrial Tire (IC) Capacity, Production, Revenue, Price and Gross Margin (2013-2018)
  - 7.3.4 Main Business/Business Overview
- 7.4 Continental
- 7.4.1 Company Basic Information, Manufacturing Base, Sales Area and Its Competitors
  - 7.4.2 Industrial Tire (IC) Product Category, Application and Specification
    - 7.4.2.1 Product A
    - 7.4.2.2 Product B
- 7.4.3 Continental Industrial Tire (IC) Capacity, Production, Revenue, Price and Gross Margin (2013-2018)
  - 7.4.4 Main Business/Business Overview
- 7.5 Pirelli
- 7.5.1 Company Basic Information, Manufacturing Base, Sales Area and Its Competitors
  - 7.5.2 Industrial Tire (IC) Product Category, Application and Specification
    - 7.5.2.1 Product A
    - 7.5.2.2 Product B
- 7.5.3 Pirelli Industrial Tire (IC) Capacity, Production, Revenue, Price and Gross Margin (2015-2018)
  - 7.5.4 Main Business/Business Overview
- 7.6 Hankook
- 7.6.1 Company Basic Information, Manufacturing Base, Sales Area and Its Competitors
  - 7.6.2 Industrial Tire (IC) Product Category, Application and Specification
    - 7.6.2.1 Product A
    - 7.6.2.2 Product B
- 7.6.3 Hankook Industrial Tire (IC) Capacity, Production, Revenue, Price and Gross Margin (2013-2018)
  - 7.6.4 Main Business/Business Overview
- 7.7 Sumitomo
  - 7.7.1 Company Basic Information, Manufacturing Base, Sales Area and Its



#### Competitors

- 7.7.2 Industrial Tire (IC) Product Category, Application and Specification
  - 7.7.2.1 Product A
  - 7.7.2.2 Product B
- 7.7.3 Sumitomo Industrial Tire (IC) Capacity, Production, Revenue, Price and Gross Margin (2013-2018)
  - 7.7.4 Main Business/Business Overview
- 7.8 Yokohama
- 7.8.1 Company Basic Information, Manufacturing Base, Sales Area and Its Competitors
  - 7.8.2 Industrial Tire (IC) Product Category, Application and Specification
    - 7.8.2.1 Product A
    - 7.8.2.2 Product B
- 7.8.3 Yokohama Industrial Tire (IC) Capacity, Production, Revenue, Price and Gross Margin (2013-2018)
  - 7.8.4 Main Business/Business Overview
- 7.9 Maxxis
- 7.9.1 Company Basic Information, Manufacturing Base, Sales Area and Its Competitors
  - 7.9.2 Industrial Tire (IC) Product Category, Application and Specification
  - 7.9.2.1 Product A
  - 7.9.2.2 Product B
- 7.9.3 Maxxis Industrial Tire (IC) Capacity, Production, Revenue, Price and Gross Margin (2013-2018)
  - 7.9.4 Main Business/Business Overview
- 7.8 Zhongce
- 7.10.1 Company Basic Information, Manufacturing Base, Sales Area and Its Competitors
  - 7.10.2 Industrial Tire (IC) Product Category, Application and Specification
    - 7.10.2.1 Product A
    - 7.10.2.2 Product B
- 7.10.3 Zhongce Industrial Tire (IC) Capacity, Production, Revenue, Price and Gross Margin (2013-2018)
  - 7.10.4 Main Business/Business Overview
- 7.11 GITI Tire
- 7.12 Cooper Tire
- 7.13 Kumho Tire
- 7.14 Toyo Tire
- 7.15 Apollo Tyres



- 7.16 Triangle Group
- 7.17 Nexen Tire
- 7.18 Hengfeng Rubber
- 7.19 Nokian Tyres

# 8 INDUSTRIAL TIRE (IC) MANUFACTURING COST ANALYSIS

- 8.1 Industrial Tire (IC) Key Raw Materials Analysis
  - 8.1.1 Key Raw Materials
  - 8.1.2 Price Trend of Key Raw Materials
  - 8.1.3 Key Suppliers of Raw Materials
  - 8.1.4 Market Concentration Rate of Raw Materials
- 8.2 Proportion of Manufacturing Cost Structure
  - 8.2.1 Raw Materials
  - 8.2.2 Labor Cost
  - 8.2.3 Manufacturing Expenses
- 8.3 Manufacturing Process Analysis of Industrial Tire (IC)

#### 9 INDUSTRIAL CHAIN, SOURCING STRATEGY AND DOWNSTREAM BUYERS

- 9.1 Industrial Tire (IC) Industrial Chain Analysis
- 9.2 Upstream Raw Materials Sourcing
- 9.3 Raw Materials Sources of Industrial Tire (IC) Major Manufacturers in 2017
- 9.4 Downstream Buyers

### 10 MARKETING STRATEGY ANALYSIS, DISTRIBUTORS/TRADERS

- 10.1 Marketing Channel
  - 10.1.1 Direct Marketing
  - 10.1.2 Indirect Marketing
  - 10.1.3 Marketing Channel Development Trend
- 10.2 Market Positioning
  - 10.2.1 Pricing Strategy
  - 10.2.2 Brand Strategy
  - 10.2.3 Target Client
- 10.3 Distributors/Traders List

#### 11 MARKET EFFECT FACTORS ANALYSIS



- 11.1 Technology Progress/Risk
  - 11.1.1 Substitutes Threat
  - 11.1.2 Technology Progress in Related Industry
- 11.2 Consumer Needs/Customer Preference Change
- 11.3 Economic/Political Environmental Change

## 12 GLOBAL INDUSTRIAL TIRE (IC) MARKET FORECAST (2018-2025)

- 12.1 Global Industrial Tire (IC) Capacity, Production, Revenue Forecast (2018-2025)
- 12.1.1 Global Industrial Tire (IC) Capacity, Production and Growth Rate Forecast (2018-2025)
  - 12.1.2 Global Industrial Tire (IC) Revenue and Growth Rate Forecast (2018-2025)
  - 12.1.3 Global Industrial Tire (IC) Price and Trend Forecast (2018-2025)
- 12.2 Global Industrial Tire (IC) Production, Consumption, Import and Export Forecast by Region (2018-2025)
- 12.2.1 United States Industrial Tire (IC) Production, Revenue, Consumption, Export and Import Forecast (2018-2025)
- 12.2.2 EU Industrial Tire (IC) Production, Revenue, Consumption, Export and Import Forecast (2018-2025)
- 12.2.3 China Industrial Tire (IC) Production, Revenue, Consumption, Export and Import Forecast (2018-2025)
- 12.2.4 Japan Industrial Tire (IC) Production, Revenue, Consumption, Export and Import Forecast (2018-2025)
- 12.2.5 South Korea Industrial Tire (IC) Production, Revenue, Consumption, Export and Import Forecast (2018-2025)
- 12.2.6 India Industrial Tire (IC) Production, Revenue, Consumption, Export and Import Forecast (2018-2025)
- 12.3 Global Industrial Tire (IC) Production, Revenue and Price Forecast by Type (2018-2025)
- 12.4 Global Industrial Tire (IC) Consumption Forecast by Application (2018-2025)

#### 13 RESEARCH FINDINGS AND CONCLUSION

#### 14 APPENDIX

- 14.1 Methodology/Research Approach
  - 14.1.1 Research Programs/Design
  - 14.1.2 Market Size Estimation
  - 14.1.3 Market Breakdown and Data Triangulation



14.2 Data Source14.2.1 Secondary Sources14.2.2 Primary Sources

14.3 Disclaimer

The report requires updating with new data and is sent in 2-3 business days after order is placed.



### **List Of Tables**

#### LIST OF TABLES AND FIGURES

Figure Picture of Industrial Tire (IC)

Figure Global Industrial Tire (IC) Production () and CAGR (%) Comparison by Types (Product Category) (2013-2025)

Figure Global Industrial Tire (IC) Production Market Share by Types (Product Category) in 2017

Figure Product Picture of Bias Tire

Table Major Manufacturers of Bias Tire

Figure Product Picture of Radial Tire

Table Major Manufacturers of Radial Tire

Figure Global Industrial Tire (IC) Consumption (K Units) by Applications (2013-2025)

Figure Global Industrial Tire (IC) Consumption Market Share by Applications in 2017

Figure Truck Tire Examples

Table Key Downstream Customer in Truck Tire

Figure Bus Tire Examples

Table Key Downstream Customer in Bus Tire

Figure Global Industrial Tire (IC) Market Size (Million USD), Comparison (K Units) and CAGR (%) by Regions (2013-2025)

Figure United States Industrial Tire (IC) Revenue (Million USD) and Growth Rate (2013-2025)

Figure EU Industrial Tire (IC) Revenue (Million USD) and Growth Rate (2013-2025)

Figure China Industrial Tire (IC) Revenue (Million USD) and Growth Rate (2013-2025)

Figure Japan Industrial Tire (IC) Revenue (Million USD) and Growth Rate (2013-2025)

Figure South Korea Industrial Tire (IC) Revenue (Million USD) and Growth Rate (2013-2025)

Figure India Industrial Tire (IC) Revenue (Million USD) and Growth Rate (2013-2025) Figure Global Industrial Tire (IC) Revenue (Million USD) Status and Outlook (2013-2025)

Figure Global Industrial Tire (IC) Capacity, Production (K Units) Status and Outlook (2013-2025)

Figure Global Industrial Tire (IC) Major Players Product Capacity (K Units) (2013-2018) Table Global Industrial Tire (IC) Capacity (K Units) of Key Manufacturers (2013-2018)

Table Global Industrial Tire (IC) Capacity Market Share of Key Manufacturers (2013-2018)

Figure Global Industrial Tire (IC) Capacity (K Units) of Key Manufacturers in 2017

Figure Global Industrial Tire (IC) Capacity (K Units) of Key Manufacturers in 2018



Figure Global Industrial Tire (IC) Major Players Product Production (K Units) (2013-2018)

Table Global Industrial Tire (IC) Production (K Units) of Key Manufacturers (2013-2018)

Table Global Industrial Tire (IC) Production Share by Manufacturers (2013-2018)

Figure 2017 Industrial Tire (IC) Production Share by Manufacturers

Figure 2017 Industrial Tire (IC) Production Share by Manufacturers

Figure Global Industrial Tire (IC) Major Players Product Revenue (Million USD) (2013-2018)

Table Global Industrial Tire (IC) Revenue (Million USD) by Manufacturers (2013-2018)

Table Global Industrial Tire (IC) Revenue Share by Manufacturers (2013-2018)

Table 2017 Global Industrial Tire (IC) Revenue Share by Manufacturers

Table 2018 Global Industrial Tire (IC) Revenue Share by Manufacturers

Table Global Market Industrial Tire (IC) Average Price (USD/Unit) of Key Manufacturers (2013-2018)

Figure Global Market Industrial Tire (IC) Average Price (USD/Unit) of Key Manufacturers in 2017

Table Manufacturers Industrial Tire (IC) Manufacturing Base Distribution and Sales Area

Table Manufacturers Industrial Tire (IC) Product Category

Figure Industrial Tire (IC) Market Share of Top 3 Manufacturers

Figure Industrial Tire (IC) Market Share of Top 5 Manufacturers

Table Global Industrial Tire (IC) Capacity (K Units) by Region (2013-2018)

Figure Global Industrial Tire (IC) Capacity Market Share by Region (2013-2018)

Figure Global Industrial Tire (IC) Capacity Market Share by Region (2013-2018)

Figure 2017 Global Industrial Tire (IC) Capacity Market Share by Region

Table Global Industrial Tire (IC) Production by Region (2013-2018)

Figure Global Industrial Tire (IC) Production (K Units) by Region (2013-2018)

Figure Global Industrial Tire (IC) Production Market Share by Region (2013-2018)

Figure 2017 Global Industrial Tire (IC) Production Market Share by Region

Table Global Industrial Tire (IC) Revenue (Million USD) by Region (2013-2018)

Table Global Industrial Tire (IC) Revenue Market Share by Region (2013-2018)

Figure Global Industrial Tire (IC) Revenue Market Share by Region (2013-2018)

Table 2017 Global Industrial Tire (IC) Revenue Market Share by Region

Figure Global Industrial Tire (IC) Capacity, Production (K Units) and Growth Rate (2013-2018)

Table Global Industrial Tire (IC) Capacity, Production (K Units), Revenue (Million USD), Price (USD/Unit) and Gross Margin (2013-2018)

Table United States Industrial Tire (IC) Capacity, Production (K Units), Revenue (Million USD), Price (USD/Unit) and Gross Margin (2013-2018)



Table EU Industrial Tire (IC) Capacity, Production (K Units), Revenue (Million USD), Price (USD/Unit) and Gross Margin (2013-2018)

Table China Industrial Tire (IC) Capacity, Production (K Units), Revenue (Million USD), Price (USD/Unit) and Gross Margin (2013-2018)

Table Japan Industrial Tire (IC) Capacity, Production (K Units), Revenue (Million USD), Price (USD/Unit) and Gross Margin (2013-2018)

Table South Korea Industrial Tire (IC) Capacity, Production (K Units), Revenue (Million USD), Price (USD/Unit) and Gross Margin (2013-2018)

Table India Industrial Tire (IC) Capacity, Production (K Units), Revenue (Million USD), Price (USD/Unit) and Gross Margin (2013-2018)

Table Global Industrial Tire (IC) Consumption (K Units) Market by Region (2013-2018)

Table Global Industrial Tire (IC) Consumption Market Share by Region (2013-2018)

Figure Global Industrial Tire (IC) Consumption Market Share by Region (2013-2018)

Figure 2017 Global Industrial Tire (IC) Consumption (K Units) Market Share by Region Table United States Industrial Tire (IC) Production, Consumption, Import & Export (K Units) (2013-2018)

Table EU Industrial Tire (IC) Production, Consumption, Import & Export (K Units) (2013-2018)

Table China Industrial Tire (IC) Production, Consumption, Import & Export (K Units) (2013-2018)

Table Japan Industrial Tire (IC) Production, Consumption, Import & Export (K Units) (2013-2018)

Table South Korea Industrial Tire (IC) Production, Consumption, Import & Export (K Units) (2013-2018)

Table India Industrial Tire (IC) Production, Consumption, Import & Export (K Units) (2013-2018)

Table Global Industrial Tire (IC) Production (K Units) by Type (2013-2018)

Table Global Industrial Tire (IC) Production Share by Type (2013-2018)

Figure Production Market Share of Industrial Tire (IC) by Type (2013-2018)

Figure 2017 Production Market Share of Industrial Tire (IC) by Type

Table Global Industrial Tire (IC) Revenue (Million USD) by Type (2013-2018)

Table Global Industrial Tire (IC) Revenue Share by Type (2013-2018)

Figure Production Revenue Share of Industrial Tire (IC) by Type (2013-2018)

Figure 2017 Revenue Market Share of Industrial Tire (IC) by Type

Table Global Industrial Tire (IC) Price (USD/Unit) by Type (2013-2018)

Figure Global Industrial Tire (IC) Production Growth by Type (2013-2018)

Table Global Industrial Tire (IC) Consumption (K Units) by Application (2013-2018)

Table Global Industrial Tire (IC) Consumption Market Share by Application (2013-2018)

Figure Global Industrial Tire (IC) Consumption Market Share by Applications



(2013-2018)

Figure Global Industrial Tire (IC) Consumption Market Share by Application in 2017 Table Global Industrial Tire (IC) Consumption Growth Rate by Application (2013-2018) Figure Global Industrial Tire (IC) Consumption Growth Rate by Application (2013-2018) Table Bridgestone Basic Information, Manufacturing Base, Sales Area and Its Competitors

Table Bridgestone Industrial Tire (IC) Capacity, Production (K Units), Revenue (Million USD), Price (USD/Unit) and Gross Margin (2013-2018)

Figure Bridgestone Industrial Tire (IC) Production Growth Rate (2013-2018)

Figure Bridgestone Industrial Tire (IC) Production Market Share (2013-2018)

Figure Bridgestone Industrial Tire (IC) Revenue Market Share (2013-2018)

Table Michelin Basic Information, Manufacturing Base, Sales Area and Its Competitors Table Michelin Industrial Tire (IC) Capacity, Production (K Units), Revenue (Million

USD), Price (USD/Unit) and Gross Margin (2013-2018)

Figure Michelin Industrial Tire (IC) Production Growth Rate (2013-2018)

Figure Michelin Industrial Tire (IC) Production Market Share (2013-2018)

Figure Michelin Industrial Tire (IC) Revenue Market Share (2013-2018)

Table Goodyear Basic Information, Manufacturing Base, Sales Area and Its Competitors

Table Goodyear Industrial Tire (IC) Capacity, Production (K Units), Revenue (Million USD), Price (USD/Unit) and Gross Margin (2013-2018)

Figure Goodyear Industrial Tire (IC) Production Growth Rate (2013-2018)

Figure Goodyear Industrial Tire (IC) Production Market Share (2013-2018)

Figure Goodyear Industrial Tire (IC) Revenue Market Share (2013-2018)

Table Continental Basic Information, Manufacturing Base, Sales Area and Its Competitors

Table Continental Industrial Tire (IC) Capacity, Production (K Units), Revenue (Million USD), Price (USD/Unit) and Gross Margin (2013-2018)

Figure Continental Industrial Tire (IC) Production Growth Rate (2013-2018)

Figure Continental Industrial Tire (IC) Production Market Share (2013-2018)

Figure Continental Industrial Tire (IC) Revenue Market Share (2013-2018)

Table Pirelli Basic Information, Manufacturing Base, Sales Area and Its Competitors

Table Pirelli Industrial Tire (IC) Capacity, Production (K Units), Revenue (Million USD),

Price (USD/Unit) and Gross Margin (2013-2018)

Figure Pirelli Industrial Tire (IC) Production Growth Rate (2013-2018)

Figure Pirelli Industrial Tire (IC) Production Market Share (2013-2018)

Figure Pirelli Industrial Tire (IC) Revenue Market Share (2013-2018)

Table Hankook Basic Information, Manufacturing Base, Sales Area and Its Competitors Table Hankook Industrial Tire (IC) Capacity, Production (K Units), Revenue (Million



USD), Price (USD/Unit) and Gross Margin (2013-2018)

Figure Hankook Industrial Tire (IC) Production Growth Rate (2013-2018)

Figure Hankook Industrial Tire (IC) Production Market Share (2013-2018)

Figure Hankook Industrial Tire (IC) Revenue Market Share (2013-2018)

Table Sumitomo Basic Information, Manufacturing Base, Sales Area and Its Competitors

Table Sumitomo Industrial Tire (IC) Capacity, Production (K Units), Revenue (Million

USD), Price (USD/Unit) and Gross Margin (2013-2018)

Figure Sumitomo Industrial Tire (IC) Production Growth Rate (2013-2018)

Figure Sumitomo Industrial Tire (IC) Production Market Share (2013-2018)

Figure Sumitomo Industrial Tire (IC) Revenue Market Share (2013-2018)

Table Yokohama Basic Information, Manufacturing Base, Sales Area and Its Competitors

Table Yokohama Industrial Tire (IC) Capacity, Production (K Units), Revenue (Million USD), Price (USD/Unit) and Gross Margin (2013-2018)

Figure Yokohama Industrial Tire (IC) Production Growth Rate (2013-2018)

Figure Yokohama Industrial Tire (IC) Production Market Share (2013-2018)

Figure Yokohama Industrial Tire (IC) Revenue Market Share (2013-2018)

Table Maxxis Basic Information, Manufacturing Base, Sales Area and Its Competitors

Table Maxxis Industrial Tire (IC) Capacity, Production (K Units), Revenue (Million USD),

Price (USD/Unit) and Gross Margin (2013-2018)

Figure Maxxis Industrial Tire (IC) Production Growth Rate (2013-2018)

Figure Maxxis Industrial Tire (IC) Production Market Share (2013-2018)

Figure Maxxis Industrial Tire (IC) Revenue Market Share (2013-2018)

Table Zhongce Basic Information, Manufacturing Base, Sales Area and Its Competitors

Table Zhongce Industrial Tire (IC) Capacity, Production (K Units), Revenue (Million

USD), Price (USD/Unit) and Gross Margin (2013-2018)

Figure Zhongce Industrial Tire (IC) Production Growth Rate (2013-2018)

Figure Zhongce Industrial Tire (IC) Production Market Share (2013-2018)

Figure Zhongce Industrial Tire (IC) Revenue Market Share (2013-2018)

Table Production Base and Market Concentration Rate of Raw Material

Figure Price Trend of Key Raw Materials

Table Key Suppliers of Raw Materials

Figure Manufacturing Cost Structure of Industrial Tire (IC)

Figure Manufacturing Process Analysis of Industrial Tire (IC)

Figure Industrial Tire (IC) Industrial Chain Analysis

Table Raw Materials Sources of Industrial Tire (IC) Major Manufacturers in 2017

Table Major Buyers of Industrial Tire (IC)

Table Distributors/Traders List



Figure Global Industrial Tire (IC) Capacity, Production (K Units) and Growth Rate Forecast (2018-2025)

Figure Global Industrial Tire (IC) Revenue (Million USD) and Growth Rate Forecast (2018-2025)

Figure Global Industrial Tire (IC) Price (Million USD) and Trend Forecast (2018-2025) Table Global Industrial Tire (IC) Production (K Units) Forecast by Region (2018-2025) Figure Global Industrial Tire (IC) Production Market Share Forecast by Region

Figure Global Industrial Tire (IC) Production Market Share Forecast by Region (2018-2025)

Table Global Industrial Tire (IC) Consumption (K Units) Forecast by Region (2018-2025) Figure Global Industrial Tire (IC) Consumption Market Share Forecast by Region (2018-2025)

Figure United States Industrial Tire (IC) Production (K Units) and Growth Rate Forecast (2018-2025)

Figure United States Industrial Tire (IC) Revenue (Million USD) and Growth Rate Forecast (2018-2025)

Table United States Industrial Tire (IC) Production, Consumption, Export and Import (K Units) Forecast (2018-2025)

Figure EU Industrial Tire (IC) Production (K Units) and Growth Rate Forecast (2018-2025)

Figure EU Industrial Tire (IC) Revenue (Million USD) and Growth Rate Forecast (2018-2025)

Table EU Industrial Tire (IC) Production, Consumption, Export and Import (K Units) Forecast (2018-2025)

Figure China Industrial Tire (IC) Production (K Units) and Growth Rate Forecast (2018-2025)

Figure China Industrial Tire (IC) Revenue (Million USD) and Growth Rate Forecast (2018-2025)

Table China Industrial Tire (IC) Production, Consumption, Export and Import (K Units) Forecast (2018-2025)

Figure Japan Industrial Tire (IC) Production (K Units) and Growth Rate Forecast (2018-2025)

Figure Japan Industrial Tire (IC) Revenue (Million USD) and Growth Rate Forecast (2018-2025)

Table Japan Industrial Tire (IC) Production, Consumption, Export and Import (K Units) Forecast (2018-2025)

Figure South Korea Industrial Tire (IC) Production (K Units) and Growth Rate Forecast (2018-2025)

Figure South Korea Industrial Tire (IC) Revenue (Million USD) and Growth Rate Forecast (2018-2025)



Table South Korea Industrial Tire (IC) Production, Consumption, Export and Import (K Units) Forecast (2018-2025)

Figure India Industrial Tire (IC) Production (K Units) and Growth Rate Forecast (2018-2025)

Figure India Industrial Tire (IC) Revenue (Million USD) and Growth Rate Forecast (2018-2025)

Table India Industrial Tire (IC) Production, Consumption, Export and Import (K Units) Forecast (2018-2025)

Table Global Industrial Tire (IC) Production (K Units) Forecast by Type (2018-2025)

Figure Global Industrial Tire (IC) Production (K Units) Forecast by Type (2018-2025)

Table Global Industrial Tire (IC) Revenue (Million USD) Forecast by Type (2018-2025)

Figure Global Industrial Tire (IC) Revenue Market Share Forecast by Type (2018-2025)

Table Global Industrial Tire (IC) Price Forecast by Type (2018-2025)

Table Global Industrial Tire (IC) Consumption (K Units) Forecast by Application (2018-2025)

Figure Global Industrial Tire (IC) Consumption (K Units) Forecast by Application (2018-2025)

Table Research Programs/Design for This Report

Figure Bottom-up and Top-down Approaches for This Report

Figure Data Triangulation

Table Key Data Information from Secondary Sources

Table Key Data Information from Primary Source



#### I would like to order

Product name: Global Industrial Tire (IC) Market Research Report 2018

Product link: <a href="https://marketpublishers.com/r/GE007E6F778EN.html">https://marketpublishers.com/r/GE007E6F778EN.html</a>

Price: US\$ 2,900.00 (Single User License / Electronic Delivery)

If you want to order Corporate License or Hard Copy, please, contact our Customer

Service:

info@marketpublishers.com

# **Payment**

First name:

To pay by Credit Card (Visa, MasterCard, American Express, PayPal), please, click button on product page <a href="https://marketpublishers.com/r/GE007E6F778EN.html">https://marketpublishers.com/r/GE007E6F778EN.html</a>

To pay by Wire Transfer, please, fill in your contact details in the form below:

Last name:	
Email:	
Company:	
Address:	
City:	
Zip code:	
Country:	
Tel:	
Fax:	
Your message:	
	**All fields are required
	Custumer signature

Please, note that by ordering from marketpublishers.com you are agreeing to our Terms & Conditions at <a href="https://marketpublishers.com/docs/terms.html">https://marketpublishers.com/docs/terms.html</a>

To place an order via fax simply print this form, fill in the information below and fax the completed form to +44 20 7900 3970