

Global Industrial Sterilizer Market Research Report 2018

https://marketpublishers.com/r/GD2CDA443B4EN.html

Date: June 2018

Pages: 106

Price: US\$ 2,900.00 (Single User License)

ID: GD2CDA443B4EN

Abstracts

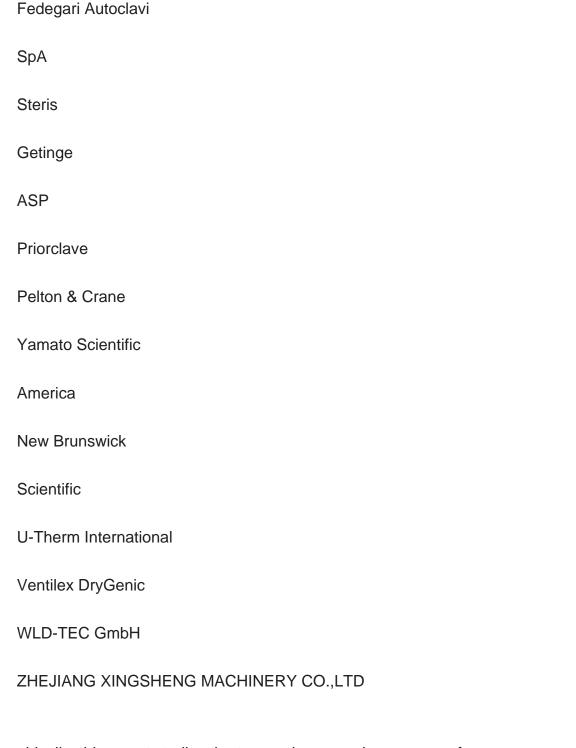
This report studies the global Industrial Sterilizer market status and forecast, categorizes the global Industrial Sterilizer market size (value & volume) by manufacturers, type, application, and region. This report focuses on the top manufacturers in North America, Europe, Japan, China, and other regions (India, Southeast Asia, Central & South America, and Middle East & Africa).

The global Industrial Sterilizer market is valued at million US\$ in 2017 and will reach million US\$ by the end of 2025, growing at a CAGR of during 2018-2025.

The major manufacturers covered in this report

Tuttnauer
Panasonic Biomedical Sales Europe B.V.
Steriline
Merck Millipore
TPS
WLD-TEC GmbH
Okawara Mfg. Co., Ltd
Amsco





Geographically, this report studies the top producers and consumers, focuses on product capacity, production, value, consumption, market share and growth opportunity in these key regions, covering

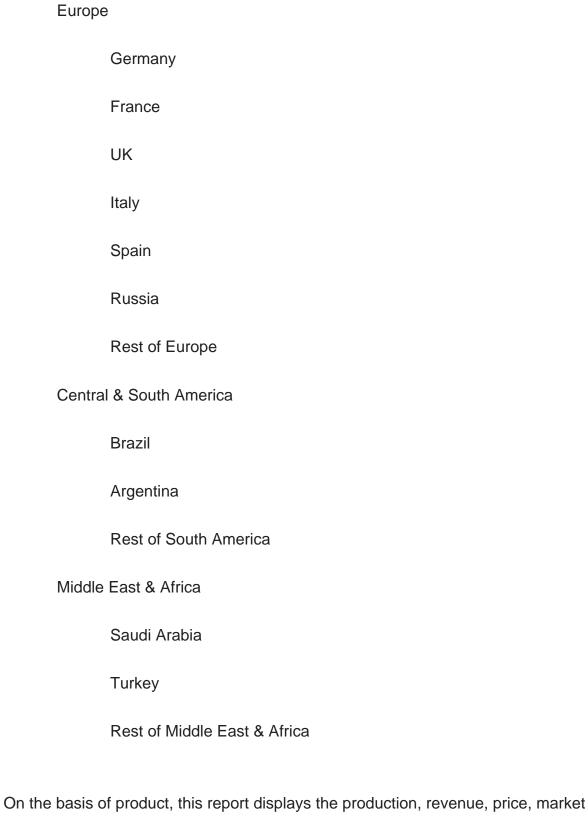
North America

Europe



China	
Japan	
Southe	east Asia
India	
n also p ng regio	rovide the customized separate regional or country-level reports, for the
North A	America
	United States
	Canada
	Mexico
Asia-P	acific
	China
	India
	Japan
	South Korea
	Australia
	Indonesia
	Singapore
	Rest of Asia-Pacific



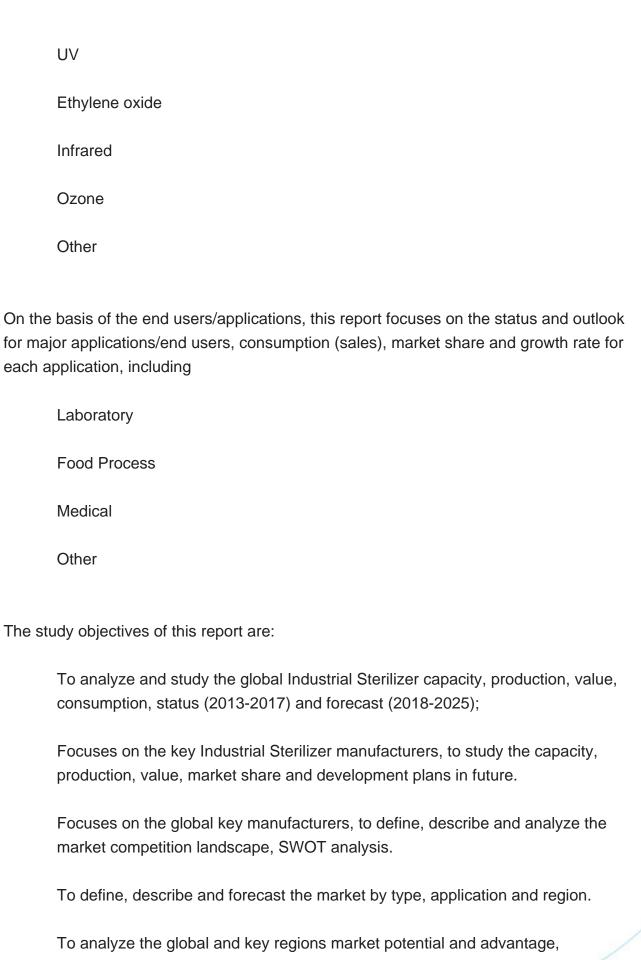


share and growth rate of each type, primarily split into

Steam

Hot air







opportunity and challenge, restraints and risks.

To identify significant trends and factors driving or inhibiting the market growth.

To analyze the opportunities in the market for stakeholders by identifying the high growth segments.

To strategically analyze each submarket with respect to individual growth trend and their contribution to the market

To analyze competitive developments such as expansions, agreements, new product launches, and acquisitions in the market

To strategically profile the key players and comprehensively analyze their growth strategies.

In this study, the years considered to estimate the market size of Industrial Sterilizer are as follows:

History Year: 2013-2017

Base Year: 2017

Estimated Year: 2018

Forecast Year 2018 to 2025

For the data information by region, company, type and application, 2017 is considered as the base year. Whenever data information was unavailable for the base year, the prior year has been considered.

Key Stakeholders

Industrial Sterilizer Manufacturers

Industrial Sterilizer Distributors/Traders/Wholesalers

Industrial Sterilizer Subcomponent Manufacturers

Industry Association

Downstream Vendors

Available Customizations



With the given market data, QYResearch offers customizations according to the company's specific needs. The following customization options are available for the report:

Regional and country-level analysis of the Industrial Sterilizer market, by end-use. Detailed analysis and profiles of additional market players.



Contents

Global Industrial Sterilizer Market Research Report 2018

1 INDUSTRIAL STERILIZER MARKET OVERVIEW

- 1.1 Product Overview and Scope of Industrial Sterilizer
- 1.2 Industrial Sterilizer Segment by Type (Product Category)
- 1.2.1 Global Industrial Sterilizer Production and CAGR (%) Comparison by Type (Product Category)(2013-2025)
- 1.2.2 Global Industrial Sterilizer Production Market Share by Type (Product Category) in 2017
 - 1.2.3 Steam
 - 1.2.4 Hot air
 - 1.2.5 UV
 - 1.2.6 Ethylene oxide
 - 1.2.7 Infrared
 - 1.2.8 Ozone
 - 1.2.9 Other
- 1.3 Global Industrial Sterilizer Segment by Application
- 1.3.1 Industrial Sterilizer Consumption (Sales) Comparison by Application (2013-2025)
- 1.3.2 Laboratory
- 1.3.3 Food Process
- 1.3.4 Medical
- 1.3.5 Other
- 1.4 Global Industrial Sterilizer Market by Region (2013-2025)
- 1.4.1 Global Industrial Sterilizer Market Size (Value) and CAGR (%) Comparison by Region (2013-2025)
 - 1.4.2 North America Status and Prospect (2013-2025)
 - 1.4.3 Europe Status and Prospect (2013-2025)
 - 1.4.4 China Status and Prospect (2013-2025)
 - 1.4.5 Japan Status and Prospect (2013-2025)
 - 1.4.6 Southeast Asia Status and Prospect (2013-2025)
 - 1.4.7 India Status and Prospect (2013-2025)
- 1.5 Global Market Size (Value) of Industrial Sterilizer (2013-2025)
 - 1.5.1 Global Industrial Sterilizer Revenue Status and Outlook (2013-2025)
 - 1.5.2 Global Industrial Sterilizer Capacity, Production Status and Outlook (2013-2025)

2 GLOBAL INDUSTRIAL STERILIZER MARKET COMPETITION BY



MANUFACTURERS

- 2.1 Global Industrial Sterilizer Capacity, Production and Share by Manufacturers (2013-2018)
 - 2.1.1 Global Industrial Sterilizer Capacity and Share by Manufacturers (2013-2018)
 - 2.1.2 Global Industrial Sterilizer Production and Share by Manufacturers (2013-2018)
- 2.2 Global Industrial Sterilizer Revenue and Share by Manufacturers (2013-2018)
- 2.3 Global Industrial Sterilizer Average Price by Manufacturers (2013-2018)
- 2.4 Manufacturers Industrial Sterilizer Manufacturing Base Distribution, Sales Area and Product Type
- 2.5 Industrial Sterilizer Market Competitive Situation and Trends
 - 2.5.1 Industrial Sterilizer Market Concentration Rate
 - 2.5.2 Industrial Sterilizer Market Share of Top 3 and Top 5 Manufacturers
 - 2.5.3 Mergers & Acquisitions, Expansion

3 GLOBAL INDUSTRIAL STERILIZER CAPACITY, PRODUCTION, REVENUE (VALUE) BY REGION (2013-2018)

- 3.1 Global Industrial Sterilizer Capacity and Market Share by Region (2013-2018)
- 3.2 Global Industrial Sterilizer Production and Market Share by Region (2013-2018)
- 3.3 Global Industrial Sterilizer Revenue (Value) and Market Share by Region (2013-2018)
- 3.4 Global Industrial Sterilizer Capacity, Production, Revenue, Price and Gross Margin (2013-2018)
- 3.5 North America Industrial Sterilizer Capacity, Production, Revenue, Price and Gross Margin (2013-2018)
- 3.6 Europe Industrial Sterilizer Capacity, Production, Revenue, Price and Gross Margin (2013-2018)
- 3.7 China Industrial Sterilizer Capacity, Production, Revenue, Price and Gross Margin (2013-2018)
- 3.8 Japan Industrial Sterilizer Capacity, Production, Revenue, Price and Gross Margin (2013-2018)
- 3.9 Southeast Asia Industrial Sterilizer Capacity, Production, Revenue, Price and Gross Margin (2013-2018)
- 3.10 India Industrial Sterilizer Capacity, Production, Revenue, Price and Gross Margin (2013-2018)

4 GLOBAL INDUSTRIAL STERILIZER SUPPLY (PRODUCTION), CONSUMPTION, EXPORT, IMPORT BY REGION (2013-2018)



- 4.1 Global Industrial Sterilizer Consumption by Region (2013-2018)
- 4.2 North America Industrial Sterilizer Production, Consumption, Export, Import (2013-2018)
- 4.3 Europe Industrial Sterilizer Production, Consumption, Export, Import (2013-2018)
- 4.4 China Industrial Sterilizer Production, Consumption, Export, Import (2013-2018)
- 4.5 Japan Industrial Sterilizer Production, Consumption, Export, Import (2013-2018)
- 4.6 Southeast Asia Industrial Sterilizer Production, Consumption, Export, Import (2013-2018)
- 4.7 India Industrial Sterilizer Production, Consumption, Export, Import (2013-2018)

5 GLOBAL INDUSTRIAL STERILIZER PRODUCTION, REVENUE (VALUE), PRICE TREND BY TYPE

- 5.1 Global Industrial Sterilizer Production and Market Share by Type (2013-2018)
- 5.2 Global Industrial Sterilizer Revenue and Market Share by Type (2013-2018)
- 5.3 Global Industrial Sterilizer Price by Type (2013-2018)
- 5.4 Global Industrial Sterilizer Production Growth by Type (2013-2018)

6 GLOBAL INDUSTRIAL STERILIZER MARKET ANALYSIS BY APPLICATION

- 6.1 Global Industrial Sterilizer Consumption and Market Share by Application (2013-2018)
- 6.2 Global Industrial Sterilizer Consumption Growth Rate by Application (2013-2018)
- 6.3 Market Drivers and Opportunities
 - 6.3.1 Potential Applications
 - 6.3.2 Emerging Markets/Countries

7 GLOBAL INDUSTRIAL STERILIZER MANUFACTURERS PROFILES/ANALYSIS

- 7.1 Tuttnauer
- 7.1.1 Company Basic Information, Manufacturing Base, Sales Area and Its Competitors
 - 7.1.2 Industrial Sterilizer Product Category, Application and Specification
 - 7.1.2.1 Product A
 - 7.1.2.2 Product B
- 7.1.3 Tuttnauer Industrial Sterilizer Capacity, Production, Revenue, Price and Gross Margin (2013-2018)
 - 7.1.4 Main Business/Business Overview



- 7.2 Panasonic Biomedical Sales Europe B.V.
- 7.2.1 Company Basic Information, Manufacturing Base, Sales Area and Its Competitors
 - 7.2.2 Industrial Sterilizer Product Category, Application and Specification
 - 7.2.2.1 Product A
 - 7.2.2.2 Product B
- 7.2.3 Panasonic Biomedical Sales Europe B.V. Industrial Sterilizer Capacity,

Production, Revenue, Price and Gross Margin (2013-2018)

- 7.2.4 Main Business/Business Overview
- 7.3 Steriline
- 7.3.1 Company Basic Information, Manufacturing Base, Sales Area and Its Competitors
 - 7.3.2 Industrial Sterilizer Product Category, Application and Specification
 - 7.3.2.1 Product A
 - 7.3.2.2 Product B
- 7.3.3 Steriline Industrial Sterilizer Capacity, Production, Revenue, Price and Gross Margin (2013-2018)
 - 7.3.4 Main Business/Business Overview
- 7.4 Merck Millipore
- 7.4.1 Company Basic Information, Manufacturing Base, Sales Area and Its Competitors
 - 7.4.2 Industrial Sterilizer Product Category, Application and Specification
 - 7.4.2.1 Product A
 - 7.4.2.2 Product B
- 7.4.3 Merck Millipore Industrial Sterilizer Capacity, Production, Revenue, Price and Gross Margin (2013-2018)
 - 7.4.4 Main Business/Business Overview
- **7.5 TPS**
- 7.5.1 Company Basic Information, Manufacturing Base, Sales Area and Its Competitors
 - 7.5.2 Industrial Sterilizer Product Category, Application and Specification
 - 7.5.2.1 Product A
 - 7.5.2.2 Product B
- 7.5.3 TPS Industrial Sterilizer Capacity, Production, Revenue, Price and Gross Margin (2015-2018)
 - 7.5.4 Main Business/Business Overview
- 7.6 WLD-TEC GmbH
- 7.6.1 Company Basic Information, Manufacturing Base, Sales Area and Its Competitors



- 7.6.2 Industrial Sterilizer Product Category, Application and Specification
 - 7.6.2.1 Product A
 - 7.6.2.2 Product B
- 7.6.3 WLD-TEC GmbH Industrial Sterilizer Capacity, Production, Revenue, Price and Gross Margin (2013-2018)
 - 7.6.4 Main Business/Business Overview
- 7.7 Okawara Mfg. Co., Ltd
- 7.7.1 Company Basic Information, Manufacturing Base, Sales Area and Its Competitors
 - 7.7.2 Industrial Sterilizer Product Category, Application and Specification
 - 7.7.2.1 Product A
 - 7.7.2.2 Product B
- 7.7.3 Okawara Mfg. Co., Ltd Industrial Sterilizer Capacity, Production, Revenue, Price and Gross Margin (2013-2018)
 - 7.7.4 Main Business/Business Overview
- 7.8 Amsco
- 7.8.1 Company Basic Information, Manufacturing Base, Sales Area and Its Competitors
 - 7.8.2 Industrial Sterilizer Product Category, Application and Specification
 - 7.8.2.1 Product A
 - 7.8.2.2 Product B
- 7.8.3 Amsco Industrial Sterilizer Capacity, Production, Revenue, Price and Gross Margin (2013-2018)
 - 7.8.4 Main Business/Business Overview
- 7.9 Fedegari Autoclavi
- 7.9.1 Company Basic Information, Manufacturing Base, Sales Area and Its Competitors
 - 7.9.2 Industrial Sterilizer Product Category, Application and Specification
 - 7.9.2.1 Product A
 - 7.9.2.2 Product B
- 7.9.3 Fedegari Autoclavi Industrial Sterilizer Capacity, Production, Revenue, Price and Gross Margin (2013-2018)
 - 7.9.4 Main Business/Business Overview
- 7.8 SpA
- 7.10.1 Company Basic Information, Manufacturing Base, Sales Area and Its Competitors
 - 7.10.2 Industrial Sterilizer Product Category, Application and Specification
 - 7.10.2.1 Product A
 - 7.10.2.2 Product B



7.10.3 SpA Industrial Sterilizer Capacity, Production, Revenue, Price and Gross Margin (2013-2018)

- 7.10.4 Main Business/Business Overview
- 7.11 Steris
- 7.12 Getinge
- 7.13 ASP
- 7.14 Priorclave
- 7.15 Pelton & Crane
- 7.16 Yamato Scientific
- 7.17 America
- 7.18 New Brunswick
- 7.19 Scientific
- 7.20 U-Therm International
- 7.21 Ventilex DryGenic
- 7.22 WLD-TEC GmbH
- 7.23 ZHEJIANG XINGSHENG MACHINERY CO.,LTD

8 INDUSTRIAL STERILIZER MANUFACTURING COST ANALYSIS

- 8.1 Industrial Sterilizer Key Raw Materials Analysis
 - 8.1.1 Key Raw Materials
 - 8.1.2 Price Trend of Key Raw Materials
 - 8.1.3 Key Suppliers of Raw Materials
 - 8.1.4 Market Concentration Rate of Raw Materials
- 8.2 Proportion of Manufacturing Cost Structure
 - 8.2.1 Raw Materials
 - 8.2.2 Labor Cost
 - 8.2.3 Manufacturing Expenses
- 8.3 Manufacturing Process Analysis of Industrial Sterilizer

9 INDUSTRIAL CHAIN, SOURCING STRATEGY AND DOWNSTREAM BUYERS

- 9.1 Industrial Sterilizer Industrial Chain Analysis
- 9.2 Upstream Raw Materials Sourcing
- 9.3 Raw Materials Sources of Industrial Sterilizer Major Manufacturers in 2017
- 9.4 Downstream Buyers

10 MARKETING STRATEGY ANALYSIS, DISTRIBUTORS/TRADERS



- 10.1 Marketing Channel
 - 10.1.1 Direct Marketing
 - 10.1.2 Indirect Marketing
 - 10.1.3 Marketing Channel Development Trend
- 10.2 Market Positioning
 - 10.2.1 Pricing Strategy
- 10.2.2 Brand Strategy
- 10.2.3 Target Client
- 10.3 Distributors/Traders List

11 MARKET EFFECT FACTORS ANALYSIS

- 11.1 Technology Progress/Risk
 - 11.1.1 Substitutes Threat
 - 11.1.2 Technology Progress in Related Industry
- 11.2 Consumer Needs/Customer Preference Change
- 11.3 Economic/Political Environmental Change

12 GLOBAL INDUSTRIAL STERILIZER MARKET FORECAST (2018-2025)

- 12.1 Global Industrial Sterilizer Capacity, Production, Revenue Forecast (2018-2025)
- 12.1.1 Global Industrial Sterilizer Capacity, Production and Growth Rate Forecast (2018-2025)
- 12.1.2 Global Industrial Sterilizer Revenue and Growth Rate Forecast (2018-2025)
- 12.1.3 Global Industrial Sterilizer Price and Trend Forecast (2018-2025)
- 12.2 Global Industrial Sterilizer Production, Consumption, Import and Export Forecast by Region (2018-2025)
- 12.2.1 North America Industrial Sterilizer Production, Revenue, Consumption, Export and Import Forecast (2018-2025)
- 12.2.2 Europe Industrial Sterilizer Production, Revenue, Consumption, Export and Import Forecast (2018-2025)
- 12.2.3 China Industrial Sterilizer Production, Revenue, Consumption, Export and Import Forecast (2018-2025)
- 12.2.4 Japan Industrial Sterilizer Production, Revenue, Consumption, Export and Import Forecast (2018-2025)
- 12.2.5 Southeast Asia Industrial Sterilizer Production, Revenue, Consumption, Export and Import Forecast (2018-2025)
- 12.2.6 India Industrial Sterilizer Production, Revenue, Consumption, Export and Import Forecast (2018-2025)



- 12.3 Global Industrial Sterilizer Production, Revenue and Price Forecast by Type (2018-2025)
- 12.4 Global Industrial Sterilizer Consumption Forecast by Application (2018-2025)

13 RESEARCH FINDINGS AND CONCLUSION

14 APPENDIX

- 14.1 Methodology/Research Approach
 - 14.1.1 Research Programs/Design
 - 14.1.2 Market Size Estimation
 - 14.1.3 Market Breakdown and Data Triangulation
- 14.2 Data Source
 - 14.2.1 Secondary Sources
 - 14.2.2 Primary Sources
- 14.3 Disclaimer

The report requires updating with new data and is sent in 2-3 business days after order is placed.



List Of Tables

LIST OF TABLES AND FIGURES

Figure Picture of Industrial Sterilizer

Figure Global Industrial Sterilizer Production () and CAGR (%) Comparison by Types (Product Category) (2013-2025)

Figure Global Industrial Sterilizer Production Market Share by Types (Product Category) in 2017

Figure Product Picture of Steam

Table Major Manufacturers of Steam

Figure Product Picture of Hot air

Table Major Manufacturers of Hot air

Figure Product Picture of UV

Table Major Manufacturers of UV

Figure Product Picture of Ethylene oxide

Table Major Manufacturers of Ethylene oxide

Figure Product Picture of Infrared

Table Major Manufacturers of Infrared

Figure Product Picture of Ozone

Table Major Manufacturers of Ozone

Figure Product Picture of Other

Table Major Manufacturers of Other

Figure Global Industrial Sterilizer Consumption (K Units) by Applications (2013-2025)

Figure Global Industrial Sterilizer Consumption Market Share by Applications in 2017

Figure Laboratory Examples

Table Key Downstream Customer in Laboratory

Figure Food Process Examples

Table Key Downstream Customer in Food Process

Figure Medical Examples

Table Key Downstream Customer in Medical

Figure Other Examples

Table Key Downstream Customer in Other

Figure Global Industrial Sterilizer Market Size (Million USD), Comparison (K Units) and CAGR (%) by Regions (2013-2025)

Figure North America Industrial Sterilizer Revenue (Million USD) and Growth Rate (2013-2025)

Figure Europe Industrial Sterilizer Revenue (Million USD) and Growth Rate (2013-2025)

Figure China Industrial Sterilizer Revenue (Million USD) and Growth Rate (2013-2025)

Figure Japan Industrial Sterilizer Revenue (Million USD) and Growth Rate (2013-2025)



Figure Southeast Asia Industrial Sterilizer Revenue (Million USD) and Growth Rate (2013-2025)

Figure India Industrial Sterilizer Revenue (Million USD) and Growth Rate (2013-2025) Figure Global Industrial Sterilizer Revenue (Million USD) Status and Outlook (2013-2025)

Figure Global Industrial Sterilizer Capacity, Production (K Units) Status and Outlook (2013-2025)

Figure Global Industrial Sterilizer Major Players Product Capacity (K Units) (2013-2018) Table Global Industrial Sterilizer Capacity (K Units) of Key Manufacturers (2013-2018) Table Global Industrial Sterilizer Capacity Market Share of Key Manufacturers (2013-2018)

Figure Global Industrial Sterilizer Capacity (K Units) of Key Manufacturers in 2017 Figure Global Industrial Sterilizer Capacity (K Units) of Key Manufacturers in 2018 Figure Global Industrial Sterilizer Major Players Product Production (K Units) (2013-2018)

Table Global Industrial Sterilizer Production (K Units) of Key Manufacturers (2013-2018)

Table Global Industrial Sterilizer Production Share by Manufacturers (2013-2018)

Figure 2017 Industrial Sterilizer Production Share by Manufacturers

Figure 2017 Industrial Sterilizer Production Share by Manufacturers

Figure Global Industrial Sterilizer Major Players Product Revenue (Million USD) (2013-2018)

Table Global Industrial Sterilizer Revenue (Million USD) by Manufacturers (2013-2018)

Table Global Industrial Sterilizer Revenue Share by Manufacturers (2013-2018)

Table 2017 Global Industrial Sterilizer Revenue Share by Manufacturers

Table 2018 Global Industrial Sterilizer Revenue Share by Manufacturers

Table Global Market Industrial Sterilizer Average Price (USD/Unit) of Key Manufacturers (2013-2018)

Figure Global Market Industrial Sterilizer Average Price (USD/Unit) of Key Manufacturers in 2017

Table Manufacturers Industrial Sterilizer Manufacturing Base Distribution and Sales Area

Table Manufacturers Industrial Sterilizer Product Category

Figure Industrial Sterilizer Market Share of Top 3 Manufacturers

Figure Industrial Sterilizer Market Share of Top 5 Manufacturers

Table Global Industrial Sterilizer Capacity (K Units) by Region (2013-2018)

Figure Global Industrial Sterilizer Capacity Market Share by Region (2013-2018)

Figure Global Industrial Sterilizer Capacity Market Share by Region (2013-2018)

Figure 2017 Global Industrial Sterilizer Capacity Market Share by Region

Table Global Industrial Sterilizer Production by Region (2013-2018)



Figure Global Industrial Sterilizer Production (K Units) by Region (2013-2018)

Figure Global Industrial Sterilizer Production Market Share by Region (2013-2018)

Figure 2017 Global Industrial Sterilizer Production Market Share by Region

Table Global Industrial Sterilizer Revenue (Million USD) by Region (2013-2018)

Table Global Industrial Sterilizer Revenue Market Share by Region (2013-2018)

Figure Global Industrial Sterilizer Revenue Market Share by Region (2013-2018)

Table 2017 Global Industrial Sterilizer Revenue Market Share by Region

Figure Global Industrial Sterilizer Capacity, Production (K Units) and Growth Rate (2013-2018)

Table Global Industrial Sterilizer Capacity, Production (K Units), Revenue (Million USD), Price (USD/Unit) and Gross Margin (2013-2018)

Table North America Industrial Sterilizer Capacity, Production (K Units), Revenue (Million USD), Price (USD/Unit) and Gross Margin (2013-2018)

Table Europe Industrial Sterilizer Capacity, Production (K Units), Revenue (Million USD), Price (USD/Unit) and Gross Margin (2013-2018)

Table China Industrial Sterilizer Capacity, Production (K Units), Revenue (Million USD), Price (USD/Unit) and Gross Margin (2013-2018)

Table Japan Industrial Sterilizer Capacity, Production (K Units), Revenue (Million USD), Price (USD/Unit) and Gross Margin (2013-2018)

Table Southeast Asia Industrial Sterilizer Capacity, Production (K Units), Revenue (Million USD), Price (USD/Unit) and Gross Margin (2013-2018)

Table India Industrial Sterilizer Capacity, Production (K Units), Revenue (Million USD), Price (USD/Unit) and Gross Margin (2013-2018)

Table Global Industrial Sterilizer Consumption (K Units) Market by Region (2013-2018)

Table Global Industrial Sterilizer Consumption Market Share by Region (2013-2018)

Figure Global Industrial Sterilizer Consumption Market Share by Region (2013-2018)

Figure 2017 Global Industrial Sterilizer Consumption (K Units) Market Share by Region

Table North America Industrial Sterilizer Production, Consumption, Import & Export (K Units) (2013-2018)

Table Europe Industrial Sterilizer Production, Consumption, Import & Export (K Units) (2013-2018)

Table China Industrial Sterilizer Production, Consumption, Import & Export (K Units) (2013-2018)

Table Japan Industrial Sterilizer Production, Consumption, Import & Export (K Units) (2013-2018)

Table Southeast Asia Industrial Sterilizer Production, Consumption, Import & Export (K Units) (2013-2018)

Table India Industrial Sterilizer Production, Consumption, Import & Export (K Units) (2013-2018)



Table Global Industrial Sterilizer Production (K Units) by Type (2013-2018)

Table Global Industrial Sterilizer Production Share by Type (2013-2018)

Figure Production Market Share of Industrial Sterilizer by Type (2013-2018)

Figure 2017 Production Market Share of Industrial Sterilizer by Type

Table Global Industrial Sterilizer Revenue (Million USD) by Type (2013-2018)

Table Global Industrial Sterilizer Revenue Share by Type (2013-2018)

Figure Production Revenue Share of Industrial Sterilizer by Type (2013-2018)

Figure 2017 Revenue Market Share of Industrial Sterilizer by Type

Table Global Industrial Sterilizer Price (USD/Unit) by Type (2013-2018)

Figure Global Industrial Sterilizer Production Growth by Type (2013-2018)

Table Global Industrial Sterilizer Consumption (K Units) by Application (2013-2018)

Table Global Industrial Sterilizer Consumption Market Share by Application (2013-2018)

Figure Global Industrial Sterilizer Consumption Market Share by Applications (2013-2018)

Figure Global Industrial Sterilizer Consumption Market Share by Application in 2017

Table Global Industrial Sterilizer Consumption Growth Rate by Application (2013-2018)

Figure Global Industrial Sterilizer Consumption Growth Rate by Application (2013-2018)

Table Tuttnauer Basic Information, Manufacturing Base, Sales Area and Its Competitors

Table Tuttnauer Industrial Sterilizer Capacity, Production (K Units), Revenue (Million

USD), Price (USD/Unit) and Gross Margin (2013-2018)

Figure Tuttnauer Industrial Sterilizer Production Growth Rate (2013-2018)

Figure Tuttnauer Industrial Sterilizer Production Market Share (2013-2018)

Figure Tuttnauer Industrial Sterilizer Revenue Market Share (2013-2018)

Table Panasonic Biomedical Sales Europe B.V. Basic Information, Manufacturing Base, Sales Area and Its Competitors

Table Panasonic Biomedical Sales Europe B.V. Industrial Sterilizer Capacity,

Production (K Units), Revenue (Million USD), Price (USD/Unit) and Gross Margin (2013-2018)

Figure Panasonic Biomedical Sales Europe B.V. Industrial Sterilizer Production Growth Rate (2013-2018)

Figure Panasonic Biomedical Sales Europe B.V. Industrial Sterilizer Production Market Share (2013-2018)

Figure Panasonic Biomedical Sales Europe B.V. Industrial Sterilizer Revenue Market Share (2013-2018)

Table Steriline Basic Information, Manufacturing Base, Sales Area and Its Competitors Table Steriline Industrial Sterilizer Capacity, Production (K Units), Revenue (Million USD), Price (USD/Unit) and Gross Margin (2013-2018)

Figure Steriline Industrial Sterilizer Production Growth Rate (2013-2018)

Figure Steriline Industrial Sterilizer Production Market Share (2013-2018)



Figure Steriline Industrial Sterilizer Revenue Market Share (2013-2018)

Table Merck Millipore Basic Information, Manufacturing Base, Sales Area and Its Competitors

Table Merck Millipore Industrial Sterilizer Capacity, Production (K Units), Revenue (Million USD), Price (USD/Unit) and Gross Margin (2013-2018)

Figure Merck Millipore Industrial Sterilizer Production Growth Rate (2013-2018)

Figure Merck Millipore Industrial Sterilizer Production Market Share (2013-2018)

Figure Merck Millipore Industrial Sterilizer Revenue Market Share (2013-2018)

Table TPS Basic Information, Manufacturing Base, Sales Area and Its Competitors

Table TPS Industrial Sterilizer Capacity, Production (K Units), Revenue (Million USD),

Price (USD/Unit) and Gross Margin (2013-2018)

Figure TPS Industrial Sterilizer Production Growth Rate (2013-2018)

Figure TPS Industrial Sterilizer Production Market Share (2013-2018)

Figure TPS Industrial Sterilizer Revenue Market Share (2013-2018)

Table WLD-TEC GmbH Basic Information, Manufacturing Base, Sales Area and Its Competitors

Table WLD-TEC GmbH Industrial Sterilizer Capacity, Production (K Units), Revenue (Million USD), Price (USD/Unit) and Gross Margin (2013-2018)

Figure WLD-TEC GmbH Industrial Sterilizer Production Growth Rate (2013-2018)

Figure WLD-TEC GmbH Industrial Sterilizer Production Market Share (2013-2018)

Figure WLD-TEC GmbH Industrial Sterilizer Revenue Market Share (2013-2018)

Table Okawara Mfg. Co., Ltd Basic Information, Manufacturing Base, Sales Area and Its Competitors

Table Okawara Mfg. Co., Ltd Industrial Sterilizer Capacity, Production (K Units),

Revenue (Million USD), Price (USD/Unit) and Gross Margin (2013-2018)

Figure Okawara Mfg. Co., Ltd Industrial Sterilizer Production Growth Rate (2013-2018)

Figure Okawara Mfg. Co., Ltd Industrial Sterilizer Production Market Share (2013-2018)

Figure Okawara Mfg. Co., Ltd Industrial Sterilizer Revenue Market Share (2013-2018)

Table Amsco Basic Information, Manufacturing Base, Sales Area and Its Competitors

Table Amsco Industrial Sterilizer Capacity, Production (K Units), Revenue (Million

USD), Price (USD/Unit) and Gross Margin (2013-2018)

Figure Amsco Industrial Sterilizer Production Growth Rate (2013-2018)

Figure Amsco Industrial Sterilizer Production Market Share (2013-2018)

Figure Amsco Industrial Sterilizer Revenue Market Share (2013-2018)

Table Fedegari Autoclavi Basic Information, Manufacturing Base, Sales Area and Its Competitors

Table Fedegari Autoclavi Industrial Sterilizer Capacity, Production (K Units), Revenue (Million USD), Price (USD/Unit) and Gross Margin (2013-2018)

Figure Fedegari Autoclavi Industrial Sterilizer Production Growth Rate (2013-2018)



Figure Fedegari Autoclavi Industrial Sterilizer Production Market Share (2013-2018)

Figure Fedegari Autoclavi Industrial Sterilizer Revenue Market Share (2013-2018)

Table SpA Basic Information, Manufacturing Base, Sales Area and Its Competitors

Table SpA Industrial Sterilizer Capacity, Production (K Units), Revenue (Million USD),

Price (USD/Unit) and Gross Margin (2013-2018)

Figure SpA Industrial Sterilizer Production Growth Rate (2013-2018)

Figure SpA Industrial Sterilizer Production Market Share (2013-2018)

Figure SpA Industrial Sterilizer Revenue Market Share (2013-2018)

Table Production Base and Market Concentration Rate of Raw Material

Figure Price Trend of Key Raw Materials

Table Key Suppliers of Raw Materials

Figure Manufacturing Cost Structure of Industrial Sterilizer

Figure Manufacturing Process Analysis of Industrial Sterilizer

Figure Industrial Sterilizer Industrial Chain Analysis

Table Raw Materials Sources of Industrial Sterilizer Major Manufacturers in 2017

Table Major Buyers of Industrial Sterilizer

Table Distributors/Traders List

Figure Global Industrial Sterilizer Capacity, Production (K Units) and Growth Rate Forecast (2018-2025)

Figure Global Industrial Sterilizer Revenue (Million USD) and Growth Rate Forecast (2018-2025)

Figure Global Industrial Sterilizer Price (Million USD) and Trend Forecast (2018-2025)

Table Global Industrial Sterilizer Production (K Units) Forecast by Region (2018-2025)

Figure Global Industrial Sterilizer Production Market Share Forecast by Region (2018-2025)

Table Global Industrial Sterilizer Consumption (K Units) Forecast by Region (2018-2025)

Figure Global Industrial Sterilizer Consumption Market Share Forecast by Region (2018-2025)

Figure North America Industrial Sterilizer Production (K Units) and Growth Rate Forecast (2018-2025)

Figure North America Industrial Sterilizer Revenue (Million USD) and Growth Rate Forecast (2018-2025)

Table North America Industrial Sterilizer Production, Consumption, Export and Import (K Units) Forecast (2018-2025)

Figure Europe Industrial Sterilizer Production (K Units) and Growth Rate Forecast (2018-2025)

Figure Europe Industrial Sterilizer Revenue (Million USD) and Growth Rate Forecast (2018-2025)



Table Europe Industrial Sterilizer Production, Consumption, Export and Import (K Units) Forecast (2018-2025)

Figure China Industrial Sterilizer Production (K Units) and Growth Rate Forecast (2018-2025)

Figure China Industrial Sterilizer Revenue (Million USD) and Growth Rate Forecast (2018-2025)

Table China Industrial Sterilizer Production, Consumption, Export and Import (K Units) Forecast (2018-2025)

Figure Japan Industrial Sterilizer Production (K Units) and Growth Rate Forecast (2018-2025)

Figure Japan Industrial Sterilizer Revenue (Million USD) and Growth Rate Forecast (2018-2025)

Table Japan Industrial Sterilizer Production, Consumption, Export and Import (K Units) Forecast (2018-2025)

Figure Southeast Asia Industrial Sterilizer Production (K Units) and Growth Rate Forecast (2018-2025)

Figure Southeast Asia Industrial Sterilizer Revenue (Million USD) and Growth Rate Forecast (2018-2025)

Table Southeast Asia Industrial Sterilizer Production, Consumption, Export and Import (K Units) Forecast (2018-2025)

Figure India Industrial Sterilizer Production (K Units) and Growth Rate Forecast (2018-2025)

Figure India Industrial Sterilizer Revenue (Million USD) and Growth Rate Forecast (2018-2025)

Table India Industrial Sterilizer Production, Consumption, Export and Import (K Units) Forecast (2018-2025)

Table Global Industrial Sterilizer Production (K Units) Forecast by Type (2018-2025)

Figure Global Industrial Sterilizer Production (K Units) Forecast by Type (2018-2025)

Table Global Industrial Sterilizer Revenue (Million USD) Forecast by Type (2018-2025)

Figure Global Industrial Sterilizer Revenue Market Share Forecast by Type (2018-2025)

Table Global Industrial Sterilizer Price Forecast by Type (2018-2025)

Table Global Industrial Sterilizer Consumption (K Units) Forecast by Application (2018-2025)

Figure Global Industrial Sterilizer Consumption (K Units) Forecast by Application (2018-2025)

Table Research Programs/Design for This Report

Figure Bottom-up and Top-down Approaches for This Report

Figure Data Triangulation

Table Key Data Information from Secondary Sources



Table Key Data Information from Primary Source



I would like to order

Product name: Global Industrial Sterilizer Market Research Report 2018

Product link: https://marketpublishers.com/r/GD2CDA443B4EN.html

Price: US\$ 2,900.00 (Single User License / Electronic Delivery)

If you want to order Corporate License or Hard Copy, please, contact our Customer

Service:

info@marketpublishers.com

Payment

To pay by Credit Card (Visa, MasterCard, American Express, PayPal), please, click button on product page https://marketpublishers.com/r/GD2CDA443B4EN.html

To pay by Wire Transfer, please, fill in your contact details in the form below:

First name:		
Last name:		
Email:		
Company:		
Address:		
City:		
Zip code:		
Country:		
Tel:		
Fax:		
Your message:		
	**All fields are required	
	Custumer signature	

Please, note that by ordering from marketpublishers.com you are agreeing to our Terms & Conditions at https://marketpublishers.com/docs/terms.html

To place an order via fax simply print this form, fill in the information below and fax the completed form to +44 20 7900 3970