

Global Induction Cooktop Sales Market Report 2018

https://marketpublishers.com/r/G325B4CA0C4EN.html

Date: June 2018

Pages: 122

Price: US\$ 4,000.00 (Single User License)

ID: G325B4CA0C4EN

Abstracts

This report studies the global Induction Cooktop market status and forecast, categorizes the global Induction Cooktop market size (value & volume) by key players, type, application, and region.

This report focuses on the top players in North America, Europe, China, Japan, Southeast Asia India and Other regions (Middle East & Africa, Central & South America).

Induction Cooktop is a kind cooking equipment using electromagnetism to turn cooking pans into cookers (creating heat energy inside the pan itself, instead of firing it in from outside). Induction cooktop cooks food more quickly and safely with less energy, compared with the traditional gas stove.

Simply, an induction cooktop is an electromagnet. Inside the glass cooktop, there's an electronically controlled coil of metal. When turn on the power, there will be an alternating current flow through the coil and it produces a fluctuating magnetic field all around it and directly above it, this will produce heat indirectly.

Induction cooktop is a cooking equipment using electromagnetism to turn cooking pans into cookers (creating heat energy inside the pan itself, instead of firing it in from outside). The types of induction cooktop mainly include touch screen and touchtone type.

China is the largest production market of induction cooktop with market share more than 70%. In addition, China is also the largest consumer of induction cooktop with market share about 59% in 2015. In general; China is the most important player in the global market of induction cooktop.

Every year, there is millions of induction cooktops exported to India, Taiwan, USA and Europe from China. Giant manufacturers like Midea, SUPOR and Joyoung not only dominated the local market, but also occupied large market share in other regions.

The global Induction Cooktop market is valued at 5450 million US\$ in 2017 and will reach 5600 million US\$ by the end of 2025, growing at a CAGR of 0.3% during

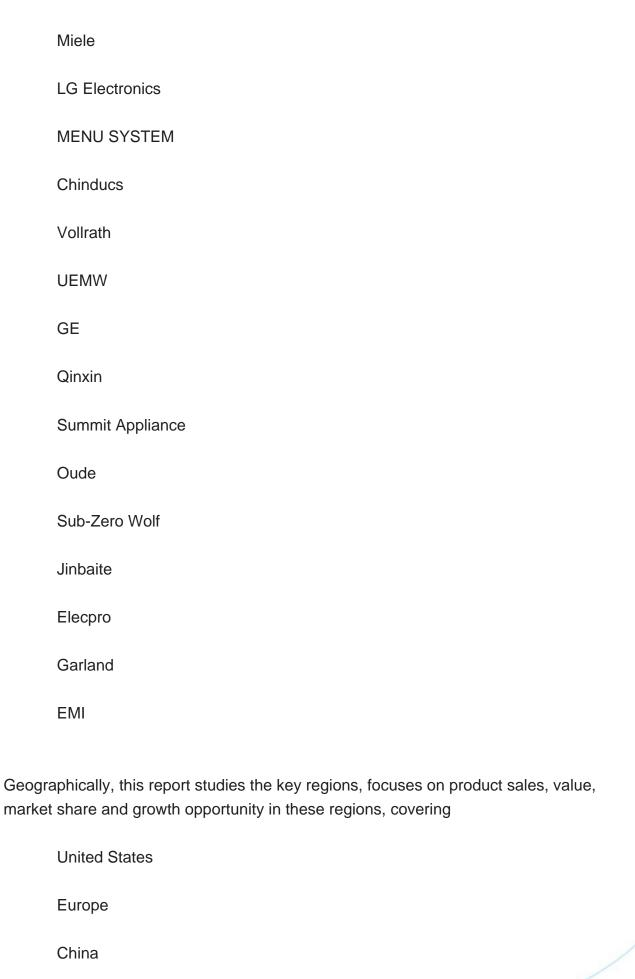


2018-2025.

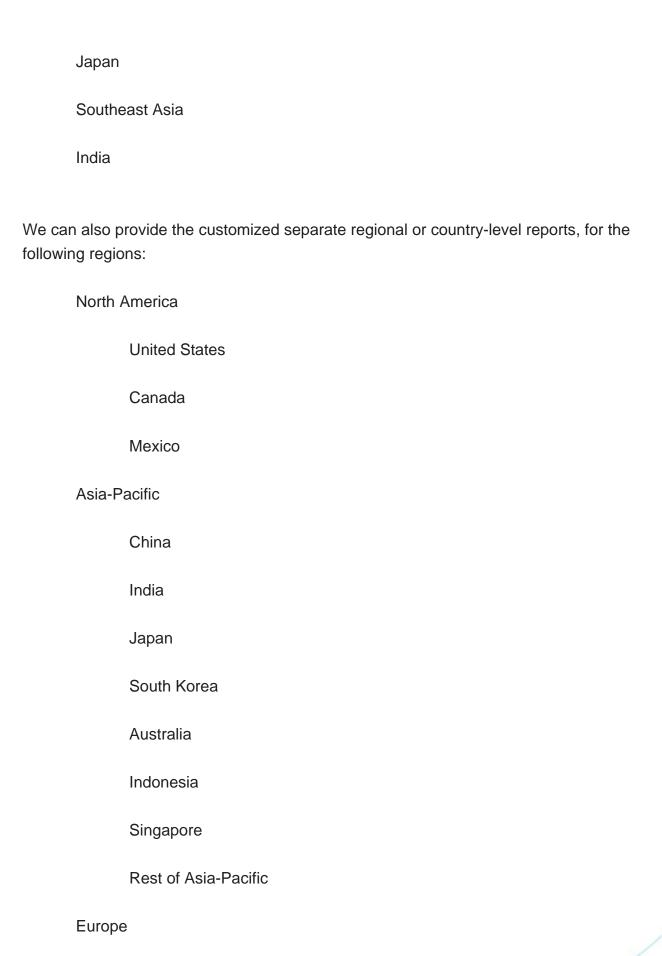
The major players covered in this report

major players covered in this report
Midea
SUPOR
Joyoung
Philips
POVOS
Galanz
Fusibo
Sunpentown
Panasonic
Haier Group
AB Electrolux
Bosch
Whirlpool
Semikron
Waring
Fisher & Paykel
Smeg
True Induction
















On the basis on the end users/applications, this report focuses on the status and outlook for major applications/end users, sales volume, market share and growth rate for each application, including

Home Use

Commercial Use

The study objectives of this report are:

To analyze and study the global Induction Cooktop sales, value, status (2013-2017) and forecast (2018-2025);

To analyze the top players in North America, Europe, China, Japan, Southeast Asia and India, to study the sales, value and market share of top players in these regions.

Focuses on the key Induction Cooktop players, to study the sales, value, market share and development plans in future.

Focuses on the global key manufacturers, to define, describe and analyze the market competition landscape, SWOT analysis.

To define, describe and forecast the market by type, application and region.

To analyze the global and key regions market potential and advantage, opportunity and challenge, restraints and risks.

To identify significant trends and factors driving or inhibiting the market growth.

To analyze the opportunities in the market for stakeholders by identifying the high growth segments.

To strategically analyze each submarket with respect to individual growth trend and their contribution to the market

To analyze competitive developments such as expansions, agreements, new product launches, and acquisitions in the market



To strategically profile the key players and comprehensively analyze their growth strategies.

In this study, the years considered to estimate the market size of Induction Cooktop are as follows:

History Year: 2013-2017

Base Year: 2017

Estimated Year: 2018

Forecast Year 2018 to 2025

For the data information by region, company, type and application, 2017 is considered as the base year. Whenever data information was unavailable for the base year, the prior year has been considered.

Key Stakeholders

Induction Cooktop Manufacturers

Induction Cooktop Distributors/Traders/Wholesalers

Induction Cooktop Subcomponent Manufacturers

Industry Association

Downstream Vendors

Available Customizations

With the given market data, QYResearch offers customizations according to the company's specific needs. The following customization options are available for the report:

Regional and country-level analysis of the Induction Cooktop market, by end-use. Detailed analysis and profiles of additional market players.



Contents

Global Induction Cooktop Sales Market Report 2018

1 INDUCTION COOKTOP MARKET OVERVIEW

- 1.1 Product Overview and Scope of Induction Cooktop
- 1.2 Classification of Induction Cooktop by Product Category
 - 1.2.1 Global Induction Cooktop Market Size (Sales) Comparison by Type (2013-2025)
- 1.2.2 Global Induction Cooktop Market Size (Sales) Market Share by Type (Product Category) in 2017
 - 1.2.3 Touch Screen Type
 - 1.2.4 Touchtone Type
- 1.3 Global Induction Cooktop Market by Application/End Users
- 1.3.1 Global Induction Cooktop Sales (Volume) and Market Share Comparison by Application (2013-2025)
 - 1.3.1 Home Use
 - 1.3.2 Commercial Use
- 1.4 Global Induction Cooktop Market by Region
- 1.4.1 Global Induction Cooktop Market Size (Value) Comparison by Region (2013-2025)
 - 1.4.2 United States Induction Cooktop Status and Prospect (2013-2025)
 - 1.4.3 Europe Induction Cooktop Status and Prospect (2013-2025)
- 1.4.4 China Induction Cooktop Status and Prospect (2013-2025)
- 1.4.5 Japan Induction Cooktop Status and Prospect (2013-2025)
- 1.4.6 Southeast Asia Induction Cooktop Status and Prospect (2013-2025)
- 1.4.7 India Induction Cooktop Status and Prospect (2013-2025)
- 1.5 Global Market Size (Value and Volume) of Induction Cooktop (2013-2025)
 - 1.5.1 Global Induction Cooktop Sales and Growth Rate (2013-2025)
 - 1.5.2 Global Induction Cooktop Revenue and Growth Rate (2013-2025)

2 GLOBAL INDUCTION COOKTOP COMPETITION BY PLAYERS/SUPPLIERS, TYPE AND APPLICATION

- 2.1 Global Induction Cooktop Market Competition by Players/Suppliers
- 2.1.1 Global Induction Cooktop Sales and Market Share of Key Players/Suppliers (2013-2018)
- 2.1.2 Global Induction Cooktop Revenue and Share by Players/Suppliers (2013-2018)
- 2.2 Global Induction Cooktop (Volume and Value) by Type



- 2.2.1 Global Induction Cooktop Sales and Market Share by Type (2013-2018)
- 2.2.2 Global Induction Cooktop Revenue and Market Share by Type (2013-2018)
- 2.3 Global Induction Cooktop (Volume and Value) by Region
- 2.3.1 Global Induction Cooktop Sales and Market Share by Region (2013-2018)
- 2.3.2 Global Induction Cooktop Revenue and Market Share by Region (2013-2018)
- 2.4 Global Induction Cooktop (Volume) by Application

3 UNITED STATES INDUCTION COOKTOP (VOLUME, VALUE AND SALES PRICE)

- 3.1 United States Induction Cooktop Sales and Value (2013-2018)
 - 3.1.1 United States Induction Cooktop Sales and Growth Rate (2013-2018)
 - 3.1.2 United States Induction Cooktop Revenue and Growth Rate (2013-2018)
 - 3.1.3 United States Induction Cooktop Sales Price Trend (2013-2018)
- 3.2 United States Induction Cooktop Sales Volume and Market Share by Players (2013-2018)
- 3.3 United States Induction Cooktop Sales Volume and Market Share by Type (2013-2018)
- 3.4 United States Induction Cooktop Sales Volume and Market Share by Application (2013-2018)

4 EUROPE INDUCTION COOKTOP (VOLUME, VALUE AND SALES PRICE)

- 4.1 Europe Induction Cooktop Sales and Value (2013-2018)
- 4.1.1 Europe Induction Cooktop Sales and Growth Rate (2013-2018)
- 4.1.2 Europe Induction Cooktop Revenue and Growth Rate (2013-2018)
- 4.1.3 Europe Induction Cooktop Sales Price Trend (2013-2018)
- 4.2 Europe Induction Cooktop Sales Volume and Market Share by Players (2013-2018)
- 4.3 Europe Induction Cooktop Sales Volume and Market Share by Type (2013-2018)
- 4.4 Europe Induction Cooktop Sales Volume and Market Share by Application (2013-2018)

5 CHINA INDUCTION COOKTOP (VOLUME, VALUE AND SALES PRICE)

- 5.1 China Induction Cooktop Sales and Value (2013-2018)
 - 5.1.1 China Induction Cooktop Sales and Growth Rate (2013-2018)
 - 5.1.2 China Induction Cooktop Revenue and Growth Rate (2013-2018)
 - 5.1.3 China Induction Cooktop Sales Price Trend (2013-2018)
- 5.2 China Induction Cooktop Sales Volume and Market Share by Players (2013-2018)
- 5.3 China Induction Cooktop Sales Volume and Market Share by Type (2013-2018)



5.4 China Induction Cooktop Sales Volume and Market Share by Application (2013-2018)

6 JAPAN INDUCTION COOKTOP (VOLUME, VALUE AND SALES PRICE)

- 6.1 Japan Induction Cooktop Sales and Value (2013-2018)
- 6.1.1 Japan Induction Cooktop Sales and Growth Rate (2013-2018)
- 6.1.2 Japan Induction Cooktop Revenue and Growth Rate (2013-2018)
- 6.1.3 Japan Induction Cooktop Sales Price Trend (2013-2018)
- 6.2 Japan Induction Cooktop Sales Volume and Market Share by Players (2013-2018)
- 6.3 Japan Induction Cooktop Sales Volume and Market Share by Type (2013-2018)
- 6.4 Japan Induction Cooktop Sales Volume and Market Share by Application (2013-2018)

7 SOUTHEAST ASIA INDUCTION COOKTOP (VOLUME, VALUE AND SALES PRICE)

- 7.1 Southeast Asia Induction Cooktop Sales and Value (2013-2018)
- 7.1.1 Southeast Asia Induction Cooktop Sales and Growth Rate (2013-2018)
- 7.1.2 Southeast Asia Induction Cooktop Revenue and Growth Rate (2013-2018)
- 7.1.3 Southeast Asia Induction Cooktop Sales Price Trend (2013-2018)
- 7.2 Southeast Asia Induction Cooktop Sales Volume and Market Share by Players (2013-2018)
- 7.3 Southeast Asia Induction Cooktop Sales Volume and Market Share by Type (2013-2018)
- 7.4 Southeast Asia Induction Cooktop Sales Volume and Market Share by Application (2013-2018)

8 INDIA INDUCTION COOKTOP (VOLUME, VALUE AND SALES PRICE)

- 8.1 India Induction Cooktop Sales and Value (2013-2018)
 - 8.1.1 India Induction Cooktop Sales and Growth Rate (2013-2018)
 - 8.1.2 India Induction Cooktop Revenue and Growth Rate (2013-2018)
 - 8.1.3 India Induction Cooktop Sales Price Trend (2013-2018)
- 8.2 India Induction Cooktop Sales Volume and Market Share by Players (2013-2018)
- 8.3 India Induction Cooktop Sales Volume and Market Share by Type (2013-2018)
- 8.4 India Induction Cooktop Sales Volume and Market Share by Application (2013-2018)



9 GLOBAL INDUCTION COOKTOP PLAYERS/SUPPLIERS PROFILES AND SALES DATA

- 9.1 Midea
 - 9.1.1 Company Basic Information, Manufacturing Base and Competitors
 - 9.1.2 Induction Cooktop Product Category, Application and Specification
 - 9.1.2.1 Product A
 - 9.1.2.2 Product B
 - 9.1.3 Midea Induction Cooktop Sales, Revenue, Price and Gross Margin (2013-2018)
 - 9.1.4 Main Business/Business Overview
- 9.2 SUPOR
 - 9.2.1 Company Basic Information, Manufacturing Base and Competitors
 - 9.2.2 Induction Cooktop Product Category, Application and Specification
 - 9.2.2.1 Product A
 - 9.2.2.2 Product B
- 9.2.3 SUPOR Induction Cooktop Sales, Revenue, Price and Gross Margin (2013-2018)
 - 9.2.4 Main Business/Business Overview
- 9.3 Joyoung
 - 9.3.1 Company Basic Information, Manufacturing Base and Competitors
 - 9.3.2 Induction Cooktop Product Category, Application and Specification
 - 9.3.2.1 Product A
 - 9.3.2.2 Product B
- 9.3.3 Joyoung Induction Cooktop Sales, Revenue, Price and Gross Margin (2013-2018)
- 9.3.4 Main Business/Business Overview
- 9.4 Philips
 - 9.4.1 Company Basic Information, Manufacturing Base and Competitors
 - 9.4.2 Induction Cooktop Product Category, Application and Specification
 - 9.4.2.1 Product A
 - 9.4.2.2 Product B
 - 9.4.3 Philips Induction Cooktop Sales, Revenue, Price and Gross Margin (2013-2018)
 - 9.4.4 Main Business/Business Overview
- 9.5 POVOS
 - 9.5.1 Company Basic Information, Manufacturing Base and Competitors
 - 9.5.2 Induction Cooktop Product Category, Application and Specification
 - 9.5.2.1 Product A
 - 9.5.2.2 Product B
 - 9.5.3 POVOS Induction Cooktop Sales, Revenue, Price and Gross Margin



(2013-2018)

9.5.4 Main Business/Business Overview

9.6 Galanz

- 9.6.1 Company Basic Information, Manufacturing Base and Competitors
- 9.6.2 Induction Cooktop Product Category, Application and Specification
 - 9.6.2.1 Product A
 - 9.6.2.2 Product B
- 9.6.3 Galanz Induction Cooktop Sales, Revenue, Price and Gross Margin (2013-2018)
- 9.6.4 Main Business/Business Overview

9.7 Fusibo

- 9.7.1 Company Basic Information, Manufacturing Base and Competitors
- 9.7.2 Induction Cooktop Product Category, Application and Specification
 - 9.7.2.1 Product A
 - 9.7.2.2 Product B
- 9.7.3 Fusibo Induction Cooktop Sales, Revenue, Price and Gross Margin (2013-2018)
- 9.7.4 Main Business/Business Overview

9.8 Sunpentown

- 9.8.1 Company Basic Information, Manufacturing Base and Competitors
- 9.8.2 Induction Cooktop Product Category, Application and Specification
 - 9.8.2.1 Product A
 - 9.8.2.2 Product B
- 9.8.3 Sunpentown Induction Cooktop Sales, Revenue, Price and Gross Margin (2013-2018)
 - 9.8.4 Main Business/Business Overview
- 9.9 Panasonic
 - 9.9.1 Company Basic Information, Manufacturing Base and Competitors
 - 9.9.2 Induction Cooktop Product Category, Application and Specification
 - 9.9.2.1 Product A
 - 9.9.2.2 Product B
- 9.9.3 Panasonic Induction Cooktop Sales, Revenue, Price and Gross Margin (2013-2018)
 - 9.9.4 Main Business/Business Overview
- 9.10 Haier Group
 - 9.10.1 Company Basic Information, Manufacturing Base and Competitors
 - 9.10.2 Induction Cooktop Product Category, Application and Specification
 - 9.10.2.1 Product A
 - 9.10.2.2 Product B
- 9.10.3 Haier Group Induction Cooktop Sales, Revenue, Price and Gross Margin (2013-2018)



- 9.10.4 Main Business/Business Overview
- 9.11 AB Electrolux
- 9.12 Bosch
- 9.13 Whirlpool
- 9.14 Semikron
- 9.15 Waring
- 9.16 Fisher & Paykel
- 9.17 Smeg
- 9.18 True Induction
- 9.19 Miele
- 9.20 LG Electronics
- 9.21 MENU SYSTEM
- 9.22 Chinducs
- 9.23 Vollrath
- 9.24 **UEMW**
- 9.25 GE
- 9.26 Qinxin
- 9.27 Summit Appliance
- 9.28 Oude
- 9.29 Sub-Zero Wolf
- 9.30 Jinbaite
- 9.31 Elecpro
- 9.32 Garland
- 9.33 EMI

10 INDUCTION COOKTOP MAUFACTURING COST ANALYSIS

- 10.1 Induction Cooktop Key Raw Materials Analysis
 - 10.1.1 Key Raw Materials
 - 10.1.2 Price Trend of Key Raw Materials
 - 10.1.3 Key Suppliers of Raw Materials
 - 10.1.4 Market Concentration Rate of Raw Materials
- 10.2 Proportion of Manufacturing Cost Structure
 - 10.2.1 Raw Materials
 - 10.2.2 Labor Cost
 - 10.2.3 Manufacturing Process Analysis of Induction Cooktop
- 10.3 Manufacturing Process Analysis of Induction Cooktop

11 INDUSTRIAL CHAIN, SOURCING STRATEGY AND DOWNSTREAM BUYERS



- 11.1 Induction Cooktop Industrial Chain Analysis
- 11.2 Upstream Raw Materials Sourcing
- 11.3 Raw Materials Sources of Induction Cooktop Major Manufacturers in 2017
- 11.4 Downstream Buyers

12 MARKETING STRATEGY ANALYSIS, DISTRIBUTORS/TRADERS

- 12.1 Marketing Channel
 - 12.1.1 Direct Marketing
 - 12.1.2 Indirect Marketing
 - 12.1.3 Marketing Channel Development Trend
- 12.2 Market Positioning
 - 12.2.1 Pricing Strategy
 - 12.2.2 Brand Strategy
 - 12.2.3 Target Client
- 12.3 Distributors/Traders List

13 MARKET EFFECT FACTORS ANALYSIS

- 13.1 Technology Progress/Risk
 - 13.1.1 Substitutes Threat
 - 13.1.2 Technology Progress in Related Industry
- 13.2 Consumer Needs/Customer Preference Change
- 13.3 Economic/Political Environmental Change

14 GLOBAL INDUCTION COOKTOP MARKET FORECAST (2018-2025)

- 14.1 Global Induction Cooktop Sales Volume, Revenue and Price Forecast (2018-2025)
- 14.1.1 Global Induction Cooktop Sales Volume and Growth Rate Forecast (2018-2025)
 - 14.1.2 Global Induction Cooktop Revenue and Growth Rate Forecast (2018-2025)
 - 14.1.3 Global Induction Cooktop Price and Trend Forecast (2018-2025)
- 14.2 Global Induction Cooktop Sales Volume, Revenue and Growth Rate Forecast by Region (2018-2025)
- 14.2.1 Global Induction Cooktop Sales Volume and Growth Rate Forecast by Regions (2018-2025)
- 14.2.2 Global Induction Cooktop Revenue and Growth Rate Forecast by Regions (2018-2025)



- 14.2.3 United States Induction Cooktop Sales Volume, Revenue and Growth Rate Forecast (2018-2025)
- 14.2.4 Europe Induction Cooktop Sales Volume, Revenue and Growth Rate Forecast (2018-2025)
- 14.2.5 China Induction Cooktop Sales Volume, Revenue and Growth Rate Forecast (2018-2025)
- 14.2.6 Japan Induction Cooktop Sales Volume, Revenue and Growth Rate Forecast (2018-2025)
- 14.2.7 Southeast Asia Induction Cooktop Sales Volume, Revenue and Growth Rate Forecast (2018-2025)
- 14.2.8 India Induction Cooktop Sales Volume, Revenue and Growth Rate Forecast (2018-2025)
- 14.3 Global Induction Cooktop Sales Volume, Revenue and Price Forecast by Type (2018-2025)
 - 14.3.1 Global Induction Cooktop Sales Forecast by Type (2018-2025)
 - 14.3.2 Global Induction Cooktop Revenue Forecast by Type (2018-2025)
 - 14.3.3 Global Induction Cooktop Price Forecast by Type (2018-2025)
- 14.4 Global Induction Cooktop Sales Volume Forecast by Application (2018-2025)

15 RESEARCH FINDINGS AND CONCLUSION

16 APPENDIX

- 16.1 Methodology/Research Approach
 - 16.1.1 Research Programs/Design
 - 16.1.2 Market Size Estimation
 - 16.1.3 Market Breakdown and Data Triangulation
- 16.2 Data Source
 - 16.2.1 Secondary Sources
 - 16.2.2 Primary Sources
- 16.3 Disclaimer

The report requires updating with new data and is sent in 2-3 business days after order is placed.



List Of Tables

LIST OF TABLES AND FIGURES

Figure Product Picture of Induction Cooktop

Figure Global Induction Cooktop Sales Volume Comparison (K Units) by Type (2013-2025)

Figure Global Induction Cooktop Sales Volume Market Share by Type (Product Category) in 2017

Figure Touch Screen Type Product Picture

Figure Touchtone Type Product Picture

Figure Global Induction Cooktop Sales Comparison (K Units) by Application (2013-2025)

Figure Global Sales Market Share of Induction Cooktop by Application in 2017 Figure Home Use Examples

Table Key Downstream Customer in Home Use

Figure Commercial Use Examples

Table Key Downstream Customer in Commercial Use

Figure Global Induction Cooktop Market Size (Million USD) by Regions (2013-2025)

Figure United States Induction Cooktop Revenue (Million USD) and Growth Rate (2013-2025)

Figure Europe Induction Cooktop Revenue (Million USD) and Growth Rate (2013-2025)

Figure China Induction Cooktop Revenue (Million USD) and Growth Rate (2013-2025)

Figure Japan Induction Cooktop Revenue (Million USD) and Growth Rate (2013-2025)

Figure Southeast Asia Induction Cooktop Revenue (Million USD) and Growth Rate (2013-2025)

Figure India Induction Cooktop Revenue (Million USD) and Growth Rate (2013-2025)

Figure Global Induction Cooktop Sales Volume (K Units) and Growth Rate (2013-2025)

Figure Global Induction Cooktop Revenue (Million USD) and Growth Rate (2013-2025)

Figure Global Market Major Players Induction Cooktop Sales Volume (K Units) (2013-2018)

Table Global Induction Cooktop Sales (K Units) of Key Players/Suppliers (2013-2018)

Table Global Induction Cooktop Sales Share by Players/Suppliers (2013-2018)

Figure 2017 Induction Cooktop Sales Share by Players/Suppliers

Figure 2017 Induction Cooktop Sales Share by Players/Suppliers

Figure Global Induction Cooktop Revenue (Million USD) by Players/Suppliers (2013-2018)

Table Global Induction Cooktop Revenue (Million USD) by Players/Suppliers (2013-2018)



Table Global Induction Cooktop Revenue Share by Players/Suppliers (2013-2018)

Table 2017 Global Induction Cooktop Revenue Share by Players

Table 2017 Global Induction Cooktop Revenue Share by Players

Table Global Induction Cooktop Sales (K Units) and Market Share by Type (2013-2018)

Table Global Induction Cooktop Sales Share (K Units) by Type (2013-2018)

Figure Sales Market Share of Induction Cooktop by Type (2013-2018)

Figure Global Induction Cooktop Sales Growth Rate by Type (2013-2018)

Table Global Induction Cooktop Revenue (Million USD) and Market Share by Type (2013-2018)

Table Global Induction Cooktop Revenue Share by Type (2013-2018)

Figure Revenue Market Share of Induction Cooktop by Type (2013-2018)

Figure Global Induction Cooktop Revenue Growth Rate by Type (2013-2018)

Table Global Induction Cooktop Sales Volume (K Units) and Market Share by Region (2013-2018)

Table Global Induction Cooktop Sales Share by Region (2013-2018)

Figure Sales Market Share of Induction Cooktop by Region (2013-2018)

Figure Global Induction Cooktop Sales Growth Rate by Region in 2017

Table Global Induction Cooktop Revenue (Million USD) and Market Share by Region (2013-2018)

Table Global Induction Cooktop Revenue Share (%) by Region (2013-2018)

Figure Revenue Market Share of Induction Cooktop by Region (2013-2018)

Figure Global Induction Cooktop Revenue Growth Rate by Region in 2017

Table Global Induction Cooktop Revenue (Million USD) and Market Share by Region (2013-2018)

Table Global Induction Cooktop Revenue Share (%) by Region (2013-2018)

Figure Revenue Market Share of Induction Cooktop by Region (2013-2018)

Figure Global Induction Cooktop Revenue Market Share by Region in 2017

Table Global Induction Cooktop Sales Volume (K Units) and Market Share by Application (2013-2018)

Table Global Induction Cooktop Sales Share (%) by Application (2013-2018)

Figure Sales Market Share of Induction Cooktop by Application (2013-2018)

Figure Global Induction Cooktop Sales Market Share by Application (2013-2018)

Figure United States Induction Cooktop Sales (K Units) and Growth Rate (2013-2018)

Figure United States Induction Cooktop Revenue (Million USD) and Growth Rate (2013-2018)

Figure United States Induction Cooktop Sales Price (USD/Unit) Trend (2013-2018)

Table United States Induction Cooktop Sales Volume (K Units) by Players (2013-2018)

Table United States Induction Cooktop Sales Volume Market Share by Players (2013-2018)



Figure United States Induction Cooktop Sales Volume Market Share by Players in 2017 Table United States Induction Cooktop Sales Volume (K Units) by Type (2013-2018) Table United States Induction Cooktop Sales Volume Market Share by Type (2013-2018)

Figure United States Induction Cooktop Sales Volume Market Share by Type in 2017 Table United States Induction Cooktop Sales Volume (K Units) by Application (2013-2018)

Table United States Induction Cooktop Sales Volume Market Share by Application (2013-2018)

Figure United States Induction Cooktop Sales Volume Market Share by Application in 2017

Figure Europe Induction Cooktop Sales (K Units) and Growth Rate (2013-2018)
Figure Europe Induction Cooktop Revenue (Million USD) and Growth Rate (2013-2018)
Figure Europe Induction Cooktop Sales Price (USD/Unit) Trend (2013-2018)
Table Europe Induction Cooktop Sales Volume (K Units) by Players (2013-2018)
Table Europe Induction Cooktop Sales Volume Market Share by Players (2013-2018)
Figure Europe Induction Cooktop Sales Volume Market Share by Players in 2017
Table Europe Induction Cooktop Sales Volume (K Units) by Type (2013-2018)
Table Europe Induction Cooktop Sales Volume Market Share by Type in 2017
Table Europe Induction Cooktop Sales Volume Market Share by Type in 2017
Table Europe Induction Cooktop Sales Volume (K Units) by Application (2013-2018)
Table Europe Induction Cooktop Sales Volume Market Share by Application

Figure Europe Induction Cooktop Sales Volume Market Share by Application in 2017 Figure China Induction Cooktop Sales (K Units) and Growth Rate (2013-2018) Figure China Induction Cooktop Revenue (Million USD) and Growth Rate (2013-2018) Figure China Induction Cooktop Sales Price (USD/Unit) Trend (2013-2018) Table China Induction Cooktop Sales Volume (K Units) by Players (2013-2018) Table China Induction Cooktop Sales Volume Market Share by Players (2013-2018) Figure China Induction Cooktop Sales Volume Market Share by Players in 2017 Table China Induction Cooktop Sales Volume (K Units) by Type (2013-2018) Table China Induction Cooktop Sales Volume Market Share by Type (2013-2018) Figure China Induction Cooktop Sales Volume Market Share by Type in 2017 Table China Induction Cooktop Sales Volume (K Units) by Application (2013-2018) Table China Induction Cooktop Sales Volume Market Share by Application (2013-2018) Figure China Induction Cooktop Sales Volume Market Share by Application in 2017 Figure Japan Induction Cooktop Sales (K Units) and Growth Rate (2013-2018) Figure Japan Induction Cooktop Revenue (Million USD) and Growth Rate (2013-2018) Figure Japan Induction Cooktop Sales Price (USD/Unit) Trend (2013-2018)

(2013-2018)



Table Japan Induction Cooktop Sales Volume (K Units) by Players (2013-2018)

Table Japan Induction Cooktop Sales Volume Market Share by Players in 2017

Table Japan Induction Cooktop Sales Volume (K Units) by Type (2013-2018)

Table Japan Induction Cooktop Sales Volume Market Share by Type (2013-2018)

Table Japan Induction Cooktop Sales Volume Market Share by Type in 2017

Table Japan Induction Cooktop Sales Volume Market Share by Type in 2017

Table Japan Induction Cooktop Sales Volume (K Units) by Application (2013-2018)

Table Japan Induction Cooktop Sales Volume Market Share by Application (2013-2018)

Figure Japan Induction Cooktop Sales Volume Market Share by Application in 2017

Figure Southeast Asia Induction Cooktop Sales (K Units) and Growth Rate (2013-2018)

Figure Southeast Asia Induction Cooktop Revenue (Million USD) and Growth Rate (2013-2018)

Figure Southeast Asia Induction Cooktop Sales Price (USD/Unit) Trend (2013-2018) Table Southeast Asia Induction Cooktop Sales Volume (K Units) by Players (2013-2018)

Table Southeast Asia Induction Cooktop Sales Volume Market Share by Players (2013-2018)

Figure Southeast Asia Induction Cooktop Sales Volume Market Share by Players in 2017

Table Southeast Asia Induction Cooktop Sales Volume (K Units) by Type (2013-2018) Table Southeast Asia Induction Cooktop Sales Volume Market Share by Type (2013-2018)

Figure Southeast Asia Induction Cooktop Sales Volume Market Share by Type in 2017 Table Southeast Asia Induction Cooktop Sales Volume (K Units) by Application (2013-2018)

Table Southeast Asia Induction Cooktop Sales Volume Market Share by Application (2013-2018)

Figure Southeast Asia Induction Cooktop Sales Volume Market Share by Application in 2017

Figure India Induction Cooktop Sales (K Units) and Growth Rate (2013-2018)
Figure India Induction Cooktop Revenue (Million USD) and Growth Rate (2013-2018)
Figure India Induction Cooktop Sales Price (USD/Unit) Trend (2013-2018)
Table India Induction Cooktop Sales Volume (K Units) by Players (2013-2018)
Table India Induction Cooktop Sales Volume Market Share by Players in 2017
Table India Induction Cooktop Sales Volume (K Units) by Type (2013-2018)
Table India Induction Cooktop Sales Volume Market Share by Type (2013-2018)
Figure India Induction Cooktop Sales Volume Market Share by Type in 2017
Table India Induction Cooktop Sales Volume Market Share by Type in 2017
Table India Induction Cooktop Sales Volume (K Units) by Application (2013-2018)



Table India Induction Cooktop Sales Volume Market Share by Application (2013-2018)

Figure India Induction Cooktop Sales Volume Market Share by Application in 2017

Table Midea Basic Information List

Table Midea Induction Cooktop Sales (K Units), Revenue (Million USD), Price (USD/Unit) and Gross Margin (2013-2018)

Figure Midea Induction Cooktop Sales Growth Rate (2013-2018)

Figure Midea Induction Cooktop Sales Global Market Share (2013-2018)

Figure Midea Induction Cooktop Revenue Global Market Share (2013-2018)

Table SUPOR Basic Information List

Table SUPOR Induction Cooktop Sales (K Units), Revenue (Million USD), Price (USD/Unit) and Gross Margin (2013-2018)

Figure SUPOR Induction Cooktop Sales Growth Rate (2013-2018)

Figure SUPOR Induction Cooktop Sales Global Market Share (2013-2018)

Figure SUPOR Induction Cooktop Revenue Global Market Share (2013-2018)

Table Joyoung Basic Information List

Table Joyoung Induction Cooktop Sales (K Units), Revenue (Million USD), Price (USD/Unit) and Gross Margin (2013-2018)

Figure Joyoung Induction Cooktop Sales Growth Rate (2013-2018)

Figure Joyoung Induction Cooktop Sales Global Market Share (2013-2018

Figure Joyoung Induction Cooktop Revenue Global Market Share (2013-2018)

Table Philips Basic Information List

Table Philips Induction Cooktop Sales (K Units), Revenue (Million USD), Price (USD/Unit) and Gross Margin (2013-2018)

Figure Philips Induction Cooktop Sales Growth Rate (2013-2018)

Figure Philips Induction Cooktop Sales Global Market Share (2013-2018)

Figure Philips Induction Cooktop Revenue Global Market Share (2013-2018)

Table POVOS Basic Information List

Table POVOS Induction Cooktop Sales (K Units), Revenue (Million USD), Price (USD/Unit) and Gross Margin (2013-2018)

Figure POVOS Induction Cooktop Sales Growth Rate (2013-2018)

Figure POVOS Induction Cooktop Sales Global Market Share (2013-2018)

Figure POVOS Induction Cooktop Revenue Global Market Share (2013-2018)

Table Galanz Basic Information List

Table Galanz Induction Cooktop Sales (K Units), Revenue (Million USD), Price (USD/Unit) and Gross Margin (2013-2018)

Figure Galanz Induction Cooktop Sales Growth Rate (2013-2018)

Figure Galanz Induction Cooktop Sales Global Market Share (2013-2018

Figure Galanz Induction Cooktop Revenue Global Market Share (2013-2018)

Table Fusibo Basic Information List



Table Fusibo Induction Cooktop Sales (K Units), Revenue (Million USD), Price (USD/Unit) and Gross Margin (2013-2018)

Figure Fusibo Induction Cooktop Sales Growth Rate (2013-2018)

Figure Fusibo Induction Cooktop Sales Global Market Share (2013-2018)

Figure Fusibo Induction Cooktop Revenue Global Market Share (2013-2018)

Table Sunpentown Basic Information List

Table Sunpentown Induction Cooktop Sales (K Units), Revenue (Million USD), Price (USD/Unit) and Gross Margin (2013-2018)

Figure Sunpentown Induction Cooktop Sales Growth Rate (2013-2018)

Figure Sunpentown Induction Cooktop Sales Global Market Share (2013-2018)

Figure Sunpentown Induction Cooktop Revenue Global Market Share (2013-2018)

Table Panasonic Basic Information List

Table Panasonic Induction Cooktop Sales (K Units), Revenue (Million USD), Price (USD/Unit) and Gross Margin (2013-2018)

Figure Panasonic Induction Cooktop Sales Growth Rate (2013-2018)

Figure Panasonic Induction Cooktop Sales Global Market Share (2013-2018)

Figure Panasonic Induction Cooktop Revenue Global Market Share (2013-2018)

Table Haier Group Basic Information List

Table Haier Group Induction Cooktop Sales (K Units), Revenue (Million USD), Price (USD/Unit) and Gross Margin (2013-2018)

Figure Haier Group Induction Cooktop Sales Growth Rate (2013-2018)

Figure Haier Group Induction Cooktop Sales Global Market Share (2013-2018)

Figure Haier Group Induction Cooktop Revenue Global Market Share (2013-2018)

Table AB Electrolux Basic Information List

Table Bosch Basic Information List

Table Whirlpool Basic Information List

Table Semikron Basic Information List

Table Waring Basic Information List

Table Fisher & Paykel Basic Information List

Table Smeg Basic Information List

Table True Induction Basic Information List

Table Miele Basic Information List

Table LG Electronics Basic Information List

Table MENU SYSTEM Basic Information List

Table Chinducs Basic Information List

Table Vollrath Basic Information List

Table UEMW Basic Information List

Table GE Basic Information List

Table Qinxin Basic Information List



Table Summit Appliance Basic Information List

Table Oude Basic Information List

Table Sub-Zero Wolf Basic Information List

Table Jinbaite Basic Information List

Table Elecpro Basic Information List

Table Garland Basic Information List

Table EMI Basic Information List

Table Production Base and Market Concentration Rate of Raw Material

Figure Price Trend of Key Raw Materials

Table Key Suppliers of Raw Materials

Figure Manufacturing Cost Structure of Induction Cooktop

Figure Manufacturing Process Analysis of Induction Cooktop

Figure Induction Cooktop Industrial Chain Analysis

Table Raw Materials Sources of Induction Cooktop Major Players in 2017

Table Major Buyers of Induction Cooktop

Table Distributors/Traders List

Figure Global Induction Cooktop Sales Volume (K Units) and Growth Rate Forecast (2018-2025)

Figure Global Induction Cooktop Revenue (Million USD) and Growth Rate Forecast (2018-2025)

Figure Global Induction Cooktop Price (USD/Unit) and Trend Forecast (2018-2025)

Table Global Induction Cooktop Sales Volume (K Units) Forecast by Regions (2018-2025)

Figure Global Induction Cooktop Sales Volume Market Share Forecast by Regions (2018-2025)

Figure Global Induction Cooktop Sales Volume Market Share Forecast by Regions in 2025

Table Global Induction Cooktop Revenue (Million USD) Forecast by Regions (2018-2025)

Figure Global Induction Cooktop Revenue Market Share Forecast by Regions (2018-2025)

Figure Global Induction Cooktop Revenue Market Share Forecast by Regions in 2025 Figure United States Induction Cooktop Sales Volume (K Units) and Growth Rate Forecast (2018-2025)

Figure United States Induction Cooktop Revenue (Million USD) and Growth Rate Forecast (2018-2025)

Figure Europe Induction Cooktop Sales Volume (K Units) and Growth Rate Forecast (2018-2025)

Figure Europe Induction Cooktop Revenue and Growth Rate Forecast (2018-2025)



Figure China Induction Cooktop Sales Volume (K Units) and Growth Rate Forecast (2018-2025)

Figure China Induction Cooktop Revenue (Million USD) and Growth Rate Forecast (2018-2025)

Figure Japan Induction Cooktop Sales Volume (K Units) and Growth Rate Forecast (2018-2025)

Figure Japan Induction Cooktop Revenue (Million USD) and Growth Rate Forecast (2018-2025)

Figure Southeast Asia Induction Cooktop Sales Volume (K Units) and Growth Rate Forecast (2018-2025)

Figure Southeast Asia Induction Cooktop Revenue (Million USD) and Growth Rate Forecast (2018-2025)

Figure India Induction Cooktop Sales Volume (K Units) and Growth Rate Forecast (2018-2025)

Figure India Induction Cooktop Revenue (Million USD) and Growth Rate Forecast (2018-2025)

Table Global Induction Cooktop Sales (K Units) Forecast by Type (2018-2025) Figure Global Induction Cooktop Sales Volume Market Share Forecast by Type (2018-2025)

Table Global Induction Cooktop Revenue (Million USD) Forecast by Type (2018-2025) Figure Global Induction Cooktop Revenue Market Share Forecast by Type (2018-2025) Table Global Induction Cooktop Price (USD/Unit) Forecast by Type (2018-2025) Table Global Induction Cooktop Sales (K Units) Forecast by Application (2018-2025) Figure Global Induction Cooktop Sales Market Share Forecast by Application (2018-2025)

Table Research Programs/Design for This Report

Figure Bottom-up and Top-down Approaches for This Report

Figure Data Triangulation

Table Key Data Information from Secondary Sources

Table Key Data Information from Primary Sources



I would like to order

Product name: Global Induction Cooktop Sales Market Report 2018

Product link: https://marketpublishers.com/r/G325B4CA0C4EN.html

Price: US\$ 4,000.00 (Single User License / Electronic Delivery)

If you want to order Corporate License or Hard Copy, please, contact our Customer

Service:

info@marketpublishers.com

Payment

To pay by Credit Card (Visa, MasterCard, American Express, PayPal), please, click button on product page https://marketpublishers.com/r/G325B4CA0C4EN.html

To pay by Wire Transfer, please, fill in your contact details in the form below:

First name:		
Last name:		
Email:		
Company:		
Address:		
City:		
Zip code:		
Country:		
Tel:		
Fax:		
Your message:		
	**All fields are required	
	Custumer signature	

Please, note that by ordering from marketpublishers.com you are agreeing to our Terms & Conditions at https://marketpublishers.com/docs/terms.html

To place an order via fax simply print this form, fill in the information below and fax the completed form to +44 20 7900 3970