

Global Immortelle Extract Sales Market Report 2018

https://marketpublishers.com/r/G68A10FB03AEN.html

Date: June 2018

Pages: 117

Price: US\$ 4,000.00 (Single User License)

ID: G68A10FB03AEN

Abstracts

This report studies the global Immortelle Extract market status and forecast, categorizes the global Immortelle Extract market size (value & volume) by key players, type, application, and region.

This report focuses on the top players in North America, Europe, China, Japan, Southeast Asia India and Other regions (Middle East & Africa, Central & South America).

Immortelle extract is extracted from the flowers of helichrysum. The health benefits of immortelle extract can be attributed to its properties as an antispasmodic, anticoagulant, antiallergenic, antimicrobial, antihaematoma, antiphlogistic, etc. It is widely used in personal care, cosmetics and pharmaceuticals.

Immortelle extract is considered a medicinal plant with many promising pharmacological activities because it operates as a natural antibiotic, antifungal and antimicrobial. It is widely used in personal care, cosmetics, pharmaceuticals. However, ketones present in helichrysum italicum essential oil aid quick skin regeneration. They appear in larger proportions in helichrysum oils which have been produced from the early shoots prior to flowering. As to the immortelle extract downstream application, health care is its largest downstream market, which shares 51.80% of the consumption in 2016.

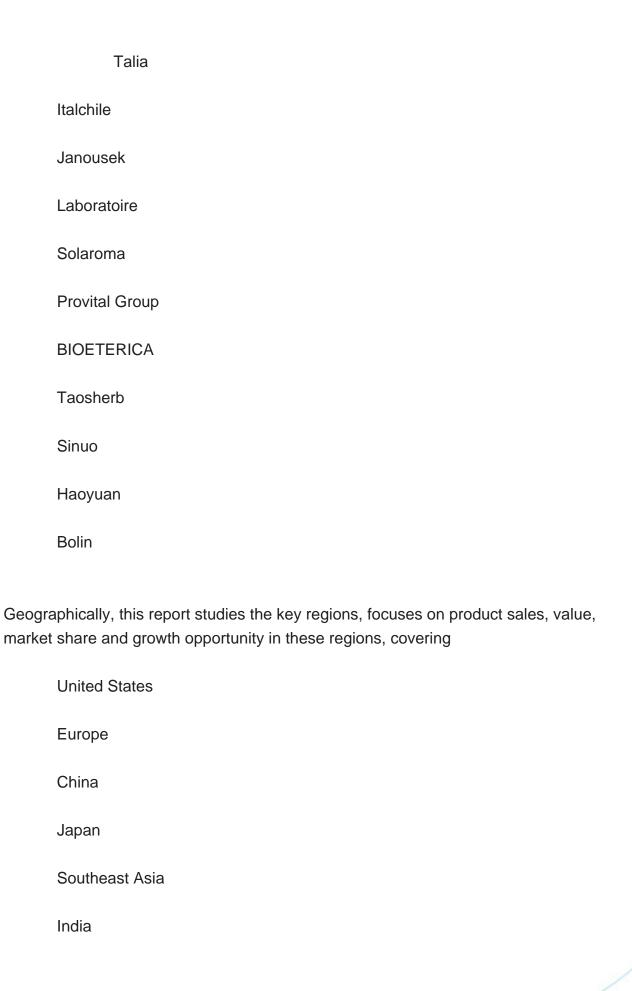
The global Immortelle Extract market is valued at 12 million US\$ in 2017 and will reach 13 million US\$ by the end of 2025, growing at a CAGR of 0.8% during 2018-2025. The major players covered in this report

Helichrysum-croatia

Youngliving

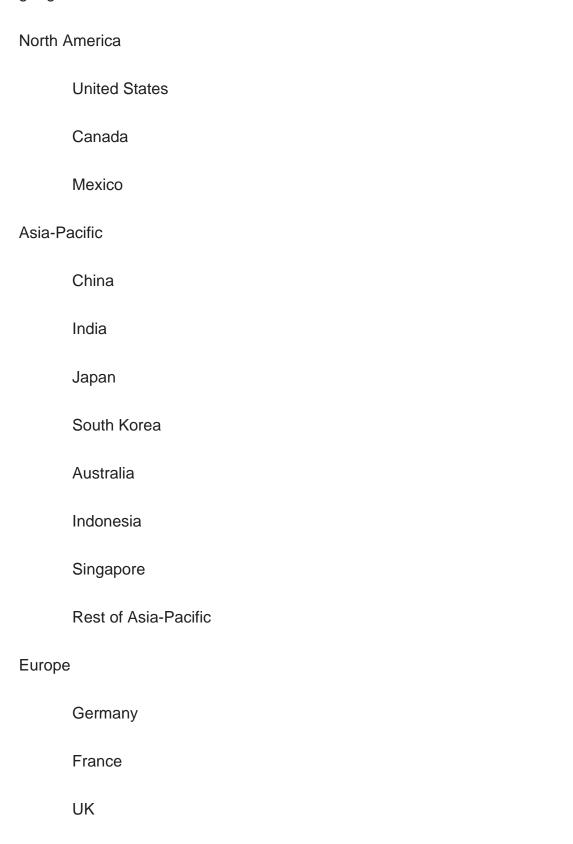
Moellhausen





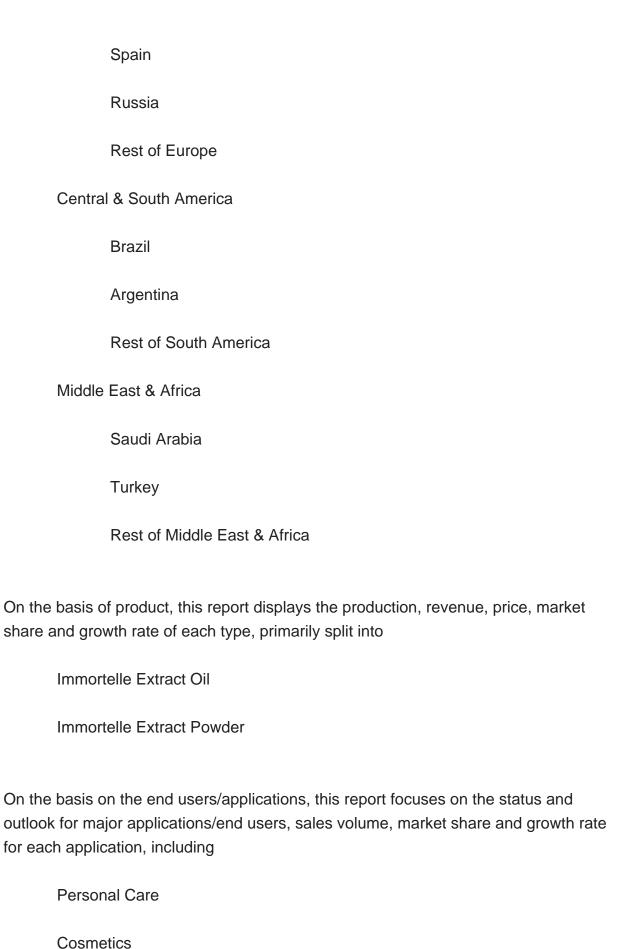


We can also provide the customized separate regional or country-level reports, for the following regions:



Italy







Pharmaceuticals

The study objectives of this report are:

To analyze and study the global Immortelle Extract sales, value, status (2013-2017) and forecast (2018-2025);

To analyze the top players in North America, Europe, China, Japan, Southeast Asia and India, to study the sales, value and market share of top players in these regions.

Focuses on the key Immortelle Extract players, to study the sales, value, market share and development plans in future.

Focuses on the global key manufacturers, to define, describe and analyze the market competition landscape, SWOT analysis.

To define, describe and forecast the market by type, application and region.

To analyze the global and key regions market potential and advantage, opportunity and challenge, restraints and risks.

To identify significant trends and factors driving or inhibiting the market growth.

To analyze the opportunities in the market for stakeholders by identifying the high growth segments.

To strategically analyze each submarket with respect to individual growth trend and their contribution to the market

To analyze competitive developments such as expansions, agreements, new product launches, and acquisitions in the market

To strategically profile the key players and comprehensively analyze their growth strategies.

In this study, the years considered to estimate the market size of Immortelle Extract are



as follows:

History Year: 2013-2017

Base Year: 2017

Estimated Year: 2018

Forecast Year 2018 to 2025

For the data information by region, company, type and application, 2017 is considered as the base year. Whenever data information was unavailable for the base year, the prior year has been considered.

Key Stakeholders

Immortelle Extract Manufacturers

Immortelle Extract Distributors/Traders/Wholesalers

Immortelle Extract Subcomponent Manufacturers

Industry Association

Downstream Vendors

Available Customizations

With the given market data, QYResearch offers customizations according to the company's specific needs. The following customization options are available for the report:

Regional and country-level analysis of the Immortelle Extract market, by end-use. Detailed analysis and profiles of additional market players.



Contents

Global Immortelle Extract Sales Market Report 2018

1 IMMORTELLE EXTRACT MARKET OVERVIEW

- 1.1 Product Overview and Scope of Immortelle Extract
- 1.2 Classification of Immortelle Extract by Product Category
 - 1.2.1 Global Immortelle Extract Market Size (Sales) Comparison by Type (2013-2025)
- 1.2.2 Global Immortelle Extract Market Size (Sales) Market Share by Type (Product Category) in 2017
 - 1.2.3 Immortelle Extract Oil
 - 1.2.4 Immortelle Extract Powder
- 1.3 Global Immortelle Extract Market by Application/End Users
- 1.3.1 Global Immortelle Extract Sales (Volume) and Market Share Comparison by Application (2013-2025)
 - 1.3.1 Personal Care
 - 1.3.2 Cosmetics
 - 1.3.3 Pharmaceuticals
- 1.4 Global Immortelle Extract Market by Region
- 1.4.1 Global Immortelle Extract Market Size (Value) Comparison by Region (2013-2025)
 - 1.4.2 United States Immortelle Extract Status and Prospect (2013-2025)
 - 1.4.3 Europe Immortelle Extract Status and Prospect (2013-2025)
 - 1.4.4 China Immortelle Extract Status and Prospect (2013-2025)
 - 1.4.5 Japan Immortelle Extract Status and Prospect (2013-2025)
 - 1.4.6 Southeast Asia Immortelle Extract Status and Prospect (2013-2025)
- 1.4.7 India Immortelle Extract Status and Prospect (2013-2025)
- 1.5 Global Market Size (Value and Volume) of Immortelle Extract (2013-2025)
- 1.5.1 Global Immortelle Extract Sales and Growth Rate (2013-2025)
- 1.5.2 Global Immortelle Extract Revenue and Growth Rate (2013-2025)

2 GLOBAL IMMORTELLE EXTRACT COMPETITION BY PLAYERS/SUPPLIERS, TYPE AND APPLICATION

- 2.1 Global Immortelle Extract Market Competition by Players/Suppliers
- 2.1.1 Global Immortelle Extract Sales and Market Share of Key Players/Suppliers (2013-2018)
- 2.1.2 Global Immortelle Extract Revenue and Share by Players/Suppliers (2013-2018)



- 2.2 Global Immortelle Extract (Volume and Value) by Type
 - 2.2.1 Global Immortelle Extract Sales and Market Share by Type (2013-2018)
 - 2.2.2 Global Immortelle Extract Revenue and Market Share by Type (2013-2018)
- 2.3 Global Immortelle Extract (Volume and Value) by Region
 - 2.3.1 Global Immortelle Extract Sales and Market Share by Region (2013-2018)
- 2.3.2 Global Immortelle Extract Revenue and Market Share by Region (2013-2018)
- 2.4 Global Immortelle Extract (Volume) by Application

3 UNITED STATES IMMORTELLE EXTRACT (VOLUME, VALUE AND SALES PRICE)

- 3.1 United States Immortelle Extract Sales and Value (2013-2018)
 - 3.1.1 United States Immortelle Extract Sales and Growth Rate (2013-2018)
 - 3.1.2 United States Immortelle Extract Revenue and Growth Rate (2013-2018)
 - 3.1.3 United States Immortelle Extract Sales Price Trend (2013-2018)
- 3.2 United States Immortelle Extract Sales Volume and Market Share by Players (2013-2018)
- 3.3 United States Immortelle Extract Sales Volume and Market Share by Type (2013-2018)
- 3.4 United States Immortelle Extract Sales Volume and Market Share by Application (2013-2018)

4 EUROPE IMMORTELLE EXTRACT (VOLUME, VALUE AND SALES PRICE)

- 4.1 Europe Immortelle Extract Sales and Value (2013-2018)
 - 4.1.1 Europe Immortelle Extract Sales and Growth Rate (2013-2018)
 - 4.1.2 Europe Immortelle Extract Revenue and Growth Rate (2013-2018)
 - 4.1.3 Europe Immortelle Extract Sales Price Trend (2013-2018)
- 4.2 Europe Immortelle Extract Sales Volume and Market Share by Players (2013-2018)
- 4.3 Europe Immortelle Extract Sales Volume and Market Share by Type (2013-2018)
- 4.4 Europe Immortelle Extract Sales Volume and Market Share by Application (2013-2018)

5 CHINA IMMORTELLE EXTRACT (VOLUME, VALUE AND SALES PRICE)

- 5.1 China Immortelle Extract Sales and Value (2013-2018)
 - 5.1.1 China Immortelle Extract Sales and Growth Rate (2013-2018)
 - 5.1.2 China Immortelle Extract Revenue and Growth Rate (2013-2018)
 - 5.1.3 China Immortelle Extract Sales Price Trend (2013-2018)



- 5.2 China Immortelle Extract Sales Volume and Market Share by Players (2013-2018)
- 5.3 China Immortelle Extract Sales Volume and Market Share by Type (2013-2018)
- 5.4 China Immortelle Extract Sales Volume and Market Share by Application (2013-2018)

6 JAPAN IMMORTELLE EXTRACT (VOLUME, VALUE AND SALES PRICE)

- 6.1 Japan Immortelle Extract Sales and Value (2013-2018)
 - 6.1.1 Japan Immortelle Extract Sales and Growth Rate (2013-2018)
 - 6.1.2 Japan Immortelle Extract Revenue and Growth Rate (2013-2018)
 - 6.1.3 Japan Immortelle Extract Sales Price Trend (2013-2018)
- 6.2 Japan Immortelle Extract Sales Volume and Market Share by Players (2013-2018)
- 6.3 Japan Immortelle Extract Sales Volume and Market Share by Type (2013-2018)
- 6.4 Japan Immortelle Extract Sales Volume and Market Share by Application (2013-2018)

7 SOUTHEAST ASIA IMMORTELLE EXTRACT (VOLUME, VALUE AND SALES PRICE)

- 7.1 Southeast Asia Immortelle Extract Sales and Value (2013-2018)
 - 7.1.1 Southeast Asia Immortelle Extract Sales and Growth Rate (2013-2018)
 - 7.1.2 Southeast Asia Immortelle Extract Revenue and Growth Rate (2013-2018)
- 7.1.3 Southeast Asia Immortelle Extract Sales Price Trend (2013-2018)
- 7.2 Southeast Asia Immortelle Extract Sales Volume and Market Share by Players (2013-2018)
- 7.3 Southeast Asia Immortelle Extract Sales Volume and Market Share by Type (2013-2018)
- 7.4 Southeast Asia Immortelle Extract Sales Volume and Market Share by Application (2013-2018)

8 INDIA IMMORTELLE EXTRACT (VOLUME, VALUE AND SALES PRICE)

- 8.1 India Immortelle Extract Sales and Value (2013-2018)
 - 8.1.1 India Immortelle Extract Sales and Growth Rate (2013-2018)
 - 8.1.2 India Immortelle Extract Revenue and Growth Rate (2013-2018)
 - 8.1.3 India Immortelle Extract Sales Price Trend (2013-2018)
- 8.2 India Immortelle Extract Sales Volume and Market Share by Players (2013-2018)
- 8.3 India Immortelle Extract Sales Volume and Market Share by Type (2013-2018)
- 8.4 India Immortelle Extract Sales Volume and Market Share by Application



(2013-2018)

9 GLOBAL IMMORTELLE EXTRACT PLAYERS/SUPPLIERS PROFILES AND SALES DATA

- 9.1 Helichrysum-croatia
 - 9.1.1 Company Basic Information, Manufacturing Base and Competitors
 - 9.1.2 Immortelle Extract Product Category, Application and Specification
 - 9.1.2.1 Product A
 - 9.1.2.2 Product B
- 9.1.3 Helichrysum-croatia Immortelle Extract Sales, Revenue, Price and Gross Margin (2013-2018)
- 9.1.4 Main Business/Business Overview
- 9.2 Youngliving
 - 9.2.1 Company Basic Information, Manufacturing Base and Competitors
 - 9.2.2 Immortelle Extract Product Category, Application and Specification
 - 9.2.2.1 Product A
 - 9.2.2.2 Product B
- 9.2.3 Youngliving Immortelle Extract Sales, Revenue, Price and Gross Margin (2013-2018)
 - 9.2.4 Main Business/Business Overview
- 9.3 Moellhausen
 - 9.3.1 Company Basic Information, Manufacturing Base and Competitors
 - 9.3.2 Immortelle Extract Product Category, Application and Specification
 - 9.3.2.1 Product A
 - 9.3.2.2 Product B
- 9.3.3 Moellhausen Immortelle Extract Sales, Revenue, Price and Gross Margin (2013-2018)
- 9.3.4 Main Business/Business Overview
- 9.4 Talia
 - 9.4.1 Company Basic Information, Manufacturing Base and Competitors
 - 9.4.2 Immortelle Extract Product Category, Application and Specification
 - 9.4.2.1 Product A
 - 9.4.2.2 Product B
 - 9.4.3 Talia Immortelle Extract Sales, Revenue, Price and Gross Margin (2013-2018)
 - 9.4.4 Main Business/Business Overview
- 9.5 Italchile
- 9.5.1 Company Basic Information, Manufacturing Base and Competitors
- 9.5.2 Immortelle Extract Product Category, Application and Specification



- 9.5.2.1 Product A
- 9.5.2.2 Product B
- 9.5.3 Italchile Immortelle Extract Sales, Revenue, Price and Gross Margin (2013-2018)
- 9.5.4 Main Business/Business Overview
- 9.6 Janousek
 - 9.6.1 Company Basic Information, Manufacturing Base and Competitors
 - 9.6.2 Immortelle Extract Product Category, Application and Specification
 - 9.6.2.1 Product A
 - 9.6.2.2 Product B
- 9.6.3 Janousek Immortelle Extract Sales, Revenue, Price and Gross Margin (2013-2018)
 - 9.6.4 Main Business/Business Overview
- 9.7 Laboratoire
 - 9.7.1 Company Basic Information, Manufacturing Base and Competitors
 - 9.7.2 Immortelle Extract Product Category, Application and Specification
 - 9.7.2.1 Product A
 - 9.7.2.2 Product B
- 9.7.3 Laboratoire Immortelle Extract Sales, Revenue, Price and Gross Margin (2013-2018)
 - 9.7.4 Main Business/Business Overview
- 9.8 Solaroma
 - 9.8.1 Company Basic Information, Manufacturing Base and Competitors
 - 9.8.2 Immortelle Extract Product Category, Application and Specification
 - 9.8.2.1 Product A
 - 9.8.2.2 Product B
- 9.8.3 Solaroma Immortelle Extract Sales, Revenue, Price and Gross Margin (2013-2018)
 - 9.8.4 Main Business/Business Overview
- 9.9 Provital Group
 - 9.9.1 Company Basic Information, Manufacturing Base and Competitors
 - 9.9.2 Immortelle Extract Product Category, Application and Specification
 - 9.9.2.1 Product A
 - 9.9.2.2 Product B
- 9.9.3 Provital Group Immortelle Extract Sales, Revenue, Price and Gross Margin (2013-2018)
 - 9.9.4 Main Business/Business Overview
- 9.10 BIOETERICA
- 9.10.1 Company Basic Information, Manufacturing Base and Competitors
- 9.10.2 Immortelle Extract Product Category, Application and Specification



- 9.10.2.1 Product A
- 9.10.2.2 Product B
- 9.10.3 BIOETERICA Immortelle Extract Sales, Revenue, Price and Gross Margin (2013-2018)
- 9.10.4 Main Business/Business Overview
- 9.11 Taosherb
- 9.12 Sinuo
- 9.13 Haoyuan
- 9.14 Bolin

10 IMMORTELLE EXTRACT MAUFACTURING COST ANALYSIS

- 10.1 Immortelle Extract Key Raw Materials Analysis
 - 10.1.1 Key Raw Materials
 - 10.1.2 Price Trend of Key Raw Materials
 - 10.1.3 Key Suppliers of Raw Materials
 - 10.1.4 Market Concentration Rate of Raw Materials
- 10.2 Proportion of Manufacturing Cost Structure
 - 10.2.1 Raw Materials
 - 10.2.2 Labor Cost
 - 10.2.3 Manufacturing Process Analysis of Immortelle Extract
- 10.3 Manufacturing Process Analysis of Immortelle Extract

11 INDUSTRIAL CHAIN, SOURCING STRATEGY AND DOWNSTREAM BUYERS

- 11.1 Immortelle Extract Industrial Chain Analysis
- 11.2 Upstream Raw Materials Sourcing
- 11.3 Raw Materials Sources of Immortelle Extract Major Manufacturers in 2017
- 11.4 Downstream Buyers

12 MARKETING STRATEGY ANALYSIS, DISTRIBUTORS/TRADERS

- 12.1 Marketing Channel
 - 12.1.1 Direct Marketing
 - 12.1.2 Indirect Marketing
 - 12.1.3 Marketing Channel Development Trend
- 12.2 Market Positioning
 - 12.2.1 Pricing Strategy
 - 12.2.2 Brand Strategy



12.2.3 Target Client

12.3 Distributors/Traders List

13 MARKET EFFECT FACTORS ANALYSIS

- 13.1 Technology Progress/Risk
 - 13.1.1 Substitutes Threat
 - 13.1.2 Technology Progress in Related Industry
- 13.2 Consumer Needs/Customer Preference Change
- 13.3 Economic/Political Environmental Change

14 GLOBAL IMMORTELLE EXTRACT MARKET FORECAST (2018-2025)

- 14.1 Global Immortelle Extract Sales Volume, Revenue and Price Forecast (2018-2025)
- 14.1.1 Global Immortelle Extract Sales Volume and Growth Rate Forecast (2018-2025)
 - 14.1.2 Global Immortelle Extract Revenue and Growth Rate Forecast (2018-2025)
 - 14.1.3 Global Immortelle Extract Price and Trend Forecast (2018-2025)
- 14.2 Global Immortelle Extract Sales Volume, Revenue and Growth Rate Forecast by Region (2018-2025)
- 14.2.1 Global Immortelle Extract Sales Volume and Growth Rate Forecast by Regions (2018-2025)
- 14.2.2 Global Immortelle Extract Revenue and Growth Rate Forecast by Regions (2018-2025)
- 14.2.3 United States Immortelle Extract Sales Volume, Revenue and Growth Rate Forecast (2018-2025)
- 14.2.4 Europe Immortelle Extract Sales Volume, Revenue and Growth Rate Forecast (2018-2025)
- 14.2.5 China Immortelle Extract Sales Volume, Revenue and Growth Rate Forecast (2018-2025)
- 14.2.6 Japan Immortelle Extract Sales Volume, Revenue and Growth Rate Forecast (2018-2025)
- 14.2.7 Southeast Asia Immortelle Extract Sales Volume, Revenue and Growth Rate Forecast (2018-2025)
- 14.2.8 India Immortelle Extract Sales Volume, Revenue and Growth Rate Forecast (2018-2025)
- 14.3 Global Immortelle Extract Sales Volume, Revenue and Price Forecast by Type (2018-2025)
 - 14.3.1 Global Immortelle Extract Sales Forecast by Type (2018-2025)



- 14.3.2 Global Immortelle Extract Revenue Forecast by Type (2018-2025)
- 14.3.3 Global Immortelle Extract Price Forecast by Type (2018-2025)
- 14.4 Global Immortelle Extract Sales Volume Forecast by Application (2018-2025)

15 RESEARCH FINDINGS AND CONCLUSION

16 APPENDIX

- 16.1 Methodology/Research Approach
 - 16.1.1 Research Programs/Design
 - 16.1.2 Market Size Estimation
 - 16.1.3 Market Breakdown and Data Triangulation
- 16.2 Data Source
 - 16.2.1 Secondary Sources
 - 16.2.2 Primary Sources
- 16.3 Disclaimer

The report requires updating with new data and is sent in 2-3 business days after order is placed.



List Of Tables

LIST OF TABLES AND FIGURES

Figure Product Picture of Immortelle Extract

Figure Global Immortelle Extract Sales Volume Comparison (Kg) by Type (2013-2025)

Figure Global Immortelle Extract Sales Volume Market Share by Type (Product

Category) in 2017

Figure Immortelle Extract Oil Product Picture

Figure Immortelle Extract Powder Product Picture

Figure Global Immortelle Extract Sales Comparison (Kg) by Application (2013-2025)

Figure Global Sales Market Share of Immortelle Extract by Application in 2017

Figure Personal Care Examples

Table Key Downstream Customer in Personal Care

Figure Cosmetics Examples

Table Key Downstream Customer in Cosmetics

Figure Pharmaceuticals Examples

Table Key Downstream Customer in Pharmaceuticals

Figure Global Immortelle Extract Market Size (Million USD) by Regions (2013-2025)

Figure United States Immortelle Extract Revenue (Million USD) and Growth Rate (2013-2025)

Figure Europe Immortelle Extract Revenue (Million USD) and Growth Rate (2013-2025)

Figure China Immortelle Extract Revenue (Million USD) and Growth Rate (2013-2025)

Figure Japan Immortelle Extract Revenue (Million USD) and Growth Rate (2013-2025)

Figure Southeast Asia Immortelle Extract Revenue (Million USD) and Growth Rate (2013-2025)

Figure India Immortelle Extract Revenue (Million USD) and Growth Rate (2013-2025)

Figure Global Immortelle Extract Sales Volume (Kg) and Growth Rate (2013-2025)

Figure Global Immortelle Extract Revenue (Million USD) and Growth Rate (2013-2025)

Figure Global Market Major Players Immortelle Extract Sales Volume (Kg) (2013-2018)

Table Global Immortelle Extract Sales (Kg) of Key Players/Suppliers (2013-2018)

Table Global Immortelle Extract Sales Share by Players/Suppliers (2013-2018)

Figure 2017 Immortelle Extract Sales Share by Players/Suppliers

Figure 2017 Immortelle Extract Sales Share by Players/Suppliers

Figure Global Immortelle Extract Revenue (Million USD) by Players/Suppliers (2013-2018)

Table Global Immortelle Extract Revenue (Million USD) by Players/Suppliers (2013-2018)

Table Global Immortelle Extract Revenue Share by Players/Suppliers (2013-2018)



Table 2017 Global Immortelle Extract Revenue Share by Players

Table 2017 Global Immortelle Extract Revenue Share by Players

Table Global Immortelle Extract Sales (Kg) and Market Share by Type (2013-2018)

Table Global Immortelle Extract Sales Share (Kg) by Type (2013-2018)

Figure Sales Market Share of Immortelle Extract by Type (2013-2018)

Figure Global Immortelle Extract Sales Growth Rate by Type (2013-2018)

Table Global Immortelle Extract Revenue (Million USD) and Market Share by Type (2013-2018)

Table Global Immortelle Extract Revenue Share by Type (2013-2018)

Figure Revenue Market Share of Immortelle Extract by Type (2013-2018)

Figure Global Immortelle Extract Revenue Growth Rate by Type (2013-2018)

Table Global Immortelle Extract Sales Volume (Kg) and Market Share by Region (2013-2018)

Table Global Immortelle Extract Sales Share by Region (2013-2018)

Figure Sales Market Share of Immortelle Extract by Region (2013-2018)

Figure Global Immortelle Extract Sales Growth Rate by Region in 2017

Table Global Immortelle Extract Revenue (Million USD) and Market Share by Region (2013-2018)

Table Global Immortelle Extract Revenue Share (%) by Region (2013-2018)

Figure Revenue Market Share of Immortelle Extract by Region (2013-2018)

Figure Global Immortelle Extract Revenue Growth Rate by Region in 2017

Table Global Immortelle Extract Revenue (Million USD) and Market Share by Region (2013-2018)

Table Global Immortelle Extract Revenue Share (%) by Region (2013-2018)

Figure Revenue Market Share of Immortelle Extract by Region (2013-2018)

Figure Global Immortelle Extract Revenue Market Share by Region in 2017

Table Global Immortelle Extract Sales Volume (Kg) and Market Share by Application (2013-2018)

Table Global Immortelle Extract Sales Share (%) by Application (2013-2018)

Figure Sales Market Share of Immortelle Extract by Application (2013-2018)

Figure Global Immortelle Extract Sales Market Share by Application (2013-2018)

Figure United States Immortelle Extract Sales (Kg) and Growth Rate (2013-2018)

Figure United States Immortelle Extract Revenue (Million USD) and Growth Rate (2013-2018)

Figure United States Immortelle Extract Sales Price (USD/Kg) Trend (2013-2018)

Table United States Immortelle Extract Sales Volume (Kg) by Players (2013-2018)

Table United States Immortelle Extract Sales Volume Market Share by Players (2013-2018)

Figure United States Immortelle Extract Sales Volume Market Share by Players in 2017



Table United States Immortelle Extract Sales Volume (Kg) by Type (2013-2018) Table United States Immortelle Extract Sales Volume Market Share by Type (2013-2018)

Figure United States Immortelle Extract Sales Volume Market Share by Type in 2017 Table United States Immortelle Extract Sales Volume (Kg) by Application (2013-2018) Table United States Immortelle Extract Sales Volume Market Share by Application (2013-2018)

Figure United States Immortelle Extract Sales Volume Market Share by Application in 2017

Figure Europe Immortelle Extract Sales (Kg) and Growth Rate (2013-2018)

Figure Europe Immortelle Extract Revenue (Million USD) and Growth Rate (2013-2018)

Figure Europe Immortelle Extract Sales Price (USD/Kg) Trend (2013-2018)

Table Europe Immortelle Extract Sales Volume (Kg) by Players (2013-2018)

Table Europe Immortelle Extract Sales Volume Market Share by Players (2013-2018)

Figure Europe Immortelle Extract Sales Volume Market Share by Players in 2017

Table Europe Immortelle Extract Sales Volume (Kg) by Type (2013-2018)

Table Europe Immortelle Extract Sales Volume Market Share by Type (2013-2018)

Figure Europe Immortelle Extract Sales Volume Market Share by Type in 2017

Table Europe Immortelle Extract Sales Volume (Kg) by Application (2013-2018)

Table Europe Immortelle Extract Sales Volume Market Share by Application (2013-2018)

Figure Europe Immortelle Extract Sales Volume Market Share by Application in 2017

Figure China Immortelle Extract Sales (Kg) and Growth Rate (2013-2018)

Figure China Immortelle Extract Revenue (Million USD) and Growth Rate (2013-2018)

Figure China Immortelle Extract Sales Price (USD/Kg) Trend (2013-2018)

Table China Immortelle Extract Sales Volume (Kg) by Players (2013-2018)

Table China Immortelle Extract Sales Volume Market Share by Players (2013-2018)

Figure China Immortelle Extract Sales Volume Market Share by Players in 2017

Table China Immortelle Extract Sales Volume (Kg) by Type (2013-2018)

Table China Immortelle Extract Sales Volume Market Share by Type (2013-2018)

Figure China Immortelle Extract Sales Volume Market Share by Type in 2017

Table China Immortelle Extract Sales Volume (Kg) by Application (2013-2018)

Table China Immortelle Extract Sales Volume Market Share by Application (2013-2018)

Figure China Immortelle Extract Sales Volume Market Share by Application in 2017

Figure Japan Immortelle Extract Sales (Kg) and Growth Rate (2013-2018)

Figure Japan Immortelle Extract Revenue (Million USD) and Growth Rate (2013-2018)

Figure Japan Immortelle Extract Sales Price (USD/Kg) Trend (2013-2018)

Table Japan Immortelle Extract Sales Volume (Kg) by Players (2013-2018)

Table Japan Immortelle Extract Sales Volume Market Share by Players (2013-2018)



Figure Japan Immortelle Extract Sales Volume Market Share by Players in 2017
Table Japan Immortelle Extract Sales Volume (Kg) by Type (2013-2018)
Table Japan Immortelle Extract Sales Volume Market Share by Type (2013-2018)
Figure Japan Immortelle Extract Sales Volume Market Share by Type in 2017
Table Japan Immortelle Extract Sales Volume (Kg) by Application (2013-2018)
Table Japan Immortelle Extract Sales Volume Market Share by Application (2013-2018)
Figure Japan Immortelle Extract Sales Volume Market Share by Application in 2017
Figure Southeast Asia Immortelle Extract Sales (Kg) and Growth Rate (2013-2018)
Figure Southeast Asia Immortelle Extract Revenue (Million USD) and Growth Rate (2013-2018)

Figure Southeast Asia Immortelle Extract Sales Price (USD/Kg) Trend (2013-2018) Table Southeast Asia Immortelle Extract Sales Volume (Kg) by Players (2013-2018) Table Southeast Asia Immortelle Extract Sales Volume Market Share by Players (2013-2018)

Figure Southeast Asia Immortelle Extract Sales Volume Market Share by Players in 2017

Table Southeast Asia Immortelle Extract Sales Volume (Kg) by Type (2013-2018) Table Southeast Asia Immortelle Extract Sales Volume Market Share by Type (2013-2018)

Figure Southeast Asia Immortelle Extract Sales Volume Market Share by Type in 2017 Table Southeast Asia Immortelle Extract Sales Volume (Kg) by Application (2013-2018) Table Southeast Asia Immortelle Extract Sales Volume Market Share by Application (2013-2018)

Figure Southeast Asia Immortelle Extract Sales Volume Market Share by Application in 2017

Figure India Immortelle Extract Sales (Kg) and Growth Rate (2013-2018)

Figure India Immortelle Extract Revenue (Million USD) and Growth Rate (2013-2018)

Figure India Immortelle Extract Sales Price (USD/Kg) Trend (2013-2018)

Table India Immortelle Extract Sales Volume (Kg) by Players (2013-2018)

Table India Immortelle Extract Sales Volume Market Share by Players (2013-2018)

Figure India Immortelle Extract Sales Volume Market Share by Players in 2017

Table India Immortelle Extract Sales Volume (Kg) by Type (2013-2018)

Table India Immortelle Extract Sales Volume Market Share by Type (2013-2018)

Figure India Immortelle Extract Sales Volume Market Share by Type in 2017

Table India Immortelle Extract Sales Volume (Kg) by Application (2013-2018)

Table India Immortelle Extract Sales Volume Market Share by Application (2013-2018)

Figure India Immortelle Extract Sales Volume Market Share by Application in 2017

Table Helichrysum-croatia Basic Information List

Table Helichrysum-croatia Immortelle Extract Sales (Kg), Revenue (Million USD), Price



(USD/Kg) and Gross Margin (2013-2018)

Figure Helichrysum-croatia Immortelle Extract Sales Growth Rate (2013-2018)

Figure Helichrysum-croatia Immortelle Extract Sales Global Market Share (2013-2018)

Figure Helichrysum-croatia Immortelle Extract Revenue Global Market Share (2013-2018)

Table Youngliving Basic Information List

Table Youngliving Immortelle Extract Sales (Kg), Revenue (Million USD), Price (USD/Kg) and Gross Margin (2013-2018)

Figure Youngliving Immortelle Extract Sales Growth Rate (2013-2018)

Figure Youngliving Immortelle Extract Sales Global Market Share (2013-2018)

Figure Youngliving Immortelle Extract Revenue Global Market Share (2013-2018)

Table Moellhausen Basic Information List

Table Moellhausen Immortelle Extract Sales (Kg), Revenue (Million USD), Price (USD/Kg) and Gross Margin (2013-2018)

Figure Moellhausen Immortelle Extract Sales Growth Rate (2013-2018)

Figure Moellhausen Immortelle Extract Sales Global Market Share (2013-2018

Figure Moellhausen Immortelle Extract Revenue Global Market Share (2013-2018)

Table Talia Basic Information List

Table Talia Immortelle Extract Sales (Kg), Revenue (Million USD), Price (USD/Kg) and Gross Margin (2013-2018)

Figure Talia Immortelle Extract Sales Growth Rate (2013-2018)

Figure Talia Immortelle Extract Sales Global Market Share (2013-2018)

Figure Talia Immortelle Extract Revenue Global Market Share (2013-2018)

Table Italchile Basic Information List

Table Italchile Immortelle Extract Sales (Kg), Revenue (Million USD), Price (USD/Kg) and Gross Margin (2013-2018)

Figure Italchile Immortelle Extract Sales Growth Rate (2013-2018)

Figure Italchile Immortelle Extract Sales Global Market Share (2013-2018)

Figure Italchile Immortelle Extract Revenue Global Market Share (2013-2018)

Table Janousek Basic Information List

Table Janousek Immortelle Extract Sales (Kg), Revenue (Million USD), Price (USD/Kg) and Gross Margin (2013-2018)

Figure Janousek Immortelle Extract Sales Growth Rate (2013-2018)

Figure Janousek Immortelle Extract Sales Global Market Share (2013-2018

Figure Janousek Immortelle Extract Revenue Global Market Share (2013-2018)

Table Laboratoire Basic Information List

Table Laboratoire Immortelle Extract Sales (Kg), Revenue (Million USD), Price (USD/Kg) and Gross Margin (2013-2018)

Figure Laboratoire Immortelle Extract Sales Growth Rate (2013-2018)



Figure Laboratoire Immortelle Extract Sales Global Market Share (2013-2018)

Figure Laboratoire Immortelle Extract Revenue Global Market Share (2013-2018)

Table Solaroma Basic Information List

Table Solaroma Immortelle Extract Sales (Kg), Revenue (Million USD), Price (USD/Kg) and Gross Margin (2013-2018)

Figure Solaroma Immortelle Extract Sales Growth Rate (2013-2018)

Figure Solaroma Immortelle Extract Sales Global Market Share (2013-2018

Figure Solaroma Immortelle Extract Revenue Global Market Share (2013-2018)

Table Provital Group Basic Information List

Table Provital Group Immortelle Extract Sales (Kg), Revenue (Million USD), Price (USD/Kg) and Gross Margin (2013-2018)

Figure Provital Group Immortelle Extract Sales Growth Rate (2013-2018)

Figure Provital Group Immortelle Extract Sales Global Market Share (2013-2018)

Figure Provital Group Immortelle Extract Revenue Global Market Share (2013-2018)

Table BIOETERICA Basic Information List

Table BIOETERICA Immortelle Extract Sales (Kg), Revenue (Million USD), Price (USD/Kg) and Gross Margin (2013-2018)

Figure BIOETERICA Immortelle Extract Sales Growth Rate (2013-2018)

Figure BIOETERICA Immortelle Extract Sales Global Market Share (2013-2018)

Figure BIOETERICA Immortelle Extract Revenue Global Market Share (2013-2018)

Table Taosherb Basic Information List

Table Sinuo Basic Information List

Table Haoyuan Basic Information List

Table Bolin Basic Information List

Table Production Base and Market Concentration Rate of Raw Material

Figure Price Trend of Key Raw Materials

Table Key Suppliers of Raw Materials

Figure Manufacturing Cost Structure of Immortelle Extract

Figure Manufacturing Process Analysis of Immortelle Extract

Figure Immortelle Extract Industrial Chain Analysis

Table Raw Materials Sources of Immortelle Extract Major Players in 2017

Table Major Buyers of Immortelle Extract

Table Distributors/Traders List

Figure Global Immortelle Extract Sales Volume (Kg) and Growth Rate Forecast (2018-2025)

Figure Global Immortelle Extract Revenue (Million USD) and Growth Rate Forecast (2018-2025)

Figure Global Immortelle Extract Price (USD/Kg) and Trend Forecast (2018-2025)

Table Global Immortelle Extract Sales Volume (Kg) Forecast by Regions (2018-2025)



Figure Global Immortelle Extract Sales Volume Market Share Forecast by Regions (2018-2025)

Figure Global Immortelle Extract Sales Volume Market Share Forecast by Regions in 2025

Table Global Immortelle Extract Revenue (Million USD) Forecast by Regions (2018-2025)

Figure Global Immortelle Extract Revenue Market Share Forecast by Regions (2018-2025)

Figure Global Immortelle Extract Revenue Market Share Forecast by Regions in 2025 Figure United States Immortelle Extract Sales Volume (Kg) and Growth Rate Forecast (2018-2025)

Figure United States Immortelle Extract Revenue (Million USD) and Growth Rate Forecast (2018-2025)

Figure Europe Immortelle Extract Sales Volume (Kg) and Growth Rate Forecast (2018-2025)

Figure Europe Immortelle Extract Revenue and Growth Rate Forecast (2018-2025) Figure China Immortelle Extract Sales Volume (Kg) and Growth Rate Forecast (2018-2025)

Figure China Immortelle Extract Revenue (Million USD) and Growth Rate Forecast (2018-2025)

Figure Japan Immortelle Extract Sales Volume (Kg) and Growth Rate Forecast (2018-2025)

Figure Japan Immortelle Extract Revenue (Million USD) and Growth Rate Forecast (2018-2025)

Figure Southeast Asia Immortelle Extract Sales Volume (Kg) and Growth Rate Forecast (2018-2025)

Figure Southeast Asia Immortelle Extract Revenue (Million USD) and Growth Rate Forecast (2018-2025)

Figure India Immortelle Extract Sales Volume (Kg) and Growth Rate Forecast (2018-2025)

Figure India Immortelle Extract Revenue (Million USD) and Growth Rate Forecast (2018-2025)

Table Global Immortelle Extract Sales (Kg) Forecast by Type (2018-2025) Figure Global Immortelle Extract Sales Volume Market Share Forecast by Type (2018-2025)

Table Global Immortelle Extract Revenue (Million USD) Forecast by Type (2018-2025) Figure Global Immortelle Extract Revenue Market Share Forecast by Type (2018-2025) Table Global Immortelle Extract Price (USD/Kg) Forecast by Type (2018-2025) Table Global Immortelle Extract Sales (Kg) Forecast by Application (2018-2025)



Figure Global Immortelle Extract Sales Market Share Forecast by Application (2018-2025)

Table Research Programs/Design for This Report
Figure Bottom-up and Top-down Approaches for This Report
Figure Data Triangulation
Table Key Data Information from Secondary Sources
Table Key Data Information from Primary Sources



I would like to order

Product name: Global Immortelle Extract Sales Market Report 2018

Product link: https://marketpublishers.com/r/G68A10FB03AEN.html

Price: US\$ 4,000.00 (Single User License / Electronic Delivery)

If you want to order Corporate License or Hard Copy, please, contact our Customer

Service:

info@marketpublishers.com

Payment

First name:

To pay by Credit Card (Visa, MasterCard, American Express, PayPal), please, click button on product page https://marketpublishers.com/r/G68A10FB03AEN.html

To pay by Wire Transfer, please, fill in your contact details in the form below:

Last name:	
Email:	
Company:	
Address:	
City:	
Zip code:	
Country:	
Tel:	
Fax:	
Your message:	
	**All fields are required
	Custumer signature

Please, note that by ordering from marketpublishers.com you are agreeing to our Terms & Conditions at https://marketpublishers.com/docs/terms.html

To place an order via fax simply print this form, fill in the information below and fax the completed form to +44 20 7900 3970