

Global Hybrid Electric Vehicle (HEV) Market Research Report 2018

https://marketpublishers.com/r/GBA7C629C7CEN.html

Date: June 2018

Pages: 101

Price: US\$ 2,900.00 (Single User License)

ID: GBA7C629C7CEN

Abstracts

This report studies the global Hybrid Electric Vehicle (HEV) market status and forecast, categorizes the global Hybrid Electric Vehicle (HEV) market size (value & volume) by manufacturers, type, application, and region.

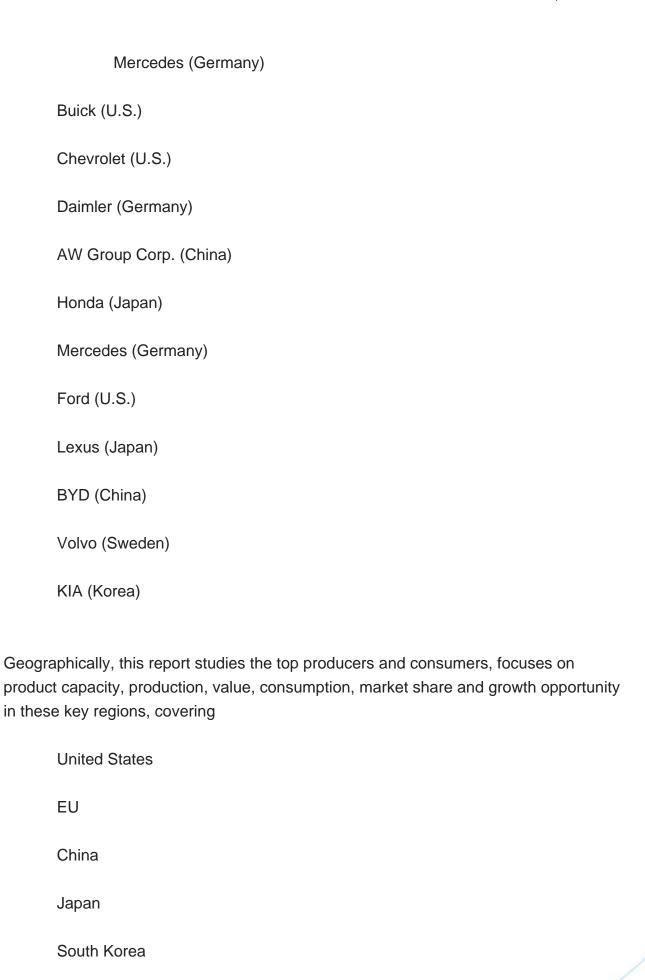
This report focuses on the top manufacturers in North America, Europe, China, Japan, South Korea, India and other regions (Southeast Asia, Central & South America, and Middle East & Africa)

The global Hybrid Electric Vehicle (HEV) market is valued at million US\$ in 2017 and will reach million US\$ by the end of 2025, growing at a CAGR of during 2018-2025.

The major manufacturers covered in this report

| Nissan (Japan) |
|----------------------|
| Peugeot (France) |
| Saturn (U.S.) |
| Toyota (Japan) |
| Volkswagen (Germany) |
| Audi (Germany) |
| BMW (Germany) |

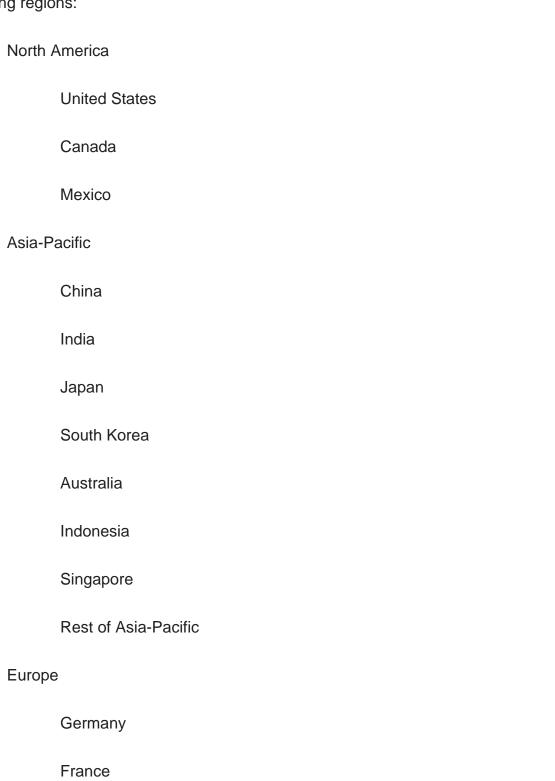






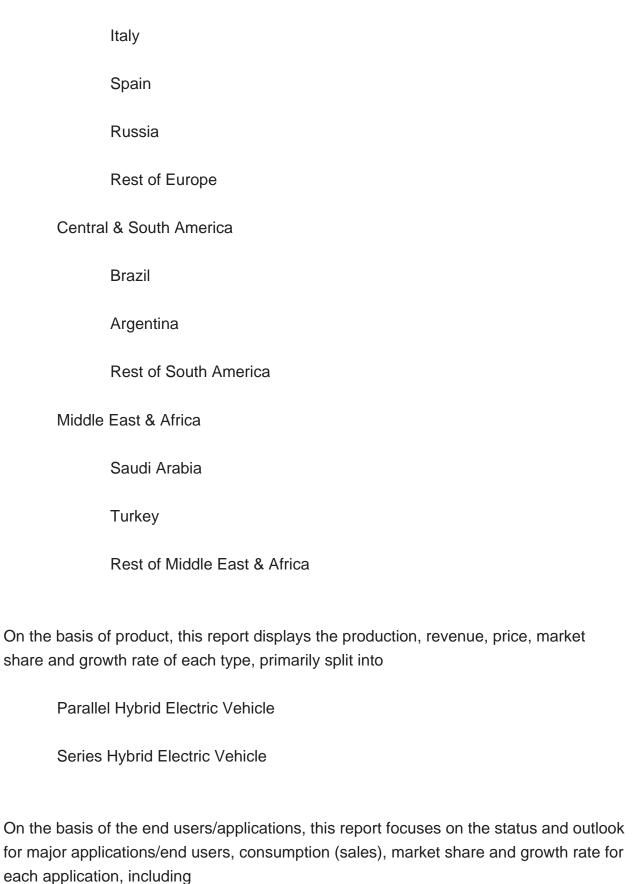
India

We can also provide the customized separate regional or country-level reports, for the following regions:



UK





Commercial



Passenger

The study objectives of this report are:

To analyze and study the global Hybrid Electric Vehicle (HEV) capacity, production, value, consumption, status (2013-2017) and forecast (2018-2025);

Focuses on the key Hybrid Electric Vehicle (HEV) manufacturers, to study the capacity, production, value, market share and development plans in future.

Focuses on the global key manufacturers, to define, describe and analyze the market competition landscape, SWOT analysis.

To define, describe and forecast the market by type, application and region.

To analyze the global and key regions market potential and advantage, opportunity and challenge, restraints and risks.

To identify significant trends and factors driving or inhibiting the market growth.

To analyze the opportunities in the market for stakeholders by identifying the high growth segments.

To strategically analyze each submarket with respect to individual growth trend and their contribution to the market

To analyze competitive developments such as expansions, agreements, new product launches, and acquisitions in the market

To strategically profile the key players and comprehensively analyze their growth strategies.

In this study, the years considered to estimate the market size of Hybrid Electric Vehicle (HEV) are as follows:

History Year: 2013-2017



Base Year: 2017

Estimated Year: 2018

Forecast Year 2018 to 2025

For the data information by region, company, type and application, 2017 is considered as the base year. Whenever data information was unavailable for the base year, the prior year has been considered.

Key Stakeholders

Hybrid Electric Vehicle (HEV) Manufacturers

Hybrid Electric Vehicle (HEV) Distributors/Traders/Wholesalers

Hybrid Electric Vehicle (HEV) Subcomponent Manufacturers

Industry Association

Downstream Vendors

Available Customizations

With the given market data, QYResearch offers customizations according to the company's specific needs. The following customization options are available for the report:

Regional and country-level analysis of the Hybrid Electric Vehicle (HEV) market, by enduse.

Detailed analysis and profiles of additional market players.



Contents

Global Hybrid Electric Vehicle (HEV) Market Research Report 2018

1 HYBRID ELECTRIC VEHICLE (HEV) MARKET OVERVIEW

- 1.1 Product Overview and Scope of Hybrid Electric Vehicle (HEV)
- 1.2 Hybrid Electric Vehicle (HEV) Segment by Type (Product Category)
- 1.2.1 Global Hybrid Electric Vehicle (HEV) Production and CAGR (%) Comparison by Type (Product Category)(2013-2025)
- 1.2.2 Global Hybrid Electric Vehicle (HEV) Production Market Share by Type (Product Category) in 2017
 - 1.2.3 Parallel Hybrid Electric Vehicle
 - 1.2.4 Series Hybrid Electric Vehicle
- 1.3 Global Hybrid Electric Vehicle (HEV) Segment by Application
- 1.3.1 Hybrid Electric Vehicle (HEV) Consumption (Sales) Comparison by Application (2013-2025)
 - 1.3.2 Commercial
 - 1.3.3 Passenger
- 1.4 Global Hybrid Electric Vehicle (HEV) Market by Region (2013-2025)
- 1.4.1 Global Hybrid Electric Vehicle (HEV) Market Size (Value) and CAGR (%) Comparison by Region (2013-2025)
 - 1.4.2 United States Status and Prospect (2013-2025)
 - 1.4.3 EU Status and Prospect (2013-2025)
 - 1.4.4 China Status and Prospect (2013-2025)
 - 1.4.5 Japan Status and Prospect (2013-2025)
 - 1.4.6 South Korea Status and Prospect (2013-2025)
 - 1.4.7 India Status and Prospect (2013-2025)
- 1.5 Global Market Size (Value) of Hybrid Electric Vehicle (HEV) (2013-2025)
 - 1.5.1 Global Hybrid Electric Vehicle (HEV) Revenue Status and Outlook (2013-2025)
- 1.5.2 Global Hybrid Electric Vehicle (HEV) Capacity, Production Status and Outlook (2013-2025)

2 GLOBAL HYBRID ELECTRIC VEHICLE (HEV) MARKET COMPETITION BY MANUFACTURERS

- 2.1 Global Hybrid Electric Vehicle (HEV) Capacity, Production and Share by Manufacturers (2013-2018)
 - 2.1.1 Global Hybrid Electric Vehicle (HEV) Capacity and Share by Manufacturers



(2013-2018)

- 2.1.2 Global Hybrid Electric Vehicle (HEV) Production and Share by Manufacturers (2013-2018)
- 2.2 Global Hybrid Electric Vehicle (HEV) Revenue and Share by Manufacturers (2013-2018)
- 2.3 Global Hybrid Electric Vehicle (HEV) Average Price by Manufacturers (2013-2018)
- 2.4 Manufacturers Hybrid Electric Vehicle (HEV) Manufacturing Base Distribution, Sales Area and Product Type
- 2.5 Hybrid Electric Vehicle (HEV) Market Competitive Situation and Trends
- 2.5.1 Hybrid Electric Vehicle (HEV) Market Concentration Rate
- 2.5.2 Hybrid Electric Vehicle (HEV) Market Share of Top 3 and Top 5 Manufacturers
- 2.5.3 Mergers & Acquisitions, Expansion

3 GLOBAL HYBRID ELECTRIC VEHICLE (HEV) CAPACITY, PRODUCTION, REVENUE (VALUE) BY REGION (2013-2018)

- 3.1 Global Hybrid Electric Vehicle (HEV) Capacity and Market Share by Region (2013-2018)
- 3.2 Global Hybrid Electric Vehicle (HEV) Production and Market Share by Region (2013-2018)
- 3.3 Global Hybrid Electric Vehicle (HEV) Revenue (Value) and Market Share by Region (2013-2018)
- 3.4 Global Hybrid Electric Vehicle (HEV) Capacity, Production, Revenue, Price and Gross Margin (2013-2018)
- 3.5 United States Hybrid Electric Vehicle (HEV) Capacity, Production, Revenue, Price and Gross Margin (2013-2018)
- 3.6 EU Hybrid Electric Vehicle (HEV) Capacity, Production, Revenue, Price and Gross Margin (2013-2018)
- 3.7 China Hybrid Electric Vehicle (HEV) Capacity, Production, Revenue, Price and Gross Margin (2013-2018)
- 3.8 Japan Hybrid Electric Vehicle (HEV) Capacity, Production, Revenue, Price and Gross Margin (2013-2018)
- 3.9 South Korea Hybrid Electric Vehicle (HEV) Capacity, Production, Revenue, Price and Gross Margin (2013-2018)
- 3.10 India Hybrid Electric Vehicle (HEV) Capacity, Production, Revenue, Price and Gross Margin (2013-2018)

4 GLOBAL HYBRID ELECTRIC VEHICLE (HEV) SUPPLY (PRODUCTION), CONSUMPTION, EXPORT, IMPORT BY REGION (2013-2018)



- 4.1 Global Hybrid Electric Vehicle (HEV) Consumption by Region (2013-2018)
- 4.2 United States Hybrid Electric Vehicle (HEV) Production, Consumption, Export, Import (2013-2018)
- 4.3 EU Hybrid Electric Vehicle (HEV) Production, Consumption, Export, Import (2013-2018)
- 4.4 China Hybrid Electric Vehicle (HEV) Production, Consumption, Export, Import (2013-2018)
- 4.5 Japan Hybrid Electric Vehicle (HEV) Production, Consumption, Export, Import (2013-2018)
- 4.6 South Korea Hybrid Electric Vehicle (HEV) Production, Consumption, Export, Import (2013-2018)
- 4.7 India Hybrid Electric Vehicle (HEV) Production, Consumption, Export, Import (2013-2018)

5 GLOBAL HYBRID ELECTRIC VEHICLE (HEV) PRODUCTION, REVENUE (VALUE), PRICE TREND BY TYPE

- 5.1 Global Hybrid Electric Vehicle (HEV) Production and Market Share by Type (2013-2018)
- 5.2 Global Hybrid Electric Vehicle (HEV) Revenue and Market Share by Type (2013-2018)
- 5.3 Global Hybrid Electric Vehicle (HEV) Price by Type (2013-2018)
- 5.4 Global Hybrid Electric Vehicle (HEV) Production Growth by Type (2013-2018)

6 GLOBAL HYBRID ELECTRIC VEHICLE (HEV) MARKET ANALYSIS BY APPLICATION

- 6.1 Global Hybrid Electric Vehicle (HEV) Consumption and Market Share by Application (2013-2018)
- 6.2 Global Hybrid Electric Vehicle (HEV) Consumption Growth Rate by Application (2013-2018)
- 6.3 Market Drivers and Opportunities
 - 6.3.1 Potential Applications
 - 6.3.2 Emerging Markets/Countries

7 GLOBAL HYBRID ELECTRIC VEHICLE (HEV) MANUFACTURERS PROFILES/ANALYSIS



- 7.1 Nissan (Japan)
- 7.1.1 Company Basic Information, Manufacturing Base, Sales Area and Its Competitors
 - 7.1.2 Hybrid Electric Vehicle (HEV) Product Category, Application and Specification
 - 7.1.2.1 Product A
 - 7.1.2.2 Product B
- 7.1.3 Nissan (Japan) Hybrid Electric Vehicle (HEV) Capacity, Production, Revenue, Price and Gross Margin (2013-2018)
 - 7.1.4 Main Business/Business Overview
- 7.2 Peugeot (France)
- 7.2.1 Company Basic Information, Manufacturing Base, Sales Area and Its Competitors
 - 7.2.2 Hybrid Electric Vehicle (HEV) Product Category, Application and Specification
 - 7.2.2.1 Product A
 - 7.2.2.2 Product B
- 7.2.3 Peugeot (France) Hybrid Electric Vehicle (HEV) Capacity, Production, Revenue, Price and Gross Margin (2013-2018)
 - 7.2.4 Main Business/Business Overview
- 7.3 Saturn (U.S.)
- 7.3.1 Company Basic Information, Manufacturing Base, Sales Area and Its Competitors
 - 7.3.2 Hybrid Electric Vehicle (HEV) Product Category, Application and Specification
 - 7.3.2.1 Product A
 - 7.3.2.2 Product B
- 7.3.3 Saturn (U.S.) Hybrid Electric Vehicle (HEV) Capacity, Production, Revenue, Price and Gross Margin (2013-2018)
 - 7.3.4 Main Business/Business Overview
- 7.4 Toyota (Japan)
- 7.4.1 Company Basic Information, Manufacturing Base, Sales Area and Its Competitors
 - 7.4.2 Hybrid Electric Vehicle (HEV) Product Category, Application and Specification
 - 7.4.2.1 Product A
 - 7.4.2.2 Product B
- 7.4.3 Toyota (Japan) Hybrid Electric Vehicle (HEV) Capacity, Production, Revenue, Price and Gross Margin (2013-2018)
 - 7.4.4 Main Business/Business Overview
- 7.5 Volkswagen (Germany)
- 7.5.1 Company Basic Information, Manufacturing Base, Sales Area and Its Competitors



- 7.5.2 Hybrid Electric Vehicle (HEV) Product Category, Application and Specification
 - 7.5.2.1 Product A
 - 7.5.2.2 Product B
- 7.5.3 Volkswagen (Germany) Hybrid Electric Vehicle (HEV) Capacity, Production, Revenue, Price and Gross Margin (2015-2018)
 - 7.5.4 Main Business/Business Overview
- 7.6 Audi (Germany)
- 7.6.1 Company Basic Information, Manufacturing Base, Sales Area and Its Competitors
 - 7.6.2 Hybrid Electric Vehicle (HEV) Product Category, Application and Specification
 - 7.6.2.1 Product A
 - 7.6.2.2 Product B
- 7.6.3 Audi (Germany) Hybrid Electric Vehicle (HEV) Capacity, Production, Revenue, Price and Gross Margin (2013-2018)
- 7.6.4 Main Business/Business Overview
- 7.7 BMW (Germany)
- 7.7.1 Company Basic Information, Manufacturing Base, Sales Area and Its Competitors
 - 7.7.2 Hybrid Electric Vehicle (HEV) Product Category, Application and Specification
 - 7.7.2.1 Product A
 - 7.7.2.2 Product B
- 7.7.3 BMW (Germany) Hybrid Electric Vehicle (HEV) Capacity, Production, Revenue, Price and Gross Margin (2013-2018)
 - 7.7.4 Main Business/Business Overview
- 7.8 Mercedes (Germany)
- 7.8.1 Company Basic Information, Manufacturing Base, Sales Area and Its Competitors
 - 7.8.2 Hybrid Electric Vehicle (HEV) Product Category, Application and Specification
 - 7.8.2.1 Product A
 - 7.8.2.2 Product B
- 7.8.3 Mercedes (Germany) Hybrid Electric Vehicle (HEV) Capacity, Production, Revenue, Price and Gross Margin (2013-2018)
- 7.8.4 Main Business/Business Overview
- 7.9 Buick (U.S.)
- 7.9.1 Company Basic Information, Manufacturing Base, Sales Area and Its Competitors
 - 7.9.2 Hybrid Electric Vehicle (HEV) Product Category, Application and Specification
 - 7.9.2.1 Product A
 - 7.9.2.2 Product B



- 7.9.3 Buick (U.S.) Hybrid Electric Vehicle (HEV) Capacity, Production, Revenue, Price and Gross Margin (2013-2018)
 - 7.9.4 Main Business/Business Overview
- 7.8 Chevrolet (U.S.)
- 7.10.1 Company Basic Information, Manufacturing Base, Sales Area and Its Competitors
 - 7.10.2 Hybrid Electric Vehicle (HEV) Product Category, Application and Specification
 - 7.10.2.1 Product A
 - 7.10.2.2 Product B
- 7.10.3 Chevrolet (U.S.) Hybrid Electric Vehicle (HEV) Capacity, Production, Revenue, Price and Gross Margin (2013-2018)
- 7.10.4 Main Business/Business Overview
- 7.11 Daimler (Germany)
- 7.12 AW Group Corp. (China)
- 7.13 Honda (Japan)
- 7.14 Mercedes (Germany)
- 7.15 Ford (U.S.)
- 7.16 Lexus (Japan)
- 7.17 BYD (China)
- 7.18 Volvo (Sweden)
- 7.19 KIA (Korea)

8 HYBRID ELECTRIC VEHICLE (HEV) MANUFACTURING COST ANALYSIS

- 8.1 Hybrid Electric Vehicle (HEV) Key Raw Materials Analysis
 - 8.1.1 Key Raw Materials
 - 8.1.2 Price Trend of Key Raw Materials
 - 8.1.3 Key Suppliers of Raw Materials
 - 8.1.4 Market Concentration Rate of Raw Materials
- 8.2 Proportion of Manufacturing Cost Structure
 - 8.2.1 Raw Materials
 - 8.2.2 Labor Cost
 - 8.2.3 Manufacturing Expenses
- 8.3 Manufacturing Process Analysis of Hybrid Electric Vehicle (HEV)

9 INDUSTRIAL CHAIN, SOURCING STRATEGY AND DOWNSTREAM BUYERS

- 9.1 Hybrid Electric Vehicle (HEV) Industrial Chain Analysis
- 9.2 Upstream Raw Materials Sourcing



- 9.3 Raw Materials Sources of Hybrid Electric Vehicle (HEV) Major Manufacturers in 2017
- 9.4 Downstream Buyers

10 MARKETING STRATEGY ANALYSIS, DISTRIBUTORS/TRADERS

- 10.1 Marketing Channel
 - 10.1.1 Direct Marketing
 - 10.1.2 Indirect Marketing
 - 10.1.3 Marketing Channel Development Trend
- 10.2 Market Positioning
 - 10.2.1 Pricing Strategy
- 10.2.2 Brand Strategy
- 10.2.3 Target Client
- 10.3 Distributors/Traders List

11 MARKET EFFECT FACTORS ANALYSIS

- 11.1 Technology Progress/Risk
 - 11.1.1 Substitutes Threat
- 11.1.2 Technology Progress in Related Industry
- 11.2 Consumer Needs/Customer Preference Change
- 11.3 Economic/Political Environmental Change

12 GLOBAL HYBRID ELECTRIC VEHICLE (HEV) MARKET FORECAST (2018-2025)

- 12.1 Global Hybrid Electric Vehicle (HEV) Capacity, Production, Revenue Forecast (2018-2025)
- 12.1.1 Global Hybrid Electric Vehicle (HEV) Capacity, Production and Growth Rate Forecast (2018-2025)
- 12.1.2 Global Hybrid Electric Vehicle (HEV) Revenue and Growth Rate Forecast (2018-2025)
 - 12.1.3 Global Hybrid Electric Vehicle (HEV) Price and Trend Forecast (2018-2025)
- 12.2 Global Hybrid Electric Vehicle (HEV) Production, Consumption, Import and Export Forecast by Region (2018-2025)
- 12.2.1 United States Hybrid Electric Vehicle (HEV) Production, Revenue,
- Consumption, Export and Import Forecast (2018-2025)
- 12.2.2 EU Hybrid Electric Vehicle (HEV) Production, Revenue, Consumption, Export and Import Forecast (2018-2025)



- 12.2.3 China Hybrid Electric Vehicle (HEV) Production, Revenue, Consumption, Export and Import Forecast (2018-2025)
- 12.2.4 Japan Hybrid Electric Vehicle (HEV) Production, Revenue, Consumption, Export and Import Forecast (2018-2025)
- 12.2.5 South Korea Hybrid Electric Vehicle (HEV) Production, Revenue, Consumption, Export and Import Forecast (2018-2025)
- 12.2.6 India Hybrid Electric Vehicle (HEV) Production, Revenue, Consumption, Export and Import Forecast (2018-2025)
- 12.3 Global Hybrid Electric Vehicle (HEV) Production, Revenue and Price Forecast by Type (2018-2025)
- 12.4 Global Hybrid Electric Vehicle (HEV) Consumption Forecast by Application (2018-2025)

13 RESEARCH FINDINGS AND CONCLUSION

14 APPENDIX

- 14.1 Methodology/Research Approach
 - 14.1.1 Research Programs/Design
 - 14.1.2 Market Size Estimation
 - 14.1.3 Market Breakdown and Data Triangulation
- 14.2 Data Source
 - 14.2.1 Secondary Sources
 - 14.2.2 Primary Sources
- 14.3 Disclaimer

The report requires updating with new data and is sent in 2-3 business days after order is placed.



List Of Tables

LIST OF TABLES AND FIGURES

Figure Picture of Hybrid Electric Vehicle (HEV)

Figure Global Hybrid Electric Vehicle (HEV) Production () and CAGR (%) Comparison by Types (Product Category) (2013-2025)

Figure Global Hybrid Electric Vehicle (HEV) Production Market Share by Types (Product Category) in 2017

Figure Product Picture of Parallel Hybrid Electric Vehicle

Table Major Manufacturers of Parallel Hybrid Electric Vehicle

Figure Product Picture of Series Hybrid Electric Vehicle

Table Major Manufacturers of Series Hybrid Electric Vehicle

Figure Global Hybrid Electric Vehicle (HEV) Consumption (K Units) by Applications (2013-2025)

Figure Global Hybrid Electric Vehicle (HEV) Consumption Market Share by Applications in 2017

Figure Commercial Examples

Table Key Downstream Customer in Commercial

Figure Passenger Examples

Table Key Downstream Customer in Passenger

Figure Global Hybrid Electric Vehicle (HEV) Market Size (Million USD), Comparison (K Units) and CAGR (%) by Regions (2013-2025)

Figure United States Hybrid Electric Vehicle (HEV) Revenue (Million USD) and Growth Rate (2013-2025)

Figure EU Hybrid Electric Vehicle (HEV) Revenue (Million USD) and Growth Rate (2013-2025)

Figure China Hybrid Electric Vehicle (HEV) Revenue (Million USD) and Growth Rate (2013-2025)

Figure Japan Hybrid Electric Vehicle (HEV) Revenue (Million USD) and Growth Rate (2013-2025)

Figure South Korea Hybrid Electric Vehicle (HEV) Revenue (Million USD) and Growth Rate (2013-2025)

Figure India Hybrid Electric Vehicle (HEV) Revenue (Million USD) and Growth Rate (2013-2025)

Figure Global Hybrid Electric Vehicle (HEV) Revenue (Million USD) Status and Outlook (2013-2025)

Figure Global Hybrid Electric Vehicle (HEV) Capacity, Production (K Units) Status and Outlook (2013-2025)



Figure Global Hybrid Electric Vehicle (HEV) Major Players Product Capacity (K Units) (2013-2018)

Table Global Hybrid Electric Vehicle (HEV) Capacity (K Units) of Key Manufacturers (2013-2018)

Table Global Hybrid Electric Vehicle (HEV) Capacity Market Share of Key Manufacturers (2013-2018)

Figure Global Hybrid Electric Vehicle (HEV) Capacity (K Units) of Key Manufacturers in 2017

Figure Global Hybrid Electric Vehicle (HEV) Capacity (K Units) of Key Manufacturers in 2018

Figure Global Hybrid Electric Vehicle (HEV) Major Players Product Production (K Units) (2013-2018)

Table Global Hybrid Electric Vehicle (HEV) Production (K Units) of Key Manufacturers (2013-2018)

Table Global Hybrid Electric Vehicle (HEV) Production Share by Manufacturers (2013-2018)

Figure 2017 Hybrid Electric Vehicle (HEV) Production Share by Manufacturers Figure 2017 Hybrid Electric Vehicle (HEV) Production Share by Manufacturers Figure Global Hybrid Electric Vehicle (HEV) Major Players Product Revenue (Million USD) (2013-2018)

Table Global Hybrid Electric Vehicle (HEV) Revenue (Million USD) by Manufacturers (2013-2018)

Table Global Hybrid Electric Vehicle (HEV) Revenue Share by Manufacturers (2013-2018)

Table 2017 Global Hybrid Electric Vehicle (HEV) Revenue Share by Manufacturers Table 2018 Global Hybrid Electric Vehicle (HEV) Revenue Share by Manufacturers Table Global Market Hybrid Electric Vehicle (HEV) Average Price (USD/Unit) of Key Manufacturers (2013-2018)

Figure Global Market Hybrid Electric Vehicle (HEV) Average Price (USD/Unit) of Key Manufacturers in 2017

Table Manufacturers Hybrid Electric Vehicle (HEV) Manufacturing Base Distribution and Sales Area

Table Manufacturers Hybrid Electric Vehicle (HEV) Product Category
Figure Hybrid Electric Vehicle (HEV) Market Share of Top 3 Manufacturers
Figure Hybrid Electric Vehicle (HEV) Market Share of Top 5 Manufacturers
Table Global Hybrid Electric Vehicle (HEV) Capacity (K Units) by Region (2013-2018)
Figure Global Hybrid Electric Vehicle (HEV) Capacity Market Share by Region (2013-2018)

Figure Global Hybrid Electric Vehicle (HEV) Capacity Market Share by Region



(2013-2018)

Figure 2017 Global Hybrid Electric Vehicle (HEV) Capacity Market Share by Region Table Global Hybrid Electric Vehicle (HEV) Production by Region (2013-2018) Figure Global Hybrid Electric Vehicle (HEV) Production (K Units) by Region (2013-2018)

Figure Global Hybrid Electric Vehicle (HEV) Production Market Share by Region (2013-2018)

Figure 2017 Global Hybrid Electric Vehicle (HEV) Production Market Share by Region Table Global Hybrid Electric Vehicle (HEV) Revenue (Million USD) by Region (2013-2018)

Table Global Hybrid Electric Vehicle (HEV) Revenue Market Share by Region (2013-2018)

Figure Global Hybrid Electric Vehicle (HEV) Revenue Market Share by Region (2013-2018)

Table 2017 Global Hybrid Electric Vehicle (HEV) Revenue Market Share by Region Figure Global Hybrid Electric Vehicle (HEV) Capacity, Production (K Units) and Growth Rate (2013-2018)

Table Global Hybrid Electric Vehicle (HEV) Capacity, Production (K Units), Revenue (Million USD), Price (USD/Unit) and Gross Margin (2013-2018)

Table United States Hybrid Electric Vehicle (HEV) Capacity, Production (K Units),

Revenue (Million USD), Price (USD/Unit) and Gross Margin (2013-2018)

Table EU Hybrid Electric Vehicle (HEV) Capacity, Production (K Units), Revenue (Million USD), Price (USD/Unit) and Gross Margin (2013-2018)

Table China Hybrid Electric Vehicle (HEV) Capacity, Production (K Units), Revenue (Million USD), Price (USD/Unit) and Gross Margin (2013-2018)

Table Japan Hybrid Electric Vehicle (HEV) Capacity, Production (K Units), Revenue (Million USD), Price (USD/Unit) and Gross Margin (2013-2018)

Table South Korea Hybrid Electric Vehicle (HEV) Capacity, Production (K Units),

Revenue (Million USD), Price (USD/Unit) and Gross Margin (2013-2018)

Table India Hybrid Electric Vehicle (HEV) Capacity, Production (K Units), Revenue (Million USD), Price (USD/Unit) and Gross Margin (2013-2018)

Table Global Hybrid Electric Vehicle (HEV) Consumption (K Units) Market by Region (2013-2018)

Table Global Hybrid Electric Vehicle (HEV) Consumption Market Share by Region (2013-2018)

Figure Global Hybrid Electric Vehicle (HEV) Consumption Market Share by Region (2013-2018)

Figure 2017 Global Hybrid Electric Vehicle (HEV) Consumption (K Units) Market Share by Region



Table United States Hybrid Electric Vehicle (HEV) Production, Consumption, Import & Export (K Units) (2013-2018)

Table EU Hybrid Electric Vehicle (HEV) Production, Consumption, Import & Export (K Units) (2013-2018)

Table China Hybrid Electric Vehicle (HEV) Production, Consumption, Import & Export (K Units) (2013-2018)

Table Japan Hybrid Electric Vehicle (HEV) Production, Consumption, Import & Export (K Units) (2013-2018)

Table South Korea Hybrid Electric Vehicle (HEV) Production, Consumption, Import & Export (K Units) (2013-2018)

Table India Hybrid Electric Vehicle (HEV) Production, Consumption, Import & Export (K Units) (2013-2018)

Table Global Hybrid Electric Vehicle (HEV) Production (K Units) by Type (2013-2018)

Table Global Hybrid Electric Vehicle (HEV) Production Share by Type (2013-2018)

Figure Production Market Share of Hybrid Electric Vehicle (HEV) by Type (2013-2018)

Figure 2017 Production Market Share of Hybrid Electric Vehicle (HEV) by Type

Table Global Hybrid Electric Vehicle (HEV) Revenue (Million USD) by Type (2013-2018)

Table Global Hybrid Electric Vehicle (HEV) Revenue Share by Type (2013-2018)

Figure Production Revenue Share of Hybrid Electric Vehicle (HEV) by Type (2013-2018)

Figure 2017 Revenue Market Share of Hybrid Electric Vehicle (HEV) by Type Table Global Hybrid Electric Vehicle (HEV) Price (USD/Unit) by Type (2013-2018) Figure Global Hybrid Electric Vehicle (HEV) Production Growth by Type (2013-2018) Table Global Hybrid Electric Vehicle (HEV) Consumption (K Units) by Application (2013-2018)

Table Global Hybrid Electric Vehicle (HEV) Consumption Market Share by Application (2013-2018)

Figure Global Hybrid Electric Vehicle (HEV) Consumption Market Share by Applications (2013-2018)

Figure Global Hybrid Electric Vehicle (HEV) Consumption Market Share by Application in 2017

Table Global Hybrid Electric Vehicle (HEV) Consumption Growth Rate by Application (2013-2018)

Figure Global Hybrid Electric Vehicle (HEV) Consumption Growth Rate by Application (2013-2018)

Table Nissan (Japan) Basic Information, Manufacturing Base, Sales Area and Its Competitors

Table Nissan (Japan) Hybrid Electric Vehicle (HEV) Capacity, Production (K Units), Revenue (Million USD), Price (USD/Unit) and Gross Margin (2013-2018)



Figure Nissan (Japan) Hybrid Electric Vehicle (HEV) Production Growth Rate (2013-2018)

Figure Nissan (Japan) Hybrid Electric Vehicle (HEV) Production Market Share (2013-2018)

Figure Nissan (Japan) Hybrid Electric Vehicle (HEV) Revenue Market Share (2013-2018)

Table Peugeot (France) Basic Information, Manufacturing Base, Sales Area and Its Competitors

Table Peugeot (France) Hybrid Electric Vehicle (HEV) Capacity, Production (K Units), Revenue (Million USD), Price (USD/Unit) and Gross Margin (2013-2018)

Figure Peugeot (France) Hybrid Electric Vehicle (HEV) Production Growth Rate (2013-2018)

Figure Peugeot (France) Hybrid Electric Vehicle (HEV) Production Market Share (2013-2018)

Figure Peugeot (France) Hybrid Electric Vehicle (HEV) Revenue Market Share (2013-2018)

Table Saturn (U.S.) Basic Information, Manufacturing Base, Sales Area and Its Competitors

Table Saturn (U.S.) Hybrid Electric Vehicle (HEV) Capacity, Production (K Units), Revenue (Million USD), Price (USD/Unit) and Gross Margin (2013-2018)

Figure Saturn (U.S.) Hybrid Electric Vehicle (HEV) Production Growth Rate (2013-2018)

Figure Saturn (U.S.) Hybrid Electric Vehicle (HEV) Production Market Share (2013-2018)

Figure Saturn (U.S.) Hybrid Electric Vehicle (HEV) Revenue Market Share (2013-2018) Table Toyota (Japan) Basic Information, Manufacturing Base, Sales Area and Its Competitors

Table Toyota (Japan) Hybrid Electric Vehicle (HEV) Capacity, Production (K Units), Revenue (Million USD), Price (USD/Unit) and Gross Margin (2013-2018)

Figure Toyota (Japan) Hybrid Electric Vehicle (HEV) Production Growth Rate (2013-2018)

Figure Toyota (Japan) Hybrid Electric Vehicle (HEV) Production Market Share (2013-2018)

Figure Toyota (Japan) Hybrid Electric Vehicle (HEV) Revenue Market Share (2013-2018)

Table Volkswagen (Germany) Basic Information, Manufacturing Base, Sales Area and Its Competitors

Table Volkswagen (Germany) Hybrid Electric Vehicle (HEV) Capacity, Production (K Units), Revenue (Million USD), Price (USD/Unit) and Gross Margin (2013-2018) Figure Volkswagen (Germany) Hybrid Electric Vehicle (HEV) Production Growth Rate



(2013-2018)

Figure Volkswagen (Germany) Hybrid Electric Vehicle (HEV) Production Market Share (2013-2018)

Figure Volkswagen (Germany) Hybrid Electric Vehicle (HEV) Revenue Market Share (2013-2018)

Table Audi (Germany) Basic Information, Manufacturing Base, Sales Area and Its Competitors

Table Audi (Germany) Hybrid Electric Vehicle (HEV) Capacity, Production (K Units), Revenue (Million USD), Price (USD/Unit) and Gross Margin (2013-2018)

Figure Audi (Germany) Hybrid Electric Vehicle (HEV) Production Growth Rate (2013-2018)

Figure Audi (Germany) Hybrid Electric Vehicle (HEV) Production Market Share (2013-2018)

Figure Audi (Germany) Hybrid Electric Vehicle (HEV) Revenue Market Share (2013-2018)

Table BMW (Germany) Basic Information, Manufacturing Base, Sales Area and Its Competitors

Table BMW (Germany) Hybrid Electric Vehicle (HEV) Capacity, Production (K Units), Revenue (Million USD), Price (USD/Unit) and Gross Margin (2013-2018) Figure BMW (Germany) Hybrid Electric Vehicle (HEV) Production Growth Rate

(2013-2018)

Figure BMW (Germany) Hybrid Electric Vehicle (HEV) Production Market Share (2013-2018)

Figure BMW (Germany) Hybrid Electric Vehicle (HEV) Revenue Market Share (2013-2018)

Table Mercedes (Germany) Basic Information, Manufacturing Base, Sales Area and Its Competitors

Table Mercedes (Germany) Hybrid Electric Vehicle (HEV) Capacity, Production (K Units), Revenue (Million USD), Price (USD/Unit) and Gross Margin (2013-2018) Figure Mercedes (Germany) Hybrid Electric Vehicle (HEV) Production Growth Rate (2013-2018)

Figure Mercedes (Germany) Hybrid Electric Vehicle (HEV) Production Market Share (2013-2018)

Figure Mercedes (Germany) Hybrid Electric Vehicle (HEV) Revenue Market Share (2013-2018)

Table Buick (U.S.) Basic Information, Manufacturing Base, Sales Area and Its Competitors

Table Buick (U.S.) Hybrid Electric Vehicle (HEV) Capacity, Production (K Units), Revenue (Million USD), Price (USD/Unit) and Gross Margin (2013-2018)



Figure Buick (U.S.) Hybrid Electric Vehicle (HEV) Production Growth Rate (2013-2018)

Figure Buick (U.S.) Hybrid Electric Vehicle (HEV) Production Market Share (2013-2018)

Figure Buick (U.S.) Hybrid Electric Vehicle (HEV) Revenue Market Share (2013-2018)

Table Chevrolet (U.S.) Basic Information, Manufacturing Base, Sales Area and Its Competitors

Table Chevrolet (U.S.) Hybrid Electric Vehicle (HEV) Capacity, Production (K Units),

Revenue (Million USD), Price (USD/Unit) and Gross Margin (2013-2018)

Figure Chevrolet (U.S.) Hybrid Electric Vehicle (HEV) Production Growth Rate (2013-2018)

Figure Chevrolet (U.S.) Hybrid Electric Vehicle (HEV) Production Market Share (2013-2018)

Figure Chevrolet (U.S.) Hybrid Electric Vehicle (HEV) Revenue Market Share (2013-2018)

Table Production Base and Market Concentration Rate of Raw Material

Figure Price Trend of Key Raw Materials

Table Key Suppliers of Raw Materials

Figure Manufacturing Cost Structure of Hybrid Electric Vehicle (HEV)

Figure Manufacturing Process Analysis of Hybrid Electric Vehicle (HEV)

Figure Hybrid Electric Vehicle (HEV) Industrial Chain Analysis

Table Raw Materials Sources of Hybrid Electric Vehicle (HEV) Major Manufacturers in 2017

Table Major Buyers of Hybrid Electric Vehicle (HEV)

Table Distributors/Traders List

Figure Global Hybrid Electric Vehicle (HEV) Capacity, Production (K Units) and Growth Rate Forecast (2018-2025)

Figure Global Hybrid Electric Vehicle (HEV) Revenue (Million USD) and Growth Rate Forecast (2018-2025)

Figure Global Hybrid Electric Vehicle (HEV) Price (Million USD) and Trend Forecast (2018-2025)

Table Global Hybrid Electric Vehicle (HEV) Production (K Units) Forecast by Region (2018-2025)

Figure Global Hybrid Electric Vehicle (HEV) Production Market Share Forecast by Region (2018-2025)

Table Global Hybrid Electric Vehicle (HEV) Consumption (K Units) Forecast by Region (2018-2025)

Figure Global Hybrid Electric Vehicle (HEV) Consumption Market Share Forecast by Region (2018-2025)

Figure United States Hybrid Electric Vehicle (HEV) Production (K Units) and Growth Rate Forecast (2018-2025)



Figure United States Hybrid Electric Vehicle (HEV) Revenue (Million USD) and Growth Rate Forecast (2018-2025)

Table United States Hybrid Electric Vehicle (HEV) Production, Consumption, Export and Import (K Units) Forecast (2018-2025)

Figure EU Hybrid Electric Vehicle (HEV) Production (K Units) and Growth Rate Forecast (2018-2025)

Figure EU Hybrid Electric Vehicle (HEV) Revenue (Million USD) and Growth Rate Forecast (2018-2025)

Table EU Hybrid Electric Vehicle (HEV) Production, Consumption, Export and Import (K Units) Forecast (2018-2025)

Figure China Hybrid Electric Vehicle (HEV) Production (K Units) and Growth Rate Forecast (2018-2025)

Figure China Hybrid Electric Vehicle (HEV) Revenue (Million USD) and Growth Rate Forecast (2018-2025)

Table China Hybrid Electric Vehicle (HEV) Production, Consumption, Export and Import (K Units) Forecast (2018-2025)

Figure Japan Hybrid Electric Vehicle (HEV) Production (K Units) and Growth Rate Forecast (2018-2025)

Figure Japan Hybrid Electric Vehicle (HEV) Revenue (Million USD) and Growth Rate Forecast (2018-2025)

Table Japan Hybrid Electric Vehicle (HEV) Production, Consumption, Export and Import (K Units) Forecast (2018-2025)

Figure South Korea Hybrid Electric Vehicle (HEV) Production (K Units) and Growth Rate Forecast (2018-2025)

Figure South Korea Hybrid Electric Vehicle (HEV) Revenue (Million USD) and Growth Rate Forecast (2018-2025)

Table South Korea Hybrid Electric Vehicle (HEV) Production, Consumption, Export and Import (K Units) Forecast (2018-2025)

Figure India Hybrid Electric Vehicle (HEV) Production (K Units) and Growth Rate Forecast (2018-2025)

Figure India Hybrid Electric Vehicle (HEV) Revenue (Million USD) and Growth Rate Forecast (2018-2025)

Table India Hybrid Electric Vehicle (HEV) Production, Consumption, Export and Import (K Units) Forecast (2018-2025)

Table Global Hybrid Electric Vehicle (HEV) Production (K Units) Forecast by Type (2018-2025)

Figure Global Hybrid Electric Vehicle (HEV) Production (K Units) Forecast by Type (2018-2025)

Table Global Hybrid Electric Vehicle (HEV) Revenue (Million USD) Forecast by Type



(2018-2025)

Figure Global Hybrid Electric Vehicle (HEV) Revenue Market Share Forecast by Type (2018-2025)

Table Global Hybrid Electric Vehicle (HEV) Price Forecast by Type (2018-2025)

Table Global Hybrid Electric Vehicle (HEV) Consumption (K Units) Forecast by Application (2018-2025)

Figure Global Hybrid Electric Vehicle (HEV) Consumption (K Units) Forecast by Application (2018-2025)

Table Research Programs/Design for This Report

Figure Bottom-up and Top-down Approaches for This Report

Figure Data Triangulation

Table Key Data Information from Secondary Sources

Table Key Data Information from Primary Source



I would like to order

Product name: Global Hybrid Electric Vehicle (HEV) Market Research Report 2018

Product link: https://marketpublishers.com/r/GBA7C629C7CEN.html

Price: US\$ 2,900.00 (Single User License / Electronic Delivery)

If you want to order Corporate License or Hard Copy, please, contact our Customer

Service:

info@marketpublishers.com

Payment

To pay by Credit Card (Visa, MasterCard, American Express, PayPal), please, click button on product page https://marketpublishers.com/r/GBA7C629C7CEN.html

To pay by Wire Transfer, please, fill in your contact details in the form below:

| First name: | |
|---------------|---------------------------|
| Last name: | |
| Email: | |
| Company: | |
| Address: | |
| City: | |
| Zip code: | |
| Country: | |
| Tel: | |
| Fax: | |
| Your message: | |
| | |
| | |
| | |
| | **All fields are required |
| | Custumer signature |
| | |
| | |

Please, note that by ordering from marketpublishers.com you are agreeing to our Terms & Conditions at https://marketpublishers.com/docs/terms.html

To place an order via fax simply print this form, fill in the information below and fax the completed form to +44 20 7900 3970