

Global Hospital Linen Market Research Report 2018

https://marketpublishers.com/r/G895457162CEN.html

Date: June 2018

Pages: 104

Price: US\$ 2,900.00 (Single User License)

ID: G895457162CEN

Abstracts

This report studies the global Hospital Linen market status and forecast, categorizes the global Hospital Linen market size (value & volume) by manufacturers, type, application, and region.

This report focuses on the top manufacturers in North America, Europe, Japan, China and other regions (India, Southeast Asia, Central & South America, and Middle East & Africa).

The global Hospital Linen market is valued at million US\$ in 2017 and will reach million US\$ by the end of 2025, growing at a CAGR of during 2018-2025.

The major manufacturers covered in this report

Angelica

Image FIRST Healthcare Laundry Specialists

Healthcare Services Group

Crothall Healthcare

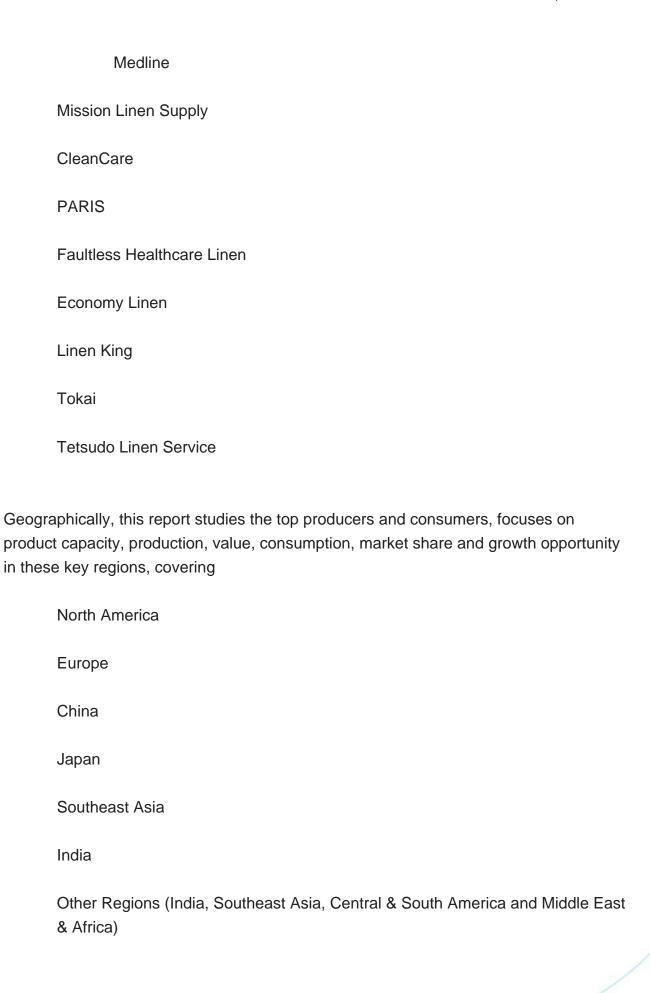
Synergy Health

Hospital Central Services Corporation (HCSC)

Elizabethtown Laundry Company


Unitex Textile Rental Services





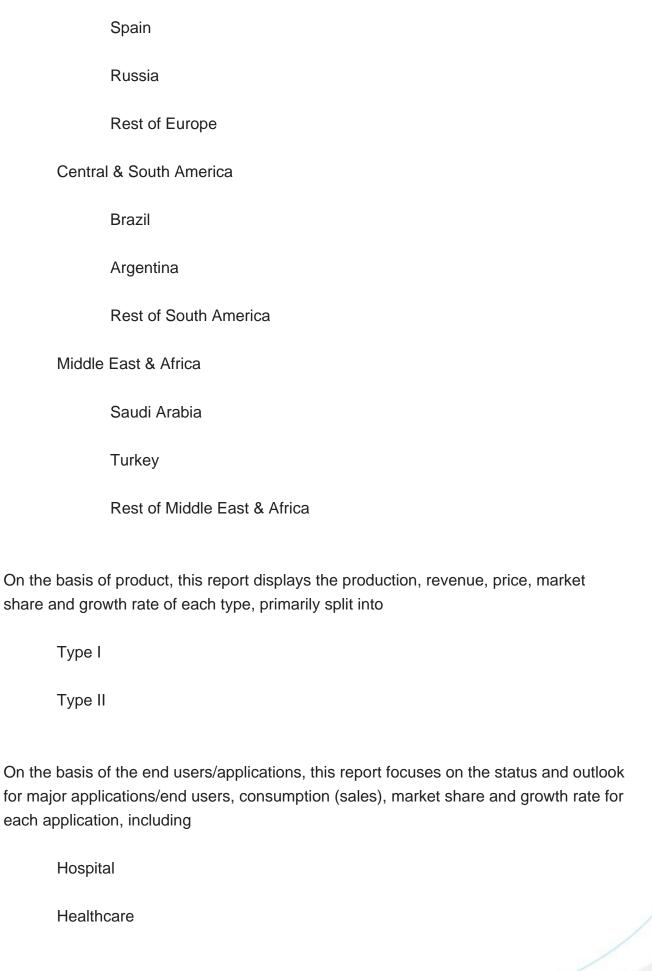


We can also provide the customized separate regional or country-level reports, for the following regions:



Italy







Clinic

The study objectives of this report are:

To analyze and study the global Hospital Linen capacity, production, value, consumption, status (2013-2017) and forecast (2018-2025);

Focuses on the key Hospital Linen manufacturers, to study the capacity, production, value, market share and development plans in future.

Focuses on the global key manufacturers, to define, describe and analyze the market competition landscape, SWOT analysis.

To define, describe and forecast the market by type, application and region.

To analyze the global and key regions market potential and advantage, opportunity and challenge, restraints and risks.

To identify significant trends and factors driving or inhibiting the market growth.

To analyze the opportunities in the market for stakeholders by identifying the high growth segments.

To strategically analyze each submarket with respect to individual growth trend and their contribution to the market

To analyze competitive developments such as expansions, agreements, new product launches, and acquisitions in the market

To strategically profile the key players and comprehensively analyze their growth strategies.

In this study, the years considered to estimate the market size of Hospital Linen are as follows:

History Year: 2013-2017



Base Year: 2017

Estimated Year: 2018

Forecast Year 2018 to 2025

For the data information by region, company, type and application, 2017 is considered as the base year. Whenever data information was unavailable for the base year, the prior year has been considered.

Key Stakeholders

Hospital Linen Manufacturers

Hospital Linen Distributors/Traders/Wholesalers

Hospital Linen Subcomponent Manufacturers

Industry Association

Downstream Vendors

Available Customizations

With the given market data, QYResearch offers customizations according to the company's specific needs. The following customization options are available for the report:

Regional and country-level analysis of the Hospital Linen market, by end-use.

Detailed analysis and profiles of additional market players.



Contents

Global Hospital Linen Market Research Report 2018

1 HOSPITAL LINEN MARKET OVERVIEW

- 1.1 Product Overview and Scope of Hospital Linen
- 1.2 Hospital Linen Segment by Type (Product Category)
- 1.2.1 Global Hospital Linen Production and CAGR (%) Comparison by Type (Product Category)(2013-2025)
- 1.2.2 Global Hospital Linen Production Market Share by Type (Product Category) in 2017
 - 1.2.3 Type I
 - 1.2.4 Type II
- 1.3 Global Hospital Linen Segment by Application
- 1.3.1 Hospital Linen Consumption (Sales) Comparison by Application (2013-2025)
- 1.3.2 Hospital
- 1.3.3 Healthcare
- 1.3.4 Clinic
- 1.4 Global Hospital Linen Market by Region (2013-2025)
- 1.4.1 Global Hospital Linen Market Size (Value) and CAGR (%) Comparison by Region (2013-2025)
 - 1.4.2 Status and Prospect (2013-2025)
 - 1.4.3 25 Status and Prospect (2013-2025)
 - 1.4.4 North America Status and Prospect (2013-2025)
 - 1.4.5 Europe Status and Prospect (2013-2025)
 - 1.4.6 China Status and Prospect (2013-2025)
 - 1.4.7 Japan Status and Prospect (2013-2025)
- 1.5 Global Market Size (Value) of Hospital Linen (2013-2025)
 - 1.5.1 Global Hospital Linen Revenue Status and Outlook (2013-2025)
 - 1.5.2 Global Hospital Linen Capacity, Production Status and Outlook (2013-2025)

2 GLOBAL HOSPITAL LINEN MARKET COMPETITION BY MANUFACTURERS

- 2.1 Global Hospital Linen Capacity, Production and Share by Manufacturers (2013-2018)
 - 2.1.1 Global Hospital Linen Capacity and Share by Manufacturers (2013-2018)
 - 2.1.2 Global Hospital Linen Production and Share by Manufacturers (2013-2018)
- 2.2 Global Hospital Linen Revenue and Share by Manufacturers (2013-2018)



- 2.3 Global Hospital Linen Average Price by Manufacturers (2013-2018)
- 2.4 Manufacturers Hospital Linen Manufacturing Base Distribution, Sales Area and Product Type
- 2.5 Hospital Linen Market Competitive Situation and Trends
 - 2.5.1 Hospital Linen Market Concentration Rate
 - 2.5.2 Hospital Linen Market Share of Top 3 and Top 5 Manufacturers
 - 2.5.3 Mergers & Acquisitions, Expansion

3 GLOBAL HOSPITAL LINEN CAPACITY, PRODUCTION, REVENUE (VALUE) BY REGION (2013-2018)

- 3.1 Global Hospital Linen Capacity and Market Share by Region (2013-2018)
- 3.2 Global Hospital Linen Production and Market Share by Region (2013-2018)
- 3.3 Global Hospital Linen Revenue (Value) and Market Share by Region (2013-2018)
- 3.4 Global Hospital Linen Capacity, Production, Revenue, Price and Gross Margin (2013-2018)
- 3.5 North America Hospital Linen Capacity, Production, Revenue, Price and Gross Margin (2013-2018)
- 3.6 Europe Hospital Linen Capacity, Production, Revenue, Price and Gross Margin (2013-2018)
- 3.7 China Hospital Linen Capacity, Production, Revenue, Price and Gross Margin (2013-2018)
- 3.8 Japan Hospital Linen Capacity, Production, Revenue, Price and Gross Margin (2013-2018)
- 3.9 Southeast Asia Hospital Linen Capacity, Production, Revenue, Price and Gross Margin (2013-2018)
- 3.10 India Hospital Linen Capacity, Production, Revenue, Price and Gross Margin (2013-2018)

4 GLOBAL HOSPITAL LINEN SUPPLY (PRODUCTION), CONSUMPTION, EXPORT, IMPORT BY REGION (2013-2018)

- 4.1 Global Hospital Linen Consumption by Region (2013-2018)
- 4.2 North America Hospital Linen Production, Consumption, Export, Import (2013-2018)
- 4.3 Europe Hospital Linen Production, Consumption, Export, Import (2013-2018)
- 4.4 China Hospital Linen Production, Consumption, Export, Import (2013-2018)
- 4.5 Japan Hospital Linen Production, Consumption, Export, Import (2013-2018)
- 4.6 Southeast Asia Hospital Linen Production, Consumption, Export, Import (2013-2018)



- 4.7 India Hospital Linen Production, Consumption, Export, Import (2013-2018)
- 4.6 Southeast Asia Hospital Linen Production, Consumption, Export, Import (2013-2018)
- 4.7 India Hospital Linen Production, Consumption, Export, Import (2013-2018)
- 4.8 South America Hospital Linen Production, Consumption, Export, Import (2013-2018)
- 4.9 Middle East and Africa Hospital Linen Production, Consumption, Export, Import (2013-2018)

5 GLOBAL HOSPITAL LINEN PRODUCTION, REVENUE (VALUE), PRICE TREND BY TYPE

- 5.1 Global Hospital Linen Production and Market Share by Type (2013-2018)
- 5.2 Global Hospital Linen Revenue and Market Share by Type (2013-2018)
- 5.3 Global Hospital Linen Price by Type (2013-2018)
- 5.4 Global Hospital Linen Production Growth by Type (2013-2018)

6 GLOBAL HOSPITAL LINEN MARKET ANALYSIS BY APPLICATION

- 6.1 Global Hospital Linen Consumption and Market Share by Application (2013-2018)
- 6.2 Global Hospital Linen Consumption Growth Rate by Application (2013-2018)
- 6.3 Market Drivers and Opportunities
 - 6.3.1 Potential Applications
 - 6.3.2 Emerging Markets/Countries

7 GLOBAL HOSPITAL LINEN MANUFACTURERS PROFILES/ANALYSIS

- 7.1 Angelica
- 7.1.1 Company Basic Information, Manufacturing Base, Sales Area and Its Competitors
 - 7.1.2 Hospital Linen Product Category, Application and Specification
 - 7.1.2.1 Product A
 - 7.1.2.2 Product B
- 7.1.3 Angelica Hospital Linen Capacity, Production, Revenue, Price and Gross Margin (2013-2018)
- 7.1.4 Main Business/Business Overview
- 7.2 Image FIRST Healthcare Laundry Specialists
- 7.2.1 Company Basic Information, Manufacturing Base, Sales Area and Its Competitors
 - 7.2.2 Hospital Linen Product Category, Application and Specification



- 7.2.2.1 Product A
- 7.2.2.2 Product B
- 7.2.3 Image FIRST Healthcare Laundry Specialists Hospital Linen Capacity,
- Production, Revenue, Price and Gross Margin (2013-2018)
 - 7.2.4 Main Business/Business Overview
- 7.3 Healthcare Services Group
- 7.3.1 Company Basic Information, Manufacturing Base, Sales Area and Its Competitors
 - 7.3.2 Hospital Linen Product Category, Application and Specification
 - 7.3.2.1 Product A
 - 7.3.2.2 Product B
- 7.3.3 Healthcare Services Group Hospital Linen Capacity, Production, Revenue, Price and Gross Margin (2013-2018)
 - 7.3.4 Main Business/Business Overview
- 7.4 Crothall Healthcare
- 7.4.1 Company Basic Information, Manufacturing Base, Sales Area and Its Competitors
 - 7.4.2 Hospital Linen Product Category, Application and Specification
 - 7.4.2.1 Product A
 - 7.4.2.2 Product B
- 7.4.3 Crothall Healthcare Hospital Linen Capacity, Production, Revenue, Price and Gross Margin (2013-2018)
 - 7.4.4 Main Business/Business Overview
- 7.5 Synergy Health
- 7.5.1 Company Basic Information, Manufacturing Base, Sales Area and Its Competitors
 - 7.5.2 Hospital Linen Product Category, Application and Specification
 - 7.5.2.1 Product A
 - 7.5.2.2 Product B
- 7.5.3 Synergy Health Hospital Linen Capacity, Production, Revenue, Price and Gross Margin (2015-2018)
 - 7.5.4 Main Business/Business Overview
- 7.6 Hospital Central Services Corporation (HCSC)
- 7.6.1 Company Basic Information, Manufacturing Base, Sales Area and Its Competitors
 - 7.6.2 Hospital Linen Product Category, Application and Specification
 - 7.6.2.1 Product A
 - 7.6.2.2 Product B
 - 7.6.3 Hospital Central Services Corporation (HCSC) Hospital Linen Capacity,



Production, Revenue, Price and Gross Margin (2013-2018)

7.6.4 Main Business/Business Overview

7.7 Elizabethtown Laundry Company

7.7.1 Company Basic Information, Manufacturing Base, Sales Area and Its Competitors

7.7.2 Hospital Linen Product Category, Application and Specification

7.7.2.1 Product A

7.7.2.2 Product B

7.7.3 Elizabethtown Laundry Company Hospital Linen Capacity, Production, Revenue, Price and Gross Margin (2013-2018)

7.7.4 Main Business/Business Overview

7.8 Unitex Textile Rental Services

7.8.1 Company Basic Information, Manufacturing Base, Sales Area and Its Competitors

7.8.2 Hospital Linen Product Category, Application and Specification

7.8.2.1 Product A

7.8.2.2 Product B

7.8.3 Unitex Textile Rental Services Hospital Linen Capacity, Production, Revenue, Price and Gross Margin (2013-2018)

7.8.4 Main Business/Business Overview

7.9 Medline

7.9.1 Company Basic Information, Manufacturing Base, Sales Area and Its Competitors

7.9.2 Hospital Linen Product Category, Application and Specification

7.9.2.1 Product A

7.9.2.2 Product B

7.9.3 Medline Hospital Linen Capacity, Production, Revenue, Price and Gross Margin (2013-2020)

7.9.4 Main Business/Business Overview

7.10 Mission Linen Supply

7.10.1 Company Basic Information, Manufacturing Base, Sales Area and Its Competitors

7.10.2 Hospital Linen Product Category, Application and Specification

7.10.2.1 Product A

7.10.2.2 Product B

7.10.3 Mission Linen Supply Hospital Linen Capacity, Production, Revenue, Price and Gross Margin (2013-2020)

7.10.4 Main Business/Business Overview

7.11 CleanCare



- **7.12 PARIS**
- 7.13 Faultless Healthcare Linen
- 7.14 Economy Linen
- 7.15 Linen King
- 7.16 Tokai
- 7.17 Tetsudo Linen Service

8 HOSPITAL LINEN MANUFACTURING COST ANALYSIS

- 8.1 Hospital Linen Key Raw Materials Analysis
 - 8.1.1 Key Raw Materials
 - 8.1.2 Price Trend of Key Raw Materials
 - 8.1.3 Key Suppliers of Raw Materials
 - 8.1.4 Market Concentration Rate of Raw Materials
- 8.2 Proportion of Manufacturing Cost Structure
 - 8.2.1 Raw Materials
 - 8.2.2 Labor Cost
 - 8.2.3 Manufacturing Expenses
- 8.3 Manufacturing Process Analysis of Hospital Linen

9 INDUSTRIAL CHAIN, SOURCING STRATEGY AND DOWNSTREAM BUYERS

- 9.1 Hospital Linen Industrial Chain Analysis
- 9.2 Upstream Raw Materials Sourcing
- 9.3 Raw Materials Sources of Hospital Linen Major Manufacturers in 2017
- 9.4 Downstream Buyers

10 MARKETING STRATEGY ANALYSIS, DISTRIBUTORS/TRADERS

- 10.1 Marketing Channel
 - 10.1.1 Direct Marketing
 - 10.1.2 Indirect Marketing
- 10.1.3 Marketing Channel Development Trend
- 10.2 Market Positioning
- 10.2.1 Pricing Strategy
- 10.2.2 Brand Strategy
- 10.2.3 Target Client
- 10.3 Distributors/Traders List



11 MARKET EFFECT FACTORS ANALYSIS

- 11.1 Technology Progress/Risk
 - 11.1.1 Substitutes Threat
 - 11.1.2 Technology Progress in Related Industry
- 11.2 Consumer Needs/Customer Preference Change
- 11.3 Economic/Political Environmental Change

12 GLOBAL HOSPITAL LINEN MARKET FORECAST (2018-2025)

- 12.1 Global Hospital Linen Capacity, Production, Revenue Forecast (2018-2025)
- 12.1.1 Global Hospital Linen Capacity, Production and Growth Rate Forecast (2018-2025)
 - 12.1.2 Global Hospital Linen Revenue and Growth Rate Forecast (2018-2025)
 - 12.1.3 Global Hospital Linen Price and Trend Forecast (2018-2025)
- 12.2 Global Hospital Linen Production, Consumption, Import and Export Forecast by Region (2018-2025)
- 12.2.1 North America Hospital Linen Production, Revenue, Consumption, Export and Import Forecast (2018-2025)
- 12.2.2 Europe Hospital Linen Production, Revenue, Consumption, Export and Import Forecast (2018-2025)
- 12.2.3 China Hospital Linen Production, Revenue, Consumption, Export and Import Forecast (2018-2025)
- 12.2.4 Japan Hospital Linen Production, Revenue, Consumption, Export and Import Forecast (2018-2025)
- 12.2.5 Southeast Asia Hospital Linen Production, Revenue, Consumption, Export and Import Forecast (2018-2025)
- 12.2.6 India Hospital Linen Production, Revenue, Consumption, Export and Import Forecast (2018-2025)
- 12.3 Global Hospital Linen Production, Revenue and Price Forecast by Type (2018-2025)
 - 12.3.1 North America Hospital Linen Consumption Forecast (2018-2025)
 - 12.3.2 Europe Hospital Linen Consumption Forecast (2018-2025)
 - 12.3.3 China Hospital Linen Consumption Forecast (2018-2025)
 - 12.3.4 Japan Hospital Linen Consumption Forecast (2018-2025)
 - 12.3.5 Southeast Asia Hospital Linen Consumption Forecast (2018-2025)
 - 12.3.6 India Hospital Linen Consumption Forecast (2018-2025)
 - 12.3.7 South America Hospital Linen Consumption Forecast (2018-2025)
 - 12.3.8 Middle East Hospital Linen Consumption Forecast (2018-2025)



- 12.4 Global Hospital Linen Production, Revenue and Price Forecast by Type (2018-2025)
- 12.5 Global Hospital Linen Consumption Forecast by Application (2018-2025)

13 RESEARCH FINDINGS AND CONCLUSION

14 APPENDIX

- 14.1 Methodology/Research Approach
 - 14.1.1 Research Programs/Design
 - 14.1.2 Market Size Estimation
 - 14.1.3 Market Breakdown and Data Triangulation
- 14.2 Data Source
 - 14.2.1 Secondary Sources
 - 14.2.2 Primary Sources
- 14.3 Disclaimer

The report requires updating with new data and is sent in 2-3 business days after order is placed.



List Of Tables

LIST OF TABLES AND FIGURES

Figure Picture of Hospital Linen

Figure Global Hospital Linen Production (K MT) and CAGR (%) Comparison by Types (Product Category) (2013-2025)

Figure Global Hospital Linen Production Market Share by Types (Product Category) in 2017

Figure Product Picture of Type I

Table Major Manufacturers of Type I

Figure Product Picture of Type II

Table Major Manufacturers of Type II

Figure Global Hospital Linen Consumption (K MT) by Applications (2013-2025)

Figure Global Hospital Linen Consumption Market Share by Applications in 2017

Figure Hospital Examples

Table Key Downstream Customer in Hospital

Figure Healthcare Examples

Table Key Downstream Customer in Healthcare

Figure Clinic Examples

Table Key Downstream Customer in Clinic

Figure Global Hospital Linen Market Size (Million USD), Comparison (K MT) and CAGR (%) by Regions (2013-2025)

Figure North America Hospital Linen Revenue (Million USD) and Growth Rate (2013-2025)

Figure Europe Hospital Linen Revenue (Million USD) and Growth Rate (2013-2025)

Figure China Hospital Linen Revenue (Million USD) and Growth Rate (2013-2025)

Figure Japan Hospital Linen Revenue (Million USD) and Growth Rate (2013-2025)

Figure Southeast Asia Hospital Linen Revenue (Million USD) and Growth Rate (2013-2025)

Figure India Hospital Linen Revenue (Million USD) and Growth Rate (2013-2025)

Figure Global Hospital Linen Revenue (Million USD) Status and Outlook (2013-2025)

Figure Global Hospital Linen Capacity, Production (K MT) Status and Outlook (2013-2025)

Figure Global Hospital Linen Major Players Product Capacity (K MT) (2013-2018)

Table Global Hospital Linen Capacity (K MT) of Key Manufacturers (2013-2018)

Table Global Hospital Linen Capacity Market Share of Key Manufacturers (2013-2018)

Figure Global Hospital Linen Capacity (K MT) of Key Manufacturers in 2017

Figure Global Hospital Linen Capacity (K MT) of Key Manufacturers in 2018



Figure Global Hospital Linen Major Players Product Production (K MT) (2013-2018)

Table Global Hospital Linen Production (K MT) of Key Manufacturers (2013-2018)

Table Global Hospital Linen Production Share by Manufacturers (2013-2018)

Figure 2017 Hospital Linen Production Share by Manufacturers

Figure 2017 Hospital Linen Production Share by Manufacturers

Figure Global Hospital Linen Major Players Product Revenue (Million USD) (2013-2018)

Table Global Hospital Linen Revenue (Million USD) by Manufacturers (2013-2018)

Table Global Hospital Linen Revenue Share by Manufacturers (2013-2018)

Table 2017 Global Hospital Linen Revenue Share by Manufacturers

Table 2018 Global Hospital Linen Revenue Share by Manufacturers

Table Global Market Hospital Linen Average Price (USD/MT) of Key Manufacturers (2013-2018)

Figure Global Market Hospital Linen Average Price (USD/MT) of Key Manufacturers in 2017

Table Manufacturers Hospital Linen Manufacturing Base Distribution and Sales Area

Table Manufacturers Hospital Linen Product Category

Figure Hospital Linen Market Share of Top 3 Manufacturers

Figure Hospital Linen Market Share of Top 5 Manufacturers

Table Global Hospital Linen Capacity (K MT) by Region (2013-2018)

Figure Global Hospital Linen Capacity Market Share by Region (2013-2018)

Figure Global Hospital Linen Capacity Market Share by Region (2013-2018)

Figure 2017 Global Hospital Linen Capacity Market Share by Region

Table Global Hospital Linen Production by Region (2013-2018)

Figure Global Hospital Linen Production (K MT) by Region (2013-2018)

Figure Global Hospital Linen Production Market Share by Region (2013-2018)

Figure 2017 Global Hospital Linen Production Market Share by Region

Table Global Hospital Linen Revenue (Million USD) by Region (2013-2018)

Table Global Hospital Linen Revenue Market Share by Region (2013-2018)

Figure Global Hospital Linen Revenue Market Share by Region (2013-2018)

Table 2017 Global Hospital Linen Revenue Market Share by Region

Figure Global Hospital Linen Capacity, Production (K MT) and Growth Rate (2013-2018)

Table Global Hospital Linen Capacity, Production (K MT), Revenue (Million USD), Price (USD/MT) and Gross Margin (2013-2018)

Table North America Hospital Linen Capacity, Production (K MT), Revenue (Million USD), Price (USD/MT) and Gross Margin (2013-2018)

Table Europe Hospital Linen Capacity, Production (K MT), Revenue (Million USD),

Price (USD/MT) and Gross Margin (2013-2018)

Table China Hospital Linen Capacity, Production (K MT), Revenue (Million USD), Price



(USD/MT) and Gross Margin (2013-2018)

Table Japan Hospital Linen Capacity, Production (K MT), Revenue (Million USD), Price (USD/MT) and Gross Margin (2013-2018)

Table Southeast Asia Hospital Linen Capacity, Production (K MT), Revenue (Million USD), Price (USD/MT) and Gross Margin (2013-2018)

Table India Hospital Linen Capacity, Production (K MT), Revenue (Million USD), Price (USD/MT) and Gross Margin (2013-2018)

Table Global Hospital Linen Consumption (K MT) Market by Region (2013-2018)

Table Global Hospital Linen Consumption Market Share by Region (2013-2018)

Figure Global Hospital Linen Consumption Market Share by Region (2013-2018)

Figure 2017 Global Hospital Linen Consumption (K MT) Market Share by Region

Table North America Hospital Linen Production, Consumption, Import & Export (K MT) (2013-2018)

Table Europe Hospital Linen Production, Consumption, Import & Export (K MT) (2013-2018)

Table China Hospital Linen Production, Consumption, Import & Export (K MT) (2013-2018)

Table Japan Hospital Linen Production, Consumption, Import & Export (K MT) (2013-2018)

Table Southeast Asia Hospital Linen Production, Consumption, Import & Export (K MT) (2013-2018)

Table India Hospital Linen Production, Consumption, Import & Export (K MT) (2013-2018)

Table Global Hospital Linen Production (K MT) by Type (2013-2018)

Table Global Hospital Linen Production Share by Type (2013-2018)

Figure Production Market Share of Hospital Linen by Type (2013-2018)

Figure 2017 Production Market Share of Hospital Linen by Type

Table Global Hospital Linen Revenue (Million USD) by Type (2013-2018)

Table Global Hospital Linen Revenue Share by Type (2013-2018)

Figure Production Revenue Share of Hospital Linen by Type (2013-2018)

Figure 2017 Revenue Market Share of Hospital Linen by Type

Table Global Hospital Linen Price (USD/MT) by Type (2013-2018)

Figure Global Hospital Linen Production Growth by Type (2013-2018)

Table Global Hospital Linen Consumption (K MT) by Application (2013-2018)

Table Global Hospital Linen Consumption Market Share by Application (2013-2018)

Figure Global Hospital Linen Consumption Market Share by Applications (2013-2018)

Figure Global Hospital Linen Consumption Market Share by Application in 2017

Table Global Hospital Linen Consumption Growth Rate by Application (2013-2018)

Figure Global Hospital Linen Consumption Growth Rate by Application (2013-2018)



Table Angelica Basic Information, Manufacturing Base, Sales Area and Its Competitors Table Angelica Hospital Linen Capacity, Production (K MT), Revenue (Million USD), Price (Angelica) and Gross Margin (2013-2018)

Figure Angelica Hospital Linen Production Growth Rate (2013-2018)

Figure Angelica Hospital Linen Production Market Share (2013-2018)

Figure Angelica Hospital Linen Revenue Market Share (2013-2018)

Table Image FIRST Healthcare Laundry Specialists Basic Information, Manufacturing Base, Sales Area and Its Competitors

Table Image FIRST Healthcare Laundry Specialists Hospital Linen Capacity, Production (K MT), Revenue (Million USD), Price (USD/MT) and Gross Margin (2013-2018)

Figure Image FIRST Healthcare Laundry Specialists Hospital Linen Production Growth Rate (2013-2018)

Figure Image FIRST Healthcare Laundry Specialists Hospital Linen Production Market Share (2013-2018)

Figure Image FIRST Healthcare Laundry Specialists Hospital Linen Revenue Market Share (2013-2018)

Table Healthcare Services Group Basic Information, Manufacturing Base, Sales Area and Its Competitors

Table Healthcare Services Group Hospital Linen Capacity, Production (K MT), Revenue (Million USD), Price (USD/MT) and Gross Margin (2013-2018)

Figure Healthcare Services Group Hospital Linen Production Growth Rate (2013-2018)

Figure Healthcare Services Group Hospital Linen Production Market Share (2013-2018)

Figure Healthcare Services Group Hospital Linen Revenue Market Share (2013-2018)

Table Crothall Healthcare Basic Information, Manufacturing Base, Sales Area and Its Competitors

Table Crothall Healthcare Hospital Linen Capacity, Production (K MT), Revenue (Million USD), Price (USD/MT) and Gross Margin (2013-2018)

Figure Crothall Healthcare Hospital Linen Production Growth Rate (2013-2018)

Figure Crothall Healthcare Hospital Linen Production Market Share (2013-2018)

Figure Crothall Healthcare Hospital Linen Revenue Market Share (2013-2018)

Table Synergy Health Basic Information, Manufacturing Base, Sales Area and Its Competitors

Table Synergy Health Hospital Linen Capacity, Production (K MT), Revenue (Million USD), Price (USD/MT) and Gross Margin (2013-2018)

Figure Synergy Health Hospital Linen Production Growth Rate (2013-2018)

Figure Synergy Health Hospital Linen Production Market Share (2013-2018)

Figure Synergy Health Hospital Linen Revenue Market Share (2013-2018)

Table Hospital Central Services Corporation (HCSC) Basic Information, Manufacturing Base, Sales Area and Its Competitors



Table Hospital Central Services Corporation (HCSC) Hospital Linen Capacity, Production (K MT), Revenue (Million USD), Price (USD/MT) and Gross Margin (2013-2018)

Figure Hospital Central Services Corporation (HCSC) Hospital Linen Production Growth Rate (2013-2018)

Figure Hospital Central Services Corporation (HCSC) Hospital Linen Production Market Share (2013-2018)

Figure Hospital Central Services Corporation (HCSC) Hospital Linen Revenue Market Share (2013-2018)

Table Elizabethtown Laundry Company Basic Information, Manufacturing Base, Sales Area and Its Competitors

Table Elizabethtown Laundry Company Hospital Linen Capacity, Production (K MT), Revenue (Million USD), Price (USD/MT) and Gross Margin (2013-2018)

Figure Elizabethtown Laundry Company Hospital Linen Production Growth Rate (2013-2018)

Figure Elizabethtown Laundry Company Hospital Linen Production Market Share (2013-2018)

Figure Elizabethtown Laundry Company Hospital Linen Revenue Market Share (2013-2018)

Table Unitex Textile Rental Services Basic Information, Manufacturing Base, Sales Area and Its Competitors

Table Unitex Textile Rental Services Hospital Linen Capacity, Production (K MT), Revenue (Million USD), Price (USD/MT) and Gross Margin (2013-2018)

Figure Unitex Textile Rental Services Hospital Linen Production Growth Rate (2013-2018)

Figure Unitex Textile Rental Services Hospital Linen Production Market Share (2013-2018)

Figure Unitex Textile Rental Services Hospital Linen Revenue Market Share (2013-2018)

Table Medline Basic Information, Manufacturing Base, Sales Area and Its Competitors Table Medline Hospital Linen Capacity, Production (K MT), Revenue (Million USD), Price (USD/MT) and Gross Margin (2013-2018)

Figure Medline Hospital Linen Production Growth Rate (2013-2018)

Figure Medline Hospital Linen Production Market Share (2013-2018)

Figure Medline Hospital Linen Revenue Market Share (2013-2018)

Table Mission Linen Supply Basic Information, Manufacturing Base, Sales Area and Its Competitors

Table Mission Linen Supply Hospital Linen Capacity, Production (K MT), Revenue (Million USD), Price (USD/MT) and Gross Margin (2013-2018)



Figure Mission Linen Supply Hospital Linen Production Growth Rate (2013-2018)

Figure Mission Linen Supply Hospital Linen Production Market Share (2013-2018)

Figure Mission Linen Supply Hospital Linen Revenue Market Share (2013-2018)

Table Production Base and Market Concentration Rate of Raw Material

Figure Price Trend of Key Raw Materials

Table Key Suppliers of Raw Materials

Figure Manufacturing Cost Structure of Hospital Linen

Figure Manufacturing Process Analysis of Hospital Linen

Figure Hospital Linen Industrial Chain Analysis

Table Raw Materials Sources of Hospital Linen Major Manufacturers in 2017

Table Major Buyers of Hospital Linen

Table Distributors/Traders List

Figure Global Hospital Linen Capacity, Production (K MT) and Growth Rate Forecast (2018-2025)

Figure Global Hospital Linen Revenue (Million USD) and Growth Rate Forecast (2018-2025)

Figure Global Hospital Linen Price (Million USD) and Trend Forecast (2018-2025)

Table Global Hospital Linen Production (K MT) Forecast by Region (2018-2025)

Figure Global Hospital Linen Production Market Share Forecast by Region (2018-2025)

Table Global Hospital Linen Consumption (K MT) Forecast by Region (2018-2025)

Figure Global Hospital Linen Consumption Market Share Forecast by Region (2018-2025)

Figure North America Hospital Linen Production (K MT) and Growth Rate Forecast (2018-2025)

Figure North America Hospital Linen Revenue (Million USD) and Growth Rate Forecast (2018-2025)

Table North America Hospital Linen Production, Consumption, Export and Import (K MT) Forecast (2018-2025)

Figure Europe Hospital Linen Production (K MT) and Growth Rate Forecast (2018-2025)

Figure Europe Hospital Linen Revenue (Million USD) and Growth Rate Forecast (2018-2025)

Table Europe Hospital Linen Production, Consumption, Export and Import (K MT) Forecast (2018-2025)

Figure China Hospital Linen Production (K MT) and Growth Rate Forecast (2018-2025) Figure China Hospital Linen Revenue (Million USD) and Growth Rate Forecast (2018-2025)

Table China Hospital Linen Production, Consumption, Export and Import (K MT) Forecast (2018-2025)



Figure Japan Hospital Linen Production (K MT) and Growth Rate Forecast (2018-2025) Figure Japan Hospital Linen Revenue (Million USD) and Growth Rate Forecast (2018-2025)

Table Japan Hospital Linen Production, Consumption, Export and Import (K MT) Forecast (2018-2025)

Table Global Hospital Linen Production (K MT) Forecast by Type (2018-2025)

Figure Global Hospital Linen Production (K MT) Forecast by Type (2018-2025)

Table Global Hospital Linen Revenue (Million USD) Forecast by Type (2018-2025)

Figure Global Hospital Linen Revenue Market Share Forecast by Type (2018-2025)

Table Global Hospital Linen Price Forecast by Type (2018-2025)

Table Global Hospital Linen Consumption (K MT) Forecast by Application (2018-2025)

Figure Global Hospital Linen Consumption (K MT) Forecast by Application (2018-2025)

Table Research Programs/Design for This Report

Figure Bottom-up and Top-down Approaches for This Report

Figure Data Triangulation

Table Key Data Information from Secondary Sources

Table Key Data Information from Primary Source



I would like to order

Product name: Global Hospital Linen Market Research Report 2018

Product link: https://marketpublishers.com/r/G895457162CEN.html

Price: US\$ 2,900.00 (Single User License / Electronic Delivery)

If you want to order Corporate License or Hard Copy, please, contact our Customer

Service:

info@marketpublishers.com

Payment

To pay by Credit Card (Visa, MasterCard, American Express, PayPal), please, click button on product page https://marketpublishers.com/r/G895457162CEN.html

To pay by Wire Transfer, please, fill in your contact details in the form below:

riist name.	
Last name:	
Email:	
Company:	
Address:	
City:	
Zip code:	
Country:	
Tel:	
Fax:	
Your message:	
	**All fields are required
	Custumer signature

Please, note that by ordering from marketpublishers.com you are agreeing to our Terms & Conditions at https://marketpublishers.com/docs/terms.html

To place an order via fax simply print this form, fill in the information below and fax the completed form to +44 20 7900 3970