

Global High Barrier Packaging Films Market Research Report 2018

https://marketpublishers.com/r/GA0C8BF4691EN.html

Date: June 2018

Pages: 103

Price: US\$ 2,900.00 (Single User License)

ID: GA0C8BF4691EN

Abstracts

This report studies the global High Barrier Packaging Films market status and forecast, categorizes the global High Barrier Packaging Films market size (value & volume) by manufacturers, type, application, and region.

This report focuses on the top manufacturers in North America, Europe, Japan, China and other regions (India, Southeast Asia, Central & South America, and Middle East & Africa).

The global High Barrier Packaging Films market is valued at million US\$ in 2017 and will reach million US\$ by the end of 2025, growing at a CAGR of during 2018-2025.

The major manufacturers covered in this report

Toppan Printing Co. Ltd

Dai Nippon Printing

Amcor


Ultimet Films Limited

DuPont Teijin Films

Toray Advanced Film

Mitsubishi Plastics

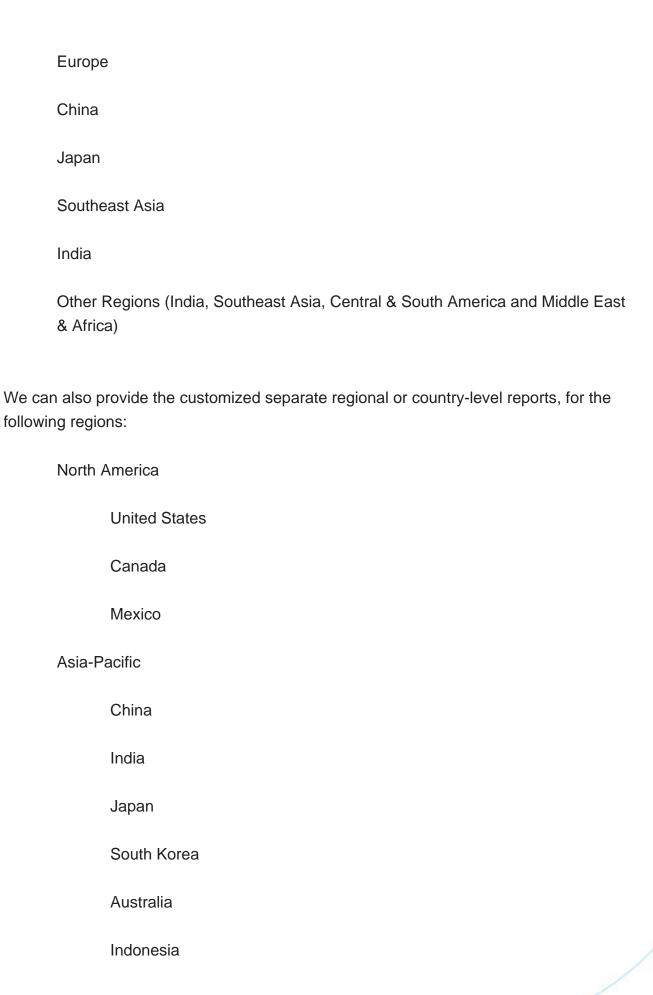




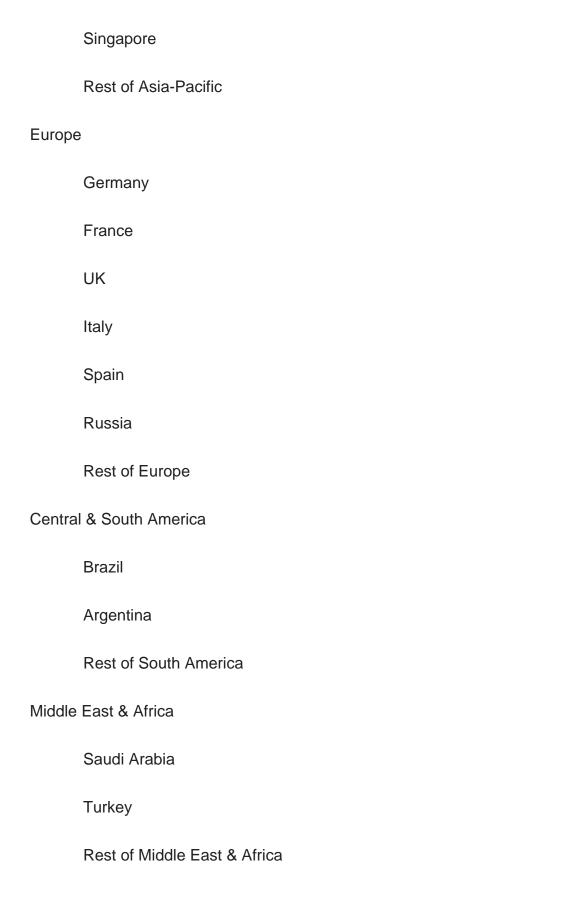
Geographically, this report studies the top producers and consumers, focuses on product capacity, production, value, consumption, market share and growth opportunity in these key regions, covering

North America



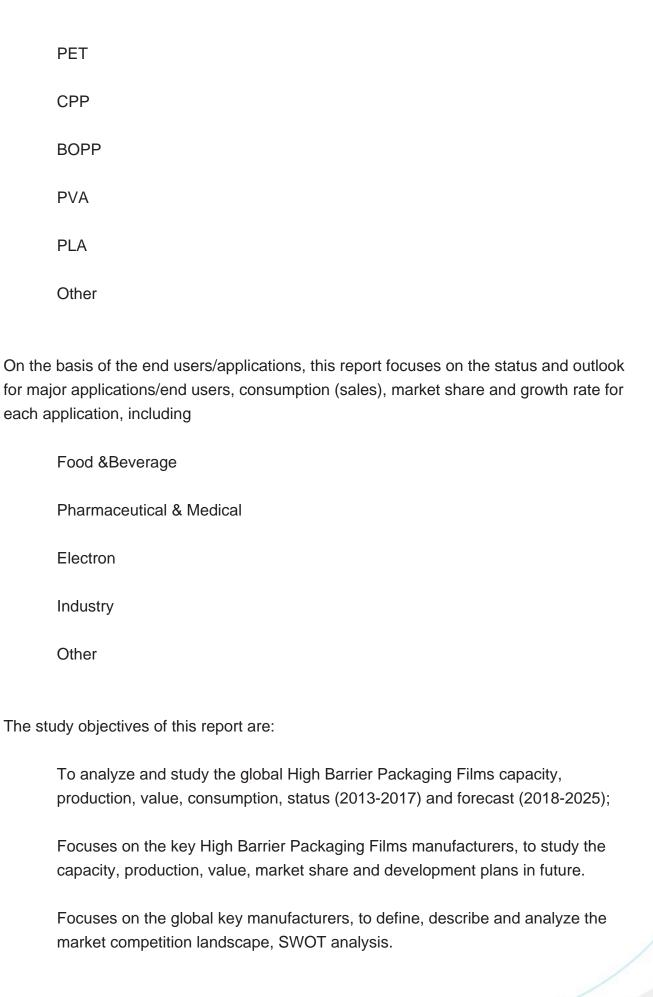






On the basis of product, this report displays the production, revenue, price, market share and growth rate of each type, primarily split into





+44 20 8123 2220 info@marketpublishers.com



To define, describe and forecast the market by type, application and region.

To analyze the global and key regions market potential and advantage, opportunity and challenge, restraints and risks.

To identify significant trends and factors driving or inhibiting the market growth.

To analyze the opportunities in the market for stakeholders by identifying the high growth segments.

To strategically analyze each submarket with respect to individual growth trend and their contribution to the market

To analyze competitive developments such as expansions, agreements, new product launches, and acquisitions in the market

To strategically profile the key players and comprehensively analyze their growth strategies.

In this study, the years considered to estimate the market size of High Barrier Packaging Films are as follows:

History Year: 2013-2017

Base Year: 2017

Estimated Year: 2018

Forecast Year 2018 to 2025

For the data information by region, company, type and application, 2017 is considered as the base year. Whenever data information was unavailable for the base year, the prior year has been considered.

Key Stakeholders

High Barrier Packaging Films Manufacturers



High Barrier Packaging Films Distributors/Traders/Wholesalers
High Barrier Packaging Films Subcomponent Manufacturers
Industry Association
Downstream Vendors
Available Customizations

With the given market data, QYResearch offers customizations according to the company's specific needs. The following customization options are available for the report:

Regional and country-level analysis of the High Barrier Packaging Films market, by end-use.

Detailed analysis and profiles of additional market players.



Contents

Global High Barrier Packaging Films Market Research Report 2018

1 HIGH BARRIER PACKAGING FILMS MARKET OVERVIEW

- 1.1 Product Overview and Scope of High Barrier Packaging Films
- 1.2 High Barrier Packaging Films Segment by Type (Product Category)
- 1.2.1 Global High Barrier Packaging Films Production and CAGR (%) Comparison by Type (Product Category)(2013-2025)
- 1.2.2 Global High Barrier Packaging Films Production Market Share by Type (Product Category) in 2017
 - 1.2.3 PET
 - 1.2.4 CPP
 - 1.2.5 BOPP
 - 1.2.6 PVA
 - 1.2.7 PLA
 - 1.2.8 Other
- 1.3 Global High Barrier Packaging Films Segment by Application
- 1.3.1 High Barrier Packaging Films Consumption (Sales) Comparison by Application (2013-2025)
 - 1.3.2 Food &Beverage
 - 1.3.3 Pharmaceutical & Medical
 - 1.3.4 Electron
 - 1.3.5 Industry
 - 1.3.6 Other
- 1.4 Global High Barrier Packaging Films Market by Region (2013-2025)
- 1.4.1 Global High Barrier Packaging Films Market Size (Value) and CAGR (%)

Comparison by Region (2013-2025)

- 1.4.2 Status and Prospect (2013-2025)
- 1.4.3 27 Status and Prospect (2013-2025)
- 1.4.4 North America Status and Prospect (2013-2025)
- 1.4.5 Europe Status and Prospect (2013-2025)
- 1.4.6 China Status and Prospect (2013-2025)
- 1.4.7 Japan Status and Prospect (2013-2025)
- 1.5 Global Market Size (Value) of High Barrier Packaging Films (2013-2025)
- 1.5.1 Global High Barrier Packaging Films Revenue Status and Outlook (2013-2025)
- 1.5.2 Global High Barrier Packaging Films Capacity, Production Status and Outlook (2013-2025)



2 GLOBAL HIGH BARRIER PACKAGING FILMS MARKET COMPETITION BY MANUFACTURERS

- 2.1 Global High Barrier Packaging Films Capacity, Production and Share by Manufacturers (2013-2018)
- 2.1.1 Global High Barrier Packaging Films Capacity and Share by Manufacturers (2013-2018)
- 2.1.2 Global High Barrier Packaging Films Production and Share by Manufacturers (2013-2018)
- 2.2 Global High Barrier Packaging Films Revenue and Share by Manufacturers (2013-2018)
- 2.3 Global High Barrier Packaging Films Average Price by Manufacturers (2013-2018)
- 2.4 Manufacturers High Barrier Packaging Films Manufacturing Base Distribution, Sales Area and Product Type
- 2.5 High Barrier Packaging Films Market Competitive Situation and Trends
 - 2.5.1 High Barrier Packaging Films Market Concentration Rate
 - 2.5.2 High Barrier Packaging Films Market Share of Top 3 and Top 5 Manufacturers
 - 2.5.3 Mergers & Acquisitions, Expansion

3 GLOBAL HIGH BARRIER PACKAGING FILMS CAPACITY, PRODUCTION, REVENUE (VALUE) BY REGION (2013-2018)

- 3.1 Global High Barrier Packaging Films Capacity and Market Share by Region (2013-2018)
- 3.2 Global High Barrier Packaging Films Production and Market Share by Region (2013-2018)
- 3.3 Global High Barrier Packaging Films Revenue (Value) and Market Share by Region (2013-2018)
- 3.4 Global High Barrier Packaging Films Capacity, Production, Revenue, Price and Gross Margin (2013-2018)
- 3.5 North America High Barrier Packaging Films Capacity, Production, Revenue, Price and Gross Margin (2013-2018)
- 3.6 Europe High Barrier Packaging Films Capacity, Production, Revenue, Price and Gross Margin (2013-2018)
- 3.7 China High Barrier Packaging Films Capacity, Production, Revenue, Price and Gross Margin (2013-2018)
- 3.8 Japan High Barrier Packaging Films Capacity, Production, Revenue, Price and Gross Margin (2013-2018)



- 3.9 Southeast Asia High Barrier Packaging Films Capacity, Production, Revenue, Price and Gross Margin (2013-2018)
- 3.10 India High Barrier Packaging Films Capacity, Production, Revenue, Price and Gross Margin (2013-2018)

4 GLOBAL HIGH BARRIER PACKAGING FILMS SUPPLY (PRODUCTION), CONSUMPTION, EXPORT, IMPORT BY REGION (2013-2018)

- 4.1 Global High Barrier Packaging Films Consumption by Region (2013-2018)
- 4.2 North America High Barrier Packaging Films Production, Consumption, Export, Import (2013-2018)
- 4.3 Europe High Barrier Packaging Films Production, Consumption, Export, Import (2013-2018)
- 4.4 China High Barrier Packaging Films Production, Consumption, Export, Import (2013-2018)
- 4.5 Japan High Barrier Packaging Films Production, Consumption, Export, Import (2013-2018)
- 4.6 Southeast Asia High Barrier Packaging Films Production, Consumption, Export, Import (2013-2018)
- 4.7 India High Barrier Packaging Films Production, Consumption, Export, Import (2013-2018)
- 4.6 Southeast Asia High Barrier Packaging Films Production, Consumption, Export, Import (2013-2018)
- 4.7 India High Barrier Packaging Films Production, Consumption, Export, Import (2013-2018)
- 4.8 South America High Barrier Packaging Films Production, Consumption, Export, Import (2013-2018)
- 4.9 Middle East and Africa High Barrier Packaging Films Production, Consumption, Export, Import (2013-2018)

5 GLOBAL HIGH BARRIER PACKAGING FILMS PRODUCTION, REVENUE (VALUE), PRICE TREND BY TYPE

- 5.1 Global High Barrier Packaging Films Production and Market Share by Type (2013-2018)
- 5.2 Global High Barrier Packaging Films Revenue and Market Share by Type (2013-2018)
- 5.3 Global High Barrier Packaging Films Price by Type (2013-2018)
- 5.4 Global High Barrier Packaging Films Production Growth by Type (2013-2018)



6 GLOBAL HIGH BARRIER PACKAGING FILMS MARKET ANALYSIS BY APPLICATION

- 6.1 Global High Barrier Packaging Films Consumption and Market Share by Application (2013-2018)
- 6.2 Global High Barrier Packaging Films Consumption Growth Rate by Application (2013-2018)
- 6.3 Market Drivers and Opportunities
 - 6.3.1 Potential Applications
 - 6.3.2 Emerging Markets/Countries

7 GLOBAL HIGH BARRIER PACKAGING FILMS MANUFACTURERS PROFILES/ANALYSIS

- 7.1 Toppan Printing Co. Ltd
- 7.1.1 Company Basic Information, Manufacturing Base, Sales Area and Its Competitors
 - 7.1.2 High Barrier Packaging Films Product Category, Application and Specification
 - 7.1.2.1 Product A
 - 7.1.2.2 Product B
- 7.1.3 Toppan Printing Co. Ltd High Barrier Packaging Films Capacity, Production, Revenue, Price and Gross Margin (2013-2018)
 - 7.1.4 Main Business/Business Overview
- 7.2 Dai Nippon Printing
- 7.2.1 Company Basic Information, Manufacturing Base, Sales Area and Its Competitors
 - 7.2.2 High Barrier Packaging Films Product Category, Application and Specification
 - 7.2.2.1 Product A
 - 7.2.2.2 Product B
- 7.2.3 Dai Nippon Printing High Barrier Packaging Films Capacity, Production, Revenue, Price and Gross Margin (2013-2018)
- 7.2.4 Main Business/Business Overview
- 7.3 Amcor
- 7.3.1 Company Basic Information, Manufacturing Base, Sales Area and Its Competitors
 - 7.3.2 High Barrier Packaging Films Product Category, Application and Specification
 - 7.3.2.1 Product A
 - 7.3.2.2 Product B



- 7.3.3 Amcor High Barrier Packaging Films Capacity, Production, Revenue, Price and Gross Margin (2013-2018)
 - 7.3.4 Main Business/Business Overview
- 7.4 Ultimet Films Limited
- 7.4.1 Company Basic Information, Manufacturing Base, Sales Area and Its Competitors
 - 7.4.2 High Barrier Packaging Films Product Category, Application and Specification
 - 7.4.2.1 Product A
 - 7.4.2.2 Product B
- 7.4.3 Ultimet Films Limited High Barrier Packaging Films Capacity, Production, Revenue, Price and Gross Margin (2013-2018)
 - 7.4.4 Main Business/Business Overview
- 7.5 DuPont Teijin Films
- 7.5.1 Company Basic Information, Manufacturing Base, Sales Area and Its Competitors
 - 7.5.2 High Barrier Packaging Films Product Category, Application and Specification
 - 7.5.2.1 Product A
 - 7.5.2.2 Product B
- 7.5.3 DuPont Teijin Films High Barrier Packaging Films Capacity, Production, Revenue, Price and Gross Margin (2015-2018)
 - 7.5.4 Main Business/Business Overview
- 7.6 Toray Advanced Film
- 7.6.1 Company Basic Information, Manufacturing Base, Sales Area and Its Competitors
 - 7.6.2 High Barrier Packaging Films Product Category, Application and Specification
 - 7.6.2.1 Product A
 - 7.6.2.2 Product B
 - 7.6.3 Toray Advanced Film High Barrier Packaging Films Capacity, Production,

Revenue, Price and Gross Margin (2013-2018)

- 7.6.4 Main Business/Business Overview
- 7.7 Mitsubishi Plastics
- 7.7.1 Company Basic Information, Manufacturing Base, Sales Area and Its Competitors
 - 7.7.2 High Barrier Packaging Films Product Category, Application and Specification
 - 7.7.2.1 Product A
 - 7.7.2.2 Product B
- 7.7.3 Mitsubishi Plastics High Barrier Packaging Films Capacity, Production, Revenue, Price and Gross Margin (2013-2018)
 - 7.7.4 Main Business/Business Overview



7.8 Toyobo

- 7.8.1 Company Basic Information, Manufacturing Base, Sales Area and Its Competitors
 - 7.8.2 High Barrier Packaging Films Product Category, Application and Specification
 - 7.8.2.1 Product A
 - 7.8.2.2 Product B
- 7.8.3 Toyobo High Barrier Packaging Films Capacity, Production, Revenue, Price and Gross Margin (2013-2018)
 - 7.8.4 Main Business/Business Overview
- 7.9 Schur Flexibles Group
- 7.9.1 Company Basic Information, Manufacturing Base, Sales Area and Its Competitors
 - 7.9.2 High Barrier Packaging Films Product Category, Application and Specification
 - 7.9.2.1 Product A
 - 7.9.2.2 Product B
- 7.9.3 Schur Flexibles Group High Barrier Packaging Films Capacity, Production, Revenue, Price and Gross Margin (2013-2020)
 - 7.9.4 Main Business/Business Overview
- 7.10 Sealed Air
- 7.10.1 Company Basic Information, Manufacturing Base, Sales Area and Its Competitors
 - 7.10.2 High Barrier Packaging Films Product Category, Application and Specification
 - 7.10.2.1 Product A
 - 7.10.2.2 Product B
- 7.10.3 Sealed Air High Barrier Packaging Films Capacity, Production, Revenue, Price and Gross Margin (2013-2020)
 - 7.10.4 Main Business/Business Overview
- 7.11 Mondi
- 7.12 Wipak
- 7.13 3M
- 7.14 QIKE
- 7.15 Berry Plastics
- 7.16 Taghleef Industries
- 7.17 Fraunhofer POLO
- 7.18 Sunrise
- **7.19 JBF RAK**
- 7.20 Bemis
- 7.21 Konica Minolta
- 7.22 FUJIFILM



7.23 Biofilm

8 HIGH BARRIER PACKAGING FILMS MANUFACTURING COST ANALYSIS

- 8.1 High Barrier Packaging Films Key Raw Materials Analysis
 - 8.1.1 Key Raw Materials
 - 8.1.2 Price Trend of Key Raw Materials
 - 8.1.3 Key Suppliers of Raw Materials
 - 8.1.4 Market Concentration Rate of Raw Materials
- 8.2 Proportion of Manufacturing Cost Structure
 - 8.2.1 Raw Materials
 - 8.2.2 Labor Cost
 - 8.2.3 Manufacturing Expenses
- 8.3 Manufacturing Process Analysis of High Barrier Packaging Films

9 INDUSTRIAL CHAIN, SOURCING STRATEGY AND DOWNSTREAM BUYERS

- 9.1 High Barrier Packaging Films Industrial Chain Analysis
- 9.2 Upstream Raw Materials Sourcing
- 9.3 Raw Materials Sources of High Barrier Packaging Films Major Manufacturers in 2017
- 9.4 Downstream Buyers

10 MARKETING STRATEGY ANALYSIS, DISTRIBUTORS/TRADERS

- 10.1 Marketing Channel
 - 10.1.1 Direct Marketing
 - 10.1.2 Indirect Marketing
 - 10.1.3 Marketing Channel Development Trend
- 10.2 Market Positioning
 - 10.2.1 Pricing Strategy
 - 10.2.2 Brand Strategy
 - 10.2.3 Target Client
- 10.3 Distributors/Traders List

11 MARKET EFFECT FACTORS ANALYSIS

- 11.1 Technology Progress/Risk
 - 11.1.1 Substitutes Threat



- 11.1.2 Technology Progress in Related Industry
- 11.2 Consumer Needs/Customer Preference Change
- 11.3 Economic/Political Environmental Change

12 GLOBAL HIGH BARRIER PACKAGING FILMS MARKET FORECAST (2018-2025)

- 12.1 Global High Barrier Packaging Films Capacity, Production, Revenue Forecast (2018-2025)
- 12.1.1 Global High Barrier Packaging Films Capacity, Production and Growth Rate Forecast (2018-2025)
- 12.1.2 Global High Barrier Packaging Films Revenue and Growth Rate Forecast (2018-2025)
- 12.1.3 Global High Barrier Packaging Films Price and Trend Forecast (2018-2025)
- 12.2 Global High Barrier Packaging Films Production, Consumption, Import and Export Forecast by Region (2018-2025)
- 12.2.1 North America High Barrier Packaging Films Production, Revenue, Consumption, Export and Import Forecast (2018-2025)
- 12.2.2 Europe High Barrier Packaging Films Production, Revenue, Consumption, Export and Import Forecast (2018-2025)
- 12.2.3 China High Barrier Packaging Films Production, Revenue, Consumption, Export and Import Forecast (2018-2025)
- 12.2.4 Japan High Barrier Packaging Films Production, Revenue, Consumption, Export and Import Forecast (2018-2025)
- 12.2.5 Southeast Asia High Barrier Packaging Films Production, Revenue, Consumption, Export and Import Forecast (2018-2025)
- 12.2.6 India High Barrier Packaging Films Production, Revenue, Consumption, Export and Import Forecast (2018-2025)
- 12.3 Global High Barrier Packaging Films Production, Revenue and Price Forecast by Type (2018-2025)
- 12.3.1 North America High Barrier Packaging Films Consumption Forecast (2018-2025)
- 12.3.2 Europe High Barrier Packaging Films Consumption Forecast (2018-2025)
- 12.3.3 China High Barrier Packaging Films Consumption Forecast (2018-2025)
- 12.3.4 Japan High Barrier Packaging Films Consumption Forecast (2018-2025)
- 12.3.5 Southeast Asia High Barrier Packaging Films Consumption Forecast (2018-2025)
 - 12.3.6 India High Barrier Packaging Films Consumption Forecast (2018-2025)
- 12.3.7 South America High Barrier Packaging Films Consumption Forecast (2018-2025)



- 12.3.8 Middle East High Barrier Packaging Films Consumption Forecast (2018-2025)
- 12.4 Global High Barrier Packaging Films Production, Revenue and Price Forecast by Type (2018-2025)
- 12.5 Global High Barrier Packaging Films Consumption Forecast by Application (2018-2025)

13 RESEARCH FINDINGS AND CONCLUSION

14 APPENDIX

- 14.1 Methodology/Research Approach
 - 14.1.1 Research Programs/Design
 - 14.1.2 Market Size Estimation
 - 14.1.3 Market Breakdown and Data Triangulation
- 14.2 Data Source
 - 14.2.1 Secondary Sources
 - 14.2.2 Primary Sources
- 14.3 Disclaimer

The report requires updating with new data and is sent in 2-3 business days after order is placed.



List Of Tables

LIST OF TABLES AND FIGURES

Figure Picture of High Barrier Packaging Films

Figure Global High Barrier Packaging Films Production (K Units) and CAGR (%)

Comparison by Types (Product Category) (2013-2025)

Figure Global High Barrier Packaging Films Production Market Share by Types (Product

Category) in 2017

Figure Product Picture of PET

Table Major Manufacturers of PET

Figure Product Picture of CPP

Table Major Manufacturers of CPP

Figure Product Picture of BOPP

Table Major Manufacturers of BOPP

Figure Product Picture of PVA

Table Major Manufacturers of PVA

Figure Product Picture of PLA

Table Major Manufacturers of PLA

Figure Product Picture of Other

Table Major Manufacturers of Other

Figure Global High Barrier Packaging Films Consumption (K Units) by Applications (2013-2025)

Figure Global High Barrier Packaging Films Consumption Market Share by Applications in 2017

Figure Food &Beverage Examples

Table Key Downstream Customer in Food &Beverage

Figure Pharmaceutical & Medical Examples

Table Key Downstream Customer in Pharmaceutical & Medical

Figure Electron Examples

Table Key Downstream Customer in Electron

Figure Industry Examples

Table Key Downstream Customer in Industry

Figure Other Examples

Table Key Downstream Customer in Other

Figure Global High Barrier Packaging Films Market Size (Million USD), Comparison (K Units) and CAGR (%) by Regions (2013-2025)

Figure North America High Barrier Packaging Films Revenue (Million USD) and Growth Rate (2013-2025)



Figure Europe High Barrier Packaging Films Revenue (Million USD) and Growth Rate (2013-2025)

Figure China High Barrier Packaging Films Revenue (Million USD) and Growth Rate (2013-2025)

Figure Japan High Barrier Packaging Films Revenue (Million USD) and Growth Rate (2013-2025)

Figure Southeast Asia High Barrier Packaging Films Revenue (Million USD) and Growth Rate (2013-2025)

Figure India High Barrier Packaging Films Revenue (Million USD) and Growth Rate (2013-2025)

Figure Global High Barrier Packaging Films Revenue (Million USD) Status and Outlook (2013-2025)

Figure Global High Barrier Packaging Films Capacity, Production (K Units) Status and Outlook (2013-2025)

Figure Global High Barrier Packaging Films Major Players Product Capacity (K Units) (2013-2018)

Table Global High Barrier Packaging Films Capacity (K Units) of Key Manufacturers (2013-2018)

Table Global High Barrier Packaging Films Capacity Market Share of Key Manufacturers (2013-2018)

Figure Global High Barrier Packaging Films Capacity (K Units) of Key Manufacturers in 2017

Figure Global High Barrier Packaging Films Capacity (K Units) of Key Manufacturers in 2018

Figure Global High Barrier Packaging Films Major Players Product Production (K Units) (2013-2018)

Table Global High Barrier Packaging Films Production (K Units) of Key Manufacturers (2013-2018)

Table Global High Barrier Packaging Films Production Share by Manufacturers (2013-2018)

Figure 2017 High Barrier Packaging Films Production Share by Manufacturers Figure 2017 High Barrier Packaging Films Production Share by Manufacturers Figure Global High Barrier Packaging Films Major Players Product Revenue (Million USD) (2013-2018)

Table Global High Barrier Packaging Films Revenue (Million USD) by Manufacturers (2013-2018)

Table Global High Barrier Packaging Films Revenue Share by Manufacturers (2013-2018)

Table 2017 Global High Barrier Packaging Films Revenue Share by Manufacturers



Table 2018 Global High Barrier Packaging Films Revenue Share by Manufacturers Table Global Market High Barrier Packaging Films Average Price (USD/Unit) of Key Manufacturers (2013-2018)

Figure Global Market High Barrier Packaging Films Average Price (USD/Unit) of Key Manufacturers in 2017

Table Manufacturers High Barrier Packaging Films Manufacturing Base Distribution and Sales Area

Table Manufacturers High Barrier Packaging Films Product Category
Figure High Barrier Packaging Films Market Share of Top 3 Manufacturers
Figure High Barrier Packaging Films Market Share of Top 5 Manufacturers
Table Global High Barrier Packaging Films Capacity (K Units) by Region (2013-2018)
Figure Global High Barrier Packaging Films Capacity Market Share by Region (2013-2018)

Figure Global High Barrier Packaging Films Capacity Market Share by Region (2013-2018)

Figure 2017 Global High Barrier Packaging Films Capacity Market Share by Region Table Global High Barrier Packaging Films Production by Region (2013-2018) Figure Global High Barrier Packaging Films Production (K Units) by Region (2013-2018) Figure Global High Barrier Packaging Films Production Market Share by Region (2013-2018)

Figure 2017 Global High Barrier Packaging Films Production Market Share by Region Table Global High Barrier Packaging Films Revenue (Million USD) by Region (2013-2018)

Table Global High Barrier Packaging Films Revenue Market Share by Region (2013-2018)

Figure Global High Barrier Packaging Films Revenue Market Share by Region (2013-2018)

Table 2017 Global High Barrier Packaging Films Revenue Market Share by Region Figure Global High Barrier Packaging Films Capacity, Production (K Units) and Growth Rate (2013-2018)

Table Global High Barrier Packaging Films Capacity, Production (K Units), Revenue (Million USD), Price (USD/Unit) and Gross Margin (2013-2018)

Table North America High Barrier Packaging Films Capacity, Production (K Units), Revenue (Million USD), Price (USD/Unit) and Gross Margin (2013-2018)

Table Europe High Barrier Packaging Films Capacity, Production (K Units), Revenue (Million USD), Price (USD/Unit) and Gross Margin (2013-2018)

Table China High Barrier Packaging Films Capacity, Production (K Units), Revenue (Million USD), Price (USD/Unit) and Gross Margin (2013-2018)

Table Japan High Barrier Packaging Films Capacity, Production (K Units), Revenue



(Million USD), Price (USD/Unit) and Gross Margin (2013-2018)

Table Southeast Asia High Barrier Packaging Films Capacity, Production (K Units), Revenue (Million USD), Price (USD/Unit) and Gross Margin (2013-2018)

Table India High Barrier Packaging Films Capacity, Production (K Units), Revenue (Million USD), Price (USD/Unit) and Gross Margin (2013-2018)

Table Global High Barrier Packaging Films Consumption (K Units) Market by Region (2013-2018)

Table Global High Barrier Packaging Films Consumption Market Share by Region (2013-2018)

Figure Global High Barrier Packaging Films Consumption Market Share by Region (2013-2018)

Figure 2017 Global High Barrier Packaging Films Consumption (K Units) Market Share by Region

Table North America High Barrier Packaging Films Production, Consumption, Import & Export (K Units) (2013-2018)

Table Europe High Barrier Packaging Films Production, Consumption, Import & Export (K Units) (2013-2018)

Table China High Barrier Packaging Films Production, Consumption, Import & Export (K Units) (2013-2018)

Table Japan High Barrier Packaging Films Production, Consumption, Import & Export (K Units) (2013-2018)

Table Southeast Asia High Barrier Packaging Films Production, Consumption, Import & Export (K Units) (2013-2018)

Table India High Barrier Packaging Films Production, Consumption, Import & Export (K Units) (2013-2018)

Table Global High Barrier Packaging Films Production (K Units) by Type (2013-2018)

Table Global High Barrier Packaging Films Production Share by Type (2013-2018)

Figure Production Market Share of High Barrier Packaging Films by Type (2013-2018)

Figure 2017 Production Market Share of High Barrier Packaging Films by Type

Table Global High Barrier Packaging Films Revenue (Million USD) by Type (2013-2018)

Table Global High Barrier Packaging Films Revenue Share by Type (2013-2018)

Figure Production Revenue Share of High Barrier Packaging Films by Type (2013-2018)

Figure 2017 Revenue Market Share of High Barrier Packaging Films by Type Table Global High Barrier Packaging Films Price (USD/Unit) by Type (2013-2018) Figure Global High Barrier Packaging Films Production Growth by Type (2013-2018) Table Global High Barrier Packaging Films Consumption (K Units) by Application (2013-2018)

Table Global High Barrier Packaging Films Consumption Market Share by Application



(2013-2018)

Figure Global High Barrier Packaging Films Consumption Market Share by Applications (2013-2018)

Figure Global High Barrier Packaging Films Consumption Market Share by Application in 2017

Table Global High Barrier Packaging Films Consumption Growth Rate by Application (2013-2018)

Figure Global High Barrier Packaging Films Consumption Growth Rate by Application (2013-2018)

Table Toppan Printing Co. Ltd Basic Information, Manufacturing Base, Sales Area and Its Competitors

Table Toppan Printing Co. Ltd High Barrier Packaging Films Capacity, Production (K Units), Revenue (Million USD), Price (Toppan Printing Co. Ltd) and Gross Margin (2013-2018)

Figure Toppan Printing Co. Ltd High Barrier Packaging Films Production Growth Rate (2013-2018)

Figure Toppan Printing Co. Ltd High Barrier Packaging Films Production Market Share (2013-2018)

Figure Toppan Printing Co. Ltd High Barrier Packaging Films Revenue Market Share (2013-2018)

Table Dai Nippon Printing Basic Information, Manufacturing Base, Sales Area and Its Competitors

Table Dai Nippon Printing High Barrier Packaging Films Capacity, Production (K Units), Revenue (Million USD), Price (USD/Unit) and Gross Margin (2013-2018)

Figure Dai Nippon Printing High Barrier Packaging Films Production Growth Rate (2013-2018)

Figure Dai Nippon Printing High Barrier Packaging Films Production Market Share (2013-2018)

Figure Dai Nippon Printing High Barrier Packaging Films Revenue Market Share (2013-2018)

Table Amcor Basic Information, Manufacturing Base, Sales Area and Its Competitors Table Amcor High Barrier Packaging Films Capacity, Production (K Units), Revenue (Million USD), Price (USD/Unit) and Gross Margin (2013-2018)

Figure Amcor High Barrier Packaging Films Production Growth Rate (2013-2018)

Figure Amcor High Barrier Packaging Films Production Market Share (2013-2018)

Figure Amcor High Barrier Packaging Films Revenue Market Share (2013-2018)

Table Ultimet Films Limited Basic Information, Manufacturing Base, Sales Area and Its Competitors

Table Ultimet Films Limited High Barrier Packaging Films Capacity, Production (K



Units), Revenue (Million USD), Price (USD/Unit) and Gross Margin (2013-2018) Figure Ultimet Films Limited High Barrier Packaging Films Production Growth Rate (2013-2018)

Figure Ultimet Films Limited High Barrier Packaging Films Production Market Share (2013-2018)

Figure Ultimet Films Limited High Barrier Packaging Films Revenue Market Share (2013-2018)

Table DuPont Teijin Films Basic Information, Manufacturing Base, Sales Area and Its Competitors

Table DuPont Teijin Films High Barrier Packaging Films Capacity, Production (K Units), Revenue (Million USD), Price (USD/Unit) and Gross Margin (2013-2018)

Figure DuPont Teijin Films High Barrier Packaging Films Production Growth Rate (2013-2018)

Figure DuPont Teijin Films High Barrier Packaging Films Production Market Share (2013-2018)

Figure DuPont Teijin Films High Barrier Packaging Films Revenue Market Share (2013-2018)

Table Toray Advanced Film Basic Information, Manufacturing Base, Sales Area and Its Competitors

Table Toray Advanced Film High Barrier Packaging Films Capacity, Production (K Units), Revenue (Million USD), Price (USD/Unit) and Gross Margin (2013-2018) Figure Toray Advanced Film High Barrier Packaging Films Production Growth Rate (2013-2018)

Figure Toray Advanced Film High Barrier Packaging Films Production Market Share (2013-2018)

Figure Toray Advanced Film High Barrier Packaging Films Revenue Market Share (2013-2018)

Table Mitsubishi Plastics Basic Information, Manufacturing Base, Sales Area and Its Competitors

Table Mitsubishi Plastics High Barrier Packaging Films Capacity, Production (K Units), Revenue (Million USD), Price (USD/Unit) and Gross Margin (2013-2018)

Figure Mitsubishi Plastics High Barrier Packaging Films Production Growth Rate (2013-2018)

Figure Mitsubishi Plastics High Barrier Packaging Films Production Market Share (2013-2018)

Figure Mitsubishi Plastics High Barrier Packaging Films Revenue Market Share (2013-2018)

Table Toyobo Basic Information, Manufacturing Base, Sales Area and Its Competitors Table Toyobo High Barrier Packaging Films Capacity, Production (K Units), Revenue



(Million USD), Price (USD/Unit) and Gross Margin (2013-2018)

Figure Toyobo High Barrier Packaging Films Production Growth Rate (2013-2018)

Figure Toyobo High Barrier Packaging Films Production Market Share (2013-2018)

Figure Toyobo High Barrier Packaging Films Revenue Market Share (2013-2018)

Table Schur Flexibles Group Basic Information, Manufacturing Base, Sales Area and Its Competitors

Table Schur Flexibles Group High Barrier Packaging Films Capacity, Production (K Units), Revenue (Million USD), Price (USD/Unit) and Gross Margin (2013-2018)

Figure Schur Flexibles Group High Barrier Packaging Films Production Growth Rate (2013-2018)

Figure Schur Flexibles Group High Barrier Packaging Films Production Market Share (2013-2018)

Figure Schur Flexibles Group High Barrier Packaging Films Revenue Market Share (2013-2018)

Table Sealed Air Basic Information, Manufacturing Base, Sales Area and Its Competitors

Table Sealed Air High Barrier Packaging Films Capacity, Production (K Units), Revenue (Million USD), Price (USD/Unit) and Gross Margin (2013-2018)

Figure Sealed Air High Barrier Packaging Films Production Growth Rate (2013-2018)

Figure Sealed Air High Barrier Packaging Films Production Market Share (2013-2018)

Figure Sealed Air High Barrier Packaging Films Revenue Market Share (2013-2018)

Table Production Base and Market Concentration Rate of Raw Material

Figure Price Trend of Key Raw Materials

Table Key Suppliers of Raw Materials

Figure Manufacturing Cost Structure of High Barrier Packaging Films

Figure Manufacturing Process Analysis of High Barrier Packaging Films

Figure High Barrier Packaging Films Industrial Chain Analysis

Table Raw Materials Sources of High Barrier Packaging Films Major Manufacturers in 2017

Table Major Buyers of High Barrier Packaging Films

Table Distributors/Traders List

Figure Global High Barrier Packaging Films Capacity, Production (K Units) and Growth Rate Forecast (2018-2025)

Figure Global High Barrier Packaging Films Revenue (Million USD) and Growth Rate Forecast (2018-2025)

Figure Global High Barrier Packaging Films Price (Million USD) and Trend Forecast (2018-2025)

Table Global High Barrier Packaging Films Production (K Units) Forecast by Region (2018-2025)



Figure Global High Barrier Packaging Films Production Market Share Forecast by Region (2018-2025)

Table Global High Barrier Packaging Films Consumption (K Units) Forecast by Region (2018-2025)

Figure Global High Barrier Packaging Films Consumption Market Share Forecast by Region (2018-2025)

Figure North America High Barrier Packaging Films Production (K Units) and Growth Rate Forecast (2018-2025)

Figure North America High Barrier Packaging Films Revenue (Million USD) and Growth Rate Forecast (2018-2025)

Table North America High Barrier Packaging Films Production, Consumption, Export and Import (K Units) Forecast (2018-2025)

Figure Europe High Barrier Packaging Films Production (K Units) and Growth Rate Forecast (2018-2025)

Figure Europe High Barrier Packaging Films Revenue (Million USD) and Growth Rate Forecast (2018-2025)

Table Europe High Barrier Packaging Films Production, Consumption, Export and Import (K Units) Forecast (2018-2025)

Figure China High Barrier Packaging Films Production (K Units) and Growth Rate Forecast (2018-2025)

Figure China High Barrier Packaging Films Revenue (Million USD) and Growth Rate Forecast (2018-2025)

Table China High Barrier Packaging Films Production, Consumption, Export and Import (K Units) Forecast (2018-2025)

Figure Japan High Barrier Packaging Films Production (K Units) and Growth Rate Forecast (2018-2025)

Figure Japan High Barrier Packaging Films Revenue (Million USD) and Growth Rate Forecast (2018-2025)

Table Japan High Barrier Packaging Films Production, Consumption, Export and Import (K Units) Forecast (2018-2025)

Table Global High Barrier Packaging Films Production (K Units) Forecast by Type (2018-2025)

Figure Global High Barrier Packaging Films Production (K Units) Forecast by Type (2018-2025)

Table Global High Barrier Packaging Films Revenue (Million USD) Forecast by Type (2018-2025)

Figure Global High Barrier Packaging Films Revenue Market Share Forecast by Type (2018-2025)

Table Global High Barrier Packaging Films Price Forecast by Type (2018-2025)



Table Global High Barrier Packaging Films Consumption (K Units) Forecast by Application (2018-2025)

Figure Global High Barrier Packaging Films Consumption (K Units) Forecast by Application (2018-2025)

Table Research Programs/Design for This Report

Figure Bottom-up and Top-down Approaches for This Report

Figure Data Triangulation

Table Key Data Information from Secondary Sources

Table Key Data Information from Primary Source



I would like to order

Product name: Global High Barrier Packaging Films Market Research Report 2018

Product link: https://marketpublishers.com/r/GA0C8BF4691EN.html

Price: US\$ 2,900.00 (Single User License / Electronic Delivery)

If you want to order Corporate License or Hard Copy, please, contact our Customer

Service:

info@marketpublishers.com

Payment

First name:

To pay by Credit Card (Visa, MasterCard, American Express, PayPal), please, click button on product page https://marketpublishers.com/r/GA0C8BF4691EN.html

To pay by Wire Transfer, please, fill in your contact details in the form below:

Last name:	
Email:	
Company:	
Address:	
City:	
Zip code:	
Country:	
Tel:	
Fax:	
Your message:	
	**All fields are required
	Custumer signature

Please, note that by ordering from marketpublishers.com you are agreeing to our Terms & Conditions at https://marketpublishers.com/docs/terms.html

To place an order via fax simply print this form, fill in the information below and fax the completed form to +44 20 7900 3970