

# Global Fabric Acoustic Panels Market Research Report 2018

https://marketpublishers.com/r/G5DC5BBC6E6EN.html

Date: June 2018

Pages: 109

Price: US\$ 2,900.00 (Single User License)

ID: G5DC5BBC6E6EN

# **Abstracts**

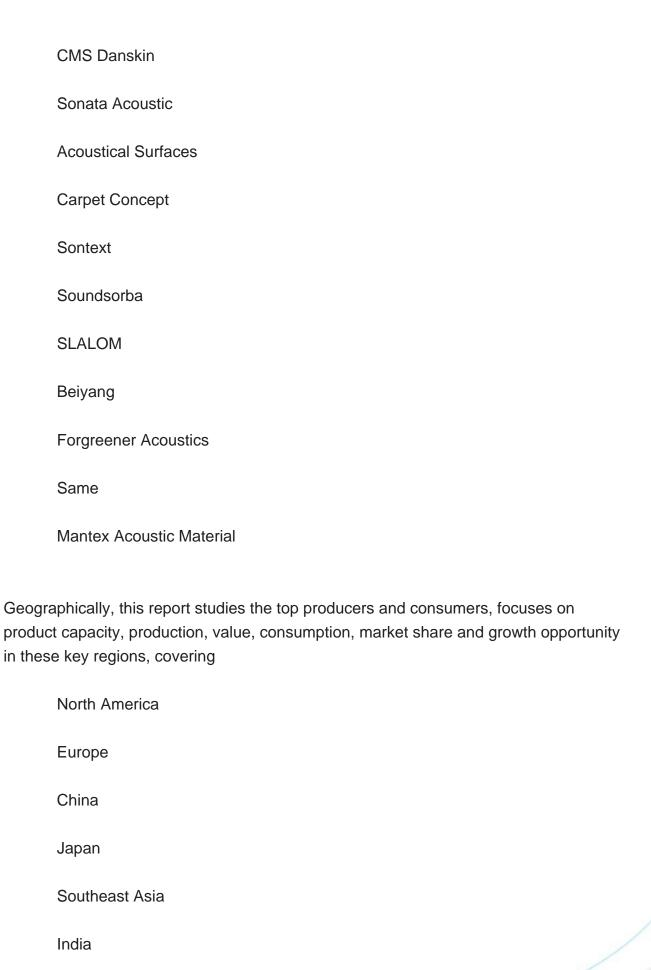
This report studies the global Fabric Acoustic Panels market status and forecast, categorizes the global Fabric Acoustic Panels market size (value & volume) by manufacturers, type, application, and region. This report focuses on the top manufacturers in North America, Europe, Japan, China, and other regions (India, Southeast Asia, Central & South America, and Middle East & Africa).

The global Fabric Acoustic Panels market is valued at million US\$ in 2017 and will reach million US\$ by the end of 2025, growing at a CAGR of during 2018-2025.

The major manufacturers covered in this report

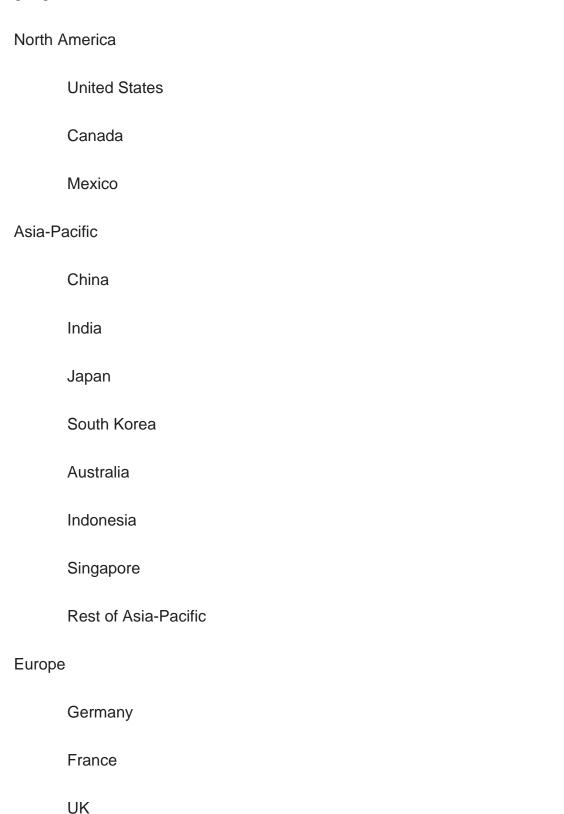
Armstrong	
Saint-Gobain	
G&S Acoustics	
RPG	
Abstracta	
Texaa	
Acoustics First	
Ekous	



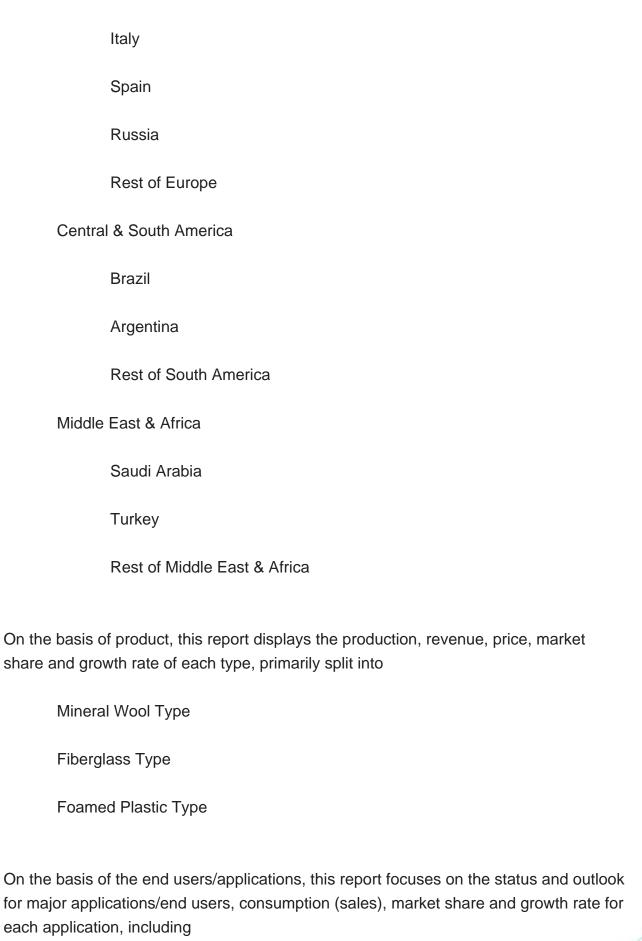




We can also provide the customized separate regional or country-level reports, for the following regions:









Residential Buildings

**Commercial Buildings** 

The study objectives of this report are:

To analyze and study the global Fabric Acoustic Panels capacity, production, value, consumption, status (2013-2017) and forecast (2018-2025);

Focuses on the key Fabric Acoustic Panels manufacturers, to study the capacity, production, value, market share and development plans in future.

Focuses on the global key manufacturers, to define, describe and analyze the market competition landscape, SWOT analysis.

To define, describe and forecast the market by type, application and region.

To analyze the global and key regions market potential and advantage, opportunity and challenge, restraints and risks.

To identify significant trends and factors driving or inhibiting the market growth.

To analyze the opportunities in the market for stakeholders by identifying the high growth segments.

To strategically analyze each submarket with respect to individual growth trend and their contribution to the market

To analyze competitive developments such as expansions, agreements, new product launches, and acquisitions in the market

To strategically profile the key players and comprehensively analyze their growth strategies.

In this study, the years considered to estimate the market size of Fabric Acoustic Panels are as follows:



History Year: 2013-2017

Base Year: 2017

Estimated Year: 2018

Forecast Year 2018 to 2025

For the data information by region, company, type and application, 2017 is considered as the base year. Whenever data information was unavailable for the base year, the prior year has been considered.

Key Stakeholders
Fabric Acoustic Panels Manufacturers
Fabric Acoustic Panels Distributors/Traders/Wholesalers
Fabric Acoustic Panels Subcomponent Manufacturers
Industry Association
Downstream Vendors

### **Available Customizations**

With the given market data, QYResearch offers customizations according to the company's specific needs. The following customization options are available for the report:

Regional and country-level analysis of the Fabric Acoustic Panels market, by end-use.

Detailed analysis and profiles of additional market players.



# **Contents**

Global Fabric Acoustic Panels Market Research Report 2018

#### 1 FABRIC ACOUSTIC PANELS MARKET OVERVIEW

- 1.1 Product Overview and Scope of Fabric Acoustic Panels
- 1.2 Fabric Acoustic Panels Segment by Type (Product Category)
- 1.2.1 Global Fabric Acoustic Panels Production and CAGR (%) Comparison by Type (Product Category)(2013-2025)
- 1.2.2 Global Fabric Acoustic Panels Production Market Share by Type (Product Category) in 2017
  - 1.2.3 Mineral Wool Type
  - 1.2.4 Fiberglass Type
  - 1.2.5 Foamed Plastic Type
- 1.3 Global Fabric Acoustic Panels Segment by Application
- 1.3.1 Fabric Acoustic Panels Consumption (Sales) Comparison by Application (2013-2025)
  - 1.3.2 Residential Buildings
  - 1.3.3 Commercial Buildings
- 1.4 Global Fabric Acoustic Panels Market by Region (2013-2025)
- 1.4.1 Global Fabric Acoustic Panels Market Size (Value) and CAGR (%) Comparison by Region (2013-2025)
  - 1.4.2 North America Status and Prospect (2013-2025)
  - 1.4.3 Europe Status and Prospect (2013-2025)
  - 1.4.4 China Status and Prospect (2013-2025)
  - 1.4.5 Japan Status and Prospect (2013-2025)
  - 1.4.6 Southeast Asia Status and Prospect (2013-2025)
  - 1.4.7 India Status and Prospect (2013-2025)
- 1.5 Global Market Size (Value) of Fabric Acoustic Panels (2013-2025)
  - 1.5.1 Global Fabric Acoustic Panels Revenue Status and Outlook (2013-2025)
- 1.5.2 Global Fabric Acoustic Panels Capacity, Production Status and Outlook (2013-2025)

# 2 GLOBAL FABRIC ACOUSTIC PANELS MARKET COMPETITION BY MANUFACTURERS

 Global Fabric Acoustic Panels Capacity, Production and Share by Manufacturers (2013-2018)



- 2.1.1 Global Fabric Acoustic Panels Capacity and Share by Manufacturers (2013-2018)
- 2.1.2 Global Fabric Acoustic Panels Production and Share by Manufacturers (2013-2018)
- 2.2 Global Fabric Acoustic Panels Revenue and Share by Manufacturers (2013-2018)
- 2.3 Global Fabric Acoustic Panels Average Price by Manufacturers (2013-2018)
- 2.4 Manufacturers Fabric Acoustic Panels Manufacturing Base Distribution, Sales Area and Product Type
- 2.5 Fabric Acoustic Panels Market Competitive Situation and Trends
  - 2.5.1 Fabric Acoustic Panels Market Concentration Rate
  - 2.5.2 Fabric Acoustic Panels Market Share of Top 3 and Top 5 Manufacturers
  - 2.5.3 Mergers & Acquisitions, Expansion

# 3 GLOBAL FABRIC ACOUSTIC PANELS CAPACITY, PRODUCTION, REVENUE (VALUE) BY REGION (2013-2018)

- 3.1 Global Fabric Acoustic Panels Capacity and Market Share by Region (2013-2018)
- 3.2 Global Fabric Acoustic Panels Production and Market Share by Region (2013-2018)
- 3.3 Global Fabric Acoustic Panels Revenue (Value) and Market Share by Region (2013-2018)
- 3.4 Global Fabric Acoustic Panels Capacity, Production, Revenue, Price and Gross Margin (2013-2018)
- 3.5 North America Fabric Acoustic Panels Capacity, Production, Revenue, Price and Gross Margin (2013-2018)
- 3.6 Europe Fabric Acoustic Panels Capacity, Production, Revenue, Price and Gross Margin (2013-2018)
- 3.7 China Fabric Acoustic Panels Capacity, Production, Revenue, Price and Gross Margin (2013-2018)
- 3.8 Japan Fabric Acoustic Panels Capacity, Production, Revenue, Price and Gross Margin (2013-2018)
- 3.9 Southeast Asia Fabric Acoustic Panels Capacity, Production, Revenue, Price and Gross Margin (2013-2018)
- 3.10 India Fabric Acoustic Panels Capacity, Production, Revenue, Price and Gross Margin (2013-2018)

# 4 GLOBAL FABRIC ACOUSTIC PANELS SUPPLY (PRODUCTION), CONSUMPTION, EXPORT, IMPORT BY REGION (2013-2018)

4.1 Global Fabric Acoustic Panels Consumption by Region (2013-2018)



- 4.2 North America Fabric Acoustic Panels Production, Consumption, Export, Import (2013-2018)
- 4.3 Europe Fabric Acoustic Panels Production, Consumption, Export, Import (2013-2018)
- 4.4 China Fabric Acoustic Panels Production, Consumption, Export, Import (2013-2018)
- 4.5 Japan Fabric Acoustic Panels Production, Consumption, Export, Import (2013-2018)
- 4.6 Southeast Asia Fabric Acoustic Panels Production, Consumption, Export, Import (2013-2018)
- 4.7 India Fabric Acoustic Panels Production, Consumption, Export, Import (2013-2018)

# 5 GLOBAL FABRIC ACOUSTIC PANELS PRODUCTION, REVENUE (VALUE), PRICE TREND BY TYPE

- 5.1 Global Fabric Acoustic Panels Production and Market Share by Type (2013-2018)
- 5.2 Global Fabric Acoustic Panels Revenue and Market Share by Type (2013-2018)
- 5.3 Global Fabric Acoustic Panels Price by Type (2013-2018)
- 5.4 Global Fabric Acoustic Panels Production Growth by Type (2013-2018)

#### 6 GLOBAL FABRIC ACOUSTIC PANELS MARKET ANALYSIS BY APPLICATION

- 6.1 Global Fabric Acoustic Panels Consumption and Market Share by Application (2013-2018)
- 6.2 Global Fabric Acoustic Panels Consumption Growth Rate by Application (2013-2018)
- 6.3 Market Drivers and Opportunities
  - 6.3.1 Potential Applications
  - 6.3.2 Emerging Markets/Countries

# 7 GLOBAL FABRIC ACOUSTIC PANELS MANUFACTURERS PROFILES/ANALYSIS

#### 7.1 Armstrong

- 7.1.1 Company Basic Information, Manufacturing Base, Sales Area and Its Competitors
  - 7.1.2 Fabric Acoustic Panels Product Category, Application and Specification
    - 7.1.2.1 Product A
    - 7.1.2.2 Product B
- 7.1.3 Armstrong Fabric Acoustic Panels Capacity, Production, Revenue, Price and Gross Margin (2013-2018)



- 7.1.4 Main Business/Business Overview
- 7.2 Saint-Gobain
- 7.2.1 Company Basic Information, Manufacturing Base, Sales Area and Its Competitors
  - 7.2.2 Fabric Acoustic Panels Product Category, Application and Specification
    - 7.2.2.1 Product A
    - 7.2.2.2 Product B
- 7.2.3 Saint-Gobain Fabric Acoustic Panels Capacity, Production, Revenue, Price and Gross Margin (2013-2018)
  - 7.2.4 Main Business/Business Overview
- 7.3 G&S Acoustics
- 7.3.1 Company Basic Information, Manufacturing Base, Sales Area and Its Competitors
  - 7.3.2 Fabric Acoustic Panels Product Category, Application and Specification
    - 7.3.2.1 Product A
    - 7.3.2.2 Product B
- 7.3.3 G&S Acoustics Fabric Acoustic Panels Capacity, Production, Revenue, Price and Gross Margin (2013-2018)
  - 7.3.4 Main Business/Business Overview
- **7.4 RPG**
- 7.4.1 Company Basic Information, Manufacturing Base, Sales Area and Its Competitors
  - 7.4.2 Fabric Acoustic Panels Product Category, Application and Specification
    - 7.4.2.1 Product A
    - 7.4.2.2 Product B
- 7.4.3 RPG Fabric Acoustic Panels Capacity, Production, Revenue, Price and Gross Margin (2013-2018)
  - 7.4.4 Main Business/Business Overview
- 7.5 Abstracta
- 7.5.1 Company Basic Information, Manufacturing Base, Sales Area and Its Competitors
  - 7.5.2 Fabric Acoustic Panels Product Category, Application and Specification
    - 7.5.2.1 Product A
    - 7.5.2.2 Product B
- 7.5.3 Abstracta Fabric Acoustic Panels Capacity, Production, Revenue, Price and Gross Margin (2015-2018)
  - 7.5.4 Main Business/Business Overview
- 7.6 Texaa
  - 7.6.1 Company Basic Information, Manufacturing Base, Sales Area and Its



#### Competitors

- 7.6.2 Fabric Acoustic Panels Product Category, Application and Specification
  - 7.6.2.1 Product A
  - 7.6.2.2 Product B
- 7.6.3 Texaa Fabric Acoustic Panels Capacity, Production, Revenue, Price and Gross Margin (2013-2018)
  - 7.6.4 Main Business/Business Overview
- 7.7 Acoustics First
- 7.7.1 Company Basic Information, Manufacturing Base, Sales Area and Its Competitors
  - 7.7.2 Fabric Acoustic Panels Product Category, Application and Specification
    - 7.7.2.1 Product A
    - 7.7.2.2 Product B
- 7.7.3 Acoustics First Fabric Acoustic Panels Capacity, Production, Revenue, Price and Gross Margin (2013-2018)
  - 7.7.4 Main Business/Business Overview
- 7.8 Ekous
- 7.8.1 Company Basic Information, Manufacturing Base, Sales Area and Its Competitors
  - 7.8.2 Fabric Acoustic Panels Product Category, Application and Specification
  - 7.8.2.1 Product A
  - 7.8.2.2 Product B
- 7.8.3 Ekous Fabric Acoustic Panels Capacity, Production, Revenue, Price and Gross Margin (2013-2018)
  - 7.8.4 Main Business/Business Overview
- 7.9 CMS Danskin
- 7.9.1 Company Basic Information, Manufacturing Base, Sales Area and Its Competitors
  - 7.9.2 Fabric Acoustic Panels Product Category, Application and Specification
    - 7.9.2.1 Product A
    - 7.9.2.2 Product B
- 7.9.3 CMS Danskin Fabric Acoustic Panels Capacity, Production, Revenue, Price and Gross Margin (2013-2018)
  - 7.9.4 Main Business/Business Overview
- 7.8 Sonata Acoustic
- 7.10.1 Company Basic Information, Manufacturing Base, Sales Area and Its Competitors
  - 7.10.2 Fabric Acoustic Panels Product Category, Application and Specification
    - 7.10.2.1 Product A



#### 7.10.2.2 Product B

- 7.10.3 Sonata Acoustic Fabric Acoustic Panels Capacity, Production, Revenue, Price and Gross Margin (2013-2018)
- 7.10.4 Main Business/Business Overview
- 7.11 Acoustical Surfaces
- 7.12 Carpet Concept
- 7.13 Sontext
- 7.14 Soundsorba
- 7.15 SLALOM
- 7.16 Beiyang
- 7.17 Forgreener Acoustics
- 7.18 Same
- 7.19 Mantex Acoustic Material

#### 8 FABRIC ACOUSTIC PANELS MANUFACTURING COST ANALYSIS

- 8.1 Fabric Acoustic Panels Key Raw Materials Analysis
  - 8.1.1 Key Raw Materials
  - 8.1.2 Price Trend of Key Raw Materials
  - 8.1.3 Key Suppliers of Raw Materials
  - 8.1.4 Market Concentration Rate of Raw Materials
- 8.2 Proportion of Manufacturing Cost Structure
  - 8.2.1 Raw Materials
  - 8.2.2 Labor Cost
  - 8.2.3 Manufacturing Expenses
- 8.3 Manufacturing Process Analysis of Fabric Acoustic Panels

### 9 INDUSTRIAL CHAIN, SOURCING STRATEGY AND DOWNSTREAM BUYERS

- 9.1 Fabric Acoustic Panels Industrial Chain Analysis
- 9.2 Upstream Raw Materials Sourcing
- 9.3 Raw Materials Sources of Fabric Acoustic Panels Major Manufacturers in 2017
- 9.4 Downstream Buyers

#### 10 MARKETING STRATEGY ANALYSIS, DISTRIBUTORS/TRADERS

- 10.1 Marketing Channel
  - 10.1.1 Direct Marketing
  - 10.1.2 Indirect Marketing



- 10.1.3 Marketing Channel Development Trend
- 10.2 Market Positioning
  - 10.2.1 Pricing Strategy
  - 10.2.2 Brand Strategy
  - 10.2.3 Target Client
- 10.3 Distributors/Traders List

#### 11 MARKET EFFECT FACTORS ANALYSIS

- 11.1 Technology Progress/Risk
  - 11.1.1 Substitutes Threat
- 11.1.2 Technology Progress in Related Industry
- 11.2 Consumer Needs/Customer Preference Change
- 11.3 Economic/Political Environmental Change

# 12 GLOBAL FABRIC ACOUSTIC PANELS MARKET FORECAST (2018-2025)

- 12.1 Global Fabric Acoustic Panels Capacity, Production, Revenue Forecast (2018-2025)
- 12.1.1 Global Fabric Acoustic Panels Capacity, Production and Growth Rate Forecast (2018-2025)
  - 12.1.2 Global Fabric Acoustic Panels Revenue and Growth Rate Forecast (2018-2025)
  - 12.1.3 Global Fabric Acoustic Panels Price and Trend Forecast (2018-2025)
- 12.2 Global Fabric Acoustic Panels Production, Consumption, Import and Export Forecast by Region (2018-2025)
- 12.2.1 North America Fabric Acoustic Panels Production, Revenue, Consumption, Export and Import Forecast (2018-2025)
- 12.2.2 Europe Fabric Acoustic Panels Production, Revenue, Consumption, Export and Import Forecast (2018-2025)
- 12.2.3 China Fabric Acoustic Panels Production, Revenue, Consumption, Export and Import Forecast (2018-2025)
- 12.2.4 Japan Fabric Acoustic Panels Production, Revenue, Consumption, Export and Import Forecast (2018-2025)
- 12.2.5 Southeast Asia Fabric Acoustic Panels Production, Revenue, Consumption, Export and Import Forecast (2018-2025)
- 12.2.6 India Fabric Acoustic Panels Production, Revenue, Consumption, Export and Import Forecast (2018-2025)
- 12.3 Global Fabric Acoustic Panels Production, Revenue and Price Forecast by Type (2018-2025)



# 12.4 Global Fabric Acoustic Panels Consumption Forecast by Application (2018-2025)

### 13 RESEARCH FINDINGS AND CONCLUSION

# **14 APPENDIX**

- 14.1 Methodology/Research Approach
  - 14.1.1 Research Programs/Design
  - 14.1.2 Market Size Estimation
  - 14.1.3 Market Breakdown and Data Triangulation
- 14.2 Data Source
  - 14.2.1 Secondary Sources
  - 14.2.2 Primary Sources
- 14.3 Disclaimer

The report requires updating with new data and is sent in 2-3 business days after order is placed.



# **List Of Tables**

#### LIST OF TABLES AND FIGURES

Figure Picture of Fabric Acoustic Panels

Figure Global Fabric Acoustic Panels Production () and CAGR (%) Comparison by

Types (Product Category) (2013-2025)

Figure Global Fabric Acoustic Panels Production Market Share by Types (Product

Category) in 2017

Figure Product Picture of Mineral Wool Type

Table Major Manufacturers of Mineral Wool Type

Figure Product Picture of Fiberglass Type

Table Major Manufacturers of Fiberglass Type

Figure Product Picture of Foamed Plastic Type

Table Major Manufacturers of Foamed Plastic Type

Figure Global Fabric Acoustic Panels Consumption (K Units) by Applications (2013-2025)

Figure Global Fabric Acoustic Panels Consumption Market Share by Applications in 2017

Figure Residential Buildings Examples

Table Key Downstream Customer in Residential Buildings

Figure Commercial Buildings Examples

Table Key Downstream Customer in Commercial Buildings

Figure Global Fabric Acoustic Panels Market Size (Million USD), Comparison (K Units) and CAGR (%) by Regions (2013-2025)

Figure North America Fabric Acoustic Panels Revenue (Million USD) and Growth Rate (2013-2025)

Figure Europe Fabric Acoustic Panels Revenue (Million USD) and Growth Rate (2013-2025)

Figure China Fabric Acoustic Panels Revenue (Million USD) and Growth Rate (2013-2025)

Figure Japan Fabric Acoustic Panels Revenue (Million USD) and Growth Rate (2013-2025)

Figure Southeast Asia Fabric Acoustic Panels Revenue (Million USD) and Growth Rate (2013-2025)

Figure India Fabric Acoustic Panels Revenue (Million USD) and Growth Rate (2013-2025)

Figure Global Fabric Acoustic Panels Revenue (Million USD) Status and Outlook (2013-2025)



Figure Global Fabric Acoustic Panels Capacity, Production (K Units) Status and Outlook (2013-2025)

Figure Global Fabric Acoustic Panels Major Players Product Capacity (K Units) (2013-2018)

Table Global Fabric Acoustic Panels Capacity (K Units) of Key Manufacturers (2013-2018)

Table Global Fabric Acoustic Panels Capacity Market Share of Key Manufacturers (2013-2018)

Figure Global Fabric Acoustic Panels Capacity (K Units) of Key Manufacturers in 2017 Figure Global Fabric Acoustic Panels Capacity (K Units) of Key Manufacturers in 2018 Figure Global Fabric Acoustic Panels Major Players Product Production (K Units) (2013-2018)

Table Global Fabric Acoustic Panels Production (K Units) of Key Manufacturers (2013-2018)

Table Global Fabric Acoustic Panels Production Share by Manufacturers (2013-2018)

Figure 2017 Fabric Acoustic Panels Production Share by Manufacturers

Figure 2017 Fabric Acoustic Panels Production Share by Manufacturers

Figure Global Fabric Acoustic Panels Major Players Product Revenue (Million USD) (2013-2018)

Table Global Fabric Acoustic Panels Revenue (Million USD) by Manufacturers (2013-2018)

Table Global Fabric Acoustic Panels Revenue Share by Manufacturers (2013-2018)

Table 2017 Global Fabric Acoustic Panels Revenue Share by Manufacturers

Table 2018 Global Fabric Acoustic Panels Revenue Share by Manufacturers

Table Global Market Fabric Acoustic Panels Average Price (USD/Unit) of Key Manufacturers (2013-2018)

Figure Global Market Fabric Acoustic Panels Average Price (USD/Unit) of Key Manufacturers in 2017

Table Manufacturers Fabric Acoustic Panels Manufacturing Base Distribution and Sales Area

Table Manufacturers Fabric Acoustic Panels Product Category

Figure Fabric Acoustic Panels Market Share of Top 3 Manufacturers

Figure Fabric Acoustic Panels Market Share of Top 5 Manufacturers

Table Global Fabric Acoustic Panels Capacity (K Units) by Region (2013-2018)

Figure Global Fabric Acoustic Panels Capacity Market Share by Region (2013-2018)

Figure Global Fabric Acoustic Panels Capacity Market Share by Region (2013-2018)

Figure 2017 Global Fabric Acoustic Panels Capacity Market Share by Region

Table Global Fabric Acoustic Panels Production by Region (2013-2018)

Figure Global Fabric Acoustic Panels Production (K Units) by Region (2013-2018)



Figure Global Fabric Acoustic Panels Production Market Share by Region (2013-2018)

Figure 2017 Global Fabric Acoustic Panels Production Market Share by Region

Table Global Fabric Acoustic Panels Revenue (Million USD) by Region (2013-2018)

Table Global Fabric Acoustic Panels Revenue Market Share by Region (2013-2018)

Figure Global Fabric Acoustic Panels Revenue Market Share by Region (2013-2018)

Table 2017 Global Fabric Acoustic Panels Revenue Market Share by Region

Figure Global Fabric Acoustic Panels Capacity, Production (K Units) and Growth Rate (2013-2018)

Table Global Fabric Acoustic Panels Capacity, Production (K Units), Revenue (Million USD), Price (USD/Unit) and Gross Margin (2013-2018)

Table North America Fabric Acoustic Panels Capacity, Production (K Units), Revenue (Million USD), Price (USD/Unit) and Gross Margin (2013-2018)

Table Europe Fabric Acoustic Panels Capacity, Production (K Units), Revenue (Million USD), Price (USD/Unit) and Gross Margin (2013-2018)

Table China Fabric Acoustic Panels Capacity, Production (K Units), Revenue (Million USD), Price (USD/Unit) and Gross Margin (2013-2018)

Table Japan Fabric Acoustic Panels Capacity, Production (K Units), Revenue (Million USD), Price (USD/Unit) and Gross Margin (2013-2018)

Table Southeast Asia Fabric Acoustic Panels Capacity, Production (K Units), Revenue (Million USD), Price (USD/Unit) and Gross Margin (2013-2018)

Table India Fabric Acoustic Panels Capacity, Production (K Units), Revenue (Million USD), Price (USD/Unit) and Gross Margin (2013-2018)

Table Global Fabric Acoustic Panels Consumption (K Units) Market by Region (2013-2018)

Table Global Fabric Acoustic Panels Consumption Market Share by Region (2013-2018)

Figure Global Fabric Acoustic Panels Consumption Market Share by Region (2013-2018)

Figure 2017 Global Fabric Acoustic Panels Consumption (K Units) Market Share by Region

Table North America Fabric Acoustic Panels Production, Consumption, Import & Export (K Units) (2013-2018)

Table Europe Fabric Acoustic Panels Production, Consumption, Import & Export (K Units) (2013-2018)

Table China Fabric Acoustic Panels Production, Consumption, Import & Export (K Units) (2013-2018)

Table Japan Fabric Acoustic Panels Production, Consumption, Import & Export (K Units) (2013-2018)

Table Southeast Asia Fabric Acoustic Panels Production, Consumption, Import & Export



(K Units) (2013-2018)

Table India Fabric Acoustic Panels Production, Consumption, Import & Export (K Units) (2013-2018)

Table Global Fabric Acoustic Panels Production (K Units) by Type (2013-2018)

Table Global Fabric Acoustic Panels Production Share by Type (2013-2018)

Figure Production Market Share of Fabric Acoustic Panels by Type (2013-2018)

Figure 2017 Production Market Share of Fabric Acoustic Panels by Type

Table Global Fabric Acoustic Panels Revenue (Million USD) by Type (2013-2018)

Table Global Fabric Acoustic Panels Revenue Share by Type (2013-2018)

Figure Production Revenue Share of Fabric Acoustic Panels by Type (2013-2018)

Figure 2017 Revenue Market Share of Fabric Acoustic Panels by Type

Table Global Fabric Acoustic Panels Price (USD/Unit) by Type (2013-2018)

Figure Global Fabric Acoustic Panels Production Growth by Type (2013-2018)

Table Global Fabric Acoustic Panels Consumption (K Units) by Application (2013-2018)

Table Global Fabric Acoustic Panels Consumption Market Share by Application (2013-2018)

Figure Global Fabric Acoustic Panels Consumption Market Share by Applications (2013-2018)

Figure Global Fabric Acoustic Panels Consumption Market Share by Application in 2017 Table Global Fabric Acoustic Panels Consumption Growth Rate by Application (2013-2018)

Figure Global Fabric Acoustic Panels Consumption Growth Rate by Application (2013-2018)

Table Armstrong Basic Information, Manufacturing Base, Sales Area and Its Competitors

Table Armstrong Fabric Acoustic Panels Capacity, Production (K Units), Revenue (Million USD), Price (USD/Unit) and Gross Margin (2013-2018)

Figure Armstrong Fabric Acoustic Panels Production Growth Rate (2013-2018)

Figure Armstrong Fabric Acoustic Panels Production Market Share (2013-2018)

Figure Armstrong Fabric Acoustic Panels Revenue Market Share (2013-2018)

Table Saint-Gobain Basic Information, Manufacturing Base, Sales Area and Its Competitors

Table Saint-Gobain Fabric Acoustic Panels Capacity, Production (K Units), Revenue (Million USD), Price (USD/Unit) and Gross Margin (2013-2018)

Figure Saint-Gobain Fabric Acoustic Panels Production Growth Rate (2013-2018)

Figure Saint-Gobain Fabric Acoustic Panels Production Market Share (2013-2018)

Figure Saint-Gobain Fabric Acoustic Panels Revenue Market Share (2013-2018)

Table G&S Acoustics Basic Information, Manufacturing Base, Sales Area and Its Competitors



Table G&S Acoustics Fabric Acoustic Panels Capacity, Production (K Units), Revenue (Million USD), Price (USD/Unit) and Gross Margin (2013-2018)

Figure G&S Acoustics Fabric Acoustic Panels Production Growth Rate (2013-2018)

Figure G&S Acoustics Fabric Acoustic Panels Production Market Share (2013-2018)

Figure G&S Acoustics Fabric Acoustic Panels Revenue Market Share (2013-2018)

Table RPG Basic Information, Manufacturing Base, Sales Area and Its Competitors

Table RPG Fabric Acoustic Panels Capacity, Production (K Units), Revenue (Million

USD), Price (USD/Unit) and Gross Margin (2013-2018)

Figure RPG Fabric Acoustic Panels Production Growth Rate (2013-2018)

Figure RPG Fabric Acoustic Panels Production Market Share (2013-2018)

Figure RPG Fabric Acoustic Panels Revenue Market Share (2013-2018)

Table Abstracta Basic Information, Manufacturing Base, Sales Area and Its Competitors

Table Abstracta Fabric Acoustic Panels Capacity, Production (K Units), Revenue (Million USD), Price (USD/Unit) and Gross Margin (2013-2018)

Figure Abstracts Febrie Assustic Penals Production Crowth Pate (20)

Figure Abstracta Fabric Acoustic Panels Production Growth Rate (2013-2018)

Figure Abstracta Fabric Acoustic Panels Production Market Share (2013-2018)

Figure Abstracta Fabric Acoustic Panels Revenue Market Share (2013-2018)

Table Texaa Basic Information, Manufacturing Base, Sales Area and Its Competitors

Table Texaa Fabric Acoustic Panels Capacity, Production (K Units), Revenue (Million USD), Price (USD/Unit) and Gross Margin (2013-2018)

Figure Texaa Fabric Acoustic Panels Production Growth Rate (2013-2018)

Figure Texaa Fabric Acoustic Panels Production Market Share (2013-2018)

Figure Texaa Fabric Acoustic Panels Revenue Market Share (2013-2018)

Table Acoustics First Basic Information, Manufacturing Base, Sales Area and Its Competitors

Table Acoustics First Fabric Acoustic Panels Capacity, Production (K Units), Revenue (Million USD), Price (USD/Unit) and Gross Margin (2013-2018)

Figure Acoustics First Fabric Acoustic Panels Production Growth Rate (2013-2018)

Figure Acoustics First Fabric Acoustic Panels Production Market Share (2013-2018)

Figure Acoustics First Fabric Acoustic Panels Revenue Market Share (2013-2018)

Table Ekous Basic Information, Manufacturing Base, Sales Area and Its Competitors

Table Ekous Fabric Acoustic Panels Capacity, Production (K Units), Revenue (Million USD), Price (USD/Unit) and Gross Margin (2013-2018)

Figure Ekous Fabric Acoustic Panels Production Growth Rate (2013-2018)

Figure Ekous Fabric Acoustic Panels Production Market Share (2013-2018)

Figure Ekous Fabric Acoustic Panels Revenue Market Share (2013-2018)

Table CMS Danskin Basic Information, Manufacturing Base, Sales Area and Its Competitors

Table CMS Danskin Fabric Acoustic Panels Capacity, Production (K Units), Revenue



(Million USD), Price (USD/Unit) and Gross Margin (2013-2018)

Figure CMS Danskin Fabric Acoustic Panels Production Growth Rate (2013-2018)

Figure CMS Danskin Fabric Acoustic Panels Production Market Share (2013-2018)

Figure CMS Danskin Fabric Acoustic Panels Revenue Market Share (2013-2018)

Table Sonata Acoustic Basic Information, Manufacturing Base, Sales Area and Its Competitors

Table Sonata Acoustic Fabric Acoustic Panels Capacity, Production (K Units), Revenue (Million USD), Price (USD/Unit) and Gross Margin (2013-2018)

Figure Sonata Acoustic Fabric Acoustic Panels Production Growth Rate (2013-2018)

Figure Sonata Acoustic Fabric Acoustic Panels Production Market Share (2013-2018)

Figure Sonata Acoustic Fabric Acoustic Panels Revenue Market Share (2013-2018)

Table Production Base and Market Concentration Rate of Raw Material

Figure Price Trend of Key Raw Materials

Table Key Suppliers of Raw Materials

Figure Manufacturing Cost Structure of Fabric Acoustic Panels

Figure Manufacturing Process Analysis of Fabric Acoustic Panels

Figure Fabric Acoustic Panels Industrial Chain Analysis

Table Raw Materials Sources of Fabric Acoustic Panels Major Manufacturers in 2017

Table Major Buyers of Fabric Acoustic Panels

Table Distributors/Traders List

Figure Global Fabric Acoustic Panels Capacity, Production (K Units) and Growth Rate Forecast (2018-2025)

Figure Global Fabric Acoustic Panels Revenue (Million USD) and Growth Rate Forecast (2018-2025)

Figure Global Fabric Acoustic Panels Price (Million USD) and Trend Forecast (2018-2025)

Table Global Fabric Acoustic Panels Production (K Units) Forecast by Region (2018-2025)

Figure Global Fabric Acoustic Panels Production Market Share Forecast by Region (2018-2025)

Table Global Fabric Acoustic Panels Consumption (K Units) Forecast by Region (2018-2025)

Figure Global Fabric Acoustic Panels Consumption Market Share Forecast by Region (2018-2025)

Figure North America Fabric Acoustic Panels Production (K Units) and Growth Rate Forecast (2018-2025)

Figure North America Fabric Acoustic Panels Revenue (Million USD) and Growth Rate Forecast (2018-2025)

Table North America Fabric Acoustic Panels Production, Consumption, Export and



Import (K Units) Forecast (2018-2025)

Figure Europe Fabric Acoustic Panels Production (K Units) and Growth Rate Forecast (2018-2025)

Figure Europe Fabric Acoustic Panels Revenue (Million USD) and Growth Rate Forecast (2018-2025)

Table Europe Fabric Acoustic Panels Production, Consumption, Export and Import (K Units) Forecast (2018-2025)

Figure China Fabric Acoustic Panels Production (K Units) and Growth Rate Forecast (2018-2025)

Figure China Fabric Acoustic Panels Revenue (Million USD) and Growth Rate Forecast (2018-2025)

Table China Fabric Acoustic Panels Production, Consumption, Export and Import (K Units) Forecast (2018-2025)

Figure Japan Fabric Acoustic Panels Production (K Units) and Growth Rate Forecast (2018-2025)

Figure Japan Fabric Acoustic Panels Revenue (Million USD) and Growth Rate Forecast (2018-2025)

Table Japan Fabric Acoustic Panels Production, Consumption, Export and Import (K Units) Forecast (2018-2025)

Figure Southeast Asia Fabric Acoustic Panels Production (K Units) and Growth Rate Forecast (2018-2025)

Figure Southeast Asia Fabric Acoustic Panels Revenue (Million USD) and Growth Rate Forecast (2018-2025)

Table Southeast Asia Fabric Acoustic Panels Production, Consumption, Export and Import (K Units) Forecast (2018-2025)

Figure India Fabric Acoustic Panels Production (K Units) and Growth Rate Forecast (2018-2025)

Figure India Fabric Acoustic Panels Revenue (Million USD) and Growth Rate Forecast (2018-2025)

Table India Fabric Acoustic Panels Production, Consumption, Export and Import (K Units) Forecast (2018-2025)

Table Global Fabric Acoustic Panels Production (K Units) Forecast by Type (2018-2025)

Figure Global Fabric Acoustic Panels Production (K Units) Forecast by Type (2018-2025)

Table Global Fabric Acoustic Panels Revenue (Million USD) Forecast by Type (2018-2025)

Figure Global Fabric Acoustic Panels Revenue Market Share Forecast by Type (2018-2025)



Table Global Fabric Acoustic Panels Price Forecast by Type (2018-2025)

Table Global Fabric Acoustic Panels Consumption (K Units) Forecast by Application (2018-2025)

Figure Global Fabric Acoustic Panels Consumption (K Units) Forecast by Application (2018-2025)

Table Research Programs/Design for This Report

Figure Bottom-up and Top-down Approaches for This Report

Figure Data Triangulation

Table Key Data Information from Secondary Sources

Table Key Data Information from Primary Source



#### I would like to order

Product name: Global Fabric Acoustic Panels Market Research Report 2018

Product link: https://marketpublishers.com/r/G5DC5BBC6E6EN.html

Price: US\$ 2,900.00 (Single User License / Electronic Delivery)

If you want to order Corporate License or Hard Copy, please, contact our Customer

Service:

info@marketpublishers.com

# **Payment**

To pay by Credit Card (Visa, MasterCard, American Express, PayPal), please, click button on product page <a href="https://marketpublishers.com/r/G5DC5BBC6E6EN.html">https://marketpublishers.com/r/G5DC5BBC6E6EN.html</a>

To pay by Wire Transfer, please, fill in your contact details in the form below:

First name:	
Last name:	
Email:	
Company:	
Address:	
City:	
Zip code:	
Country:	
Tel:	
Fax:	
Your message:	
	**All fields are required
	Custumer signature

Please, note that by ordering from marketpublishers.com you are agreeing to our Terms & Conditions at <a href="https://marketpublishers.com/docs/terms.html">https://marketpublishers.com/docs/terms.html</a>

To place an order via fax simply print this form, fill in the information below and fax the completed form to +44 20 7900 3970