

### Global Electrical Distribution Pedestals Market Professional Survey Report 2018

https://marketpublishers.com/r/G2DB37DC3A2EN.html

Date: June 2018

Pages: 126

Price: US\$ 3,500.00 (Single User License)

ID: G2DB37DC3A2EN

### **Abstracts**

This report studies the global Electrical Distribution Pedestals market status and forecast, categorizes the global Electrical Distribution Pedestals market size (value & volume) by manufacturers, type, application, and region. This report focuses on the top manufacturers in North America, Europe, Japan, China, India, Southeast Asia and other regions (Central & South America, and Middle East & Africa).

The global Electrical Distribution Pedestals market is valued at xx million US\$ in 2017 and is expected to reach xx million US\$ by the end of 2025, growing at a CAGR of xx.x % between 2018 and 2025.

The major manufacturers covered in this report

Depagne(France)

Rolec Services(UK)

Eaton(Ireland)

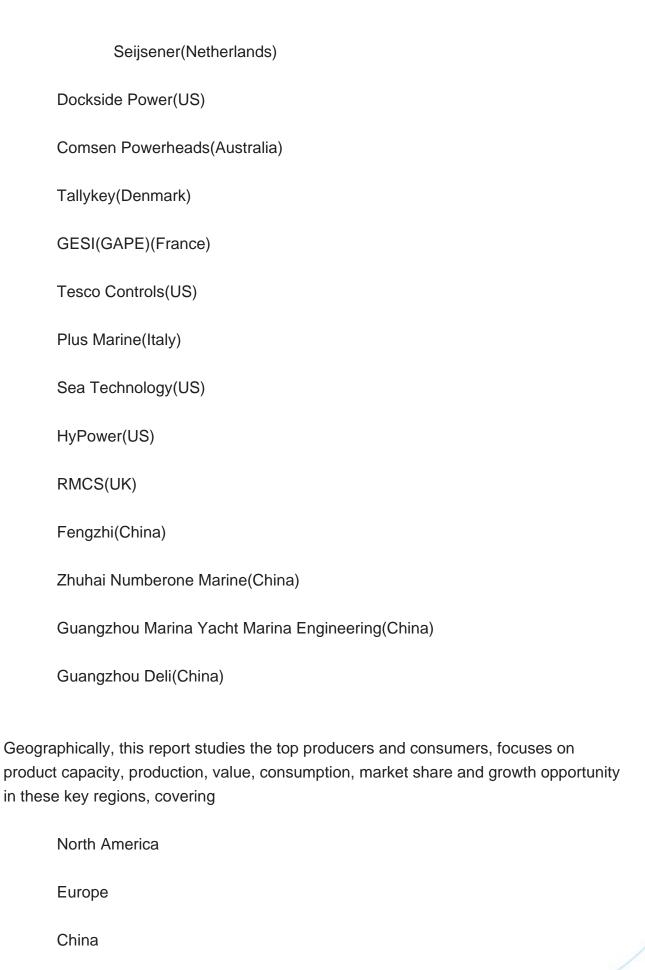
Marina Electrical Equipment(US)

Accmar Equipment(US)

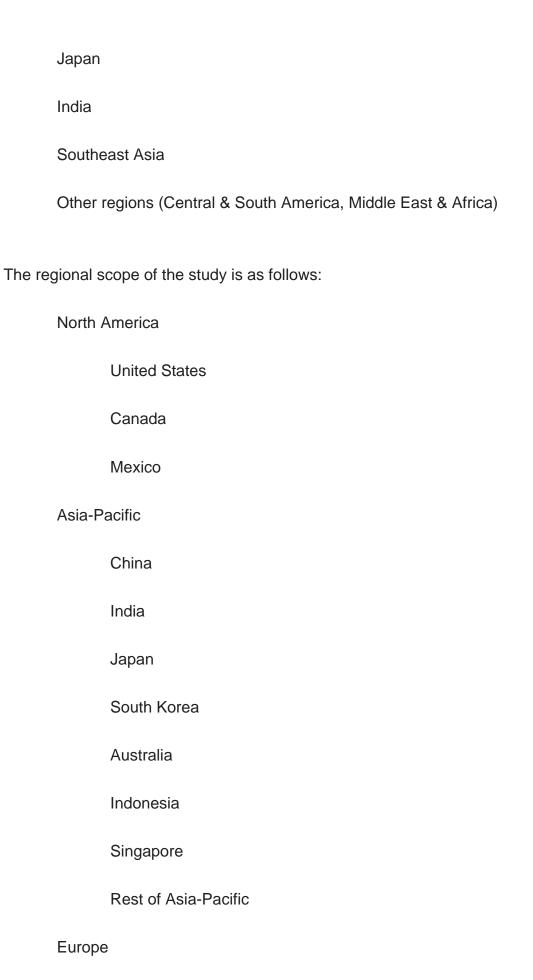
SEIFEL(France)

ARABEL NV(Belgium)

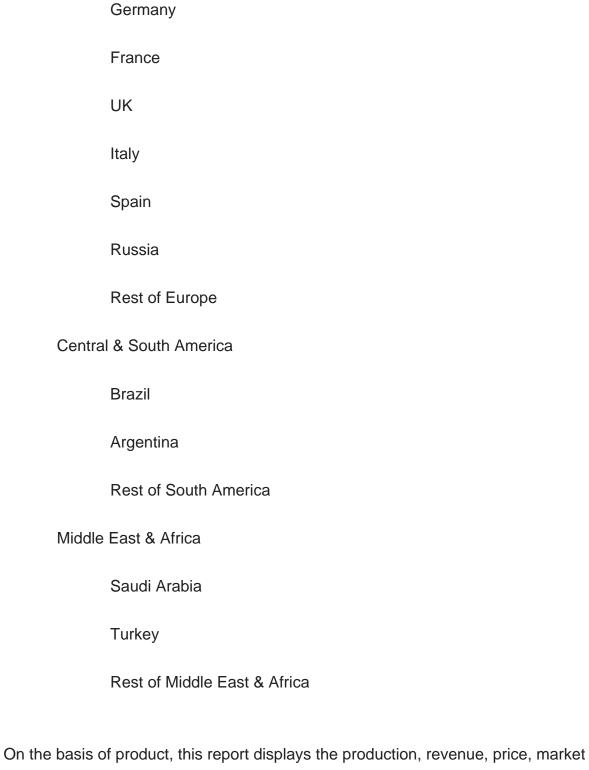












share and growth rate of each type, primarily split into

Stainless Steel Electrical Distribution Pedestals

Polycarbonate Electrical Distribution Pedestals

Others (Aluminum Electrical Distribution Pedestals and glass fiber reinforced



polyester electrical distribution pedestals etc.)

By Application, the market can be split into

For Docks

For Camping

The study objectives of this report are:

To analyze and study the global Electrical Distribution Pedestals capacity, production, value, consumption, status (2013-2017) and forecast (2018-2025);

Focuses on the key Electrical Distribution Pedestals manufacturers, to study the capacity, production, value, market share and development plans in future.

Focuses on the global key manufacturers, to define, describe and analyze the market competition landscape, SWOT analysis.

To define, describe and forecast the market by type, application and region.

To analyze the global and key regions market potential and advantage, opportunity and challenge, restraints and risks.

To identify significant trends and factors driving or inhibiting the market growth.

To analyze the opportunities in the market for stakeholders by identifying the high growth segments.

To strategically analyze each submarket with respect to individual growth trend and their contribution to the market.

To analyze competitive developments such as expansions, agreements, new product launches, and acquisitions in the market.

To strategically profile the key players and comprehensively analyze their growth strategies.



In this study, the years considered to estimate the market size of Electrical Distribution Pedestals are as follows:

History Year: 2013-2017

Base Year: 2017

Estimated Year: 2018

Forecast Year 2018 to 2025

For the data information by region, company, type and application, 2017 is considered as the base year. Whenever data information was unavailable for the base year, the prior year has been considered.

Key Stakeholders

Electrical Distribution Pedestals Manufacturers

Electrical Distribution Pedestals Distributors/Traders/Wholesalers

Electrical Distribution Pedestals Subcomponent Manufacturers

**Industry Association** 

**Downstream Vendors** 

**Available Customizations** 

With the given market data, QYResearch offers customizations according to the company's specific needs. The following customization options are available for the report:

Regional and country-level analysis of the Electrical Distribution Pedestals market, by end-use.

Detailed analysis and profiles of additional market players.



### **Contents**

Global Electrical Distribution Pedestals Market Professional Survey Report 2018

#### 1 INDUSTRY OVERVIEW OF ELECTRICAL DISTRIBUTION PEDESTALS

- 1.1 Definition and Specifications of Electrical Distribution Pedestals
  - 1.1.1 Definition of Electrical Distribution Pedestals
  - 1.1.2 Specifications of Electrical Distribution Pedestals
- 1.2 Classification of Electrical Distribution Pedestals
  - 1.2.1 Stainless Steel Electrical Distribution Pedestals
- 1.2.2 Polycarbonate Electrical Distribution Pedestals
- 1.2.3 Others (Aluminum Electrical Distribution Pedestals and glass fiber reinforced polyester electrical distribution pedestals etc.)
- 1.3 Applications of Electrical Distribution Pedestals
- 1.3.1 For Docks
- 1.3.2 For Camping
- 1.3.3 Application
- 1.4 Market Segment by Regions
  - 1.4.1 North America
  - 1.4.2 Europe
  - 1.4.3 China
  - 1.4.4 Japan
  - 1.4.5 Southeast Asia
  - 1.4.6 India

## 2 MANUFACTURING COST STRUCTURE ANALYSIS OF ELECTRICAL DISTRIBUTION PEDESTALS

- 2.1 Raw Material and Suppliers
- 2.2 Manufacturing Cost Structure Analysis of Electrical Distribution Pedestals
- 2.3 Manufacturing Process Analysis of Electrical Distribution Pedestals
- 2.4 Industry Chain Structure of Electrical Distribution Pedestals

## 3 TECHNICAL DATA AND MANUFACTURING PLANTS ANALYSIS OF ELECTRICAL DISTRIBUTION PEDESTALS

3.1 Capacity and Commercial Production Date of Global Electrical Distribution Pedestals Major Manufacturers in 2017



- 3.2 Manufacturing Plants Distribution of Global Electrical Distribution Pedestals Major Manufacturers in 2017
- 3.3 R&D Status and Technology Source of Global Electrical Distribution Pedestals Major Manufacturers in 2017
- 3.4 Raw Materials Sources Analysis of Global Electrical Distribution Pedestals Major Manufacturers in 2017

## 4 GLOBAL ELECTRICAL DISTRIBUTION PEDESTALS OVERALL MARKET OVERVIEW

- 4.1 2013-2018E Overall Market Analysis
- 4.2 Capacity Analysis
- 4.2.1 2013-2018E Global Electrical Distribution Pedestals Capacity and Growth Rate Analysis
- 4.2.2 2017 Electrical Distribution Pedestals Capacity Analysis (Company Segment)
- 4.3 Sales Analysis
- 4.3.1 2013-2018E Global Electrical Distribution Pedestals Sales and Growth Rate Analysis
- 4.3.2 2017 Electrical Distribution Pedestals Sales Analysis (Company Segment)
- 4.4 Sales Price Analysis
  - 4.4.1 2013-2018E Global Electrical Distribution Pedestals Sales Price
  - 4.4.2 2017 Electrical Distribution Pedestals Sales Price Analysis (Company Segment)

#### **5 ELECTRICAL DISTRIBUTION PEDESTALS REGIONAL MARKET ANALYSIS**

- 5.1 North America Electrical Distribution Pedestals Market Analysis
  - 5.1.1 North America Electrical Distribution Pedestals Market Overview
- 5.1.2 North America 2013-2018E Electrical Distribution Pedestals Local Supply, Import, Export, Local Consumption Analysis
- 5.1.3 North America 2013-2018E Electrical Distribution Pedestals Sales Price Analysis
- 5.1.4 North America 2017 Electrical Distribution Pedestals Market Share Analysis
- 5.2 Europe Electrical Distribution Pedestals Market Analysis
  - 5.2.1 Europe Electrical Distribution Pedestals Market Overview
- 5.2.2 Europe 2013-2018E Electrical Distribution Pedestals Local Supply, Import, Export, Local Consumption Analysis
- 5.2.3 Europe 2013-2018E Electrical Distribution Pedestals Sales Price Analysis
- 5.2.4 Europe 2017 Electrical Distribution Pedestals Market Share Analysis
- 5.3 China Electrical Distribution Pedestals Market Analysis
- 5.3.1 China Electrical Distribution Pedestals Market Overview



- 5.3.2 China 2013-2018E Electrical Distribution Pedestals Local Supply, Import, Export, Local Consumption Analysis
  - 5.3.3 China 2013-2018E Electrical Distribution Pedestals Sales Price Analysis
  - 5.3.4 China 2017 Electrical Distribution Pedestals Market Share Analysis
- 5.4 Japan Electrical Distribution Pedestals Market Analysis
  - 5.4.1 Japan Electrical Distribution Pedestals Market Overview
- 5.4.2 Japan 2013-2018E Electrical Distribution Pedestals Local Supply, Import, Export, Local Consumption Analysis
  - 5.4.3 Japan 2013-2018E Electrical Distribution Pedestals Sales Price Analysis
  - 5.4.4 Japan 2017 Electrical Distribution Pedestals Market Share Analysis
- 5.5 Southeast Asia Electrical Distribution Pedestals Market Analysis
  - 5.5.1 Southeast Asia Electrical Distribution Pedestals Market Overview
- 5.5.2 Southeast Asia 2013-2018E Electrical Distribution Pedestals Local Supply, Import, Export, Local Consumption Analysis
- 5.5.3 Southeast Asia 2013-2018E Electrical Distribution Pedestals Sales Price Analysis
- 5.5.4 Southeast Asia 2017 Electrical Distribution Pedestals Market Share Analysis5.6 India Electrical Distribution Pedestals Market Analysis
  - 5.6.1 India Electrical Distribution Pedestals Market Overview
- 5.6.2 India 2013-2018E Electrical Distribution Pedestals Local Supply, Import, Export, Local Consumption Analysis
  - 5.6.3 India 2013-2018E Electrical Distribution Pedestals Sales Price Analysis
  - 5.6.4 India 2017 Electrical Distribution Pedestals Market Share Analysis

# 6 GLOBAL 2013-2018E ELECTRICAL DISTRIBUTION PEDESTALS SEGMENT MARKET ANALYSIS (BY TYPE)

- 6.1 Global 2013-2018E Electrical Distribution Pedestals Sales by Type
- 6.2 Different Types of Electrical Distribution Pedestals Product Interview Price Analysis
- 6.3 Different Types of Electrical Distribution Pedestals Product Driving Factors Analysis
- 6.3.1 Stainless Steel Electrical Distribution Pedestals of Electrical Distribution Pedestals Growth Driving Factor Analysis
- 6.3.2 Polycarbonate Electrical Distribution Pedestals of Electrical Distribution Pedestals Growth Driving Factor Analysis
- 6.3.3 Others (Aluminum Electrical Distribution Pedestals and glass fiber reinforced polyester electrical distribution pedestals etc.) of Electrical Distribution Pedestals Growth Driving Factor Analysis

#### 7 GLOBAL 2013-2018E ELECTRICAL DISTRIBUTION PEDESTALS SEGMENT



### MARKET ANALYSIS (BY APPLICATION)

- 7.1 Global 2013-2018E Electrical Distribution Pedestals Consumption by Application
- 7.2 Different Application of Electrical Distribution Pedestals Product Interview Price Analysis
- 7.3 Different Application of Electrical Distribution Pedestals Product Driving Factors Analysis
  - 7.3.1 For Docks of Electrical Distribution Pedestals Growth Driving Factor Analysis
  - 7.3.2 For Camping of Electrical Distribution Pedestals Growth Driving Factor Analysis

## 8 MAJOR MANUFACTURERS ANALYSIS OF ELECTRICAL DISTRIBUTION PEDESTALS

- 8.1 Depagne(France)
  - 8.1.1 Company Profile
  - 8.1.2 Product Picture and Specifications
    - 8.1.2.1 Product A
    - 8.1.2.2 Product B
- 8.1.3 Depagne(France) 2017 Electrical Distribution Pedestals Sales, Ex-factory Price, Revenue, Gross Margin Analysis
- 8.1.4 Depagne(France) 2017 Electrical Distribution Pedestals Business Region Distribution Analysis
- 8.2 Rolec Services(UK)
  - 8.2.1 Company Profile
  - 8.2.2 Product Picture and Specifications
    - 8.2.2.1 Product A
    - 8.2.2.2 Product B
- 8.2.3 Rolec Services(UK) 2017 Electrical Distribution Pedestals Sales, Ex-factory Price, Revenue, Gross Margin Analysis
- 8.2.4 Rolec Services(UK) 2017 Electrical Distribution Pedestals Business Region Distribution Analysis
- 8.3 Eaton(Ireland)
  - 8.3.1 Company Profile
  - 8.3.2 Product Picture and Specifications
    - 8.3.2.1 Product A
    - 8.3.2.2 Product B
- 8.3.3 Eaton(Ireland) 2017 Electrical Distribution Pedestals Sales, Ex-factory Price, Revenue, Gross Margin Analysis
- 8.3.4 Eaton(Ireland) 2017 Electrical Distribution Pedestals Business Region



### **Distribution Analysis**

- 8.4 Marina Electrical Equipment(US)
  - 8.4.1 Company Profile
  - 8.4.2 Product Picture and Specifications
    - 8.4.2.1 Product A
    - 8.4.2.2 Product B
- 8.4.3 Marina Electrical Equipment(US) 2017 Electrical Distribution Pedestals Sales, Exfactory Price, Revenue, Gross Margin Analysis
- 8.4.4 Marina Electrical Equipment(US) 2017 Electrical Distribution Pedestals Business Region Distribution Analysis
- 8.5 Accmar Equipment(US)
  - 8.5.1 Company Profile
  - 8.5.2 Product Picture and Specifications
    - 8.5.2.1 Product A
    - 8.5.2.2 Product B
- 8.5.3 Accmar Equipment(US) 2017 Electrical Distribution Pedestals Sales, Ex-factory Price, Revenue, Gross Margin Analysis
- 8.5.4 Accmar Equipment(US) 2017 Electrical Distribution Pedestals Business Region Distribution Analysis
- 8.6 SEIFEL(France)
  - 8.6.1 Company Profile
  - 8.6.2 Product Picture and Specifications
    - 8.6.2.1 Product A
    - 8.6.2.2 Product B
- 8.6.3 SEIFEL(France) 2017 Electrical Distribution Pedestals Sales, Ex-factory Price, Revenue, Gross Margin Analysis
- 8.6.4 SEIFEL(France) 2017 Electrical Distribution Pedestals Business Region Distribution Analysis
- 8.7 ARABEL NV(Belgium)
  - 8.7.1 Company Profile
  - 8.7.2 Product Picture and Specifications
    - 8.7.2.1 Product A
    - 8.7.2.2 Product B
- 8.7.3 ARABEL NV(Belgium) 2017 Electrical Distribution Pedestals Sales, Ex-factory Price, Revenue, Gross Margin Analysis
- 8.7.4 ARABEL NV(Belgium) 2017 Electrical Distribution Pedestals Business Region Distribution Analysis
- 8.8 Seijsener(Netherlands)
  - 8.8.1 Company Profile



- 8.8.2 Product Picture and Specifications
  - 8.8.2.1 Product A
  - 8.8.2.2 Product B
- 8.8.3 Seijsener(Netherlands) 2017 Electrical Distribution Pedestals Sales, Ex-factory Price, Revenue, Gross Margin Analysis
- 8.8.4 Seijsener(Netherlands) 2017 Electrical Distribution Pedestals Business Region Distribution Analysis
- 8.9 Dockside Power(US)
  - 8.9.1 Company Profile
  - 8.9.2 Product Picture and Specifications
    - 8.9.2.1 Product A
    - 8.9.2.2 Product B
- 8.9.3 Dockside Power(US) 2017 Electrical Distribution Pedestals Sales, Ex-factory Price, Revenue, Gross Margin Analysis
- 8.9.4 Dockside Power(US) 2017 Electrical Distribution Pedestals Business Region Distribution Analysis
- 8.10 Comsen Powerheads(Australia)
  - 8.10.1 Company Profile
  - 8.10.2 Product Picture and Specifications
    - 8.10.2.1 Product A
    - 8.10.2.2 Product B
- 8.10.3 Comsen Powerheads(Australia) 2017 Electrical Distribution Pedestals Sales,
- Ex-factory Price, Revenue, Gross Margin Analysis
- 8.10.4 Comsen Powerheads(Australia) 2017 Electrical Distribution Pedestals Business Region Distribution Analysis
- 8.11 Tallykey(Denmark)
- 8.12 GESI(GAPE)(France)
- 8.13 Tesco Controls(US)
- 8.14 Plus Marine(Italy)
- 8.15 Sea Technology(US)
- 8.16 HyPower(US)
- 8.17 RMCS(UK)
- 8.18 Fengzhi(China)
- 8.19 Zhuhai Numberone Marine(China)
- 8.20 Guangzhou Marina Yacht Marina Engineering(China)
- 8.21 Guangzhou Deli(China)

## 9 DEVELOPMENT TREND OF ANALYSIS OF ELECTRICAL DISTRIBUTION PEDESTALS MARKET



- 9.1 Global Electrical Distribution Pedestals Market Trend Analysis
- 9.1.1 Global 2018-2025 Electrical Distribution Pedestals Market Size (Volume and Value) Forecast
- 9.1.2 Global 2018-2025 Electrical Distribution Pedestals Sales Price Forecast
- 9.2 Electrical Distribution Pedestals Regional Market Trend
- 9.2.1 North America 2018-2025 Electrical Distribution Pedestals Consumption Forecast
  - 9.2.2 Europe 2018-2025 Electrical Distribution Pedestals Consumption Forecast
- 9.2.3 China 2018-2025 Electrical Distribution Pedestals Consumption Forecast
- 9.2.4 Japan 2018-2025 Electrical Distribution Pedestals Consumption Forecast
- 9.2.5 Southeast Asia 2018-2025 Electrical Distribution Pedestals Consumption Forecast
- 9.2.6 India 2018-2025 Electrical Distribution Pedestals Consumption Forecast
- 9.3 Electrical Distribution Pedestals Market Trend (Product Type)
- 9.4 Electrical Distribution Pedestals Market Trend (Application)

#### 10 ELECTRICAL DISTRIBUTION PEDESTALS MARKETING TYPE ANALYSIS

- 10.1 Electrical Distribution Pedestals Regional Marketing Type Analysis
- 10.2 Electrical Distribution Pedestals International Trade Type Analysis
- 10.3 Traders or Distributors with Contact Information of Electrical Distribution Pedestals by Region
- 10.4 Electrical Distribution Pedestals Supply Chain Analysis

#### 11 CONSUMERS ANALYSIS OF ELECTRICAL DISTRIBUTION PEDESTALS

- 11.1 Consumer 1 Analysis
- 11.2 Consumer 2 Analysis
- 11.3 Consumer 3 Analysis
- 11.4 Consumer 4 Analysis

## 12 CONCLUSION OF THE GLOBAL ELECTRICAL DISTRIBUTION PEDESTALS MARKET PROFESSIONAL SURVEY REPORT 2017

Methodology
Analyst Introduction
Data Source



The report requires updating with new data and is sent in 2-3 business days after order is placed.



### **List Of Tables**

#### LIST OF TABLES AND FIGURES

Figure Picture of Electrical Distribution Pedestals

Table Product Specifications of Electrical Distribution Pedestals

Table Classification of Electrical Distribution Pedestals

Figure Global Production Market Share of Electrical Distribution Pedestals by Type in 2017

Figure Stainless Steel Electrical Distribution Pedestals Picture

Table Major Manufacturers of Stainless Steel Electrical Distribution Pedestals

Figure Polycarbonate Electrical Distribution Pedestals Picture

Table Major Manufacturers of Polycarbonate Electrical Distribution Pedestals

Figure Others (Aluminum Electrical Distribution Pedestals and glass fiber reinforced polyester electrical distribution pedestals etc.) Picture

Table Major Manufacturers of Others (Aluminum Electrical Distribution Pedestals and glass fiber reinforced polyester electrical distribution pedestals etc.)

Table Applications of Electrical Distribution Pedestals

Figure Global Consumption Volume Market Share of Electrical Distribution Pedestals by Application in 2017

Figure For Docks Examples

Table Major Consumers in For Docks

Figure For Camping Examples

Table Major Consumers in For Camping

Figure Market Share of Electrical Distribution Pedestals by Regions

Figure North America Electrical Distribution Pedestals Market Size (Million USD) (2013-2025)

Figure Europe Electrical Distribution Pedestals Market Size (Million USD) (2013-2025)

Figure China Electrical Distribution Pedestals Market Size (Million USD) (2013-2025)

Figure Japan Electrical Distribution Pedestals Market Size (Million USD) (2013-2025)

Figure Southeast Asia Electrical Distribution Pedestals Market Size (Million USD) (2013-2025)

Figure India Electrical Distribution Pedestals Market Size (Million USD) (2013-2025)

Table Electrical Distribution Pedestals Raw Material and Suppliers

Table Manufacturing Cost Structure Analysis of Electrical Distribution Pedestals in 2017

Figure Manufacturing Process Analysis of Electrical Distribution Pedestals

Figure Industry Chain Structure of Electrical Distribution Pedestals

Table Capacity and Commercial Production Date of Global Electrical Distribution

Pedestals Major Manufacturers in 2017



Table Manufacturing Plants Distribution of Global Electrical Distribution Pedestals Major Manufacturers in 2017

Table R&D Status and Technology Source of Global Electrical Distribution Pedestals Major Manufacturers in 2017

Table Raw Materials Sources Analysis of Global Electrical Distribution Pedestals Major Manufacturers in 2017

Table Global Capacity, Sales, Price, Cost, Sales Revenue (M USD) and Gross Margin of Electrical Distribution Pedestals 2013-2018E

Figure Global 2013-2018E Electrical Distribution Pedestals Market Size (Volume) and Growth Rate

Figure Global 2013-2018E Electrical Distribution Pedestals Market Size (Value) and Growth Rate

Table 2013-2018E Global Electrical Distribution Pedestals Capacity and Growth Rate Table 2017 Global Electrical Distribution Pedestals Capacity (K Units) List (Company Segment)

Table 2013-2018E Global Electrical Distribution Pedestals Sales (K Units) and Growth Rate

Table 2017 Global Electrical Distribution Pedestals Sales (K Units) List (Company Segment)

Table 2013-2018E Global Electrical Distribution Pedestals Sales Price (USD/Unit) Table 2017 Global Electrical Distribution Pedestals Sales Price (USD/Unit) List (Company Segment)

Figure North America Capacity Overview

Table North America Supply, Import, Export and Consumption (K Units) of Electrical Distribution Pedestals 2013-2018E

Figure North America 2013-2018E Electrical Distribution Pedestals Sales Price (USD/Unit)

Figure North America 2017 Electrical Distribution Pedestals Sales Market Share Figure Europe Capacity Overview

Table Europe Supply, Import, Export and Consumption (K Units) of Electrical Distribution Pedestals 2013-2018E

Figure Europe 2013-2018E Electrical Distribution Pedestals Sales Price (USD/Unit)

Figure Europe 2017 Electrical Distribution Pedestals Sales Market Share

Figure China Capacity Overview

Table China Supply, Import, Export and Consumption (K Units) of Electrical Distribution Pedestals 2013-2018E

Figure China 2013-2018E Electrical Distribution Pedestals Sales Price (USD/Unit)

Figure China 2017 Electrical Distribution Pedestals Sales Market Share

Figure Japan Capacity Overview



Table Japan Supply, Import, Export and Consumption (K Units) of Electrical Distribution Pedestals 2013-2018E

Figure Japan 2013-2018E Electrical Distribution Pedestals Sales Price (USD/Unit)

Figure Japan 2017 Electrical Distribution Pedestals Sales Market Share

Figure Southeast Asia Capacity Overview

Table Southeast Asia Supply, Import, Export and Consumption (K Units) of Electrical Distribution Pedestals 2013-2018E

Figure Southeast Asia 2013-2018E Electrical Distribution Pedestals Sales Price (USD/Unit)

Figure Southeast Asia 2017 Electrical Distribution Pedestals Sales Market Share Figure India Capacity Overview

Table India Supply, Import, Export and Consumption (K Units) of Electrical Distribution Pedestals 2013-2018E

Figure India 2013-2018E Electrical Distribution Pedestals Sales Price (USD/Unit)

Figure India 2017 Electrical Distribution Pedestals Sales Market Share

Table Global 2013-2018E Electrical Distribution Pedestals Sales (K Units) by Type

Table Different Types Electrical Distribution Pedestals Product Interview Price

Table Global 2013-2018E Electrical Distribution Pedestals Sales (K Units) by Application

Table Different Application Electrical Distribution Pedestals Product Interview Price

Table Depagne(France) Information List

Table Product A Overview

Table Product B Overview

Table 2017 Depagne(France) Electrical Distribution Pedestals Revenue (Million USD),

Sales (K Units), Ex-factory Price (USD/Unit)

Figure 2017 Depagne(France) Electrical Distribution Pedestals Business Region Distribution

Table Rolec Services(UK) Information List

Table Product A Overview

Table Product B Overview

Table 2017 Rolec Services(UK) Electrical Distribution Pedestals Revenue (Million USD), Sales (K Units), Ex-factory Price (USD/Unit)

Figure 2017 Rolec Services(UK) Electrical Distribution Pedestals Business Region Distribution

Table Eaton(Ireland) Information List

Table Product A Overview

Table Product B Overview

Table 2015 Eaton(Ireland) Electrical Distribution Pedestals Revenue (Million USD),

Sales (K Units), Ex-factory Price (USD/Unit)



Figure 2017 Eaton(Ireland) Electrical Distribution Pedestals Business Region Distribution

Table Marina Electrical Equipment(US) Information List

**Table Product A Overview** 

Table Product B Overview

Table 2017 Marina Electrical Equipment(US) Electrical Distribution Pedestals Revenue (Million USD), Sales (K Units), Ex-factory Price (USD/Unit)

Figure 2017 Marina Electrical Equipment(US) Electrical Distribution Pedestals Business Region Distribution

Table Accmar Equipment(US) Information List

Table Product A Overview

Table Product B Overview

Table 2017 Accmar Equipment(US) Electrical Distribution Pedestals Revenue (Million USD), Sales (K Units), Ex-factory Price (USD/Unit)

Figure 2017 Accmar Equipment(US) Electrical Distribution Pedestals Business Region Distribution

Table SEIFEL(France) Information List

Table Product A Overview

Table Product B Overview

Table 2017 SEIFEL(France) Electrical Distribution Pedestals Revenue (Million USD),

Sales (K Units), Ex-factory Price (USD/Unit)

Figure 2017 SEIFEL(France) Electrical Distribution Pedestals Business Region Distribution

Table ARABEL NV(Belgium) Information List

Table Product A Overview

Table Product B Overview

Table 2017 ARABEL NV(Belgium) Electrical Distribution Pedestals Revenue (Million USD), Sales (K Units), Ex-factory Price (USD/Unit)

Figure 2017 ARABEL NV(Belgium) Electrical Distribution Pedestals Business Region Distribution

Table Seijsener(Netherlands) Information List

**Table Product A Overview** 

Table Product B Overview

Table 2017 Seijsener(Netherlands) Electrical Distribution Pedestals Revenue (Million USD), Sales (K Units), Ex-factory Price (USD/Unit)

Figure 2017 Seijsener(Netherlands) Electrical Distribution Pedestals Business Region Distribution

Table Dockside Power(US) Information List

**Table Product A Overview** 



**Table Product B Overview** 

Table 2017 Dockside Power(US) Electrical Distribution Pedestals Revenue (Million USD), Sales (K Units), Ex-factory Price (USD/Unit)

Figure 2017 Dockside Power(US) Electrical Distribution Pedestals Business Region Distribution

Table Comsen Powerheads(Australia) Information List

**Table Product A Overview** 

Table Product B Overview

Table 2017 Comsen Powerheads(Australia) Electrical Distribution Pedestals Revenue (Million USD), Sales (K Units), Ex-factory Price (USD/Unit)

Figure 2017 Comsen Powerheads(Australia) Electrical Distribution Pedestals Business Region Distribution

Table Tallykey(Denmark) Information List

Table GESI(GAPE)(France) Information List

Table Tesco Controls(US) Information List

Table Plus Marine(Italy) Information List

Table Sea Technology(US) Information List

Table HyPower(US) Information List

Table RMCS(UK) Information List

Table Fengzhi(China) Information List

Table Zhuhai Numberone Marine(China) Information List

Table Guangzhou Marina Yacht Marina Engineering(China) Information List

Table Guangzhou Deli(China) Information List

Figure Global 2018-2025 Electrical Distribution Pedestals Market Size (K Units) and Growth Rate Forecast

Figure Global 2018-2025 Electrical Distribution Pedestals Market Size (Million USD) and Growth Rate Forecast

Figure Global 2018-2025 Electrical Distribution Pedestals Sales Price (USD/Unit) Forecast

Figure North America 2018-2025 Electrical Distribution Pedestals Consumption Volume (K Units) and Growth Rate Forecast

Figure China 2018-2025 Electrical Distribution Pedestals Consumption Volume (K Units) and Growth Rate Forecast

Figure Europe 2018-2025 Electrical Distribution Pedestals Consumption Volume (K Units) and Growth Rate Forecast

Figure Southeast Asia 2018-2025 Electrical Distribution Pedestals Consumption Volume (K Units) and Growth Rate Forecast

Figure Japan 2018-2025 Electrical Distribution Pedestals Consumption Volume (K Units) and Growth Rate Forecast



Figure India 2018-2025 Electrical Distribution Pedestals Consumption Volume (K Units) and Growth Rate Forecast

Table Global Sales Volume (K Units) of Electrical Distribution Pedestals by Type 2018-2025

Table Global Consumption Volume (K Units) of Electrical Distribution Pedestals by Application 2018-2025

Table Traders or Distributors with Contact Information of Electrical Distribution Pedestals by Region



#### I would like to order

Product name: Global Electrical Distribution Pedestals Market Professional Survey Report 2018

Product link: https://marketpublishers.com/r/G2DB37DC3A2EN.html

Price: US\$ 3,500.00 (Single User License / Electronic Delivery)

If you want to order Corporate License or Hard Copy, please, contact our Customer

Service:

info@marketpublishers.com

### **Payment**

To pay by Credit Card (Visa, MasterCard, American Express, PayPal), please, click button on product page <a href="https://marketpublishers.com/r/G2DB37DC3A2EN.html">https://marketpublishers.com/r/G2DB37DC3A2EN.html</a>

To pay by Wire Transfer, please, fill in your contact details in the form below:

First name:	
Last name:	
Email:	
Company:	
Address:	
City:	
Zip code:	
Country:	
Tel:	
Fax:	
Your message:	
	**All fields are required
	Custumer signature

Please, note that by ordering from marketpublishers.com you are agreeing to our Terms & Conditions at <a href="https://marketpublishers.com/docs/terms.html">https://marketpublishers.com/docs/terms.html</a>

To place an order via fax simply print this form, fill in the information below and fax the completed form to +44 20 7900 3970